

FOOTBALL MEDIA ALMANAC








«TABLE OF CONTENTS»

Quick Facts	
2021 Schedule	
Numerical Roster	
Alphabetical Roster	
Roster Breakdown	
Starters Breakdown	
About Conference USA	
Conference USA Championship Game	
Conference USA Bowl Synopsis	
Athletics Communications Staff	
Media Policy	
Broadcast Information	
Local Media Directory	
Staff	
Jeff Traylor	18
Assistant Coaches/Support Staff	
Dr. Lisa Campos	
<u>Players</u>	
Returnees	36
Newcomers	
2020 Season Review	
Schedule/Results	
Team Statistics	
Record Breakdown	
Individual Statistics	
Defensive Statistics	
Game Superlatives	
UTSA Game-by-Game Statistics	
Opponent Game-by-Game Statistics	
Miscellaneous Statistics	72
Game-by-Game Capsules	74
Conference USA Season Review	

CREDITS

The 2021 UTSA Football Media Almanac is a production of the UTSA Athletics Communications Office. The supplement was designed, written and edited by Associate AD/Athletics Communications Kyle Stephens with assistance from Associate Athletics Communications Director Brent Ingram, Assistant Athletics Communications Director Whitney Truax, Graduate Assistants Brady Meister and Loren Lealiiee, Intern Julia Maenius and former staffers Tony Baldwin, Cody Bays and Brian Hernandez. Photos provided by the Alamodome, Anthony Griego, Jeff Huehn, Mark McClendon and Steve Moakley.



Jeff Traylor guided the Roadrunners to a 7-5 record —the most wins by a UTSA first-year head coach —and the SERVPRO First Responder Bowl, the program's second bowl appearance.

Record Book

Team Records	82-83
Individual Records	
Longest Plays	86
Game Superlatives	87
Single-Season Lists	88-89
Career Lists	90-91
Opponent Records	92
Alamodome Records	93
Year-By-Year Results	94
All-Time Series Results	95
Miscellaneous Records	96
Alamodome Attendance	97
Program Firsts	98
Roadrunners in the NFL	99
National Honor Roll	100
Conference Honor Roll	101
Academic Honor Roll	102
All-Time Letterwinners	103
All-Time Assistant Coaches	103
All-Time Numerical Roster	

«2021 UTSA QUICK FACTS»

General Information

General Information	
NameTh	ne University of Texas at San Antonio
Nickname	Roadrunners
Colors Orange (PMS	1665), Navy Blue (289) and White
Founded	1969
	34,742
President	Dr. Taylor Eighmy (Tufts '80)
Athletics Director	_ Dr. Lisa Campos (Colorado State)
Athletics Department Phone_	(210) 458-8149
Ticket Office Phone	(210) 458-8872
Affiliation NCAA	Division I Football Bowl Subdivision
Conference	Conference USA (West Division)
Stadium (Capacity)	Alamodome (36,582)
Playing Surface	FusionH XP2 Synthetic Turf
Press Box Phone	(210) 704-6200
Coaching Staff	
Head Coach	_ Jeff Traylor (Stephen F. Austin '90)
	7-5 (1)
	Barry Lunney
	fensive Coordinator/Quarterbacks),
Jess Loepp (co-Defensive Coor	rdinator/Safeties), Rod Wright (co-
	e Line), Tommy Perry (Special Teams
Coordinator), Nick Graham (C	ornerbacks), Julian Griffin (Running
Backs), Matt Mattox (Run Gam	e Coordinator/Offensive Line), Will
Stein (Passing Game Coordina	tor/Wide Receivers), Brad Sherrod
(Linbebackers), Kurt Traylor (Tigh	t Ends)
Analysts (Offense)	Justin Burke, Sean Davis, Pavit Patel
Analysts (Defense)Zo	ach Brown, Drew Rhodes, Zak Sauve
	Chris Roberts
Graduate Assistants	
Cutter Leftwich (Offense), Hunter Rittimann (Offense)
Head Strength & Conditioning C	Coach Ryan Filo
	Kevin Brown
	Joe Price
•	Matt Turner
	r Damon Williams
•	Tyler Renard
	Alex Nicasio
	Daniel Benedict
	Joshua Guerra
	Nik Turner
	James Gellido
	/0101 / 50 505



Team Information

2020 Record	7-5 (.583)
2020 C-USA Record/Finish	5-2 (.714)/2nd, West
Letterwinners Returning/Lost	70/10
Starters Returning (O/D/ST)	24 (10/11/3)
Starters Lost (O/D/ST)	1 (1/0/0)
Offensive Formation	Multiple
Defensive Formation	3-4

Program History

First Year	2011
All-Time Record	52-66 (.441)
All-Time Home Record	31-28 (.525)
All-Time Away Record	21-37 (.362)
All-Time Neutral Record	0-1 (.000)
All-Time Conference Record_	33-36 (.478)
	WAC: 3-3 (.500), 2012
	_ C-USA: 30-33 (.476), 2013-present

Athletics Communications

Associate AD (primary	contact)Kyle Stephens
Email	kyle.stephens@utsa.edu
Phone	(210) 887-3636
Associate Director (sec	ondary contact) Brent Ingram
Email	brent.ingram@utsa.edu
Phone	(210) 845-8651
Assistant Director	Whitney Truax
Email	whitney.truax@utsa.edu
Phone	(817) 584-7758
Address	One UTSA Circle, San Antonio, TX 78249
Website	goUTSA.com
Facebook	facebook.com/UTSAFTBL
Twitter	@UTSAFTBL
Instagram	utsaftbl



WE ARE UTSA

When referencing the University of Texas at San

Antonio Athletics PLEASE USE THE ACRONYM

UTSA AND THE NICKNAME ROADRUNNERS.

Please refrain from using UT-San Antonio, Texas
San Antonio, UT-SA or any other variation.

(210) 458-5011

Football Office Phone

«2021 UTSA SCHEDULE»

DATE	OPPONENT	LOCATION	TV	TIME (CT)
Sept. 4	at Illinois	Champaign, Ill.	BTN	6:30 p.m.
Sept. 11	Lamar	San Antonio, Texas	ESPN3	5 p.m.
Sept. 18	Middle Tennessee*	San Antonio, Texas	ESPN+	5 p.m.
Sept. 25	at Memphis	Memphis, Tenn.	TBA	TBA
Oct. 2	UNLV	San Antonio, Texas	ESPN Networks	5 p.m.
Oct. 9	at WKU*	Bowling Green. Ky.	Stadium	6 p.m.
Oct. 16	Rice*	San Antonio, Texas	ESPN Networks	5 p.m.
Oct. 23	at Louisiana Tech*	Ruston, La.	Stadium	6 p.m.
Nov. 6	at UTEP*	El Paso, Texas	ESPN Networks	3 p.m.
Nov. 13	Southern Miss*	San Antonio, Texas	ESPN Networks	2:30 p.m.
Nov. 20	UAB*	San Antonio, Texas	ESPN Networks	2:30 p.m.
Nov. 27	at North Texas*	Denton, Texas	ESPN Networks	1 p.m.
Dec. 3	Conference USA Championship Game	TBA	CBS Sports Network	6 p.m.

schedule is subject to change • home games in bold and played at Alamodome • *Conference USA game

BTN - Big Ten Network



«2021 UTSA NUMERICAL ROSTER»

Fig. Converse Fig. Fig. Converse Fig. Fig. Converse Fig. Fig. Fig. Converse Fig. Fig.	#	Name	Pos.	Height	Weight	YrExp.	Hometown (High School/Previous School[s])		
0. Robind Mildorn S 5-9 205 Jr21 Convener. Recost (Judicion HS) 1. Jarjoin Flores DL 2-9 300 5×-41 Montan, Recost (Judicion HS) 2. Josabia Cephrus VRR 6-3 275 Sr21 Houston, Texas (Judicion HS) 3. Sincer McCormick R8 5-9 205 Jr21 Convener. Recost (Judicion HS) 3. Jarig Wooden C8 6-4 205 Sr21 Convener. Recost (Judicion HS) 4. Zokhori Fronklin WR 6-1 185 Jr21 Code of HIII HS) 4. Zokhori Fronklin WR 6-1 185 Jr21 Cedor HIII HSO 5. Breeden Brody R8 3-11 215 Sr21 Cedor HIII Resox (God HIII HS) 6. Lorenzo Dantzler DL 6-1 260 Sr31 Shinter, Boxes (Shinter HS) 7. Daddina Roylo G8 6-2 220 Sr31 Shinter, Boxes (Shinter HS) 8. Jamel Ugon HB 6-2 220 Sr11 Bluebracio, Boxes (Shinter HS)						-			
Individe Hayman									
Lestro Viction TE 6-5 275 Sr-214 SeleVille, Go. (Shilok HS/Hatchison (Kon.) CC)	1								
2 Jouhn Caphus WR 6-3 190 Jr. 2. Houston Toxos (Dekaney HS)	1	, ,	TE			Sr2L	Snellville, Ga. (Shiloh HS/Hutchinson [Kan.] CC)		
2	2	•							
Total Woolen	2	•	OLB				•		
A	3	Sincere McCormick	RB	5-9	205	Jr2L			
A Antonio Portix S S-8 190 Sr21 Reserve, Lo., (Eos St. John HS/Arizono)	3	Tariq Woolen	СВ	6-4	205	Sr3L	Fort Worth, Texas (Arlington Heights HS)		
Semenden Brandy	4	Zakhari Franklin	WR	6-1	185	Jr2L	Cedar Hill, Texas (Cedar Hill HS)		
Hunter Duplessis	4	Antonio Parks	S	5-8	190	Sr2L	Reserve, La. (East St. John HS/Arizona)		
Decision Toylor OLB 5-11 175 Sz-31 Starbville, Miss, Miss, Texas (Shiner, Texas (Shiner, Texas) (Shiner, Miss) (Shiner	5	Brenden Brady	RB	5-11	215	Sr3L	Cibolo, Texas (Steele HS)		
Zeption Taylor OlB 5-11 175 Siz-31 Shiner, Texos (Shinner HS)	5	Hunter Duplessis	PK/P	5-9	190	Sr3L	San Antonio, Texas (Cole HS)		
Source Continue	6	Lorenzo Dantzler	DL	6-1	260	Sr3L	Starkville, Miss. (Starkville HS/East Mississippi CC)		
	7	Dadrian Taylor	OLB	5-11	175	Sr3L	Shiner, Texas (Shiner HS)		
Clarence Hicks	8	Josh Adkins	QB	6-2	220	Sr1L	Bulverde, Texas (Smithson Valley HS/New Mexico State)		
O Clifford Chottman S 6-5 190 SrTR New Orleans, La (McDonogh 35 HS/Texas A&M)	8	Jamal Ligon	ILB	6-2	220	So1L	Tyler, Texas (Lee HS)		
Lowell Narcisse	9	Clarence Hicks	OLB	6-2	225	Sr2L	Pensacola, Fla. (Pine Forest HS/Hutchinson [Kan.] CC)		
	10			6-5	190	SrTR	New Orleans, La. (McDonogh 35 HS/Texas A&M)		
Tykee Ogle-Kellogg	10		QB						
Eddie Lee Marburger QB	<u>11</u>								
Description Color Color	<u>11</u>	, , ,							
13 Sheldon Jones WR 5-9 160 Sr3 New Orleans, La. [Warren Easton HS] 13 Jahnell Sam S 5-9 185 So1 New Orleans, La. [Warren Easton HS] 14 Isaiah Davis WR 6-1 195 So1 El Paso, Texas (Pebble Hills HS) 15 Tevor Harmanson ILB 6-3 225 Sr2 Dickinson, Texas (Pebble Hills HS) 15 Tevor Harmanson ILB 6-3 225 Sr2 Dickinson, Texas (Dickinson, HS/Blinn CC) 15 Cade Stoever WR 5-10 190 Jr1 Wimberley, Texas (Wimberley HS) 16 JayVean Cardwell CB 5-11 195 Jr1 Cibolo, Texas (Steele HS/Oklohema State) 16 Allen Horace II TE 6-4 250 So1 Crockett, Texas (Crockett HS) 16 Allen Horace II TE 6-4 250 So1 Crockett, Texas (Guyert HS) 17 Kaedric Cobbs RB 5-10 210 So1 Denton, Texas (Guyert HS) 17 Asyrus Simon DI 6-4 265 So1 Humble, Texas (Atasaccita HS) 18 Cam Peters GB 6-2 190 So1R Grenada, Miss. (Grenada HS/Mississippi Gulf Coast CC) 19 Julon Williams WR 5-9 190 Jr1 Crowrere, Texas (Budson HS/Houston) 20 Denzel Feaster ILB 6-3 225 SrTR Austin, Texas (Manor HS/Missouri) 21 Ken Robinson CB 5-11 175 So1 Grand Proirie, Texas (South Grand Prairie HS) 22 Kan Shockency S 6-0 185 Jr1 Rosenberg, Texas (Judson HS/Mary Hardin-Baylor) 23 Xavier Spencer CB 6-1 185 So1 Humble, Texas (Handro Cronsolidated HS/Mary Hardin-Baylor) 24 Jalen Rainey CB 6-4 200 FrHS San Antonio, Texas (Handro Cronsolidated HS/Mary Hardin-Baylor) 25 Avery Morris ILB 6-2 225 So1 Humble, Texas (Hardro Cronsolidated HS/Mary Hardin-Baylor) 26 Arey Morris ILB 6-2 225 So1 Humble, Texas (Hardro Cronsolidated HS/Mary Hardin-Baylor) 27 Jarrett Preston S 6-0 185 FrSQ Son Antonio, Texas (Hardro HS) 28 Jaren Randle WR 6-2 215 So1 Humble, Texas (Hardro HS) 29 Ronald Gurley S 6-2	<u>12</u>						•		
13 Jahmal Sam S 5-9 185 So1L New Orleans, La. (Warren Eastan HS) 14 Isasiah Davis WR 6-1 195 So1L El Paso, Texas (Pebble Hills HS) 15 Tevor Harmanson ILB 6-3 225 Sr2L Dickinson, Texas (Dickinson HS/Blinn CC) 15 Cade Stoever WR 5-10 190 Jr1L Wimberley, Texas (Wimberley HS) 16 JayVeon Cardwell CB 5-11 195 Jr1L Cibolo, Texas (Stafele HS/Okhdoma State) 16 JayVeon Cardwell CB 5-11 195 Jr1L Cibolo, Texas (Stafele HS/Okhdoma State) 16 Allen Horace II TE 6-4 2-50 So1L Crockett, Texas (Crockett HS) 16 Dru Prox ILB 6-2 225 SrRR Kaufman, Texas (Kaufman HS/Kansas) 17 Kaedric Cobbs RB 5-10 210 So1L Denton, Texas (Guyer HS) 17 Asyrus Simon DL 6-4 2-65 So1L Denton, Texas (Guyer HS) 18 Analik Jones Olb 6-2 190 SoTR Grenada Miss, (Grenada HS/Mississippi Gulf Coast CC) 18 Cam Peters QB 6-4 205 FrSQ Stafford, Texas (Stafford HS) 19 Julon Williams WR 5-9 190 Jr1L Converse, Texas (Judson HS/Kansas) 20 Denzel Feaster ILB 6-3 225 SrTR Austin, Texas (Monor HS/Kansas) 20 Cameron Wilkins ILB 6-2 230 SrTR Del Valle, Texas (Del Valle HS/Missouri) 21 Ken Robinson CB 5-11 175 So1L Grand Prairie, Texas (South Grand Prairie HS) 21 Justin Rodriguez RB 5-7 180 FrSQ San Antonio, Texas (Brandeis HS) 3 Justin Rodriguez RB 5-7 180 FrHS San Antonio, Texas (Brandeis HS) 3 Justin Rodriguez RB 5-7 180 FrHS San Antonio, Texas (Brandeis HS) 3 Justin Rodriguez RB 5-7 180 FrHS San Antonio, Texas (Brandeis HS) 3 Justin Rodriguez RB 5-7 180 FrHS San Antonio, Texas (Brandeis HS) 3 Justin Rodriguez RB 5-7 180 FrHS San Antonio, Texas (Harlan HS) 3 Justin Rodriguez RB 5-7 180 FrHS San Antonio, Texas (Harlan HS) 3 Justin Rodriguez RB 5-7 180 Justin Rodriguez RB 5-7 180 Justin Rodrig	12	, ,							
14 Isaiah Davis WR 6-1 195 So1L El Paso, Texas (Pebble Hills HS) 14 Dywan Griffin CB 5-11 180 Jr2L New Orleans, Lo, (Landry-Walker HS) 15 Trevor Harmanson ILB 6-3 225 Sr2L Dickinson, Texas (Dickinson HS/Blinn CC) 15 Cade Stoever WR 5-10 190 Jr1L Wimberley, Texas (Wimberley HS) 16 JayVeon Cardwell CB 5-11 195 Jr1L Cibolo, Texas (Steele HS/Oklahoma State) 16 Allen Horace II TE 6-4 250 So1L Crockert, Texas (Crockert HS) 16 Dru Prox ILB 6-2 225 SrTR Kaufman, Texas (Kaufman HS/Kansas) 17 Kaedric Cobbs RB 5-10 210 So1L Denton, Texas (Guyer HS) 17 Asyrus Simon DL 6-4 265 So1L Humble, Texas (Atascocita HS) 18 Malik Jones OLB 6-2 190 SoTR Grenada, Miss. (Grenada HS/Mississippi Gulf Coast CC) 19 Julon Williams WR 5-9 190 Jr1L Converse, Texas (Judson HS/Kansas) 19 Julon Williams WR 5-9 190 Jr1L Converse, Texas (Judson HS/Houston) 20 Denzel Feaster ILB 6-3 225 SrTR Austin, Texas (Ford Hexas (South Grand Proirie HS) 175 So1L Grand Proirie HS 175 So1L Grand Proirie, Texas (South Grand Proirie HS) 19 Julain Rodriguez RB 5-7 180 FrSQ San Antonio, Texas (Lohnson HS) 170 FrHS San Antonio, Texas (Indonar Consolidated HS/Mary Hardin-Baylor) 18 6-2 225 So1L Humble, Texas (Radon HS) 18 19 Julain Rodriguez RB 5-7 180 FrSQ San Antonio, Texas (Lohnson HS) 19 Julain Rodriguez RB 5-7 180 FrSQ San Antonio, Texas (Lohnson HS) 19 Julain Rodriguez RB 5-7 180 FrSQ San Antonio, Texas (Lohnson HS) 19 Julain Rodriguez RB 5-7 180 FrSQ San Antonio, Texas (Lohnson HS) 19 Julain Rodriguez RB 5-7 180 FrSQ San Antonio, Texas (Lohnson HS) 19 Julain Rodriguez RB 5-7 180 FrSQ San Antonio, Texas (Lohnson HS) 19 Julain Rodriguez RB 5-11 190 Sr3L Forney, Texas (Horlan HS) 19 Julain Rodr									
14 Dywan Griffin CB S-11 180 Jr21 New Orleans, La. (Landry-Walker HS)									
15 Trevor Harmanson 11									
15		•					•		
16							•		
16 Allen Horace 11									
16 Dru Prox ILB 6-2 225 SrTR Kaufman, Texas (Kaufman HS/Kansas) 17 Kaedric Cobbs RB 5-10 210 So1L Denton, Texas (Guyer HS) 18 Malik Jones OLB 6-2 190 SoTR Grenada, Miss. (Grenada HS/Mississippi Gulf Coast CC) 18 Cam Peters QB 6-4 205 FrSQ Stafford, Texas (Stafford HS) 19 Julon Williams WR 5-9 190 Jr1L Converse, Texas (Judson HS/Houston) 20 Denzel Feaster ILB 6-3 225 SrTR Austin, Texas (Manor HS/Kansas) 21 Ken Robinson CB 5-11 175 So1L Grand Prairie, Texas (South Grand Prairie HS) 21 Justin Rodriguez RB 5-7 180 FrSQ San Antonio, Texas (Johnson HS) 22 Ryan Shockency S 6-0 185 Jr1L Rosenberg, Texas (Judson HS) 23 Xavier Spencer CB 6-1 185 So1L Converse, Texas (Judson HS) 24 Jalen Rainey CB 6-4 200 FrHS San Antonio, Texas (Brandeis HS) 25 Avery Morris ILB 6-2 225 So1L Humble, Texas (Brandeis HS) 26 Corey Mayfield Jr. CB 5-11 190 Sr3L Son Antonio, Texas (Harlan HS) 27 Jarrett Preston S 6-0 190 Jr2L Missouri (Tyr, Texas (Ridge Point HS) 28 Je'Yaun Dabon S 6-1 180 So1L Houston, Texas (Lohnson HS) 29 Ryle Eaves WR 6-2 216 FrSQ San Antonio, Texas (Johnson HS) 20 PrHS San Antonio, Texas (Harlan HS) 21 Justin Rodriguez RB 5-10 190 Jr2L Missouri City, Texas (Ridge Point HS) 29 Ryle Eaves WR 5-9 145 FrSQ San Antonio, Texas (Lohnson HS) 20 Ronald Gurley S 6-2 210 FrHS San Antonio, Texas (Harlan HS) 21 San Antonio Rayas (Harlen Heights HS) 22 Ryle Eaves WR 5-9 145 FrSQ San Antonio Texas (Harlen Heights HS) 29 Ryle Eaves WR 5-9 145 FrSQ San Antonio Texas (Harlen Heights HS) 30 De'Anthony Lewis RB 6-1 195 FrHS San Augustine, Texas (Lohnson HS) 31 Kevorian Barnes RB 5-10 195 FrHS San Augustine, Texas (L		•							
17 Kaedric Cobbs RB 5-10 210 So1L Denton, Texas (Guyer HS) 17 Asyrus Simon DL 6-4 265 So1L Humble, Texas (Atascocita HS) 18 Malik Jones OLB 6-2 190 SoTR Grenada, Miss. (Grenada HS/Mississippi Gulf Coast CC) 18 Cam Peters QB 6-4 205 FrSQ Stafford, Texas (Stafford HS) 19 Julon Williams WR 5-9 190 Jr1L Converse, Texas (Judson HS/Houston) 20 Denzel Feaster ILB 6-3 225 SrTR Austin, Texas (Judson HS/Houston) 20 Cameron Wilkins ILB 6-2 230 SrTR Del Valle, Texas (Del Valle HS/Missouri) 21 Ken Robinson CB 5-11 175 So1L Grand Prairie, Texas (South Grand Prairie HS) 21 Justin Rodriguez RB 5-7 180 FrSQ San Antonio, Texas (Johnson HS) 22 Ryan Shockency S 6-0 185 Jr1L									
17							•		
18									
18 Cam Peters QB 6-4 205 FrSQ Stafford, Texas (Stafford HS) 19 Julon Williams WR 5-9 190 Jr1L Converse, Texas (Judson HS/Houston) 20 Denzel Feaster ILB 6-3 225 SrTR Austin, Texas (Manor HS/Kansas) 20 Cameron Wilkins ILB 6-2 230 SrTR Del Valle, Texas (Del Valle HS/Missouri) 21 Ken Robinson CB 5-11 175 So1L Grand Prairie, Texas (South Grand Prairie HS) 21 Justin Rodriguez RB 5-7 180 FrSQ San Antonio, Texas (Johnson HS) 22 Ryan Shockency S 6-0 185 Jr1L Rosenberg, Texas (Judson HS) 23 Xavier Spencer CB 6-1 185 So1L Converse, Texas (Judson HS) 24 Jalen Rainey CB 6-4 200 FrHS San Antonio, Texas (Judson HS) 24 Dre Spriggs WR 6-3 170 FrHS San Antonio, Texas (•				001.12			
19 Julon Williams WR 5-9 190 Jr1L Converse, Texas (Judson HS/Houston) 20 Denzel Feaster ILB 6-3 225 SrTR Austin, Texas (Manor HS/Kansas) 20 Cameron Wilkins ILB 6-2 230 SrTR Del Valle, Texas (Del Valle HS/Missouri) 21 Ken Robinson CB 5-11 175 So1L Grand Prairie, Texas (South Grand Prairie HS) 21 Justin Rodriguez RB 5-7 180 FrSQ San Antonio, Texas (Johnson HS) 22 Ryan Shockency S 6-0 185 Jr1L Rosenberg, Texas (Lamar Consolidated HS/Mary Hardin-Baylor) 23 Xavier Spencer CB 6-1 185 So1L Converse, Texas (Lumar Consolidated HS/Mary Hardin-Baylor) 24 Jalen Rainey CB 6-4 200 FrHS San Antonio, Texas (Brandeis HS) 24 Dre Spriggs WR 6-3 170 FrHS San Antonio, Texas (Harlan HS) 25 Avery Morris ILB 6-2 <									
20 Denzel Feaster ILB 6-3 225 SrTR Austin, Texas (Manor HS/Kansas) 20 Cameron Wilkins ILB 6-2 230 SrTR Del Valle, Texas (Del Valle HS/Missouri) 21 Ken Robinson CB 5-11 175 So1L Grand Prairie, Texas (South Grand Prairie HS) 21 Justin Rodriguez RB 5-7 180 FrSQ San Antonio, Texas (Johnson HS) 22 Ryan Shockency S 6-0 185 JrIL Rosenberg, Texas (Lamar Consolidated HS/Mary Hardin-Baylor) 23 Xavier Spencer CB 6-1 185 SoIL Converse, Texas (Judson HS) 24 Jalen Rainey CB 6-4 200 FrHS San Antonio, Texas (Brandeis HS) 24 Dre Spriggs WR 6-3 170 FrHS San Antonio, Texas (Harlan HS) 25 Avery Morris ILB 6-2 225 SoIL Humble, Texas (Atascocita HS) 26 Corey Mayfield Jr. CB 5-11 190 Sr31 </td <td></td> <td></td> <td></td> <td></td> <td></td> <td></td> <td></td>									
20 Cameron Wilkins ILB 6-2 230 SrTR Del Valle, Texas (Del Valle HS/Missouri) 21 Ken Robinson CB 5-11 175 So1L Grand Prairie, Texas (South Grand Prairie HS) 21 Justin Rodriguez RB 5-7 180 FrSQ San Antonio, Texas (Johnson HS) 22 Ryan Shockency S 6-0 185 Jr1L Rosenberg, Texas (Judson HS) 23 Xavier Spencer CB 6-1 185 So1L Converse, Texas (Judson HS) 24 Jalen Rainey CB 6-4 200 FrHS San Antonio, Texas (Brandeis HS) 24 Dre Spriggs WR 6-3 170 FrHS San Antonio, Texas (Harlan HS) 25 Avery Morris ILB 6-2 225 So1L Humble, Texas (Atascocita HS) 26 Corey Mayfield Jr. CB 5-11 190 Sr3L Forney, Texas (North Forney HS) 27 Jarrett Preston S 6-0 190 Jr2L Missouri City, T									
21 Ken Robinson CB 5-11 175 So1L Grand Prairie, Texas (South Grand Prairie HS) 21 Justin Rodriguez RB 5-7 180 FrSQ San Antonio, Texas (Johnson HS) 22 Ryan Shockency S 6-0 185 Jr1L Rosenberg, Texas (Lumar Consolidated HS/Mary Hardin-Baylor) 23 Xavier Spencer CB 6-1 185 So1L Converse, Texas (Judson HS) 24 Jalen Rainey CB 6-4 200 FrHS San Antonio, Texas (Brandeis HS) 24 Dre Spriggs WR 6-3 170 FrHS San Antonio, Texas (Brandeis HS) 25 Avery Morris ILB 6-2 225 So1L Humble, Texas (Atascocita HS) 26 Corey Mayfield Jr. CB 5-11 190 Sr3L Forney, Texas (North Forney HS) 27 Jarrett Preston S 6-0 190 Jr2L Missouri City, Texas (Ridge Point HS) 28 Je'Yaun Dabon S 6-1 180 So1L							· · · · · · · · · · · · · · · · · · ·		
21 Justin Rodriguez RB 5-7 180 FrSQ San Antonio, Texas (Johnson HS) 22 Ryan Shockency S 6-0 185 Jr1L Rosenberg, Texas (Lamar Consolidated HS/Mary Hardin-Baylor) 23 Xavier Spencer CB 6-1 185 So1L Converse, Texas (Judson HS) 24 Jalen Rainey CB 6-4 200 FrHS San Antonio, Texas (Brandeis HS) 24 Dre Spriggs WR 6-3 170 FrHS San Antonio, Texas (Brandeis HS) 24 Dre Spriggs WR 6-3 170 FrHS San Antonio, Texas (Brandeis HS) 24 Dre Spriggs WR 6-3 170 FrHS San Antonio, Texas (Harlan HS) 25 Avery Morris ILB 6-2 225 So1L Humble, Texas (Atascocita HS) 26 Corey Mayfield Jr. CB 5-11 190 Sr3L Forney, Texas (North Forney HS) 27 Jarrett Preston S 6-0 190 Jr2L Missouri City							, , , , , , , , , , , , , , , , , , , ,		
22 Ryan Shockency S 6-0 185 Jr1L Rosenberg, Texas (Lamar Consolidated HS/Mary Hardin-Baylor) 23 Xavier Spencer CB 6-1 185 So1L Converse, Texas (Judson HS) 24 Jalen Rainey CB 6-4 200 FrHS San Antonio, Texas (Brandeis HS) 24 Dre Spriggs WR 6-3 170 FrHS San Antonio, Texas (Harlan HS) 25 Avery Morris ILB 6-2 225 So1L Humble, Texas (Atascocita HS) 26 Corey Mayfield Jr. CB 5-11 190 Sr3L Forney, Texas (North Forney HS) 27 Jarrett Preston S 6-0 190 Jr2L Missouri City, Texas (Ridge Point HS) 28 Je'Vaun Dabon S 6-1 180 So1L Houston, Texas (Cypress Ridge HS) 28 Jaren Randle WR 6-2 185 FrSQ San Antonio, Texas (Johnson HS) 29 Kyle Eaves WR 5-9 145 FrSQ Austin, Tex									
23 Xavier Spencer CB 6-1 185 So1L Converse, Texas (Judson HS) 24 Jalen Rainey CB 6-4 200 FrHS San Antonio, Texas (Brandeis HS) 24 Dre Spriggs WR 6-3 170 FrHS San Antonio, Texas (Harlan HS) 25 Avery Morris ILB 6-2 225 So1L Humble, Texas (Atascocita HS) 26 Corey Mayfield Jr. CB 5-11 190 Sr3L Forney, Texas (North Forney HS) 27 Jarrett Preston S 6-0 190 Jr2L Missouri City, Texas (Ridge Point HS) 28 Je'Vaun Dabon S 6-1 180 So1L Houston, Texas (Cypress Ridge HS) 28 Jaren Randle WR 6-2 185 FrSQ San Antonio, Texas (Johnson HS) 29 Kyle Eaves WR 5-9 145 FrSQ Austin, Texas (Lake Travis HS) 29 Ronald Gurley S 6-2 210 FrSQ Killeen, Texas (Judson HS)		•							
24 Jalen Rainey CB 6-4 200 FrHS San Antonio, Texas (Brandeis HS) 24 Dre Spriggs WR 6-3 170 FrHS San Antonio, Texas (Harlan HS) 25 Avery Morris ILB 6-2 225 So1L Humble, Texas (Atascocita HS) 26 Corey Mayfield Jr. CB 5-11 190 Sr3L Forney, Texas (North Forney HS) 27 Jarrett Preston S 6-0 190 Jr2L Missouri City, Texas (Ridge Point HS) 28 Je'Vaun Dabon S 6-1 180 So1L Houston, Texas (Cypress Ridge HS) 28 Jaren Randle WR 6-2 185 FrSQ San Antonio, Texas (Johnson HS) 29 Kyle Eaves WR 5-9 145 FrSQ Austin, Texas (Lake Travis HS) 29 Ronald Gurley S 6-2 210 FrSQ Killeen, Texas (Harker Heights HS) 30 De'Anthony Lewis RB 6-1 195 FrHS Converse, Texas (Judson HS)									
24 Dre Spriggs WR 6-3 170 FrHS San Antonio, Texas (Harlan HS) 25 Avery Morris ILB 6-2 225 So1L Humble, Texas (Atascocita HS) 26 Corey Mayfield Jr. CB 5-11 190 Sr3L Forney, Texas (North Forney HS) 27 Jarrett Preston S 6-0 190 Jr2L Missouri City, Texas (Ridge Point HS) 28 Je'Vaun Dabon S 6-1 180 So1L Houston, Texas (Cypress Ridge HS) 28 Jaren Randle WR 6-2 185 FrSQ San Antonio, Texas (Johnson HS) 29 Kyle Eaves WR 5-9 145 FrSQ Austin, Texas (Lake Travis HS) 29 Ronald Gurley S 6-2 210 FrSQ Killeen, Texas (Harker Heights HS) 30 De'Anthony Lewis RB 6-1 195 FrHS Converse, Texas (Judson HS) 31 Kevorian Barnes RB 5-10 195 FrHS San Augustine, Texas (Del Valle H		•							
25 Avery Morris ILB 6-2 225 So1L Humble, Texas (Atascocita HS) 26 Corey Mayfield Jr. CB 5-11 190 Sr3L Forney, Texas (North Forney HS) 27 Jarrett Preston S 6-0 190 Jr2L Missouri City, Texas (Ridge Point HS) 28 Je'Vaun Dabon S 6-1 180 So1L Houston, Texas (Cypress Ridge HS) 28 Jaren Randle WR 6-2 185 FrSQ San Antonio, Texas (Johnson HS) 29 Kyle Eaves WR 5-9 145 FrSQ Austin, Texas (Lake Travis HS) 29 Ronald Gurley S 6-2 210 FrSQ Killeen, Texas (Harker Heights HS) 30 De'Anthony Lewis RB 6-1 195 FrHS Converse, Texas (Judson HS) 31 Kevorian Barnes RB 5-10 195 FrHS San Augustine, Texas (San Augustine HS) 32 Karch Gardiner WR 5-9 180 SoTR El Paso, Texas (Del V		•							
26 Corey Mayfield Jr. CB 5-11 190 Sr3L Forney, Texas (North Forney HS) 27 Jarrett Preston S 6-0 190 Jr2L Missouri City, Texas (Ridge Point HS) 28 Je'Vaun Dabon S 6-1 180 So1L Houston, Texas (Cypress Ridge HS) 28 Jaren Randle WR 6-2 185 FrSQ San Antonio, Texas (Johnson HS) 29 Kyle Eaves WR 5-9 145 FrSQ Austin, Texas (Lake Travis HS) 29 Ronald Gurley S 6-2 210 FrSQ Killeen, Texas (Harker Heights HS) 30 De'Anthony Lewis RB 6-1 195 FrHS Converse, Texas (Judson HS) 31 Kevorian Barnes RB 5-10 195 FrHS San Augustine, Texas (San Augustine HS) 32 Karch Gardiner WR 5-9 180 SoTR El Paso, Texas (Del Valle HS/Arkansas)							·		
27 Jarrett Preston S 6-0 190 Jr2L Missouri City, Texas (Ridge Point HS) 28 Je'Vaun Dabon S 6-1 180 So1L Houston, Texas (Cypress Ridge HS) 28 Jaren Randle WR 6-2 185 FrSQ San Antonio, Texas (Johnson HS) 29 Kyle Eaves WR 5-9 145 FrSQ Austin, Texas (Lake Travis HS) 29 Ronald Gurley S 6-2 210 FrSQ Killeen, Texas (Harker Heights HS) 30 De'Anthony Lewis RB 6-1 195 FrHS Converse, Texas (Judson HS) 31 Kevorian Barnes RB 5-10 195 FrHS San Augustine, Texas (San Augustine HS) 32 Karch Gardiner WR 5-9 180 SoTR El Paso, Texas (Del Valle HS/Arkansas)		•							
28 Je'Vaun Dabon S 6-1 180 So1L Houston, Texas (Cypress Ridge HS) 28 Jaren Randle WR 6-2 185 FrSQ San Antonio, Texas (Johnson HS) 29 Kyle Eaves WR 5-9 145 FrSQ Austin, Texas (Lake Travis HS) 29 Ronald Gurley S 6-2 210 FrSQ Killeen, Texas (Harker Heights HS) 30 De'Anthony Lewis RB 6-1 195 FrHS Converse, Texas (Judson HS) 31 Kevorian Barnes RB 5-10 195 FrHS San Augustine, Texas (San Augustine HS) 32 Karch Gardiner WR 5-9 180 SoTR El Paso, Texas (Del Valle HS/Arkansas)	27						•		
28 Jaren Randle WR 6-2 185 FrSQ San Antonio, Texas (Johnson HS) 29 Kyle Eaves WR 5-9 145 FrSQ Austin, Texas (Lake Travis HS) 29 Ronald Gurley S 6-2 210 FrSQ Killeen, Texas (Harker Heights HS) 30 De'Anthony Lewis RB 6-1 195 FrHS Converse, Texas (Judson HS) 31 Kevorian Barnes RB 5-10 195 FrHS San Augustine, Texas (San Augustine HS) 32 Karch Gardiner WR 5-9 180 SoTR El Paso, Texas (Del Valle HS/Arkansas)							,		
29 Kyle Eaves WR 5-9 145 FrSQ Austin, Texas (Lake Travis HS) 29 Ronald Gurley S 6-2 210 FrSQ Killeen, Texas (Harker Heights HS) 30 De'Anthony Lewis RB 6-1 195 FrHS Converse, Texas (Judson HS) 31 Kevorian Barnes RB 5-10 195 FrHS San Augustine, Texas (San Augustine HS) 32 Karch Gardiner WR 5-9 180 SoTR El Paso, Texas (Del Valle HS/Arkansas)									
29Ronald GurleyS6-2210FrSQKilleen, Texas (Harker Heights HS)30De'Anthony LewisRB6-1195FrHSConverse, Texas (Judson HS)31Kevorian BarnesRB5-10195FrHSSan Augustine, Texas (San Augustine HS)32Karch GardinerWR5-9180SoTREl Paso, Texas (Del Valle HS/Arkansas)	29						· · · ·		
30De'Anthony LewisRB6-1195FrHSConverse, Texas (Judson HS)31Kevorian BarnesRB5-10195FrHSSan Augustine, Texas (San Augustine HS)32Karch GardinerWR5-9180SoTREl Paso, Texas (Del Valle HS/Arkansas)	29	•		6-2					
31 Kevorian Barnes RB 5-10 195 FrHS San Augustine, Texas (San Augustine HS) 32 Karch Gardiner WR 5-9 180 SoTR El Paso, Texas (Del Valle HS/Arkansas)	30	•	RB	6-1	195		•		
	31	•	RB	5-10	195	FrHS	San Augustine, Texas (San Augustine HS)		
32 Caden Holt ILB 6-1 215 FrHS New Braunfels, Texas (Canyon HS)	32	Karch Gardiner	WR	5-9	180	SoTR	El Paso, Texas (Del Valle HS/Arkansas)		
	<u>32</u>	Caden Holt	ILB	6-1	215	FrHS	New Braunfels, Texas (Canyon HS)		

«2021 UTSA NUMERICAL ROSTER»

# Name	Pos.	Height	Weight	YrExp.	Hometown (High School/Previous School[s])		
33 B.J. Daniels	RB	6-1	210	Sr4L	Melbourne, Fla. (Palm Bay HS)		
33 Lamonte McDougle	DL	6-0	290	JrTR	Pompano Beach, Fla. (Deerfield Beach HS/Washington State)		
34 JaCorey Hyder	TE	6-3	245	FrHS	Woodville, Texas (Woodville HS)		
35 Lucas Dean	Р	6-2	205	Jr2L	Dunsborough, Australia (St Mary MacKillop College)		
35 Xavier Player	СВ	6-0	175	FrTR	Cibolo, Texas (Steele HS/Oklahoma State/Blinn JC)		
36 Sean Berry	СВ	5-10	175	So1L	Dallas, Texas (Wilson HS)		
37 Myles Benning	TE	6-0	250	Sr2L	The Colony, Texas (The Colony HS/Navy)		
37 Nate Hawkins	ILB	6-0	220	FrSQ	Katy, Texas (Seven Lakes HS)		
38 Tyler Mahnke	ILB	6-3	235	Sr3L	San Jose, Calif. (Round Rock [Texas] HS)		
39 Jaylon Lott	RB	6-0	215	So1L	Carrollton, Texas (Hebron HS)		
39 Kyle Wakefield	ILB	6-0	210	JrSQ	Austin, Texas (Lake Travis HS/Trinity Valley CC)		
40 Jimmori Robinson	OLB	6-6	235	SoTR	Alexandria, Va. (Hayfield Secondary HS/Monroe [N.Y.] College)		
41 De'Marco Guidry	ILB	6-0	220	Sr2L	La Marque, Texas (La Marque HS)		
44 Ronald Triplette	DL	6-2	260	FrTR	Houston, Texas (Shadow Creek HS/Kansas State)		
45 Ke'Chawn Compton	TE	6-2	240	JrSQ	Beaumont, Texas (Central HS)		
45 DeQuarius Henry	OLB	6-3	240	Sr4L	Houston, Texas (Sharpstown HS)		
49 Trumane Bell II	DL	6-2	255	Jr2L	Dallas, Texas (Lake Highlands HS)		
50 Jaden Jones	DL	6-2	300	FrSQ	San Antonio, Texas (East Central HS)		
52 Cade Collenback	LS	6-2	240	Jr1L	San Antonio, Texas (O'Connor HS/Tyler JC)		
53 Caleb Cantrell	LS	5-11	215	Sr2L	Hurst, Texas (Birdville HS/Wyoming)		
54 Caleb Lewis	OLB	6-3	225	FrHS	Cibolo, Texas (Steele HS)		
55 Ahofitu Maka	OL	6-3	335	Sr2L	Honolulu, Hawaiʻi (Punahou HS/Independence [Kan.] CC)		
56 Trey Moore	OLB	6-2	250	FrHS	Spring Branch, Texas (Smithson Valley HS)		
56 Alex Wyant	OL	6-5	310	JrTR	Santa Ana, Calif. (Foothill HS/Orange Coast College/UConn)		
58 Terrell Haynes	OL	6-3	340	Jr2L	Arlington, Texas (Seguin HS)		
61 Kevin Davis	OL	6-3	335	Sr3L	Angleton, Texas (Angleton HS)		
62 Robert Rigsby	OL	6-4	330	FrHS	Converse, Texas (Judson HS)		
64 Ernesto Almaraz	OL	6-2	295	Jr1L	Los Angeles, Calif. (Salesian HS/East Los Angeles College)		
65 Kamron Scott	OL	6-4	340	FrHS	Converse, Texas (Judson HS)		
66 Dominic Pastucci	OL	6-5	315	Sr4L	Pflugerville, Texas (Hendrickson HS)		
68 Frankie Martinez	OL	6-3	295	FrHS	San Antonio, Texas (East Central HS)		
69 Monte Williams	OL	6-2	310	So1L	Mesquite, Texas (Horn HS)		
70 Jalyn Galmore	OL	6-5	295	Sr2L	Batesville, Miss. (South Panola HS/Itawamba [Miss.] CC)		
71 Rudy Aleman Jr.	OL	6-1	315	JrSQ	San Antonio, Texas (Warren HS)		
72 River Gordon	OL	6-4	305	FrHS	Mansfield, Texas (Mansfield HS)		
73 Demetris Allen	<u>OL</u>	6-3	285	So1L	Hattiesburg, Miss. (Hattiesburg HS)		
74 Spencer Burford	OL	6-5	295	Sr3L	San Antonio, Texas (Wagner HS)		
75 Brandon Rolfe	OL	6-3	310	<u>Sr1L</u>	Dallas, Texas (Commerce HS/Ellsworth [Iowa] CC)		
76 Luke Lapeze	OL	6-5	305	FrHS	Humble, Texas (Summer Creek HS)		
77 Makai Hart	OL	6-4	300	Sr1L	Clinton, Iowa (Clinton HS/Trinity Valley [Texas] CC)		
78 Daniel Santallana	OL	6-3	295	FrSQ	San Antonio, Texas (East Central HS)		
79 Ronnie Garza	<u>OL</u>	6-6	295	FrHS	Edinburg, Texas (Vela HS)		
80 Dan Dishman	TE	6-5	235	FrSQ	Seabrook, Texas (Clear Falls HS)		
81 Tre'Von Bradley	WR	6-1	185	JrTR	Cleburne, Texas (Cleburne HS/Houston)		
83 Gregory Clayton Jr.	WR_	5-10	180	Sr1L	Convent, La. (Lutcher HS/Trinity Valley [Texas] CC)		
84 Oscar Cardenas	TE	6-4	275	So1L	San Antonio, Texas (Brandeis HS)		
85 Kennedy Lewis	WR	6-3	190	FrTR	Melissa, Texas (Melissa HS/Texas)		
86 Peter Gray	TE	6-4	250	Jr1L	Tupelo, Miss. (Tupelo HS)		
87 Gavin Sharp	TE	6-5	235	Sr3L	Leander, Texas (Rouse HS)		
88 De'Corian Clark	WR	6-2	210	Jr2L	Fort Worth, Texas (Wyatt HS)		
90 Brandon Brown	DL	6-2	305	FrTR	Katy, Texas (Morton Ranch HS/Tulane)		
91 Ethan Laing	P	5-11	190	FrHS	Boerne, Texas (Champion HS)		
92 Everett Ornstein	PK_	6-0	175	So1L	Houston, Texas (Langham Creek HS)		
95 Christian Clayton	DL	6-2	275	So1L	Fort Worth, Texas (South Hills HS)		
97 Walker Baty	DL	6-3	290	So1L	Liberty Hill, Texas (Liberty Hill HS)		
99 Brandon Matterson	DL	6-2	290	Sr3L	San Antonio, Texas (Brandeis HS)		

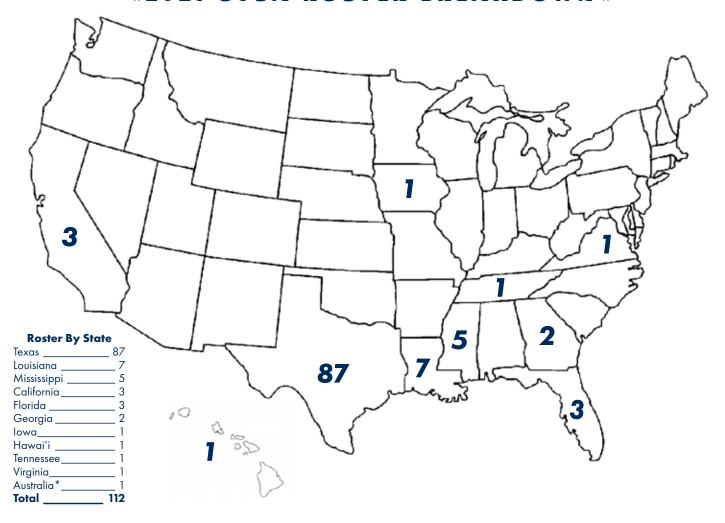
«2021 UTSA ALPHABETICAL ROSTER»

Name	#	Pos.	Height	Weight	YrExp.	Hometown (High School/Previous School[s])
Josh Adkins	8	QB	6-2	220	Sr1L	Bulverde, Texas (Smithson Valley HS/New Mexico State)
Rudy Aleman Jr.	<i>7</i> 1	OL	6-1	315	JrSQ	San Antonio, Texas (Warren HS)
Demetris Allen	<i>7</i> 3	OL	6-3	285	So1L	Hattiesburg, Miss. (Hattiesburg HS)
rnesto Almaraz	64	OL	6-2	295	Jr1L	Los Angeles, Calif. (Salesian HS/East Los Angeles College)
Kevorian Barnes	31	RB	5-10	195	FrHS	San Augustine, Texas (San Augustine HS)
Walker Baty	97	DL	6-3	290	So1L	Liberty Hill, Texas (Liberty Hill HS)
rumane Bell II	49	DL	6-2	255	Jr2L	Dallas, Texas (Lake Highlands HS)
Myles Benning	37	TE	6-0	250	Sr2L	The Colony, Texas (The Colony HS/Navy)
Sean Berry	36	СВ	5-10	175	So1L	Dallas, Texas (Wilson HS)
re'Von Bradley	81	WR	6-1	185	JrTR	Cleburne, Texas (Cleburne HS/Houston)
Brenden Brady	5	RB	5-11	215	Sr3L	Cibolo, Texas (Steele HS)
Brandon Brown	90	DL	6-2	305	FrTR	Katy, Texas (Morton Ranch HS/Tulane)
Spencer Burford	74	OL	6-5	295	Sr3L	San Antonio, Texas (Wagner HS)
Caleb Cantrell	53	LS	5-11	215	Sr2L	Hurst, Texas (Birdville HS/Wyoming)
Oscar Cardenas	84	TE	6-4	275	So1L	San Antonio, Texas (Brandeis HS)
ayVeon Cardwell	16	СВ	5-11	195	Jr1L	Cibolo, Texas (Steele HS/Oklahoma State)
oshua Cephus	2	WR	6-3	190	Jr2L	Houston, Texas (Dekaney HS)
Clifford Chattman	10	S	6-5	190	SrTR	New Orleans, La. (McDonogh 35 HS/Texas A&M)
De'Corian Clark	88	WR	6-2	210	Jr2L	Fort Worth, Texas (Wyatt HS)
Christian Clayton	95	DL	6-2	275	So1L	Fort Worth, Texas (South Hills HS)
Gregory Clayton Jr.	83	WR	5-10	180	Sr1L	Convent, La. (Lutcher HS/Trinity Valley [Texas] CC)
Caedric Cobbs	17	RB	5-10	210	So1L	Denton, Texas (Guyer HS)
Cade Collenback	52	LS	6-2	240	Jr1L	San Antonio, Texas (O'Connor HS/Tyler JC)
Ce'Chawn Compton	45	TE	6-2	240	JrSQ	Beaumont, Texas (Central HS)
e'Vaun Dabon	28	S	6-1	180	So1L	Houston, Texas (Cypress Ridge HS)
J. Daniels	33	RB	6-1	210	Sr4L	Melbourne, Fla. (Palm Bay HS)
orenzo Dantzler	6	DL	6-1	260	Sr3L	Starkville, Miss. (Starkville HS/East Mississippi CC)
saiah Davis	14	WR	6-1	195	So1L	El Paso, Texas (Pebble Hills HS)
Cevin Davis	61	OL	6-3	335	Sr3L	Angleton, Texas (Angleton HS)
ucas Dean	35	<u>OL</u>	6-2	205	Jr2L	Dunsborough, Australia (St Mary MacKillop College)
Dan Dishman	80	TE	6-5	235	FrSQ	Seabrook, Texas (Clear Falls HS)
Hunter Duplessis	5	PK/P	5-9	190	Sr3L	San Antonio, Texas (Cole HS)
Cyle Eaves	29	WR	5-9	145	FrSQ	Austin, Texas (Lake Travis HS)
•	20		6-3		SrTR	Austin, Texas (Manor HS/Kansas)
Denzel Feaster		ILB		225		
Zakhari Franklin	<u>4</u> 70	WR OL	6-1 6-5	185	Jr2L Sr2L	Cedar Hill, Texas (Cedar Hill HS) Batesville, Miss. (South Panola HS/Itawamba [Miss.] CC)
alyn Galmore Carch Gardiner				295		
	32	WR	5-9	180	SoTR	El Paso, Texas (Del Valle HS/Arkansas)
Connie Garza	<u>79</u>	OL	6-6	295	FrHS	Edinburg, Texas (Vela HS)
liver Gordon	72	OL_	6-4	305	FrHS	Mansfield, Texas (Mansfield HS)
eter Gray	86	TE	6-4	250	Jr1L	Tupelo, Miss. (Tupelo HS)
Dywan Griffin	14	CB	5-11	180	Jr2L	New Orleans, La. (Landry-Walker HS)
De'Marco Guidry	41	ILB	6-0	220	Sr2L	La Marque, Texas (La Marque HS)
tonald Gurley	29	<u>S</u>	6-2	210	FrSQ	Killeen, Texas (Harker Heights HS)
revor Harmanson	15	ILB	6-3	225	Sr2L	Dickinson, Texas (Dickinson HS/Blinn CC)
rank Harris	0	QB	6-0	200	Sr2L	Schertz, Texas (Clemens HS)
Nakai Hart	77	OL	6-4	300	Sr1L	Clinton, Iowa (Clinton HS/Trinity Valley [Texas] CC)
Vate Hawkins	37	ILB	6-0	220	FrSQ	Katy, Texas (Seven Lakes HS)
aylon Haynes	11	DL	6-2	300	Sr4L	Wharton, Texas (Wharton HS)
errell Haynes	58	OL	6-3	340	Jr2L	Arlington, Texas (Seguin HS)
DeQuarius Henry	45	OLB	6-3	240	Sr4L	Houston, Texas (Sharpstown HS)
Clarence Hicks	9	OLB	6-2	225	Sr2L	Pensacola, Fla. (Pine Forest HS/Hutchinson [Kan.] CC)
Caden Holt	32	ILB	6-1	215	FrHS	New Braunfels, Texas (Canyon HS)
Allen Horace II	16	TE	6-4	250	So1L	Crockett, Texas (Crockett HS)
aCorey Hyder	34	TE	6-3	245	FrHS	Woodville, Texas (Woodville HS)
aden Jones	50	DL	6-2	300	FrSQ	San Antonio, Texas (East Central HS)
Malik Jones	18	OLB	6-2	190	SoTR	Grenada, Miss. (Grenada HS/Mississippi Gulf Coast CC)

«2021 UTSA ALPHABETICAL ROSTER»

Name	#	Pos.	Height	Weight	YrExp.	Hometown (High School/Previous School[s])
Sheldon Jones	13	WR	5-9	160	Sr3L	New Orleans, La. (Warren Easton HS)
Ethan Laing	91	Р	5-11	190	FrHS	Boerne, Texas (Champion HS)
Luke Lapeze	76	OL	6-5	305	FrHS	Humble, Texas (Summer Creek HS)
Caleb Lewis	54	OLB	6-3	225	FrHS	Cibolo, Texas (Steele HS)
De'Anthony Lewis	30	RB	6-1	195	FrHS	Converse, Texas (Judson HS)
Kennedy Lewis	85	WR	6-3	190	FrTR	Melissa, Texas (Melissa HS/Texas)
Jamal Ligon	8	ILB	6-2	220	So1L	Tyler, Texas (Lee HS)
Jaylon Lott	39	RB	6-0	215	So1L	Carrollton, Texas (Hebron HS)
Tyler Mahnke	38	ILB	6-3	235	Sr3L	San Jose, Calif. (Round Rock [Texas] HS)
Ahofitu Maka	55	OL	6-3	335	Sr2L	Honolulu, Hawai'i (Punahou HS/Independence [Kan.] CC)
Eddie Lee Marburger	12	QB	6-1	205	FrHS	McAllen, Texas (Sharyland Pioneer HS)
Frankie Martinez	68	OL	6-3	295	FrHS	San Antonio, Texas (East Central HS)
Brandon Matterson	99	DL	6-2	290	Sr3L	San Antonio, Texas (Brandeis HS)
Corey Mayfield Jr.	26	СВ	5-11	190	Sr3L	Forney, Texas (North Forney HS)
Sincere McCormick	3	RB	5-9	205	Jr2L	Converse, Texas (Judson HS)
Lamonte McDougle	33	DL	6-0	290	JrTR	Pompano Beach, Fla. (Deerfield Beach HS/Washington State)
Trey Moore	56	OLB	6-2	250	FrHS	Spring Branch, Texas (Smithson Valley HS)
Avery Morris	25	ILB	6-2	225	So1L	Humble, Texas (Atascocita HS)
Lowell Narcisse	10	QB	6-2	255	Sr2L	Vacherie, La. (St. James HS/LSU/Mississippi Gulf Coast CC)
Kelechi Nwachuku	11	S	6-0	210	Jr2L	McAllen, Texas (Memorial HS)
Tykee Ogle-Kellogg	11	WR	6-5	200	Jr2L	Alcoa, Tenn. (Alcoa HS)
Everett Ornstein	92	PK	6-0	175	So1L	Houston, Texas (Langham Creek HS)
Antonio Parks	4	S	5-8	190	Sr2L	Reserve, La. (East St. John HS/Arizona)
Dominic Pastucci	66	OL	6-5	315	Sr4L	Pflugerville, Texas (Hendrickson HS)
Cam Peters	18	QB	6-4	205	FrSQ	Stafford, Texas (Stafford HS)
Xavier Player	35	CB	6-0	175	FrTR	Cibolo, Texas (Steele HS/Oklahoma State/Blinn JC)
Jarrett Preston	27	S	6-0	190	Jr2L	Missouri City, Texas (Ridge Point HS)
Dru Prox	16	ILB	6-2	225	SrTR	Kaufman, Texas (Kaufman HS/Kansas)
Jalen Rainey	24	СВ	6-4	200	FrHS	San Antonio, Texas (Brandeis HS)
Jaren Randle	28	WR	6-2	185	FrSQ	San Antonio, Texas (Johnson HS)
Robert Rigsby	62	OL	6-4	330	FrHS	Converse, Texas (Judson HS)
Jimmori Robinson	40	OLB	6-6	235	SoTR	Alexandria, Va. (Hayfield Secondary HS/Monroe [N.Y.] College)
Ken Robinson	21	СВ	5-11	175	So1L	Grand Prairie, Texas (South Grand Prairie HS)
Justin Rodriguez	21	RB	5-11 5-7	180	FrSQ	San Antonio, Texas (Johnson HS)
Brandon Rolfe	75	OL	6-3	310	Sr1L	Dallas, Texas (Commerce HS/Ellsworth [Iowa] CC)
Jahmal Sam	13	S	5-9	185	So1L	New Orleans, La. (Warren Easton HS)
Daniel Santallana		OL	6-3	295	FrSQ	San Antonio, Texas (East Central HS)
Kamron Scott	65	OL	6-4	340	FrHS	Converse, Texas (Judson HS)
Gavin Sharp	87	TE	6-5		Sr3L	Leander, Texas (Rouse HS)
•	22	S		235	Jr1L	Rosenberg, Texas (Lamar Consolidated HS/Mary Hardin-Baylor)
Ryan Shockency			6-0	185		, , ,
Asyrus Simon	17	DL CD	6-4	265	So1L	Humble, Texas (Atascocita HS) Converse, Texas (Judson HS)
Xavier Spencer	23	CB	6-1	185	So1L	San Antonio, Texas (Harlan HS)
Dre Spriggs	24	WR	6-3	170	FrHS	
Cade Stoever	15	WR	5-10	190	Jr1L	Wimberley, Texas (Wimberley HS)
Dadrian Taylor	7	OLB	5-11	175	Sr3L	Shiner, Texas (Shiner HS)
Donyai Taylor	12	OLB	6-1	205	So1L	Shiner, Texas (Shiner HS)
Ronald Triplette	44	DL	6-2	260	FrTR	Houston, Texas (Shadow Creek HS/Kansas State)
Kyle Wakefield	39	ILB	6-0	210	JrSQ	Austin, Texas (Lake Travis HS/Trinity Valley CC)
Leroy Watson	1	TE	6-5	275	Sr2L	Snellville, Ga. (Shiloh HS/Hutchinson [Kan.] CC)
Charles Wiley	2	OLB	6-3	255	Sr1L	Stockbridge, Ga. (Stockbridge HS/Mississippi)
Cameron Wilkins	20	ILB	6-2	230	SrTR	Del Valle, Texas (Del Valle HS/Missouri)
Julon Williams	19	WR	5-9	190	Jr1L	Converse, Texas (Judson HS/Houston)
Monte Williams	69	OL	6-2	310	So1L	Mesquite, Texas (Horn HS)
Rashad Wisdom	0	S	5-9	205	Jr2L	Converse, Texas (Judson HS)
Tariq Woolen	3	СВ	6-4	205	Sr3L	Fort Worth, Texas (Arlington Heights HS)
Alex Wyant	56	OL	6-5	310	JrTR	Santa Ana, Calif. (Foothill HS/Orange Coast College/UConn)

«2021 UTSA ROSTER BREAKDOWN»



Super Seniors (12)

Myles Benning B.J. Daniels Lorenzo Dantzler **Hunter Duplessis** Jalyn Galmore Jaylon Haynes DeQuarius Henry Clarence Hicks Antonio Parks Dominic Pastucci Leroy Watson Charles Wiley

Seniors (24)

Josh Adkins Brenden Brady Spencer Burford Caleb Cantrell Clifford Chattman Gregory Clayton Jr. Kevin Davis Denzel Feaster De'Marco Guidry Trevor Harmanson Frank Harris Makai Hart Sheldon Jones Tyler Mahnke Ahofitu Maka

Brandon Matterson Corey Mayfield Jr. Lowell Narcisse Dru Prox Brandon Rolfe Gavin Sharp Dadrian Taylor Cameron Wilkins Tariq Woolen

Juniors (25)

Rudy Aleman Jr. Ernesto Almaraz Trumane Bell II Tre'Von Bradley JayVeon Cardwell Joshua Cephus De'Corian Clark Cade Collenback Ke'Chawn Compton Lucas Dean Zakhari Franklin Peter Gray Dywan Griffin Terrell Haynes Sincere McCormick Lamonte McDougle Kelechi Nwachuku Tykee Ogle-Kellogg Jarrett Preston

Ryan Shockency Cade Stoever Kyle Wakefield Julon Williams Rashad Wisdom Alex Wyant

Sophomores (22)

Demetris Allen Walker Baty Sean Berry Oscar Cardenas Christian Clayton Kaedric Cobbs Je'Vaun Dabon Isaiah Davis Karch Gardiner Allen Horace II Malik Jones Jamal Ligon Jaylon Lott Avery Morris Everett Ornstein Jimmori Robinson Ken Robinson Jahmal Sam Asyrus Simon Xavier Spencer Donyai Taylor Monte Williams

Freshmen (29)

Kevorian Barnes Brandon Brown Dan Dishman Kyle Eaves Ronnie Garza River Gordon Ronald Gurley Nate Hawkins Caden Holt JaCorey Hyder Jaden Jones Ethan Laing Luke Lapeze Caleb Lewis De'Anthony Lewis Kennedy Lewis Eddie Lee Marburger Frankie Martinez Trey Moore Cam Peters Xavier Player Jalen Rainey Jaren Randle Robert Rigsby Justin Rodriguez Daniel Santallana Kamron Scott **Dre Spriggs** Ronald Triplette

«2021 UTSA STARTERS BREAKDOWN»

STARTERS RETURNING (24)

OFFENSE (10)

Pos.	#	Name (2020 games/starts)	Height	Weight	Year-Exp.	Hometown (High School/Previous School)
_QB	0	Frank Harris (11/10)	6-0	200	Sr2L	Schertz, Texas (Clemens HS)
RB	3	Sincere McCormick (11/11)	5-9	200	Jr2L	Converse, Texas (Judson HS)
WR	12	Joshua Cephus (12/12)	6-3	185	Jr2L	Spring, Texas (Dekaney HS)
WR	18	Zakhari Franklin (10/9)	6-1	185	Jr2L	Cedar Hill, Texas (Cedar Hill HS)
TE	4	Leroy Watson (12/11)	6-5	260	Sr2L	Snellville, Ga. (Shiloh HS/Hutchinson [Kan.] CC)
OL	74	Spencer Burford (11/10)	6-4	300	Sr3L	San Antonio, Texas (Wagner HS)
OL	61	Kevin Davis (10/10)	6-3	315	Sr3L	Angleton, Texas (Angleton HS)
OL	77	Makai Hart (9/8)	6-4	295	Sr1L	Clinton, Iowa (Clinton HS/Trinity Valley [Texas] CC)
OL	58	Terrell Haynes (11/6)	6-3	305	Jr2L	Arlington, Texas (Seguin HS)
С	55	Ahofitu Maka (11/11)	6-3	320	Sr2L	Honolulu, Hawai'i (Punahou HS/Independence [Kan.] CC)

DEFENSE (11)

Pos.	#	Name (2020 games/starts)	Height	Weight	Year-Exp.	Hometown (High School/Previous School)
DL	98	Lorenzo Dantzler (12/9)	6-2	245	Sr3L	Starkville, Miss. (Starkville HS/East Mississippi CC)
DL	1	Jaylon Haynes (9/8)	6-2	290	Sr4L	Wharton, Texas (Wharton HS)
DL	99	Brandon Matterson (10/10)	6-2	300	Sr3L	San Antonio, Texas (Brandeis HS)
LB	15	Trevor Harmanson (12/8)	6-3	230	Sr2L	Dickinson, Texas (Dickinson HS/Blinn CC)
LB	9	Clarence Hicks (12/8)	6-2	225	Sr2L	Pensacola, Fla. (Pine Forest HS/Hutchinson [Kan.] CC)
LB	88	Jamal Ligon (11/9)	6-3	245	So1L	Tyler, Texas (Lee HS)
LB	96	Charles Wiley (12/11)	6-2	245	Sr1L	Stockbridge, Ga. (Stockbridge HS/Mississippi)
S	4	Antonio Parks (12/10)	5-9	190	Sr2L	Reserve, La. (East St. John HS/Arizona)
S	0	Rashad Wisdom (12/10)	5-10	205	Jr2L	Converse, Texas (Judson HS)
СВ	26	Corey Mayfield Jr. (12/12)	5-11	195	Sr3L	Forney, Texas (North Forney HS)
СВ	20	Taria Woolen (11/7)	6-5	210	Sr3L	Fort Worth, Texas (Arlington Heights HS)

SPECIAL TEAMS (3)

Pos.	#	Name (2020 games)	Height	Weight	Year-Exp.	Hometown (High School/Previous School)
PK	48	Hunter Duplessis (12)	5-8	200	Sr3L	San Antonio, Texas (Cole HS)
P	35	Lucas Dean (12)	6-2	195	Jr2L	Dunsborough, Australia (St Mary MacKillop College)
DS	53	Caleb Cantrell (11)	5-11	205	Sr2L	Hurst, Texas (Birdville HS/Wyoming)

STARTERS LOST (1)

OFFENSE (1)

Pos.	#	Name (2020 games/starts)	Height	Weight	Hometown (High School/Previous School)
WR	6	Brennon Dingle (12/7)	5-10	180	Baltimore, Md. (Perry Hall HS/UMass)

DEFENSE (0)

SPECIAL TEAMS (0)

^{* 2020} roster numbers used



BUILDING THE NEXT GENERATION OF GREAT COLLEGE PROGRAMS

Conference USA is building the next generation of great college programs with innovative partnerships, dynamic leadership and diverse membership. We are STRONGER TOGETHER and determined to achieve our vision THE C-USA WAY. A league rich in history and tradition, C-USA prides itself on upholding unwavering standards of success and integrity throughout the ever-changing landscape of collegiate athletics. The commitment to excellence, leadership and its student-athletes in competition, academics and community remains at the forefront as the league embarks on its 27th season.

Conference USA enjoys a far-reaching fan base with its 14 members: Charlotte, FIU, Florida Atlantic, Louisiana Tech, Marshall, Middle Tennessee, North Texas, Old Dominion, Rice, Southern Miss, UAB, UTEP, UTSA and WKU.

Debuting in 1995, Conference USA teams have combined for 121 bowl appearances in football, 112 NCAA Tournament appearances in basketball, including three Final Fours, 77 NCAA baseball appearances including six College World Series berths, 100 NCAA soccer tournament appearances including five trips to the College Cup, and 41 individual national champions in track and field and cross country. The league celebrated its first team national championship with Marshall winning the 2020 Men's Soccer College Cup with a thrilling overtime victory.

Success is not limited to athletic achievement as more than 265 Conference USA student-athletes have garnered Academic All-America honors, and more than 877 have achieved academic all-district laurels and thousands of student-athletes have earned a college degree.

Conference USA sponsors competition in 20 sports – nine for men (baseball, basketball, cross country, football, golf, soccer, tennis, and indoor and outdoor track and field) and 11 for women (basketball, beach volleyball, cross country, golf, soccer, softball, swimming and diving, tennis, indoor and outdoor track and field, and volleyball).

The league promotes the scholar-athlete ideal, honoring outstanding academic achievement with numerous conference-sponsored awards, including the Commissioner's Honor Roll and the Commissioner's Academic Medal as well as sport-specific All-Academic teams.

C-USA annually awards 14 Jim Castañeda Postgraduate Scholarships, along with the Sport Academic Awards, Scholar-Athletes of the Year and the Institutional Academic Excellence Award. Additionally, Conference USA presents a Spirit of Service Award three times each year, recognizing student-athletes who excel on the field, in the classroom and give back to the community through significant service efforts and participation.

The conference's footprint is concentrated with 14 members in 10 states and a combined area population of more than 30 million. With a commitment to community involvement, the conference developed several initiatives to

«CONFERENCE USA»

maintain strong ties in C-USA cities, as well as with fans and alumni across the country. C-USA schools also place a priority on giving back to their communities through volunteer service with local and national organizations. Individually, student-athletes are recognized each season through the Spirit of Service award.

SUCCESS ON THE PLAYING FIELD

Conference USA performers have achieved great success in competition, placing the league among the top conferences in the nation.

Football

- 121 teams have earned bowl bids
- Eligible for the College Football Playoff
- Conference USA has seven guaranteed bowl selections for the 2021 season and associations with 16 different bowls. C-USA will send teams to the Bahamas Bowl and the R+L Carriers New Orleans Bowl, as well as participate in the Radiance Technologies Independence Bowl in 2021.

Men's Basketball

- 140 postseason teams (57 NCAA, 52 NIT, 15 CBI, 14 CIT, 2 LV16)
- One National Championship title game appearance
- Three Final Four teams
- Seven Elite Eight NCAA Tournament teams
- · One NIT Champion and six NIT semifinalists
- Two CBI Champions
- One CIT Championship
- Inaugural Las Vegas 16 Champion

Women's Basketball

- 55 NCAA Tournament appearances
- 70 WNIT appearances
- One Sweet 16 NCAA Tournament team
- Three WNIT semifinalists
- Two WBI Champions

Baseball

- 77 NCAA appearances
- Six College World Series appearances (2009, 2008, 2007, 2006, 2005 and 2001)
- 14 Super Regional appearances
- Has produced at least four teams in 11 of the past 16 NCAA Tournaments

Men's Soccer

- 2020 National Champion (Marshall)
- Five College Cup appearances

In addition to the numerous NCAA Tournament berths, C-USA has sent three softball teams to the Women's College World Series and four volleyball teams to the NCAA Sweet 16. The league has also had 41 national champions in NCAA track and field competition, one national champion in diving, and numerous NCAA individual and team competitors in cross country, golf, swimming, tennis, and track and field. The Michael L. Slive Athlete of the Year Award, named after the league's first commissioner, recognizes the most outstanding male and female student-athlete each season.

SUCCESS OFF THE FIELD

C-USA institutions are among the nation's best in academic performance of student-athletes, bolstered by the fact that student-athletes at league schools have a higher graduation rate than the general student population. Among C-USA's 5,000 student-athletes, there are champions off the playing field as well. In 27 years, more than 47,500 student-athletes have been named to the Commissioner's Honor Roll or received the Commissioner's Academic Medal, indicative of outstanding achievement in the classroom. Honor Roll is awarded to student-athletes in Conference sponsored sports that have achieved a 3.0 cumulative GPA or above, while Academic Medal recipients have achieved a 3.75 cumulative GPA or above.

C-USA MULTIMEDIA PARTNERS

C-USA enjoys significant exposure through various multimedia partners. Partnerships include CBS Sports Network, ESPN and Stadium. The multitiered selection process that is rooted in partnering with all entities has substantially increased the number of national, regional and digital appearances for football, men's and women's basketball and conference Olympic sports.

C-USA membership includes eight institutions in the Top 75 television markets, six in the Top 40 media markets and five in the Top 25 according to SNL Kagan. C-USA home markets include more than 13 million TV households with a total population of more than 30 million people.

CUSA.TV

Conference USA introduced CUSA TV in the fall of 2016. Powered by Sidearm Sports, CUSA TV includes live streaming of non-televised events, video on demand, specialty events, regular-season and championship event highlights, press conferences and feature stories. Available exclusively at CUSA.tv, it is one-stop online access to the league and each school has its own branded channel and URL.

C-USA IN THE COMMUNITY

Conference USA values the performances of its student-athletes on and off the playing field. The league also places an emphasis on cultivating relationships in C-USA member communities through volunteer service and has implemented several initiatives designed to maintain strong ties within our communities, as well as with fans and alumni across the country. Individually, student-athletes are recognized each season through the Spirit of Service award.

GOVERNANCE

Conference USA has significant representation in the NCAA governance structure. The presidents of the member institutions serve as the league's Board of Directors.

A PROUD HISTORY

Conference USA was formed in 1995 and quickly emerged as one of the nation's top conferences. The conference unveiled its name, logo and commissioner April 24, 1995, in Chicago. The league's charter members were Charlotte, Cincinnati, DePaul, Houston, Louisville, Marquette, Memphis, Saint Louis, Southern Miss, Tulane, UAB and USF. Eleven of the institutions began athletic participation in 1995, while Houston joined competition in the fall of 1996.

The league's headquarters were established in Chicago and, after nine years, relocated to the current office in Dallas, Texas. Britton Banowsky was named Commissioner in October 2002, succeeding Mike Slive, the league's first Commissioner. In October 2015, Judy MacLeod became the league's third Commissioner.

C-USA added East Carolina (September, 1996) and the United States Military Academy (March, 1997) as football members. ECU began league competition in 1997; Army in 1998 and UAB began football play in 1999. The league brought in TCU and ECU (1999) for all sports and they began competition in 2001. USF started C-USA football in 2003. Marshall, Rice, SMU, Tulsa, UCF and UTEP became full-time Conference USA members for all sports in 2005.

In 2013, charter member Charlotte returned to C-USA and was joined by new members FIU, Florida Atlantic, Louisiana Tech, Middle Tennessee, North Texas, Old Dominion and UTSA. WKU joined the league on July 1, 2014.

«2021 CONFERENCE USA CHAMPIONSHIP GAME»

2021 RYAN C-USA FOOTBALL CHAMPIONSHIP

Conference USA will host its 17th annual football championship game in 2021.

The event is slated for 6 p.m. CT on Friday, Dec. 3, and it will be televised by CBS Sports Network. The team with the highest league winning percentage will serve as host site for the game.

The title game will feature champions from the East and West divisions of the league.

Year Champion (C-USA Record)

2020 ___ UAB (3-1)

2019 ____ Florida Atlantic (7-1)

2018 ___ UAB (7-1)

2017 ____ Florida Atlantic (8-0)

2016 ___ WKU (7-1)

2015 ___ WKU (8-0)

2014 ___ Marshall (7-1)

2013____ Rice (7-1)

2012____ Tulsa (7-1)

2011 ____ Southern Miss (7-1)

2010 ___ UCF (7-1)

2009 ___ East Carolina (6-2)

2008 ___ East Carolina (6-2)

2007 ___ UCF (7-1)

2006 ___ Houston (7-1)

2005 ___ Tulsa (6-2)

2004 ___ Louisville (8-0)

2003 Southern Miss (8-0)

2002 ____ TCU (6-2) & Cincinnati (6-2)

2001 ___ Louisville (6-1)

2000 ___ Louisville (6-1)

1999 ___ Southern Miss (6-0)

1998 ___ Tulane (6-0)

1997 ___ Southern Miss (6-0)

1996 ____ Houston (4-1) & Southern Miss (4-1)





2021 RYAN C-USA FOOTBALL CHAMPIONSHIP

Friday, Dec. 3
Time: 6 p.m. CT
CBS Sports Network

WEST

Louisiana Tech

North Texas

Rice

Southern Miss

UAB

UTEP

UTSA

EAST

Charlotte

FIU

Florida Atlantic

Marshall

Middle Tennessee

Old Dominion

WKU

C-USA TIEBREAKER

Home field for the C-USA Championship Game will be awarded to the team that posts the highest regular season winning percentage against conference opposition. The first tiebreaker is the winner of a head-to-head match-up. Additional tie-breakers are in place if the teams did not meet.

MEDIA CREDENTIALS

Members of the media that wish to cover the C-USA Championship game will be required to request credentials through the league's online credential application system on ConferenceUSA.com.

Details about the C-USA Championship Game will be available throughout the season on conferenceusa.com.

Jorry Dichardson Stadium (15 314)

C-USA STADIUMS

Charlotto

Charlotte	Jerry Richardson Stadium (13,314)
FIU	Riccardo Silva Stadium (20,000)
Florida Atlantic	FAU Stadium (29,495)
Louisiana Tech	Joe Aillet Stadium (28,562)
Marshall	Joan C. Edwards Stadium (38,019)
Middle Tennessee	Johnny "Red" Floyd Stadium (30,788)
North Texas	Apogee Stadium (30,850)
Old Dominion	Kornblau Field at S.B. Ballard Stadium (22,480)
Rice	Rice Stadium (47,000)
Southern Miss	M.M. Roberts Stadium (36,000)
UAB	Legion Field (72,000)
UTEP	Sun Bowl (51,500)
UTSA	Alamodome (36,582)
WKU	Houchens Industries/L.T. Smith Stadium (22.113)

«2021 CONFERENCE USA BOWL SYNOPSIS»

Conference USA has seven contracted bowl arrangements each year through 2025.

2021

- Bahamas Bowl
- Independence Bowl
- New Orleans Bowl

Four selections from the following list:

- Armed Forces Bowl
- · Birmingham Bowl
- Boca Raton Bowl
- Camellia Bowl
- Cure Bowl
- Fenway Bowl
- First Responder Bowl
- Frisco Bowl
- Gasparilla Bowl
- Mobile Alabama Bowl
- Myrtle Beach Bowl
- New Mexico Bowl

Notes

- Bahamas Bowl: C-USA is scheduled to participate every year.
- New Orleans Bowl: C-USA is scheduled to participate every year.
- Mobile Alabama Bowl: C-USA will participate a maximum of three (3) times in the six (6) year period.
- Independence Bowl: C-USA is scheduled to participate in 2021 and 2025.
- Hawaii Bowl: C-USA is scheduled to participate in 2022 and 2024.

COLLEGE FOOTBALL PLAYOFF

Every Game Counts

The College Football Playoff (CFP) is a postseason event to determine college football's national champion on the field, while emphasizing the significance of college football's unique regular season where every game counts.

Rankings

The selection committee ranks the teams based on the members' evaluation of the teams' performance on the field, using conference championships won, strength of schedule, head-to-head results, and comparison of results against common opponents to decide among teams that are comparable.

Tradition

The New Year's holiday period belongs to college football, with two semifinal games rotating annually among the Cotton Bowl, Fiesta Bowl, Orange Bowl, Peach Bowl, Rose Bowl Game and Sugar Bowl.

Championship Monday

The two teams that win the Playoff Semifinals compete for the College Football Playoff National Championship. The national championship game is in a different city each year, always on a Monday night.

Universal Access

Every Football Bowl Subdivision (FBS) team has equal access to the College Football Playoff based on its performance during the regular season. No team automatically qualifies.

Governance

University presidents and chancellors from all 10 FBS conferences and Notre Dame serve as the board of managers and govern the administrative operations, with commissioners and Notre Dame athletics director (the Management Committee) managing the event. A small staff in the CFP office in Irving, Texas, carries out the day-to-day responsibilities.

Selection Committee

A talented group of 13 high-integrity individuals with experience as coaches, student-athletes, college administrators and journalists, along with sitting athletics directors, comprise the selection committee.

C-USA and the College Football Playoff

As a member of the College Football Playoff, Conference USA will be a part of one of the College Football Playoff bowls if it has the highest-rated champion from among the American Athletic, C-USA, Mid-American, Mountain West and Sun Belt.



ATHLETICS COMMUNICATIONS



Kyle Stephens
Associate Athletics Director/
Athletics Communications
Primary Football Contact
p: (210) 887-3636

e: kyle.stephens@utsa.edu



Brent Ingram
Associate Athletics
Communications Director
Football Contact #2
p: (210) 845-8651

e: brent.ingram@utsa.edu



Whitney Truax
Assistant Athletics
Communications Director
p: (817) 584-7758
e: whitney.truax@utsa.edu

Shipping Address: UTSA Athletics Attn: Kyle Stephens One UTSA Circle San Antonio TX 78249

Follow UTSA Football



goUTSA.com



UTSAFTBL



UTSAFTBL



UTSAFTBL

UTSA MEDIA POLICY

Media Coverage

The UTSA Athletics Communications Office assists members of the media with their coverage of all 17 Roadrunners sports by coordinating interviews and providing feature ideas, notes, statistics and any other information needed. Media members may check the athletics department's website — goUTSA.com — for the latest information on all UTSA sports.

Football Season Credentials

Season credentials and parking requests for UTSA home games must be requested by emailing Associate Athletics Director for Communications Kyle Stephens (kyle. stephens@utsa.edu). Only media covering the Roadrunners on a consistent basis and on assignment will be considered. A lost season credential will result in passes being issued on a game-by-game basis, if available.

Football Single-Game Credentials

Credential and parking requests for individual home games should be emailed to Associate Athletics Director for Communications Kyle Stephens (kyle.stephens@utsa.edu)by 5 p.m. on Wednesday of the respective week, but early requests are encouraged and appreciated. Credentials only will be granted to media on assignment. For UTSA road games, please contact Associate Athletics Director for Communications Kyle Stephens (kyle.stephens@utsa.edu) by 5 p.m. on Monday of the preceding week for the game you wish to cover and include any parking needs you may have.

Non-Football Credentials

Media wishing to apply for credentials to cover other UTSA home events should send a request to the Athletics Communications Office for the sport they wish to cover at least 24 hours prior to the event. These credentials WILL NOT allow access to cover UTSA home football games.

Credential Will Call

Credentials can be mailed upon request or picked up in person with proper identification at the Athletics Communications Office located on the UTSA Main Campus. For home football games, media that has not yet received credentials may pick those up beginning three hours prior to kickoff at the Alamodome Media Entrance located at the East 50-yard line glass doors.

Football Game Day Parking

Media with a UTSA Football Game Day Parking Pass may park in Lot A (south of Alamodome/northeast corner of IH-37 & Cesar Chavez Boulevard interchange). Requests must be made to Associate Athletics Director for Communications Kyle Stephens (kyle.stephens@utsa.edu) at least one week in advance. Passes are issued on a single-game basis only and there are limited quantities per game. There are no season parking passes for UTSA football games.

Non-Game Day Media Parking

Media needing to drive onto UTSA's Main Campus for interviews may request a visitor parking permit by contacting the UTSA Athletics Communications Office for the sport they are covering at least 24 hours in advance of arrival.

Alamodome Access

All media members must enter the Alamodome through the media entrance located on the East 50-yard line glass doors. The entrance and all press work areas will open three hours prior to kickoff. No media members will be allowed to enter the Alamodome through the South Loading Dock. A UTSA-issued credential or game ticket is required for entrance to all home football games.

Press Box Services

The Alamodome press box is located on the Mezzanine Level (Level 3) of the east side of the facility. A UTSA-issued credential is required for entrance to the press box. Game notes, flip cards, game programs, official stats, notes and quotes will be provided online. A limited amount of hard copies of flip cards and final stats will be available to the media. Wireless internet access is complimentary for working media members. Media members who wish to order a dedicated internet connection or phone line must contact Jason Bippert of the Alamodome at jason.bippert@sanantonio.gov. Seats will be assigned according to UTSA's credential criteria.

Live Statistics

UTSA will provide live statistics online at *goUTSA*. com for all home events and real-time statistics to credentialed media through a private URL that will be provided on football game days.

«MEDIA INFORMATION»

Photographers/Videographers

Photographers and videographers on assignment are welcome to shoot all UTSA home events with proper credentials requested through the Athletics Communications Office. For sideline access at home football games at the Alamodome, photographers and videographers will be required to check in for a photo vest. A work room is located in Meeting Room A near the northeast tunnel to the field and it is equipped with complimentary hard-wired and wireless internet access, flip cards and refreshments. Photographers who wish to order a dedicated internet connection must contact Jason Bippert of the Alamodome at jason. bippert@sanantonio.gov. **Photographers** and videographers will not have a reserved seat in the Alamodome press box. Upper photo and video area requests should be made in the press box at least two hours prior to kickoff.

Postgame Interview Rooms

Postgame interview rooms for all home football games are located on Field Level (Level 1) on the east side of the Alamodome. UTSA will hold a postgame press conference for head coach Jeff Traylor and requested student-athletes after a 10-minute cooling off period. The UTSA locker room is closed and there will be no interviews conducted on the field except for the television network that is broadcasting the game. All requests for the visiting team should be made with that team's SID.



Interview Policy

All interviews with UTSA student-athletes and coaches must be arranged at least 24 hours in advance by contacting the Athletics Communications Office. Telephone interviews are available to the media on a "call-back" basis ONLY and at a time that is convenient for the interviewee. Contact information (i.e., cell phone numbers) for student-athletes and coaches will not be provided to the media.

Football Media Availability

During the season, UTSA head coach Jeff Traylor will be available on Monday mornings at a weekly media roundtable. Traylor and student-athletes will be available following practice on Tuesdays and Wednesdays. All requests should be made by 5 p.m. Sunday of game weeks to Associate Athletics Director for Communications Kyle Stephens (kyle. stephens@utsa.edu).

Practice Policies

UTSA football practices will be held on Main Campus (unless otherwise noted). Practices are closed, but portions of some practices may be open to members of accredited media outlets with a UTSA-issued credential. Media planning to shoot this portion of practice should contact Associate AD for Communications Kyle Stephens (kyle. stephens@utsa.edu) to confirm arrangements and practice times. Questions pertaining to practice schedules and specific media information regarding coverage for all other sports may be directed to the UTSA Athletics Communications Office.

Conference USA

Conference USA provides digital media guides, notes, league statistics and standings, logos and video content online at conferenceusa.com. The football media relations contact is Jordan Stepp and he can be reached at (805) 551-8648 or jstepp@c-usa.org.

collegepressbox

collegepressbox is the official media website for Division I football. Access and download game notes, quotes, statistics, media guides, headshots, logos and more for all FBS schools, conferences, postseason games, awards and the College Football Playoff. For access, please register for an account at collegepressbox.com/register.



BROADCAST INFORMATION

All UTSA football games will be carried live in the San Antonio area on Ticket 760 AM, online at Ticket 760.com and via the free iHeartRadio app and The Varsity Network.

Andy Everett, the play-by-play voice of the Roadrunners, will be joined for football broadcasts by analyst Jay Riley along with sideline reporter Pat Evans. There will be two-hour pregame and 45-minute postgame shows for each broadcast.

Everett also will host "The Jeff Traylor Radio Show", from 7-8 p.m. each Wednesday (subject to change) live from the Sand Box (7280 UTSA Blvd.) beginning on Sept. 1. The show will air live on Ticket 760 AM, online at Ticket 760.com and via the free iHeartRadio app and The Varsity Network.







LOCAL MEDIA DIRECTORY

PRINT San Antonio Express-News

Box 2171 San Antonio TX 78297 p: (210) 250-3373 f: (210) 250-3351 e: sports@express-news.net w: mysa.com / expressnews.com sports editor: Nick Talbot

beat writer: Greg Luca The Paisano

14545 Roadrunner Way San Antonio TX 78249 p: (210) 690-9301 f: (210) 690-3423 e: sports@paisano-online.com w: paisano-online.com

San Antonio Business Journal

8200 IH 10 W Suite 820 San Antonio TX 78230 p: (210) 341-3202 f: (210) 342-4443 e: sanantonio@bizjournals.com w: bizjournals.com/sanantonio beat writer: W. Scott Bailey

TELEVISION KABB-TV (FOX)

4335 NW Loop 410 San Antonio TX 78229 p: (210) 442-6353 e: cmiketinac@sbatv.com w: foxsanantonio.com sports director: Chuck Miketinac

KENS-TV (CBS)

5400 Fredericksburg Road San Antonio TX 78229 p: (210) 366-5001 e: jreinagel@kens5.com w: kens5.com

sports director: Joe Reinagel

KSAT-TV (ABC)

1408 N. St. Mary's St. San Antonio TX 78215 p: (210) 351-1270 e: sports@ksat.com

sports director: Greg Simmons

KVDA-TV (Telemundo) 6234 San Pedro Avenue

San Antonio TX 78216 p: (210) 568-0176 e: noticias_60_telemundo@nbcuni.com w: telemundosanantonio.com

KWEX-TV (Univision)

12451 Network Boulevard San Antonio TX 78249 p: (210) 242-7451 e: sanantoniodesk@univision.net w: univision41.com

Sports 2Nite/KCWX-TV

7550 IH-10 W Frontage Road #100 San Antonio TX 78229 p: (210) 572-7570 e: hector.ledesma@3amp.com w: sports2nite.com sports director: Hector Ledesma

Sports Night/Spectrum News

p: (210) 582-9408 e: txnewsdesk@charter.com w: spectrumlocalnews.com/tx/san-antonio/ sports/sports-night.com

WOAI-TV (NBC)

4335 NW Loop 410 San Antonio TX 78229 p: (210) 366-1129 e: donharris@sbgtv.com w: woai.com

sports director: Don Harris

RADIO KZDC-AM 1250/94.5 FM

4050 Eisenhauer Road San Antonio TX 78218 p: (210) 654-5100 f: (210) 885-5054

KTKR-AM 760/WOAI-AM 1200

6222 NW IH-10 San Antonio TX 78201 p: (210) 736-9700 f: (210) 735-8811

WEBSITES

BirdsUp.com (Rivals)

20303 Stone Oak Parkway #6304 San Antonio Texas 78258

editor: Javi Cardenas

e: utsarivals@yahoo.com

InsideRunnerSports.com (Scout)

P.O. Box 761272 San Antonio TX 78245 editor: J.J. Perez

e: jj@insiderunnersports.com





JEFF TRAYLOR



Head Coach Second Season (Stephen F. Austin '90) @CoachTraylor

ntroduced as UTSA head coach on Dec. 9, 2019, Jeff Traylor has had an immediate and positive impact on the program in a short period of time.

The third head coach in school history, Traylor guided the Roadrunners to a 7-5 overall record, a runner-up finish in Conference USA's West Division with a 5-2 mark and an appearance in the 2020 SERVPRO First Responder Bowl in his first season at the helm. The seven wins are the most by a first-year UTSA head coach, while the Roadrunners notched the best overall and conference win totals since the 2013 team went 7-5 and 6-2. UTSA received votes in a national poll, collecting two votes for the Associated Press Top 25 following the 3-0 start, for the first time in program history during Traylor's debut campaign.

The 2020 season also saw the Roadrunners recognized with an unprecedented number of individual awards on both the conference and national levels.

Lucas Dean, Hunter Duplessis and Sincere McCormick received All-America accolades, while McCormick also was a finalist for the Earl

Campbell Tyler Rose Award. Additionally, Duplessis (Campbell Trophy, Lou Groza Award) and McCormick (Doak Walker Award) were national award semifinalists, while Frank Harris made the Davey O'Brien QB Class of 2020. Dean was tabbed C-USA Special Teams Player of the Year and McCormick was named C-USA Offensive Player of the Year, while a total of 23 Roadrunners were recognized by the league's head coaches, including 19 as all-conference and four on the all-freshman team. The Roadrunners collected a program-record 11 C-USA Player of the Week certificates — seven more than any previous year and a trio of national player of the

week accolades in McCormick (Earl Campbell Tyler Rose National Player of the Week), Dean (Ray Guy Award Punter of the Week) and Rashad Wisdom (Jim Thorpe Award Player of the Week).

Traylor has 30 years of coaching experience including a highly successful 15-year career as head coach at Gilmer High School, where he led teams to three state championships and two state runner-up finishes and won more than 87% of his games, a winning percentage that ranks 10th all-time in Texas high school history.

Prior to coming to the Alamo City, the Gilmer native served as associate head coach and running backs coach for two seasons at Arkansas, where he helped sign the school's first top-20 recruiting class. Prior to that, he served in the same role at SMU for the 2017 season. He began his collegiate coaching career as the special teams coordinator and tight ends coach at Texas in 2015 before becoming the Longhorns' associate head coach for offense and wide receivers coach the following year.

Traylor's impact on the offense was felt immediately in his first season at Arkansas, as his running backs corps racked up 1,721 yards and 11 touchdowns in 2018. The unit was led by Rakeem Boyd, who rushed for more than 100 yards in three different SEC games, including a season-best 113 against Vanderbilt. The Houston Stratford High School product took over the starting tailback role in the fifth game of the season came and his most impressive stretch of the season came during a four-game stretch against Alabama, Ole Miss, Tulsa and Vanderbilt, as he topped the century mark three times and totaled 423 yards. His 102 yards against Alabama made him the first Arkansas running back to eclipse 100 yards against the Crimson Tide since Darren McFadden in 2007.

In Traylor's second season coaching the Arkansas running backs, Boyd rushed for 1,133 yards and eight touchdowns on 184 carries (6.2 avg.) to spearhead a ground game that accumulated 1,766 yards. Boyd topped 100 yards in five contests, including a season-best 185 and two scores on just eight attempts against Western Kentucky. He also rushed for 100-plus against Portland State (114), Colorado State (122), Kentucky (134) and Mississippi (114).

Prior to his time at Arkansas, Traylor spent the 2017 season as associate head coach and running backs coach at SMU under Chad Morris. He also served as the Mustangs' interim coach before joining Morris' staff at Arkansas.

During his one year at SMU, Traylor's running backs piled up 2,223 yards on the ground. Three players rushed for 500-plus yards, with Xavier Jones leading the group at 1,075. The Mustangs topped the 200-yard mark on the ground six times, including a season-best 311 in a win against Arkansas State. SMU ranked in the top 20 nationally in several offensive

categories, including 12th in scoring offense and 15th in total offense.

Prior to his time in Dallas, Traylor spent two seasons at Texas. He was the tight ends and special coordinator in 2015 and then the associate head for offense and wide receivers coach in 2016, when the Longhorns boasted the nation's No. 16-ranked offense that averaged 491.3 yards per game. During his time as the lead recruiter, he helped the Longhorns sign the No. 7-ranked recruiting class in the country in back-toback years and was named Scout.com's Big 12 Recruiter of the Year. He recruited punter Michael Dickson, who went on

TRAYLOR


Jeff Traylor was introduced as UTSA's third head football coach on Dec. 10, 2019.

to earn multiple All-America honors, win Big 12 Conference Special Teams Player of the Year in 2016 and 2017 as well as the 2017 Ray Guy Award, and currently punts for the Seattle Seahawks.

Traylor built his hometown program into a prep powerhouse during his 15-year tenure leading the Buckeyes.

A four-time Texas High School Coach of the Year, he posted a 175-26 record (.871 winning percentage) and led Gilmer to five state championship game appearances, three state titles (2004, '09, '14) and 12 district crowns. The Buckeyes turned in a pair of perfect 16-0 seasons, won 10-or-more games 11 times and registered seven 13-win seasons and three 15-win campaigns during his career.

In 2014, his undefeated Class 4A Division II state championship team boasted one of the most prolific offenses in Texas prep history. Gilmer scored 950 points, the second-most in state history, averaging 59.4 points and 536.1 yards over the 16-game season. The Buckeyes topped 60 points nine



times, including two 80-point performances. Gilmer also averaged 536.1 total yards per game (8,577 yards) behind a balanced 293.9 passing yards and 242.1 rushing yards per contest. The defense was equally dominant, allowing only 276 points (17.3) with five single-digit efforts and two shutouts, while recording 23 interceptions and forcing 17 fumbles. Gilmer closed out the season with a win over West Orange-Stark and had eight different players earn 4A All-State honors from either the Associated Press or Texas Sports Writers Association.

Gilmer's two other state titles under Traylor both came in Class 3A in 2004 (Division II) and 2009 (Division I), before the change in class structure in Texas high school football moved the school into 4A. After 15 years on its sidelines, Gilmer renamed Buckeye Stadium to Jeff Traylor Stadium to honor his successful career.

Inducted into the East Texas Coaches Association Hall of Honor in 2019, Traylor has received numerous coaching honors, including being named Coach of the Decade (2000s) by the Tyler Morning Telegraph. He is a 12-time District Coach of the Year, four-time East Texas Coach of the Year and a four-time Ted Jeffries Award winner. He has received the Carl Padilla Coach of the Year, KYKX Coach of the Year and Old Coach Network Coach of the Year awards twice each.

Traylor began his coaching career as an assistant coach at Big Sandy High School in 1990-93 before a seven-year stint (1994-2000) at Jacksonville High School where he served as passing coordinator, defensive backs coach, receivers coach and special teams coordinator. There, he helped coach future NFL quarterbacks Josh McCown and Luke McCown and former Texas A&M standout signal-caller Randy McCown.

A 1986 graduate of Gilmer High School, Traylor earned both undergraduate (1990) and graduate (2002) degrees in education from Stephen F. Austin while playing football as a walk-on.

He and his wife, Cari, have three children: Jordan, Jacob and Jaci.

THE JEFF TRAYLOR FILE

Coaching Experience

1990-93: Big Sandy High School (assistant coach)

1994-2000: Jacksonville High School (assistant coach)

2001-2014: Gilmer High School, (head coach)

2015: Texas, (special teams coordinator/tight ends)

2016: Texas, (associate head coach, offense/receivers)

2017: SMU, (associate head coach/running backs)

2018-19: Arkansas (associate head coach/running backs)

2020-present: UTSA (head coach)

Honors

- Scout.com 2016 Big 12 Recruiter of the Year
- East Texas Coaches Association Hall of Honor
- Tyler Morning Telegraph Coach of the Decade (2000s)
- 12-time District Coach of the Year
- Four-time Texas High School Coach of the Year
- Four-time East Texas Coach of the Year
- Four-time Ted Jeffries Award recipient
- Carl Padilla Coach of the Year
- KYKX Coach of the Year
- Old Coach Network Coach of the Year

Playing Experience

• 1986-89: Stephen F. Austin

Education

- Bachelor's degree in education, Stephen F. Austin, 1990
- Master's degree in education, Stephen F. Austin, 2002

Hometown

• Gilmer, Texas

Family

- Wife: Cari
- Children: Jordan, Jacob, Jaci



The Traylor Family

WHAT THEY'RE SAYING ABOUT JEFF TRAYLOR

"Jeff Traylor is a champion who has an innate ability to help student-athletes become the best leaders they can be. He is one of our own and as someone who is extremely well connected with the Texas high school coaching community, he is an excellent choice to usher in a powerful new era for Roadrunners Football."

D.W. Rutledge, former Executive Director of the Texas High School Football Coaches Association and legendary Converse Judson High School coach

"Jeff Traylor is a dynamic, transformational leader who will usher in a bright new era for UTSA football. I have long admired Coach Traylor's passion for young people, his knowledge of the game and his unparalleled impact in recruiting. He is a dynamic personality who will recruit the very best student-athletes from all across the state and high school coaches know that if they send a young man to Jeff, he will be cared for, taught and pushed to be the very best that he can be. I look forward to seeing Coach Traylor and his staff bring a championship to San Antonio."

— Matt Rhule, Carolina Panthers and former Baylor Head Coach

"Jeff Traylor was a legendary high school coach at Gilmer, who won a bunch of state championships. We coached some of his great players at Texas and he did a tremendous job developing young talent. Jeff has been able to grow as a coach at the collegiate level over the last few years and he will bring a wealth of knowledge on the state of Texas to UTSA. He'll be welcomed in every high school in the state, which is perfect as he works to build the program in San Antonio. UTSA hit a home run with this hire."

- Mack Brown, North Carolina and former Texas Head Coach

"Jeff is well known and trusted by high school coaches, and his long-standing relationships will pay dividends in recruiting. Jeff builds strong relationships with players and they will play hard for him."

- Sonny Dykes, SMU Head Coach

"Jeff is a great football coach and we have a lot in common and we think alike, so he's a great help. He's got great ideas and he's a good football guy. You don't win three state championships without really knowing something about football."

- Jay Norvell, Nevada Head Coach

"I got to know Coach Traylor when I was recruiting for the University of Houston, and I was always so impressed by him as a coach and a mentor to his players. He is a tremendous leader of men and great football mind, and I am excited to see the success he will bring to the UTSA program."

- Kliff Kingsbury, Arizona Cardinals Head Coach

"Jeff is a great hire for UTSA! Everywhere he has ever been, he has left the place better than it was before he got there. First and foremost, he's a man of character. Faith, family and football are what's most important to him and in that order. He has an ability to reach all types of people as a communicator and motivator and help them achieve their maximum potential. His work ethic is second to none and from the minute he steps foot on campus, UTSA will be on the road to becoming champions. His track record speaks for itself, and I'm confident it won't be long before UTSA will be a force to be reckoned with. UTSA could not have hired a better man to lead their program."

Randy McCown, former quarterback at Jacksonville high School who led Texas A&M to a Big 12 Championship

"I had the privilege of being coached by Jeff Traylor early in my career. The impact that he had in my life has left a ripple effect in every locker room that I've walked in, from high school, college and the last 18 years in the NFL. He has the rare ability to invest in his players both on and off the field, making them better players on it and more importantly guiding them into high-character men off of it. I believe UTSA football is in for something special."

Josh McCown, veteran NFL and former Jacksonville High School quarterback

"I first met Coach Traylor when he was my head football coach and athletic director during my senior year of high school. I didn't know what kind of quarterback I could really be until I was molded by his program, but more importantly, I didn't know what kind of person I could be. The lessons he instilled in us about pride, persistence, humility and selflessness prepared me for the challenges I would later face throughout the ups and downs of a collegiate and professional career, both as a player and a coach. Equally as important, Coach Traylor's ability to recruit and develop both his staff and players is unmatched. He has a genuine love for people that is not only contagious but also creates an atmosphere where the entire football family will accept constructive criticism and will willingly give their best effort 100% of the time. That is invaluable."

G. J. Kinne, UCF offensive coordinator and former Gilmer High School quarterback

"Jeff's a tremendous football coach who built a program at Gilmer that has had unbelievable success. He's a guy that we've watched, admired and really gotten to know. The thing about Jeff is he's just so passionate about the game and his players. We had a chance to get him in for an interview and around our staff, and he really impressed all of us. He has a great deal of knowledge and experience and having coached in this state for so long, really knows Texas."

- Charlie Strong, former head coach at Texas, Louisville and USF

"As a fellow educator, we get many opportunities to employ coaches that we feel can have a positive impact on the lives of student athletes. I have never witnessed anyone that can capture the hearts of kids and influence entire communities to strive for a common purpose as Jeff Traylor. Jeff transforms every environment he becomes involved with to a culture of trust, caring and a 'find a way' winning attitude in all he pursues. His presence influences everyone around him to strive for the same level of excellence he demands of himself. Congratulations on your hire, as your decision will positively affect all student athletes Jeff Traylor will come in contact with as your Head Football Coach."

Danny Long, Conroe Independent School District Head Coach/ Athletics Director

"UTSA has made a great choice in naming Jeff Traylor as its head football coach. Jeff has a proven record in recruiting high school players with the athletic and academic skills to succeed at the collegiate level. He not only recruits well, he is skilled in coaching young men and developing each athlete's continued improvement. Jeff understands full well the need for excellence in all phases of the game-offense, defense and special teams. His winning record at Gilmer High School — three state championships and two runner-up finishes — prove his abilities. I have no doubt he will rapidly assemble a great staff. I am very excited about the future for Roadrunner football teams."

- Mike Perrin, former University of Texas Director of Athletics



BARRY LUNNEY JR.



Associate Head Coach/ Offensive Coordinator/Quarterbacks **Second Season** (Arkansas '96)

Barry Lunney Jr., who most recently served as the interim head coach at Arkansas, was named associate head coach and offensive coordinator/quarterbacks coach at UTSA on Dec. 13, 2019.

In his first season overseeing the offense, Lunney guided the Roadrunners to new heights with a balanced attack, helping the team to a 7-5 record, a runner-up finish in the Conference USA West Division at 6-2 and an appearance in the SERVPRO First Responder Bowl. UTSA broke single-season school records for rushing yards (2,585), rushing yards per game (215.4), yards per rush (5.21) and rushing touchdowns (24) behind All-American running back and 2020 Conference USA Offensive Player of the Year Sincere McCormick. The Earl Campbell Tyler Rose Award finalist and Doak Walker Award semifinalist shattered UTSA's single-season marks for yards (1,467), carries (249) and touchdowns (11) while finishing second in the FBS with a program-record 133.4 rushing yards per game. The Roadrunners also smashed single-game standards for total yards (624) and rushing yards (443) in a game in a regular season-finale rout of North Texas.

Despite having to use four different quarterbacks during the 2020 campaian In his first season overseeing the offense, Lunney guided the Roadrunners to

Despite having to use four different quarterbacks during the 2020 campaign due to injuries and COVID-19 protocols, Lunney's passing game piled up 2,399 yards and 16 touchdowns on 60-percent passing (222-370). Davey O'Brien QB Class of 2020 honoree and honorable mention all-conference quarterback Frank Harris drew the most starts and completed 63.6 percent of his passes for 1,630 yards and 12 TDs while also rushing for 528 yards and nine scores. Wide receivers Joshua Cephus and Zakhari Franklin emerged as a potent tandem for the air attack, as the two sophomores set UTSA season records for receptions (58) and receiving

yards (694), respectively.
In addition to McCormick and Harris, the offensive line trio of Spencer Burford, Makai Hart and Ahofitu Maka were tabbed second-team all-conference, while Cephus, Franklin and tight end Leroy Watson all received honorable mention recognition. Burford also was named to the Dave Campbell's Texas Football All-Texas College First Team, Maka was a Rimington Trophy watch list member and offensive lineman Demetris Allen was picked for the C-USA All-Freshman Team.

Lunney came to San Antonio after spending six seasons as the tight ends coach and special teams coordinator at his alma mater in Fayetteville. He took over as the interim head coach late in the 2019 season and led the Razorbacks in games against

No. 1 LSU and Missouri.

Lunney brings a wealth of experience to the Roadrunners, including three seasons at Tulsa (2000-02), two at San Jose State (2003-04), nine as the offensive coordinator at Bentonville (Ark.) High School and eight combined years at Arkansas

Lunney helped develop the Arkansas offensive attack into one that was spurred through its fight ends. During the 2018 season, the Razorbacks made a living off production out of the tight end position, completing 58.8 percent of the group's targets, which was above the team average. Arkansas finished the year ranked second in the country in tight end touchdowns and tied for fourth in the nation in tight end first downs, as Cheyenne O'Grady led the team in receptions (30) and touchdowns (six). In 2019, O'Grady led the Razorbacks with 33 catches and four TDs in 12 games.

From 2014 to 2016, Lunney developed one of the top tight ends in Arkansas history in Hunter Henry, who won the John Mackey Award and was a consensus first-team All-American as a junior in 2015. He was the first tight end taken in the 2016 NFL Draft with the 35th overall pick by the Chargers, and he has become one

of the top receiving threats in professional football.

Henry led all FBS tight ends with 739 receiving yards on 51 receptions – each career highs – and hauled in three touchdown passes in 2015. In addition, Henry and tight end mate Jeremy Sprinkle combined for a league-best 1,128 receiving yards and eight touchdowns.

yards and eight touchdowns.

During his career, Henry hauled in 116 passes for 1,661 yards and nine touchdowns. He is one of only eight tight ends in SEC history to reach the triple-digit mark in receptions while playing in the conference. Of the eight, he is one of four to tally more than 1,500 receiving yards. In addition, his 1,661 career receiving yards rank second in program history among tight ends, only trailing Williams (1,855, 2007-10). His 116 receptions and 1,661 receiving yards through those three seasons

were both tops in the SEC among tight ends.

A year later, Sprinkle followed Henry's footsteps and was taken by the Washington Redskins in the fifth round of the 2017 NFL Draft. During his senior

was also invited to play in the Rimi tollid of the 2017 NTL Drilling his senior season, Sprinkle set the Arkansas record for career TDs by a tight end with 11 and was also invited to play in the Reese's Senior Bowl.

Lunney also oversaw the transition of AJ Derby from quarterback to tight end.

Derby finished fifth in the SEC with 303 receiving yards during the 2014 season and was a sixth-round draft choice of the New England Patriots despite playing the position for less than a year.

In his first season coaching the Arkansas tight ends, Lunney led Henry to second-team All-SEC, Freshman All-America and SEC All-Freshman Team recognition. Henry's receiving yards ranked third in the nation among freshman tight

THE BARRY LUNNEY JR. FILE

Coaching Experience

1998: Arkansas (graduate assistant) 1999: Arkansas (running backs) 2000-01: Tulsa (quarterbacks) **2002:** Tulsa (wide receivers)

2003-04: San Jose State (offensive coordinator/quarterbacks)

2005-13: Bentonville High School (offensive coordinator/quarterbacks)

2014-18: Arkansas (tight ends)

2019: Arkansas (special teams coordinator/tight ends)

2020-present: UTSA (assoc. head coach/off. coordinator/quarterbacks)

Playing Experience:

1992-95: Arkansas (quarterback)

Education

Bachelor's degree in kinesiology, Arkansas, 1996

Fort Smith, Ark

Family

Wife: Janelle

Sons: Luke, Levi

ends, and he was the only freshman tight end in the SEC with a 100-yard receiving game. Henry also led SEC tight ends and ranked third in the conference by gaining

game. Henry also led SEC tight ends and ranked third in the conference by gaining a first down on 78.6 percent of his receptions.

Before returning to the Razorbacks, Lunney served as the offensive coordinator and quarterbacks coach at Bentonville High School from 2005-13.

In his eight years at Bentonville, the Tigers won 78 games, including 25 straight in 2010-11, played in four state championship games, claiming state titles in 2008 and 2010, and won six straight 7A West Conference crowns from 2007-12.

Bentonville played in three 7A state championship games and won at least 12 games in four of his last five seasons. in four of his last five seasons.

Bentonville quarterback Dallas Hardison broke the Arkansas state singleseason completion percentage record in 2010 and bettered the record in 2011 under the direct guidance of Lunney. In 2011 and 2012, the Tigers won their first 12 games to advance to the state championship game with an offense that averaged 42.5 and

36.8 points per game, respectively.

The 2010 Bentonville team finished the season 13-0 and won the 7A state championship. The offense averaged 47.0 points per game and scored at least 40 points nine times, including 49 points in the semifinal round and the state

championship game.

Lunney's first state title at Bentonville came in 2008 as the Tigers won 12 games for the first time since 2001. The offense averaged 30.2 points per game and scored

more than 30 points in seven of 13 games.

Before moving to the high school coaching ranks, Lunney compiled seven years

of collegiate coaching experience.

Lunney spent two seasons as the co-offensive coordinator and quarterbacks coach at San Jose State. During his tenure, the offense produced six all-conference performers, and tight end Courtney Anderson was selected by the Oakland Raiders in the 2004 NFL Draft. In 2003, the Spartans ranked 17th in the NCAA in passing offense and quarterback Scott Rislov ranked third in the WAC in passing efficiency and total offense.

Prior to that, Lunney spent three seasons at Tulsa, first working with quarterbacks in 2000 and 2001 and then moving to wide receivers in 2002. In 2000, quarterback Josh Blankenship ranked fifth in the WAC in total offense and receiver Don Shoals led

the conference and ranked 11th in the NCAA in receptions per game.

His coaching career began with two seasons as a graduate assistant at Arkansas following a standout career for the Razorbacks. In 1998, Arkansas won its first eight games and rose to No. 9 in the national rankings on the way to sharing the SEC Western Division title and earning a berth in the Citrus Bowl. Lunney served as the Razorbacks' running backs coach for the bowl game and throughout the spring of 1999. Arkansas spent the majority of the 1999 season in the top 25 of the national rankings and finished the year with a 27-6 win over No. 14 Texas in the Cotton Bowl.

As a player for the Razorbacks, Lunney lettered from 1992-95, starting 40 games at quarterback, and was a team captain on the 1995 team that played in the SEC Championship Game for the first time in school history. In his first game as the Arkansas holding school career records for passing yards, passing touchdowns, pass completions, pass attempts and total offensive plays. Lunney also played baseball at Arkansas. He was drafted by the Montreal Expos out of high school in 1992 and by the Minnesota Twins in 1996 and played one season of minor league baseball in the Twins organization.

Lunney graduated from Arkansas in 1996 with a bachelor's degree in kinesiology. He and his wife, Janelle, have two sons, Luke and Levi. His grandfather, John lettered at Arkansas from 1946-49. His father, Barry Sr., retired after 28 years as a high school football coach in Arkansas, winning eight state championships at Bentonville HS and Fort Smith Southside HS.



JESS LOEPP



Co-Defensive Coordinator/Safeties
Second Season
(Central Oklahoma '00)

Jess Loepp is in his second year as a member of UTSA's defensive coaching staff. He was promoted to co-defensive coordinator in January 2021 after serving as recruiting coordinator and safeties coach in his first season with the Roadrunners.

Loepp played a key role on the staff in 2020, including helping to coordinate the defense during the last two months of the campaign. The Roadrunners finished with a 7-5 record, a second-place finish in Conference USA's West Division with a 5-2 mark and an appearance in the SERVPRO First Responder Bowl. UTSA led C-USA in sacks (25), tackles for loss (85), interceptions (11), takeaways (19) and turnover margin (+7). In fact, the Roadrunners ranked in the top 30 nationally in five categories — 19th in turnovers gained, 23rd in passes intercepted, 25th in fumbles recovered (8), 26th in turnover margin and 29th in tackles for loss per game (7.1).

Loepp, who will continue to coach the program's safeties, helped mentor Rashad Wisdom to first-team all-conference honors in 2020. Under his tutelage, Wisdom led UTSA in total tackles with 95, solo tackles with 60 and interceptions with four, which tied the school's single-season standard, paced C-USA and ranked eighth among all FBS players. Additionally, safeties Kelechi Nwachuku and Antonio Parks also blossomed during their first year under Loepp. Parks registered 50 tackles, including 32 solo stops, two pass breakups, a pair of quarterback hurries, one interception, one forced fumble and a fumble recovery, while Nwachuku posted 56 total tackles, 35 solo stops and three PBUs.

Loepp joined the Roadrunners after spending the 2019 season as the senior offensive analyst at Arkansas. He also has served on staffs at Rice, SMU and Tulsa and on the high school level during a coaching career that has seen him mentor 15 all-conference performers, two bowl game MVPs, one Jim Thorpe Award semifinalist and four players who went on to the NFL.

Prior to his time at Arkansas, Loepp coached safeties during the 2018 season at Prosper High School after a three-year stint as the secondary coach at SMU in 2015-17.

In 2016, SMU's defense was statistically one of the 10 most-improved in college football. The Mustangs ranked seventh nationally in interceptions per game, and Loepp's secondary was responsible for 16 of the 18 picks. Following the season, defensive backs Darrion Millines and Horace Richardson, who each ranked in the top 15 for interceptions in 2016, were named first-team All-Conference.

Loepp spent eight total years at Tulsa - six as a full-time assistant coach (2007, 2010-2014), three as a graduate assistant coach (2003-05) and one as director of high school relations (2009).

During his tenure with the Golden Hurricane, Loepp was part of six bowl games - 2003 Humanitarian Bowl, 2005 and 2012 AutoZone Liberty Bowls, 2008 GMAC Bowl, 2010 Sheraton Hawai'i Bowl and the 2011 Bell Helicopter Armed Forces Bowl. He has also been a part of Tulsa's two Conference USA Championship seasons in 2005 and 2012.

Under Loepp's tutelage, Dexter McCoil became the school's career-leader for interceptions in 2012 and along with fellow safety Demarco Nelson earned all-conference accolades. In 2011, the Tulsa defense ranked 12th nationally for interceptions and 25th for turnovers gained. In 2010,

THE JESS LOEPP FILE

Coaching Experience

2002: Oklahoma Bible Academy (vol. coach/linebackers/receivers)

2003-05: Tulsa (graduate assistant/defense)
2006: Rice (recruiting coordinator/safeties)
2007: Tulsa (recruiting coordinator/safeties)

2008: Lake Travis High School (assistant coach/strength coordinator)

2009: Tulsa (director of high school relations)

2010: Tulsa (safeties)

2011-12: Tulsa (recruiting coordinator/safeties)

2013-14: Tulsa (safeties)

2015-17: SMU (defensive backs)
2018: Prosper High School (safeties)
2019: Arkansas (senior offensive analyst)
2020: UTSA (recruiting coordinator/safeties)
2021: UTSA (co-defensive coordinator/safeties)

Playing Experience

1997-2000: Central Oklahoma (linebacker)

Education

- Bachelor's degree, Central Oklahoma, 2000
- Master's degree, Tulsa, 2005

Hometown

Turpin, Okla.

Family

Wife: Kelly Lynn
Sons: Easton, Brooks

Tulsa ranked first in NCAA statistics for interceptions with 24 pickoffs, second in turnover margin and third in turnovers gained.

In 2009, Loepp returned to Tulsa and served as the school's director of high school relations.

Before returning to Tulsa, Loepp was an assistant football coach and strength coordinator at Lake Travis High School during the 2008 campaign. He helped lead that team to the Class 4A Division I State Championship, a 16-0 record and a top-10 ranking in most national prep polls, with the highest being second nationally

In 2007, Loepp was in his second stint with the Hurricane, while coaching safeties and serving as Tulsa's recruiting coordinator. He helped Tulsa post a 10-4 record, reach the Conference USA Championship game and win the GMAC Bowl.

Loepp spent the 2006 season as an assistant coach at Rice, where he coached the Owls safeties and served as recruiting coordinator. At Rice, he helped coach a team that made a bowl game appearance for the first time in 45 years.

Loepp first worked at Tulsa in 2003 when he served as a defensive graduate assistant coach for three years.

Before his first stint at Tulsa, Loepp held his first coaching position at the Oklahoma Bible Academy in Enid as a volunteer assistant coach. He coached the linebackers and receivers.

Loepp attended the University of Central Oklahoma and was an All-Lone Star Conference performer at linebacker. He helped UCO win league titles in 1998 and '99.

A native of Turpin, Okla., he earned his bachelor's degree at UCO in 2000 and completed his graduate work at Tulsa in 2005.

He and his wife, Kelly Lynn, have two sons, Easton and Brooks.



ROD Wright



Co-Defensive Coordinator/ Defensive Line Third Season (Texas '11)

Rod Wright is in his third season as a member of UTSA's defensive coaching staff. He was promoted to co-defensive coordinator in January 2021 after serving as run game coordinator and defensive line coach in 2020. Prior to that, he coached the Roadrunners' d-line during the 2019 campaign.

Wright, who will continue to oversee the defensive line in 2021, played a key role on the defensive staff in 2020, including helping to coordinate the defense during the last two months of the campaign. The Roadrunners finished with a 7-5 record, a second-place finish in Conference USA's West Division with a 5-2 mark and an appearance in the SERVPRO First Responder Bowl. UTSA led C-USA in sacks (25), tackles for loss (85), interceptions (11), takeaways (19) and turnover margin (+7). In fact, the Roadrunners ranked in the top 30 nationally in five categories — 19th in turnovers gained, 23rd in passes intercepted, 25th in fumbles recovered (8), 26th in turnover margin and 29th in tackles for loss per game (7.1).

Three of his defensive linemen — Lorenzo Dantzler, Jaylon Haynes and Brandon Matterson — earned honorable mention all-conference recognition, while Christian Clayton was named to the 2020 C-USA All-Freshman Team.

In his first year with the Roadrunners, Wright's defensive line helped UTSA break three of the program's single-season records and one single-game mark. The defense shattered the previous standard for tackles for loss in a season with 96 and also set new marks for sacks (2.2) and tackles for loss (8.0) per game. UTSA led Conference USA and ranked sixth nationally in tackles for loss per game. The Roadrunners also eclipsed the program's single-game TFL standard with 12 in the season finale against Louisiana Tech. Three of his defensive linemen — defensive ends Eric Banks and Jarrod Carter-McLin, as well as Haynes — were named honorable mention All-Conference USA.

Wright, a former All-America defensive lineman at Texas, came to San Antonio from East Carolina, where he was the Pirates' defensive line coach for the 2018 season. The defense broke the American Athletic Conference (AAC) single-game record for tackles for loss with 15 against Old Dominion and eclipsed the school and league single-season marks with 105 TFL that season.

Under his tutelage at ECU, defensive end Nate Harvey was named AAC Defensive Player of the Year and first-team all-conference after posting 63 tackles, 25.5 tackles for loss, 14.5 sacks, four quarterback hurries, two forced fumbles and a fumble recovery. Harvey broke the school and AAC single-season TFL record and also matched set the conference single-season sacks standard in 2018.

Prior to his time at East Carolina, Wright spent four years at Sam Houston State. During his tenure, the Bearkats posted a 46-12 overall record, a 31-4 Southland Conference mark, reached the semifinals of the NCAA Division I Football Championship Subdivision (FCS) playoffs three times and the quarterfinals in another year. He also helped Sam Houston State to a pair of conference titles and top-five national ranking all four seasons.

THE ROD WRIGHT FILE

Coaching Experience

2010-13: Texas (student assistant/defensive special assistant)

2014-17: Sam Houston State (defensive line)

2018: East Carolina (defensive line)

2019: UTSA (defensive line)

2020: UTSA (run game coordinator/defensive line)
2021: UTSA (co-defensive coordinator/defensive line)

Playing Experience

2002-05: Texas (defensive line)

2006-08: Miami Dolphins (defensive end)
2010: New York Jets (defensive end)

2010-11: Saskatchewan Roughriders (defensive end)

Education

Bachelor's degree in education, Texas, 2011

Hometown

Houston, Texas

Family

Wife: Kara

Son: Elijah, Kendrique, Kamden

Under Wright's tutelage, Sam Houston State defensive lineman P.J. Hall earned a spot on more than 10 All-America teams, including the Associated Press squad. He was a three-time finalist for the Buck Buchanan Award, which is symbolic of FCS Defensive Player-of-the-Year honors. He ranked among the nation's top 10 with 19.0 tackles for loss as a senior and finished his career with a school- and FCS-record 84.0 TFLs before being selected by the Oakland Raiders in the second round of the 2018 NFL Draft.

Wright was invited to participate in the prestigious NFL Bill Walsh Diversity Coaching Fellowship during the summers of 2016 and '17, observing and learning in camp with the Seattle Seahawks and San Francisco 49ers, respectively.

Prior to joining the Sam Houston State staff in February 2014, Wright worked a combined three seasons as a student assistant and defensive special assistant for Texas beginning in 2011.

A standout defensive lineman for Texas from 2002 to 2005, Wright collected All-America and All-Big 12 honors for Mack Brown and played a key role to help UT capture the 2005 BCS National Championship at the Rose Bowl. In all, he enjoyed seven bowl appearances as either a player or coach while with the Longhorns

He was named 2002 Big 12 Defensive Freshman of the Year and was a first-team selection for both the Football Writers Association of America and Sporting News Freshman All-America units.

Wright was a two-time winner of the Longhorns' Outstanding Defensive Lineman Award in 2003 and '04 and he earned all-conference honors in each of his final three seasons. He was a Lombardi Award finalist and an AP and Walter Camp First-Team All-American in 2005.

Drafted by the Miami, Wright played four years in the NFL for the Dolphins. He later suited up for the Saskatchewan Roughriders of the Canadian Football League and the Dallas Vigilantes of the Arena Football League. As a prep athlete at Alief Hastings High School in Houston, he was a Parade All-American and an all-state performer.

Wright earned a bachelor's degree in education from Texas in 2011.

Wright and his wife, Kara, were married in 2019. He has three sons, Elijah and twins Kendrique and Kamden.



TOMMY PERRY



Special Teams Coordinator Second Season (Texas A&M '03)

Tommy Perry was named UTSA's special teams coordinator in January 2020.

Perry had an immediate impact on the Roadrunners' special teams in his first season with the program, which resulted in a 7-5 record, a runner-up finish in Conference USA's West Division with a 6-2 mark and an appearance in the SERVPRO First Responder Bowl. UTSA boasted arguably one of the top tandems of specialists in punter Lucas Dean and kicker Hunter Duplessis.

Under Perry's tutelage, Dean earned second-team All-America accolades from the Sporting News and was a fourth-team selection by Phil Steele after shattering UTSA's single-season punting average record with a 46.0 mark, which led Conference USA and ranked sixth nationally. The 2020 C-USA Special Teams Player of the Year and a first-team all-league pick, Dean punted 57 times with 27 that pinned opponents inside their own 20-yard line, 21 that sailed 50-plus yards, 10 that resulted in fair catches and only four that went for a touchback.

Duplessis, an honorable mention All-American by Phil Steele, emerged as one of the most reliable kickers in the country in 2020, making 17 of 20 field goals (85%) and converting 40 of 41 extra-point attempts en route to scoring a program-record 91 points. The Lou Groza Award semifinalist and first-team all-conference performer carried a streak of 23 consecutive field goals made from 2019 into October before it was snapped, and the Campbell Trophy semifinalist and C-USA All-Academic Team honoree also kicked off 46 times with 15 touchbacks in 2020.

A native of Monroe, La., Perry came to San Antonio from Nevada, where he was the Wolf Pack's special teams coordinator for three seasons under Jay Norvell.

In his first season at the helm of Nevada's special teams, the Wolf Pack ranked fourth in the Mountain West Conference in both kickoff return (22.1) and punt return (10.0) average. Daiyan Henley's 23.1 yards-per-return average on kickoffs ranked inside the top 50 nationally and was sixth in the league. Additionally, place-kicker Spencer Pettit hit a career-long 47-yard field in Perry's first year.

In Perry's second year, Nevada improved its punt return game from 10.0 yards per return to 12.59 yards per return, which ranked second in the Mountain West and 24th nationally. A big reason for the increase in punt return success was rookie Romeo Doubs, who returned a punt against Portland State 80 yards for a touchdown on his first collegiate touch. Perry also worked with punter Quinton Conaway, who averaged 43.6 yards per punt, which ranked in the top five in the league and in the top 30 nationally. Conaway also booted a 74-yard punt in 2018, which was tied for the 12th longest punt of the season across the nation.

In 2019, he helped the Wolf Pack to seven wins, including an upset of Purdue, and their second straight bowl game. Nevada punter Quinton Conaway posted an average of 43.0 yards per punt with a long of 67 and he pinned opponents inside the 20-yard line 16 times. Place-kicker Brandon Talton booted 21 of 25 field goals with a long of 56 and he ranked 18th nationally in field goals per game and 26th in field-goal percentage (.840). Kickoff specialist Julian Diaz registered 34 touchbacks on 56 kickoffs.

Perry is no stranger to Conference USA, as he spent four seasons as the running backs coach and special teams coordinator at North Texas. He did a complete transformation of the Mean Green special teams unit when he arrived in 2013 and the results were evident.

In 2014, North Texas converted 15-of-17 field goal attempts for a school-record 88.2 percent. Perry's kickoff return defense was fifth in the nation in 2014, holding its opponents to only 16.4 yards per return. Additionally, the Mean Green finished that season with the second-highest punting average (44.8) in the conference.

THE TOMMY PERRY FILE

Coaching Experience

2004: Texas (assistant strength & conditioning coach)

2005: Texas A&M-Commerce (running backs/special teams)

2006: Amsterdam Admirals (special teams/strength)

2006-08: Alabama (graduate assistant/intern)

2009-12: South Alabama (running backs/special teams coordinator)

2013-16: North Texas (running backs/special teams coordinator)

2017-19: Nevada (special teams coordinator)
2020-present: UTSA (special teams coordinator)

Playing Experience

2000-01: Tyler Junior College (linebacker)

2002-03: Texas A&M (fullback, linebacker, defensive end)

Education

• Bachelor's degree in English and history, Texas A&M, 2003

 Master's degree in health and human performance, Texas A&M— Commerce, 2005

Hometown

Monroe, La.

Family

Daughters: Joanna Rose, Jude

In Perry's first season with North Texas, the team led the nation with eight blocked kicks, including five blocked punts, which also paced all of FBS. Of those five blocked punts, three resulted in touchdowns. Perry's impact on special teams was also felt on the return game as the top returner averaged 27.6 yards per kick return, which included a 99-yard touchdown return against No. 9 Georgia.

The North Texas running backs also thrived under Perry in 2013. Former Mean Green back Brandin Byrd posted his first 1,000-yard rushing season and two of the top-10 longest rushes in school history. North Texas rushed for 31 touchdowns that year, at the time the second-most in school history and the most since 1951.

Prior to his tenure in Denton, Perry spent four seasons as an assistant at South Alabama, where he coached the running backs and special teams. In 2012, the first season at the FBS level for South Alabama, Perry coached place-kicker Michel Chapuseaux, who broke the school's single-season scoring record with 84 points. In the offensive backfield, the duo of Kendall Houston and Demetre Baker both finished in the top 10 among FBS Independents in rushing and scoring.

Prior to his time at South Alabama, Perry spent three seasons with the Alabama Crimson Tide working as both a graduate assistant and intern under Nick Saban and Mike Shula. The Crimson Tide went undefeated in the regular season in the fall of 2008, advancing to the Southeastern Conference Championship Game, as well as the Allstate Sugar Bowl. After posting a 12-2 record, the team finished the year ranked sixth in both the final Associated Press and USA TODAY top-25 polls.

Perry began his coaching career as an assistant strength & conditioning coach at Texas in 2004, also serving as an academic advisor for the Longhorns. He became the linebackers and a strength & conditioning coach at Texas A&M-Commerce later that year, moving over to coach running backs and handle kickoff return duties in 2005 for the Lions. Perry has additional experience coaching at the professional level after working as a special teams assistant and head strength coach for NFL Europe's Amsterdam Admirals in 2006.

The grandson of Texas A&M's 1957 Heisman Trophy winner John David Crow, Perry played two seasons for the Aggies as a fullback, inside linebacker and defensive end, while also participating on special teams.

Perry graduated from Texas A&M in 2003 with a bachelor's degree in English and history. He then earned his master's degree in health and human performance from Texas A&M-Commerce in 2005.

Perry has two daughters, Joanna Rose and Jude.



MATT MATTOX



Run Game Coordinator/ Offensive Line **Second Season** (Houston '05)

Mattox was hired on Dec. 11, 2019, as UTSA's run game coordinator and offensive line coach.

In his first season with the Roadrunners, he helped the offense to a record-setting season that resulted in a 7-5 record, a runner-up finish in Conference USA's West Division with a 6-2 mark and an appearance in the SERVPRO First Responder Bowl.

With Mattox installed as run game coordinator, UTSA broke single-season school records for rushing yards (2,585), rushing yards per game (215.4), yards per rush (5.21) and rushing touchdowns (24). his offensive line helped pave the way for All-American running back and 2020 Conference USA Offensive Player of the Year Sincere McCormick. The Earl Campbell Tyler Rose Award finalist and Doak Walker Award semifinalist shattered UTSA's single-season marks for yards (1,467), carries (249) and touchdowns (11) while finishing second in the FBS with a program-record 133.4 rushing yards per game. The Roadrunners also smashed single-game standards for total yards (624) and rushing yards (443) in a game in a regular season-finale rout of North Texas.

Three members of his offensive line group — Spencer Burford, Makai Hart and Ahofitu Maka — garnered second-team all-conference accolades, while Demetris Allen was a C-UŠA All-Freshman Team selection. Burford also was named to the Dave Campbell's Texas Football All-Texas College First Team and Maka was a Rimington Award watch list member for the nation's top center.

Matttox joined the Roadrunners after spending the 2019 season as the offensive coordinator and offensive line coach at McNeese.

A 17-year coaching veteran, Mattox also has spent time at Bowling Green, Eastern Illinois, South Florida, Texas and Tulsa.

In 2019, he oversaw a McNeese offense that posted an increase in every statistical category from the previous year, including the following: 382 total offensive yards per game, an increase of 92 yards from 2018; 165 yards rushing (+54 from 2018); 220 yards passing (+40); 26 points scored per game (+6); 24 passing TDs (+12); 12 rushing TDs (+8). In addition, the Cowboys ranked second in the Southland Conference in rushing in league games with a 170.7 average.

Mattox spent the 2017-18 seasons as the run game coordinator and offensive line coach at USF.

In 2018, he helped lead a running game that averaged more than 208 yards per contest to rank in the top 30 nationally.

In his first season at USF, Mattox tutored an offensive line unit that saw guard

Jeremi Hall earn first team all-conference honors and tackle Marcus Norman earn second-team honors. Senior running backs Darius Tice (986 yards and 11 TD) and D'Ernest Johnson (836 yards and 7 TD) both had career-best years and joined second team, all-conference quarterback Quinton Flowers (1,078 yards and 11 TD) in helping USF run for 3,169 yards and 30 touchdowns. The Bulls ranked eighth in the nation in rushing offense (264.1 ypg), sixth in total offense (513.0 ypg) and 10th in scoring offense (38.3 ppg). The Bulls ran for 200 yards or more in nine games, eclipsing 300 yards in five and ranked 29th nationally in sacks allowed (1.50 spg).

Prior to USF, Mattox spent the 2016 season at Texas. He also coached at Tulsa

(2015), Bowling Green (2014) and Eastern Illinois (2013).

As the run game coordinator and offensive line coach at Texas, Mattox coached All-Americans Connor Williams (left tackle) and running back D'Onta Foreman, who helped the Longhorns average 491.3 yards per game (16th in FBS) and 239.3 rushing yards per game (17th). The offense set a school record in 2016, totaling seven games with more than 500 yards. Under Mattox's guidance, Foreman finished second nationally with 2,028 rushing yards in 11 games, just the ninth Power 5 Conference player in NCAA history to record 2,000 yards in a season without the help of a bowl game. Foreman was named the 2016 Doak Walker Award winner and the 2016 Big 12 Conference Offensive Player of the Year.

The Texas offensive line was a semifinalist for the Joe Moore Award, presented annually to the top offensive line unit in college football. Williams, who was drafted in the second round by the Dallas Cowboys in 2018, earned first-team All-Big 12 honors and was honorable mention for conference Offensive Lineman of the Year, while Kent Perkins was a second team selection on the offensive line.

In 2015, Mattox worked as co-offensive coordinator and offensive line coach to help lead a Tulsa attack that ranked 11th nationally in passing (333 ypg), 13th in total offense (507 ypg) and 21st in scoring (37 ppg). The offense was led by American Athletic Conference first-team receiver Keyarris Garrett, who finished with 1,588 receiving yards, 122.2 yards per game. Josh Atkinson amassed 1,071 receiving yards, while quarterback Dane Evans passed for 4,332 yards and 25 touchdowns.

Prior to Tulsa, Mattox was the co-offensive coordinator and offensive line coach at Bowling Green in 2014. The Falcons gained 432.9 yards per game to rank 41st nationally in total yards, while averaging 173.0 yards on the ground and 259.9 yards passing, all without starting quarterback Matt Johnson, who was injured and would

THE MATT MATTOX FILE

Coaching Experience

2005: Houston (assistant strength coach) 2006: Houston (graduate assistant)
2007-11: Butler CC (offensive line/tight ends)
2012: Coffeyville CC (offensive coordinator/offensive line/tight ends)

2013: Eastern Illinois (offensive line)

2014: Bowling Green (co-offensive coordinator/offensive line)

2015: Tulsa (co-offensive coordinator/offensive line) **2016:** Texas (run game coordinator/offensive line) 2017-18: USF (run game coordinator/offensive line) 2019: McNeese State (offensive coordinator/offensive line) 2020-present: UTSA (run game coordinator/offensive line)

Playing Experience

2000-01: Butler Community College (tight end) 2002-03: Houston (tight end, offensive tackle)

Education

Bachelor's degree in sports administration (minor in health), Houston, 2005

Hometown

Holton, Kan.

Family Wife: Stacey Children: Kirby, Macey

the next year become the 2015 Mid-American Conference Offensive Player of the Year. Offensive lineman Alex Huettel was tabbed second-team All-Mid-American Conference and was named to the 2015 preseason Lombardi Award watch list, while wide receiver Roger Lewis recorded 1,093 receiving yards and earned first-team All-

During the 2013 season, Mattox served as the offensive line coach at Eastern Illinois, which led the FCS in total offense (589.5 ypg) and scoring (48.2 ppg), while ranking second with 372.4 passing yards, and 20th with 217.1 rushing yards per game, leading to a 12-2 record and an Ohio Valley Conference Championship.

Behind third-team All-Americans Dominic Pagliara and Collin Seibert, the

offensive line paved the way for the record-setting offense that included quarterback Jimmy Garoppolo, who was named the 2013 Walter Payton Award winner, the FCS equivalent of the Heisman Trophy. Consensus first-team All-American Erik Lora led the nation in receptions with 123, which tied for second in FCS history. In addition to Paliara and Seibert, offensive linemen Nick Borre was tabbed second-team All-OVC, and Jimmy Lowery was on the All-Newcomer Team.

Before Eastern Illinois, Mattox spent six years as an offensive line/tight ends coach in the junior college ranks.

He served as the offensive coordinator during the 2012 season at Coffeyville Community College in Kansas. In his one season at Coffeyville, the offense averaged 370.2 total yards, including 170.2 rushing, and 28.8 points per game. Five of Coffeyville's offensive players earned all-conference honors, including center D.J. Lynn and guard Hayden Chandler.

Prior to Coffeyville, Mattox was the offensive line/tight ends coach at Butler (Kan.) Community College. During five seasons with the school from 2007-11, he helped coach the program to four conference and NJCAA Region VI Championships. In his tenure, he coached 31 all-conference offensive linemen and six junior college

In 2010, Butler advanced to the national championship game and finished the season ranked second in the nation with an 11-1 record and a conference and region title. The offense averaged 38.0 points per game, including a 40.4 average in region games, while recording over 370 yards per game.

The 2011 season also saw Butler post an 11-1 record with conference and region championships, along with a bowl win and a No. 2 final national ranking. The offense averaged 48.6 points and 499.3 yards per game in region play heading into the bowl and finished averaging 46.3 points for the season with just under 480 yards of offense.

Mattox began his coaching career at Houston, first working with the football program as an assistant strength coach in 2005 and then as a graduate assistant in 2006, assisting with the offensive tackles. Houston posted a 10-4 record in 2006, won the Conference USA Championship and made an appearance in the AutoZone Liberty Bowl.

A native of Holton, Kan., Mattox was a second-team junior college All-American tight end at Butler Community College. He played his final two collegiate seasons (2002-03) at Houston, moving from tight end to offensive tackle prior to his senior season. As a senior, Mattox earned second-team All-Conference USA honors at offensive tackle as the Cougars posted a 7-6 record and played in the Hawaii

Mattox earned his bachelor's degree in sports administration with a minor in health from Houston in 2005.

He and his wife, Stacey, have two children, Kirby and Macey.



WILL STEIN



Passing Game Coordinator/ Wide Receivers Second Season (Louisville '11)

Will Stein was named UTSA's passing game coordinator and wide receivers coach on Dec. 20, 2019.

In his first season in San Antonio, he helped the Roadrunners to a 7-5 record, a runner-up finish in Conference USA's West Division with a 6-2 mark and an appearance in the SERVPRO First Responder Bowl. His wide receivers group combined for 170 receptions, 1,923 receiving yards and 16 touchdowns, while helping lead a balanced offensive attack that piled up 2,399 passing yards and a school-record 2,585 rushing yards

A pair of his wide receivers — Joshua Cephus and Zakhari Franklin — earned honorable mention all-conference recognition. Cephus tied the program's single-season receptions record with 58 while tallying 547 yards and five TDs. Despite missing the first two games, Franklin eclipsed the UTSA season standard for receiving yards with 694 on 49 catches, and he also led the squad with seven scores through the air, the second-best total in program annals.

Stein came to UTSA after spending the previous two seasons as the assistant head coach, offensive coordinator, quarterbacks coach and recruiting coordinator at Lake Travis High School in Austin.

During his two years at Lake Travis, he helped lead the Cavaliers to a 26-4 combined record and back-to-back appearances in the state semifinal round of the Class 6A Division I playoffs. He also mentored a pair of high school All-Americans during his tenure.

In his first year as offensive coordinator, Lake Travis posted 3,937 yards and 54 touchdowns passing and 2,578 yards and 31 TDs rushing, averaging 434.3 yards and 41.1 points per game.

In 2019, Stein's offense racked up 3,877 yards and 40 touchdowns through the air and 2,776 yards and 43 TDs on the ground while averaging 443.5 yards and 42.6 points per game.

Prior to his time at Lake Travis, Stein worked alongside UTSA head coach Jeff Traylor on Charlie Strong's staff at Texas in 2015-16. He served as offensive quality control and worked with the wide receivers.

THE WILL STEIN FILE

Coaching Experience

2013: Louisville (graduate assistant/quarterbacks)
2014: Louisville (quality control/wide receivers)
2015-16: Texas (quality control/wide receivers)
2017: Texas (quality control/quarterbacks)

2018-19: Lake Travis High School (assistant head coach/offensive

coordinator/quarterbacks)

2020-present: UTSA (passing game coordinator/wide receivers)

Playing Experience

2008-12: Louisville (quarterback)

Education

- Bachelor's degree in sport administration, Louisville, 2011
- Master's degree in business administration, Louisville, 2014

Hometown

Louisville, Ky.

Family

Wife: Darby

Stein then worked with Texas' quarterbacks for the 2017 campaign and helped the Longhorns win the Texas Bowl, their first bowl victory since 2012.

A former standout quarterback at Louisville, Stein got his coaching start in 2013 as a graduate assistant for Strong at his alma mater, where he helped coach the quarterbacks. When Strong headed to Texas, Stein stayed one more season with the Cardinals and became an offensive quality control coach, working with the wide receivers under head coach Bobby Petrino.

Stein played quarterback for Steve Kragthorpe (2008-09) and Charlie Strong (2010-12) at Louisville. He was part of the 2012 team that won the Allstate Sugar Bowl with a 33-23 victory over No. 3 Florida.

A three-time state champion at Trinity High School in Louisville, Ky., Stein still holds the program's single-season record for touchdown passes in a season with 54.

Stein earned a bachelor's degree in sport administration in 2011 and an MBA in 2014, both from Louisville.



NICK GRAHAM



Cornerbacks Second Season (Tulsa '13)

former standout cornerback at Tulsa and at six-year pro, Nick Graham joined the UTSA football staff as cornerbacks coach on Dec. 11, 2019. In his first season in San Antonio, Graham helped the Roadrunners to a 7-5 record, a second-place finish in Conference USA's West Division with a 5-2 mark and an appearance in the SERVPRO First Responder Bowl. He was a key member of a defensive staff that helped UTSA lead C-USA in sacks (25), tackles for loss (85), interceptions (11), takeaways (19) and turnover margin (+7). In fact, the Roadrunners ranked in the top 30 nationally in five categories — 19th in turnovers gained, 23rd in passes intercepted, 25th in fumbles recovered (8), 26th in turnover margin and 29th in tackles for loss per game (7.1).

Graham's presence was felt immediately by the cornerbacks in 2020. Corey Mayfield Jr. received honorable mention all-conference recognition after posting a team-best six pass breakups to go along with a pair of interceptions, one forced fumble, 37 tackles and three tackles for loss. Ken Robinson was named to the C-USA All-Freshman Team after tallying 28 stops, three PBUs and a forced fumble in nine games. Additionally, Tariq Woolen, a converted wide receiver, made seven starts and recorded 35 tackles, 3.5 TFL, four PBUs, one interception and a forced fumble in 11 contests.

Graham came to the Roadrunners after spending the 2019 season at McNeese as the safeties coach. His position group was led by second-team All-Southland Conference safety Cory McCoy, who posted three interceptions, 15 pass breakups and 2.5 tackles for loss.

Prior to his time at McNeese, Graham spent three seasons as an assistant coach at Central Oklahoma, where he mentored four all-conference selections, including 2018 All-American defensive back O'Shay Harris.

Previously, Graham spent three years at Tulsa, where he served as a student assistant in 2013 before spending the 2014 and 2015 seasons as a defensive analyst.

THE NICK GRAHAM FILE

Coaching Experience

2013: Tulsa (student assistant)
2014-15: Tulsa (defensive analyst)

2016-18: Central Oklahoma (defensive backs)

2019: McNeese State (safeties)2020-present: UTSA (cornerbacks)

Playing Experience

2003-06: Tulsa (cornerback)

2007: Philadelphia Eagles (cornerback)
2008-09: Indianapolis Colts (cornerback)

2010-12: Saskatchewan Roughriders (cornerback)

2012: Hamilton Tiger-Cats (cornerback)

Education

Bachelor's degree in communications, Tulsa, 2013

Hometown

Oklahoma City, Okla.

Family

Wife: Candice

Children: Jaliyah, Nicholas, Jamison

Graham was a prep standout at Millwood High School in Oklahoma City, where he led the Falcons to three state championships. He then enjoyed a stellar four-year career at Tulsa, where he was a two-time, second-team All-Conference USA selection. A starter in 30 of 50 games played with the Golden Hurricane, Graham ended his career with 180 tackles, 20 pass breakups, seven interceptions, eight tackles for loss, 2.5 sacks and a pair of forced fumbles.

Following his playing career at Tulsa, Graham played six years of professional football, the first three in the NFL with the Philadelphia Eagles and Indianapolis Colts. He was out of football for a year before returning to play three seasons in the Canadian Football League with the Saskatchewan Roughriders and Hamilton Tiger-Cats.

He retired from playing in 2013 and returned to Tulsa to complete his degree in communications and start his coaching career.

He and his wife, Candice, have three children, Jaliyah, Nicholas and Jamison.



JULIAN GRIFFIN



Running Backs Second Season (ULM '12)

Julian Griffin was named running backs coach at UTSA on Dec. 11, 2019. In his first year with the Roadrunners, Griffin's running backs helped the offense to a record-setting season that resulted in a 7-5 overall record, a runner-up finish in the Conference USA West Division with a 6-2 mark and an appearance in the SERVPRO First Responder Bowl.

UTSA broke single-season school records for rushing yards (2,585), rushing yards per game (215.4), yards per rush (5.21) and rushing touchdowns (24) behind Sincere McCormick, who shattered UTSA's single-season marks for yards (1,467), carries (249) and touchdowns (11) while finishing second in the FBS with a program-record 133.4 rushing yards per game. The Roadrunners also smashed single-game standards for total yards (624) and rushing yards (443) in a game in a regular season-finale rout of North Texas.

Griffin, who was named to Dave Campbell's Texas Football 40 Under 40 list in June 2021, mentored McCormick to arguably the most decorated season for any Roadrunner in school history. A second-team All-American by both the Football Writers Association of America and Phil Steele and the Conference USA Offensive Player of the Year and Dave Campbell's Texas Football Texas College Player of the Year, he logged seven 100-yard games on the ground, including five with 150-plus yards. The Earl Campbell Tyler Rose Award finalist and Doak Walker Award semifinalist also broke his own UTSA record for all-purpose yards in a season with 1,598. A four-time C-USA Offensive Player of the Week honoree in 2020, McCormick already owns the program's career rushing yardage record with 2,450 in only 23 contests.

Griffin joined the UTSA coaching staff after serving as the offensive quality control assistant for two seasons at Arkansas. While with the Razorbacks, Griffin helped the offensive attack to 340.1 yards per game, including 192.9 through the air and 147.2 rushing yards per game. Running back Rakeem Boyd rushed 184 times for 1,133 yards and eight touchdowns in 2019. Four Razorbacks had at least 28 catches, including Mike Woods, who had 33 grabs for 423 yards and four TDs.

In his first season at Arkansas, Griffin helped the Razorbacks to 1,721 rushing yards, with Boyd totaling 734 yards on 123 carries. LaMichael Pettway had 30 catches for 499 yards and four TDs.

Griffin was an offensive quality control assistant at SMU for the 2017 season, helping the Mustangs offense rank in the top 20 nationally in several offensive categories, including 12th in scoring offense (37.8 ppg) and 15th

THE JULIAN GRIFFIN FILE

Coaching Experience

2013: Texas A&M-Kingsville (running backs/wide receivers)

2014: Texas A&M-Kingsville (co-run game coordinator/running backs)

2015: ULM (graduate assistant/offense)

2016: Central Methodist (special teams coordinator/wide receivers)

2017: SMU (quality control/offense)
2018-19: Arkansas (quality control/offense)
2020-present: UTSA (running backs)

Playing Experience

2008-12: ULM (wide receiver)

Education

- Bachelor's degree in kinesiology and exercise fitness, ULM, 2012
- Master's degree in education, Texas A&M-Kingsville, 2015

Hometown

Gladewater, Texas

(478.5 ypg) in total offense. SMU won seven games behind an offense that scored 37.9 points per contest. Running back Xavier Jones rushed 182 times for 1,075 yards and nine TDs in 2017, while quarterback Ben Hicks threw for 3,569 yards and 33 TDs. Wide receiver Trey Quinn led the team with 114 catches for 1,236 yards and 13 TDs, while Courtland Sutton, a second-round pick by the Denver Broncos in 2018, also eclipsed the 1,000-receiving mark with 1,085 yards and 12 TDs.

In 2016, Griffin was the wide receivers/special teams coordinator at Central Methodist (Mo.), where he helped mentor all-conference safety Logan Rowles.

Griffin was the offensive graduate assistant at ULM, his alma mater, in 2015. The Warhawks' offense featured honorable mention all-conference wide receiver Marcus Green, who caught 63 passes for 698 yards and seven touchdowns.

Prior to his time at ULM, Griffin served a two-year stint as the running backs coach at Texas A&M-Kingsville. In 2013, running back Robert Armstrong earned first-team all-conference honors and went on to sign as a free agent with the Dallas Cowboys, while Anthony Washington was an honorable mention all-league selection.

Griffin played wide receiver for ULM from 2008-12 after a standout prep career at Gladewater High School. He went on to earn tryouts with the Edmonton Eskimos, Toronto Argonauts and Hamilton Tiger-Cats of the CFL.

Griffin earned his bachelor's degree in kinesiology and exercise fitness from ULM in 2012 and his master's degree in education from Texas A&M-Kingsville in 2015.



BRAD SHERROD



Linebackers First Season (Duke '93)

coaching veteran for more than two decades, Brad Sherrod is in his first season as UTSA's linebackers coach.

Sherrod, who spent more than a decade on the coaching staff at his alma mater, Duke, comes to UTSA from Tennessee State, where he was the Tigers' safeties coach in 2020, a season that was postponed to this spring due to the COVID-19 pandemic.

His long coaching career also has landed him on staffs at Delaware, East Tennessee State, Elon, Massachusetts, Sam Houston State, Wake Forest and Western Carolina.

Prior to his tenure at Tennessee State, Sherrod spent three seasons as the outside linebackers coach at Wake Forest. There, he tutored Justin Strnad, a 2020 fifth-round draft pick of the Denver Broncos who led all Atlantic Coast Conference linebackers and finished third nationally with three interceptions in 2017.

In his first season with the program, he helped lead the Demon Deacons to a Belk Bowl victory over Texas A&M to cap an 8-5 season. The defense broke the school record for tackles for loss in a season and also recorded 17 tackles for loss against Florida State, the most by a Power 5 Conference team in a single game during the 2017 season.

Sherrod also helped guide Wake Forest seven wins and a Birmingham Bowl victory over Memphis in 2018. The following year, the Demon Deacons posted an 8-4 regular season record and made an appearance in the New Era Pinstripe Bowl.

Prior to Wake Forest, Sherrod spent three years at Sam Houston State, where he was on the same staff as Rod Wright. He was co-defensive coordinator for his first two seasons before being promoted to defensive coordinator in 2016. The Bearkats went 34-10, earned three FCS playoff berths, won a Southland Conference title, defeated nine top-25 opponents and posted a pair of top-four national finishes during his three-year tenure in Huntsville.

While at Sam Houston, he coached a pair of All-Americans and eight all-conference performers. He mentored PJ. Hall, a current NFL defensive lineman who was a Buck Buchanan finalist, first-team All-American and Southland Conference Defensive Player of the Year in 2016. He also tutored Justin Johnson to first-team All-America and all-conference accolades.

In 2016, he helped Sam Houston post a 12-1 record and achieve a No. 1 ranking in the FCS final regular season poll. The Bearkats lost to eventual national champion James Madison in the quarterfinal round of the FCS playoffs.

Sherrod served as the defensive coordinator at Elon in 2013 after a three-year stint as the linebackers coach at Delaware where he coached current NFL veteran Paul Worrilo, a first team all-conference performer, the conference's defensive rookie of the year, Jeff Williams and all-conference linebacker Matt Marcorelle. In his first year with the Blue Hens in 2010, the program went 12-3 and advanced to the FCS title game. That year the Delaware defense led the FCS in scoring defense (12.1 points per game) and was fifth in total defense (280.7 yards per game).

Sherrod spent the 2008 and 2009 seasons at Western Carolina, where he coached running backs and linebackers.

THE BRAD SHERROD FILE

Coaching Experience

1995: UMass (graduate assistant/defensive tackles)

1996: East Tennessee State (linebackers)

1997-2005: Duke (linebackers)

2006: Duke (tight ends)
2007: Duke (running backs)

2008-09: Western Carolina (running backs, linebackers)
2010-12: Delaware (assistant head coach/linebackers)

2013: Elon (defensive coordinator)

2014-15: Sam Houston State (co-defensive coordinator/linebackers)

2016: Sam Houston State (defensive coordinator/linebackers)

2017-19: Wake Forest (outside linebackers)

2020: Tennessee State (safeties)2021-present: UTSA (linebackers)

Playing Experience

1990-93: Duke (linebacker)

Education

Bachelor's degree in history, Duke, 1993

Hometown

Monroe, N.C.

Family

Wife: Monique

Children: Elijah, Angelena

He spent 11 seasons on the staff at his alma mater, Duke, where he tutored the linebackers for nine years from 1997 to 2005, tight ends in 2006 and running backs in his final two campaigns. He tutored several standout players, including Chike Egbuniwe, all-conference linebacker Ryan Fowler and Ryan Stallmeyer, who all finished their careers in Duke's career top 10 for tackles. He also mentored Mike Brown Tauiliili, who earned freshman All-America honors in 2005 and went on to garner All-America and first-team all-conference honors after leading the league in tackles as a senior.

Sherrod's coaching career began in 1995 at UMass, where he served as a graduate assistant for the defensive tackles before heading to East Tennessee State as linebackers coach in 1996. He helped lead ETSU to a No. 8 national ranking, a 10-3 record and the second round of the FCS playoffs.

He has served two internships in the NFL, spending the summer of 1998 with the Dallas Cowboys and the 2000 preseason with the Tampa Bay Buccaneers. Sherrod is a 2007 graduate of the NCAA Expert Coaches Academy.

During his playing career at Duke, Sherrod was a team captain who earned second team All-ACC and Academic All-ACC honors as a senior in 1993 when he led the Blue Devils and ranked fifth in the ACC with 113 total tackles. A native of Monroe, N.C., Sherrod had 279 career stops during his Duke career from 1990-93.

As a prepster, Sherrod was a two-time all-state and honorable mention All-America selection at Monroe (N.C.) High School.

Sherrod earned his bachelor's degree in history from Duke in 1993. He and his wife, Monique, have a son, Elijah, and daughter, Angelena.



KURT TRAYLOR



Tight Ends
Second Season
(Texas A&M-Commerce '95)

veteran of the Texas high school coaching ranks for nearly two decades, Kurt Traylor was named UTSA's tight ends coach on Dec. 19, 2019.

In his first season with the Roadrunners, Traylor helped UTSA to a record-setting season on offense that resulted in a 7-5 record, a runner-up finish in the Conference USA West Division at 6-2 and an appearance in the SERVPRO First Responder Bowl. The Roadrunners broke single-season school records for rushing yards (2,585), rushing yards per game (215.4), yards per rush (5.21) and rushing touchdowns (24) and also smashed single-game standards for total yards (624) and rushing yards (443) in a game in a regular season-finale rout of North Texas.

Traylor mentored the tight ends, led by honorable mention all-conference performer Leroy Watson, to a combined 23 catches for 289 yards while also helping pave the way for UTSA's potent ground attack led by All-American running back Sincere McCormick, who set single-season records for rushing yards (1.467), carries (249) and touchdowns (11) in 2020.

Prior to joining the Roadrunners, Traylor was the head coach at Tyler Lee High School for three seasons (2017-19), where he coached 2020 UTSA signee Jamal Ligon. The younger brother of UTSA head coach Jeff Traylor, he guided the Raiders to 14 wins during his tenure and led the program to its first playoff appearance in five seasons in 2019. His first season at Tyler Lee resulted in the program's first winning record since 2008 and a victory over rival Tyler John Tyler.

Traylor also started several different programs at Lee, including Adopt a Raider, Honorary Teachers Captains, BEAST Texas Passing Academy and the Coaches Outreach Program.

Prior to Tyler Lee, Traylor spent 17 years as an assistant coach at Gilmer High School. He helped lead the Buckeyes to three state titles, two additional state championship game appearances, 14 district titles and 16 playoff appearances.

Traylor was a key part of a staff that transformed Gilmer into a perennial prep powerhouse, serving as the offensive run game coordinator, offensive line coach and offseason coordinator. During his tenure, he coached numerous all-state players, including David Snow, a U.S. Army All-American who went on to star on the offensive line at Texas.

In his first year in Gilmer, the Buckeyes recorded their first winning season since 1996. In his second year, the Buckeyes won a district title and made their first playoff appearance since 1991. Gilmer repeated as district champions and made the playoffs again in year three.

In 2003, Gilmer posted a 13-1 record and recorded its first playoff win since 1991 while advancing to the regional final.

One year later, the Buckeyes turned in a perfect 16-0 record in winning the Class 3A State Championship. That squad was led by Class 3A Player of

THE KURT TRAYLOR FILE

Coaching Experience

1995: West Rusk Junior High School **1996-99:** Jacksonville (offensive line)

2000-01: Gilmer High School (run game coordinator/offensive line)

2002: Texas A&M (graduate assistant)

2002-16: Gilmer High School (run game coordinator/offensive line)

2017-19: Tyler Lee High School (head coach)

2020-present: UTSA (tight ends)

Playing Experience

Cisco Junior College (offensive line) Southwest Baptist (offensive line)

Education

Bachelor's degree in physical education and health, Texas A&M-Commerce, 1995

Hometown

Gilmer, Texas

Family

Wife: Katie

Children: Allie, Rylie, Will and Kole

the Year Manuel Johnson, who went on to play wide receiver at Oklahoma and was drafted in the seventh round by the Dallas Cowboys.

In 2014, Gilmer posted a perfect 16-0 record en route to the Class 4A Division II State Championship. The Buckeyes boasted one of the most prolific offenses in Texas prep history, scoring 950 points in 16 games, the second-most in state history, and averaging 59.4 points and 536.1 yards per game. The Buckeyes topped 60-plus points nine times, including two 80-point performances. Gilmer also averaged 536.1 total yards per game (8,577 yards) behind a balanced 293.9 passing yards and 242.1 rushing yards per contest.

Gilmer's two other state titles came in Class 3A in 2004 (Division II) and 2009 (Division I), before the change in class structure in Texas high school football moved the school into 4A. The Buckeyes also were state finalists in 2007, when they were the only school in the nation to boast two U.S. Army All-Americans, and 2012. Gilmer also advanced to the state semifinal round during his last two seasons (2015-16).

Traylor gained his first coaching experience on the collegiate level as a graduate assistant at Texas A&M in 2002-03.

Traylor began his coaching career as junior high football coach at West Rusk in 1995 before a four-year stint (1996-99) at Jacksonville High School as the offensive line coach.

Traylor played offensive line at Gilmer High School, Cisco Junior College and Southwest Baptist University.

He earned his bachelor's degree in physical education and health from Texas A&M-Commerce in 1995.

He and his wife, Katie, have four children, Allie, Rylie, Will and Kole.



KEVIN Brown



Director of Operations Second Season (TCU '02)

former assistant coach for UTSA's first five seasons and offensive coordinator for four, Kevin Brown is in his second year as Director of Football Operations.

Brown, who was an assistant coach under Larry Coker from 2011 to 2015, came to UTSA after spending two years as an offensive coordinator on the prep level. He is responsible for assisting the coaching staff with day-to-day operations of the program, coordinating practice schedules and team travel, assisting with summer camps, collaborating with campus organizations and organizing community service projects, among other duties.

In Brown's first year as UTSA's Director of Football Operations, the Roadrunners posted a 7-5 overall record, registered a runner-up finish in Conference USA's West Division with a 5-2 mark and earned an spot in the 2020 SERVPRO First Responder Bowl, the program's second bowl appearance.

Brown returned to the Roadrunners after a stint as the offensive coordinator and quarterbacks coach at Boerne High School during the 2019 season. He helped the Greyhounds to a 7-4 record and a Class 4A Division I playoff appearance in his only season. Under his tutelage, the offense passed for 2,447 yards and 25 touchdowns and rushed for 919 yards and 10 TDs.

Prior to his time in Boerne, Brown was the offensive coordinator and quarterbacks coach at TMI Episcopal in San Antonio in 2018.

Brown spent the 2017 season as the wide receivers coach at Lamar, an FCS member of the Southland Conference. His position group combined to catch 160 passes for 1,876 yards and seven touchdowns. He also was responsible for the Cardinals' kickoff return unit, which tallied 832 yards on 40 returns.

An integral part of the UTSA coaching staff during its startup era, Brown coached the Roadrunners' tight ends during the inaugural 2011 campaign before being promoted in 2012 to offensive coordinator and quarterbacks coach, and he remained in that role through the 2015 season.

Brown's offense produced the program's first 1,000-yard rusher in 2015, as Jarveon Williams gained 1,086 yards and scored eight touchdowns on 173 carries. Additionally, tight end David Morgan II caught 45 passes for 566 yards and five TDs en route to becoming UTSA's first All-American when he garnered second-team accolades from USA TODAY and honorable mention from SI.com. Morgan, a second-team all-conference choice that year, was the program's first NFL Draft pick when the Vikings selected him in the sixth round the following spring. All totaled, the Roadrunners' balanced attack tallied 4,347 yards of offense — 2,026 on the ground and 2,321 through the air — that fall.

In 2014, Brown's offense compiled 3,570 total yards. His quarterbacks combined for 2,069 yards and seven touchdowns on 202-of-355 passing and an additional 275 rushing yards despite battling numerous injuries throughout the season. Offensive guard Scott Inskeep, wide receiver Kam Jones and Morgan all garnered honorable mention All-Conference USA accolades.

In 2013, Brown helped lead UTSA to a 7-5 overall record, including finishing second in the West Division with a 6-2 mark in their first season in C-USA. He mentored an offense that averaged 417.8 yards (175.4 rush/242.4 pass) and 25.6 points per game, with his quarterbacks

combining for 2,909 yards and 13 touchdowns through the air and 371 yards and seven scores on the ground. Inskeep collected second-team all-league honors, while Jones, offensive tackle Cody Harris, tight end Cole Hubble and quarterback Eric Soza all were named honorable mention all-conference.

Brown helped guide the Roadrunners to an 8-4 overall record and a 3-3 mark in its first and only season in the Western Athletic Conference (WAC) in 2012. The campaign was highlighted by historic wins against South Alabama, the program's first road and FBS victory, and New Mexico State, its first conference win. The offense averaged 31.2 points and 390.2 yards (159.2 rush/231.0 pass) per game and scored 44 touchdowns. He tutored the quarterbacks to 2,772 yards and 23 TDs through the air against only six interceptions, as the group combined for a 141.46 efficiency rating. Inskeep collected second-team All-WAC accolades, while Jones, Harris, Hubble and running back Evans Okotcha received honorable mention.

The Waco native helped the Roadrunners to a 4-6 record in 2011 as the tight ends coach. The offense averaged 26.6 points and 364.5 yards (144.8 rush/219.7 pass) per game and scored 31 touchdowns during the inaugural campaign. UTSA's tight ends accounted for 262 receiving yards and a pair of TDs, with Morgan tallying 214 and both scores on 13 catches as a true freshman.

Prior to his first tenure at UTSA, Brown served as the receivers coach at Texas State for four seasons, where he helped the Bobcats break numerous school records.

In 2009, wide receiver Da'Marcus Griggs recorded 80 receptions en route to earning second-team All-Southland Conference honors. All totaled, Brown's wide receivers unit combined to catch 203 passes for 2,657 yards and 21 touchdowns that season.

A year earlier, Cameron Luke was named a third-team All-American after posting 73 receptions for two more records of 1,268 yards and 17 touchdowns. Luke broke the original record that he set in 2007 with 60 catches for 1,035 yards and 12 TDs and was named first-team all-conference.

Brown's corps combined to catch 185 passes for 2,800 yards and 27 touchdowns in 2008, and a year earlier, his receivers hauled in 137 throws for 1,825 yards and 17 scores.

Prior to his time at Texas State, Brown was an offensive graduate assistant coach at TCU, his alma mater, for three seasons. Among his responsibilities at TCU were working with the Horned Frogs' offensive linemen, film breakdown of opposing defenses and charting the opposition's defense from the press box on game days.

During his playing career as a wide receiver at TCU from 1998-2002, Brown caught 39 passes for 567 yards, an average of 14.5 yards per reception. He hauled in 16 passes for 208 yards as a senior in 2002 and also had four touchdown receptions during his career.

Brown was a member of five bowl teams. The Horned Frogs defeated USC, 28-19, at the 1998 Sun Bowl and East Carolina, 28-14, in the 1999 Mobile Alabama Bowl. Brown capped his career as a member of TCU's 2002 Conference USA championship team, which beat Colorado State, 17-3, in the AXA Liberty Bowl.

The Horned Frogs made three more bowl appearances while Brown served on the coaching staff. TCU downed Northern Illinois, 37-7, in the 2006 Poinsettia Bowl and edged Iowa State, 27-24, in the 2005 EV1.net Houston Bowl after falling to Boise State by a score of 34-31 in the 2003 Fort Worth Bowl.

Brown graduated from TCU in 2002 with a bachelor's degree in business management and earned master's degrees in education administration (2004) and liberal arts (2006) from TCU.

A former prep standout, Brown was a first-team all-state wide receiver at Waco Midway High School in 1997.

He is married to the former Erika Davis. The couple has one daughter, Naomi.



JOE **P**RICE



Director of Player Personnel Second Season (Harding '09)

ormer Texas high school coach Joe Price III was named UTSA's Director of Player Personnel in March 2020.

Among Price's many responsibilities with the Roadrunners are initial identification and evaluation of prospects, managing prospect video and database, oversight of the day-to-day recruiting operations, organization of recruiting events and material and assisting with roster management.

In Price's first year as UTSA's Director of Player Personnel, the Roadrunners posted a 7-5 overall record, registered a runner-up finish in Conference USA's West Division with a 5-2 mark and earned an spot in the 2020 SERVPRO First Responder Bowl, the program's second bowl appearance.

Price joined UTSA after spending the 2019 season as the Director of High School Relations for the Illinois football program. During his one year in Champaign, the Fighting Illini won six games and made their first bowl appearance since 2014 when they played California in the Redbox Bowl.

Prior to his time at Illinois, Price spent 10 years as a high school coach in the Galena Park Independent School District. In addition to his coaching duties, he also was responsible for a variety of football operations, including fundraising, summer camps, serving as a liaison to college coaches, developing a website and producing highlight videos for college-bound athletes.

Price was the passing game coordinator, wide receivers coach and recruiting coordinator at perennial prep powerhouse North Shore High School from 2014 to 2018. He helped the Mustangs to a pair of Class 6A-DI state championships and four district titles during his time with the program. During his time on the staff, North Shore saw more than 75 players advance to the collegiate level.

In 2018, North Shore was named national champion by MaxPreps after posting a perfect 16-0 record and outscoring opponents 854-199, winning by an average margin of 41 points per game. North Shore capped its title run by beating Duncanville, 41-36, on a Hail Mary pass as time expired at AT&T Stadium.

Price got his coaching start in 2009 as an assistant coach, video coordinator, player development coordinator and recruiting coordinator at Galena Park High School.

A native of Houston and former standout at Aldine Nimitz High School, Price played football at Harding University in Searcy, Ark., where he was one of the top wide receivers in school history. A team captain as a senior in 2005, he ended his career ranked third in career receptions (121), eighth in career receiving yards (1,404), and ninth in receptions per game (2.88).

Price earned his bachelor's degree in business management from Harding in 2009 and a master's degree in education leadership/administration from Stephen F. Austin in 2017.

He is a member of the Texas High School Coaches Association, the American Football Coaches Association and the Greater Houston Area Football Coaches Association, where he served a secretary on the executive board of directors.

Price's father, Joe Price Jr., was a high school coach in Texas for over 30 years. He and his wife, Joy, have two daughters, Ryan and Jordan.



RYAN Filo



Director of Strength &
Conditioning
Sixth Season
(Wisconsin-La Crosse '09)

Nan Filo is in his sixth year at UTSA and his third as director of strength a conditioning. He was promoted in 2019 after three years as the Roadrunners' head football strength & conditioning coach.

During his time leading the football program's strength & conditioning regimen, Filo has helped develop and transform more than 500 student-athletes. He has been instrumental in the development of several players who have gone on to professional careers, including 2018 NFL first-round pick Marcus Davenport of the New Orleans Saints.

Filo came to the Alamo City after spending seven years in various roles on LSU's strength & conditioning staff, including his last nine months as the associate director.

Filo began his LSU career as an intern in January 2009 and spent his first year working with the nationally-ranked football and baseball teams.

In 2010, Filo moved into a graduate assistant position, where he served as the head strength & conditioning coach for women's soccer while continuing to help with the football and baseball teams.

He was the head strength & conditioning coach for men's basketball during the 2011-12 season, and he also began a four-year stint as an assistant strength & conditioning coach for football in 2011. Filo was promoted to associate director of strength & conditioning for football in May 2015.

During his LSU tenure, Filo coached, designed and implemented annual training programs for six first-round NFL draft picks and 40 NFL players. He also was the internship coordinator and academic liaison for the football strength & conditioning staff.

Filo is a Certified Strength & Conditioning Specialist (CSCS) and a member of the National Strength & Conditioning Association (NSCA) and Certified Strength & Conditioning Coaches Association (CSCCA). He also has a Level 1 Sports Performance Coach Certification from USA Weightlifting (USAW).

A native of Richfield, Wis., Filo was a four-year letterwinner in football and member of the dean's list at Wisconsin-La Crosse from 2005-08.

Filo earned his bachelor's degree from Wisconsin-La Crosse in 2009 and his master's degree in kinesiology from LSU in 2014.



Zach Brown Senior Analyst/ Defense



Justin Burke Senior Analyst/ Offense



Sean DavisAnalyst/Offense



Siddiq Haynes Analyst/Defense



Pavit Patel
Analyst/Offense



Drew RhodesAnalyst/Defense



Chris RobertsAnalyst/Special Teams



Zac Sauve Analyst/Defense



Cutter Leftwich Graduate Assistant/ Offense



Hunter Rittimann Graduate Assistant/ Offense



Matt Turner Chief of Staff



Damon WilliamsPlayer Development
Coordinator



Alex Nicasio Video Coordinator



Tyler RenardHead of Athletics
Equipment Operations



Dominic ElznerAssistant Equipment
Manager



James Gellido Senior Administrative Assistant



Daniel Bellamy
Associate AD/
Sports Medicine



Nik Turner Head Football Trainer

not pictured: Joshua Guerra, Video Production Assistant; JonMichael Hernandez, Equipment Intern



Dr. Lisa Campos

UTSA Vice President for Intercollegiate Athletics

Introduced as UTSA's Vice President for Intercollegiate Athletics and Athletics Director on Nov. 17, 2017, Dr. Lisa Campos has made an immediate and positive impact on the athletics department, university and community during her time in San Antonio.

One of Campos' first tasks upon her hiring was to develop and implement a new strategic plan for the future of UTSA Athletics and align with UTSA President Taylor Eighmy's vision and strategic initiatives for the university. Less than one year later, she introduced the Roadrunner Game Plan, which utilizes three winning values — Excellence, Integrity and Unity — to focus on developing and enhancing the student-athlete experience, creating a culture of excellence, developing resources and uniting the community. The plan's emphasis to develop champions in the classroom, in competition and in life has been evident during her tenure.

In the last three years, UTSA student-athletes have set numerous department records for academic success including achieving an 83% graduation success rate in the most recent report and currently boasting an average team GPA of 3.27 as of the Spring 2021 semester. Additionally, student-athletes have collected 145 Conference USA academic medals and more than 600 C-USA Commissioner's Honor Roll certificates during her tenure.

Under her leadership, UTSA's sport programs have produced seven All-Americans, earned more than 130 all-conference honors and captured 17 individual conference titles and a pair of team conference championships in the last three years.

In her second year at the helm, Campos led a campus-wide collaboration with Brenda Tracy, a sexual assault survivor, public speaker and founder of the national campaign and nonprofit, Set The Expectation. Their work led to UTSA becoming the first university in the nation to implement the Tracy Rule, the most comprehensive Serious Misconduct rule in the NCAA

Campos also has overseen the implementation of the Roadrunner Leadership and Professional Development Academy, which offers personal wellness, freshman transition and career development workshops to UTSA's 350-plus student-athletes. She also introduced UTSA Athletics Diversity & Inclusion Excellence, an initiative that seeks to foster a diverse and inclusive culture for the entire campus.

In June 2021, Campos helped UTSA become one of the first Conference USA institutions to introduce an educational and life skills program in anticipation of NCAA and state legislation related to name, image and likeness (NIL) activities. Runners Go Bold is a comprehensive program providing Roadrunner student-athletes with the knowledge and skills to build their personal brands and financial acumen.

Campos also worked closely with the Roadrunner Foundation and colleagues on campus to guide one of the most ambitious projects in the history of UTSA Athletics — the development of the new state-of-the-art Roadrunner Athletics Center of Excellence, which opened this month. The \$40.8 million, 94,700-square-foot facility serves as the central hub for UTSA Athletics and promotes the academic success, health, wellness and performance of student-athletes.

Campos has overseen the highest fundraising year in UTSA Athletics history, while also achieving the highest back-to-back fundraising years in department history. She also engineered a balanced 2020 fiscal year budget despite a major loss of revenue resulting from the pandemic.

Under Campos' leadership, UTSA Athletics has increased its brand presence and awareness in San Antonio and has extended its community outreach initiatives, including Operation Defend the Dome, a ticket donation program for area active-duty and veteran military members and their families. As a result, 42,071 fans — the second-largest home crowd in UTSA football history — packed the Alamodome against Baylor on Sept. 8, 2018. Additionally, UTSA led Conference USA in average home attendance during her first full football season in the Alamo City.

Campos also served as a panelist for the 2018 Greater San Antonio Women in Leadership Symposium, and she was instrumental in UTSA's role as host institution for the 2018 Men's Final Four and 2021 Women's Final Four and in the city landing the 2025 Men's Final Four.

Nationally, Campos currently sits on the NCAA Division I Council, a high-level group responsible for the day-to-day decisions that impact Division I athletics. She also serves as chair of the NCAA Division I Women's Basketball Oversight Committee and on the board of the LEAD1 Association, a membership organization that represents the NCAA Division I Football Bowl Subdivision athletics directors.



UTSA President Taylor Eighmy introduced Lisa Campos as Vice President for Intercollegiate Athletics on Nov. 17, 2017.

Campos also has served as chair of the NCAA Division I Women's Basketball Oversight Committee and NCAA Women's Soccer Committee, and has been a member of the NCAA Division I Football Oversight Committee, NCAA Division I Championships/Competition Cabinet and NCAA Rifle Committee.

Campos came to UTSA after five years as the Vice President for Intercollegiate Athletics at Northern Arizona University (NAU), where she led the athletics department through a rebrand and transformed it into one of the Big Sky Conference's premier programs.

During her time in Flagstaff, NAU captured 32 Big Sky and Western Athletic Conference championships and nine teams advanced to NCAA postseason competition, including the first NCAA Division I Championship in school history by the men's cross country team in 2016.

Under her leadership, the Lumberjacks collected two Big Sky Conference Presidents' Cup trophies for overall excellence in competition and in the classroom. The Lumberjacks' athletic achievements led to the men's programs winning the Big Sky All-Sports Trophy four consecutive times from 2014-17. The women's teams captured the trophy in 2014 and 2017.

In the 2016-17 academic year, NAU won eight conference championships and swept the Big Sky All-Sports Trophies for the second time under Campos' guidance.

When Campos was named Vice President for Intercollegiate Athletics at NAU, she became one of 26 females and the youngest in the country to lead a Division I program at the time of her hire. In Spring 2017, she was recognized by Street & Smith's Sports Business Journal's Forty Under 40.

Prior to her time at NAU, Campos was an associate athletics director (2003-06) and senior associate athletics director (2006-12) at UTEP after serving as the university's assistant dean of students from 2001-03.

During her time in El Paso, she cultivated several significant gifts to the program and oversaw a multimillion-dollar budget. Campos also served as sport administrator for the men's and women's cross country, women's soccer, women's volleyball, women's basketball and men's and women's track & field programs. Campos also was the primary administrator for compliance, CHAMPS/Life Skills, strength and conditioning, sports medicine and cheerleading.

Besides serving on a number of NCAA committees while at UTEP, Campos also was a member of the Conference USA Joint Group and served on the Senior Woman Administrator administrative group. In 2005-06, when UTEP joined Conference USA, she served on the C-USA Strategic Planning Committee and assisted in the development of the realigned Conference USA's vision, core values, mission and strategic objectives. She also represented UTEP on conference committees, including the budget subcommittee, legislative committee, championships selection committee and various sport committees.

Campos earned both her bachelor's degree in business administration and her master's degree in student affairs in higher education from Colorado State. She holds a doctorate degree in educational leadership from UTEP.

She and her husband, Darren D'Attilio, have a son, Christopher.

MEET THE ROADRUNNERS



RETURNEES



Josh Adkins • #8
Quarterback • 6-2 • 220 • Sr.-1L
Bulverde, Texas
(Smithson Valley HS/New Mexico State)

Redshirt Junior (2020)

Appeared in five games and drew one start in his first season with UTSA ... completed 18 of 33 passes for 270 yards and a touchdown ... came off the bench late in the first half and threw for 233 yards and a TD on 16-of-28 passing to help lead the Roadrunners to a 37-25 victory over Middle Tennessee (Sept. 25) ... completed both of his pass attempts for 37 yards in the 49-17 rout of North Texas (Nov. 28) ... Conference USA Academic Medal recipient and Commissioner's Honor Roll member.

Prior to UTSA

Graduate transfer from New Mexico State who will have two years of eligibility remaining ... started 20 games and played in 22 over the past two seasons ... threw for 5,151 yards and 27 touchdowns on 497-of-830 passing during his two-year career with the Aggies ... started all 12 contests and completed 275 of 437 passes (62.9%) for 2,588 passing yards and 14 touchdowns as a redshirt sophomore in 2019 ... topped the 300-yard mark twice, including throwing for a season-high 335 and three TDs on 30-of-47 passing at New Mexico and tossing for 316 and a pair of scores on a 28-of-38 effort through the air versus UIW ... completed 71.4% (25-35) against Mississippi, was 28 of 42 (66.7%) for 221 yards at Washington State and converted 19 of 30 attempts (63.3%) at Alabama ... played in 10 games and drew eight starts under center in 2018 after redshirting in 2017 ... completed 222 of 393 passes for 2,563 yards and 13 touchdowns and also rushed for 117 yards ... eclipsed the 300-yard passing mark in three of his eight starts and averaged 256 passing yards per game ... converted on 34-of-51 passes for 402 yards and four touchdowns in a home win against Liberty in his second career start ... was 32 of 44 for 396 yards and four touchdowns versus Alcorn State ... three-year starter at San Antonio area prep powerhouse Smithson Valley for head coach Larry Hill ... threw for a program-leading 6,831 yards and 66 passing touchdowns, while also rushing for 1,177 yards and 34 TDs during his career ... set a single-season record with 2,985 passing yards and 28 touchdowns as a junior ... was named the San Antonio Sports All Star Football Game MVP, San Antonio Express-News Area Offensive Player of the Year and District 27-6A Offensive Player of the Year following his senior season in 2016 ... was a second-team all-area as a junior and first-team all-district as a sophomore.

Persona

Born Oct. 30, 1998 ... son of Steven and Sandra Adkins ... finance major.



Rudy Aleman Jr. • #71
Offensive Line • 6-1 • 315 • Jr.-SQ
San Antonio, Texas
(Warren HS)

Redshirt Sophomore (2020)

Did not see any game action.

Redshirt Freshman (2019)

Did not appear in any games.

Freshman (2018)

Redshirted.

Personal

Born on June 13, 2000 ... criminal justice major.



Demetris Allen • #73
Offensive Line • 6-3 • 285 • So.-1L
Hattiesburg, Miss.
(Hattiesburg HS)

Redshirt Freshman (2020)

Conference USA All-Freshman Team selection on the offensive line ... played in six games and drew a pair of starts at guard against No. 15 BYU (Oct. 10) and UTEP (Nov. 14) ... helped UTSA break single-season records for rushing yards (2,585), rushing yards per game (215.4), yards per rush (5.21) and rushing touchdowns (24) ... key part of an o-line that helped the Roadrunners tally 600 yards of offense in the 52-21 victory over UTEP ... helped the offense pile up 499 yards of offense, including 330 on the ground, in the 51-48 double-overtime win over Texas State (Sept. 12) ... helped pave the way for All-American running back Sincere McCormick, who rushed for a school-record 1,467 yards and 11 touchdowns.

Freshman (2019)

Redshirted.

Prior to UTSA

Standout offensive lineman for head coach Tony Vance at Hattiesburg High School ... key member of a line that helped the offense average more than 47 points per game ... helped lead the Tigers to a 13-1 record, a No. 1 ranking and the Mississippi Class 5A playoffs ... helped Hattiesburg to a 14-1 record and the Class 5A state championship game as a junior ... played for the South team in the 70th annual Bernard Blackwell Classic All-Star Game in Gulfport, Miss. ... 10th-ranked offensive lineman in the state of Mississippi according to MaxPreps.

Personal

Born May 4, 2001 ... son of Remus and Jennifer Allen ... has one sister ... kinesiology major.



Ernesto Almaraz • #64
Offensive Line • 6-2 • 295 • Jr.-1L
Los Angeles, Calif.
(Salesian HS/East Los Angeles College)

Sophomore (2020)

Appeared in three contests ... saw action in victories against Louisiana Tech (Oct. 24) and UTEP (Nov. 14), as well as against Army (Oct. 17) ... did not allow a sack or hit on the quarterback, according to Pro Football Focus.

Prior to UTSA

Standout offensive lineman as a true freshman in 2019 for head coach Bobby Godinez at East Los Angeles College ... earned second-team All-National Division Northern League honors from the Southern California Football Association in 2019 ... helped pave the way for an offense that compiled 1,980 yards through the air and 1,412 on the ground in his only season with the Huskies ... first-team Angelus All-League selection as a senior at Bishop Mora Salesian High School in Los Angeles ... also competed in track & field at Salesian.



Walker Baty • #97
Defensive Line • 6-3 • 290 • So.-1L
Liberty Hill, Texas
(Liberty Hill HS)

Freshman (2020)

Played in seven games as a true freshman ... logged his first career tackle against FAU (Oct. 31) ... saw action in wins against SFA (Sept. 19), Louisiana Tech (Oct. 24), UTEP (Nov. 14), Southern Miss (Nov. 21) and North Texas (Nov. 28).

Prior to UTSA

One of the top defensive linemen in the Central Texas region for head coach Jeff Walker at Liberty Hill High School ... All-CenTex and first-team District 14-4A Division I selection at defensive end ... registered 76 tackles, including 53 solo stops, 18.0

tackles for loss and 11 sacks as a senior ... also recorded four pass breakups, three quarterback hurries, two forced fumbles and a fumble recovery ... posted eight tackles and four sacks in a 44-8 win against West Columbia Charter ... had a pair of sacks in wins over La Feria and El Campo ... named Defensive MVP of the Blue-Grey Football All-American Bowl in January at AT&T Stadium in Arlington ... first-team all-district selection as a junior after posting 50 tackles, 11 tackles for loss and nine sacks ... helped Liberty Hill to a 13-2 record and the 2018 Class 4A Division I state championship game ... also played basketball for the Panthers ... averaged 8.5 points and 6.1 rebounds per game as a junior.



Trumane Bell II • #49
Defensive Line • 6-2 • 255 • Jr.-2L
Dallas, Texas
(Lake Highlands HS)

Redshirt Sophomore (2020)

Emerged as a pass-rushing threat for the defensive line ... saw action in all 12 contests and racked up 15 tackles, 6.5 tackles for loss, 4.5 sacks and a quarterback hurry ... his 6.5 TFL accumulated a total of 34 yards and his sacks accounted for 26 yards lost ... posted three tackles, including 1.5 TFL and a half-sack, in the 37-35 win over Middle Tennessee (Sept. 25) ... logged three stops, 1.5 TFL and a sack against FAU (Oct. 31) ... registered a 12-yard sack in the 52-21 victory over UTEP (Nov. 14) ... had a key sack in the 23-20 road triumph over Southern Miss (Nov. 21) ... had a pair of tackles, including one behind the line, in the 51-48 double-overtime win over Texas State (Sept. 12) ... Conference USA Commissioner's Honor Roll member.

Redshirt Freshman (2019)

Appeared in all 12 contests ... key member of several special teams units ... registered a pair of tackles on the season ... had a tackle behind the line of scrimmage in his collegiate debut in the 35-7 victory over UIW (Aug. 31) ... recorded a solo stop at North Texas (Sept. 21).

Freshman (2018)

Redshirted.

Prior to UTSA

Registered 60 tackles, 20 tackles for loss, 15 sacks, two fumble recoveries, one forced fumble and an interception as a senior at Lake Highlands HS ... first-team All-District 9-6A selection ... helped guide the Wildcats to the first round of the Class 6A playoffs ... posted 55 tackles, 10 TFLs, 8.5 sacks, four forced fumbles and a pair of fumble recoveries as a junior ... helped Lake Highlands reach the bi-district round of the playoffs in 2016.

Personal

Born August 25, 1999 \dots son of Trumane Bell and Margarita Jones \dots father played tight end at Nebraska \dots kinesiology major.



Myles Benning • #37
Tight End • 6-0 • 250 • Sr.-2L
The Colony, Texas
(The Colony HS/Navy)

Senior (2020)

Appeared in 11 contests ... special teams standout who also saw time on offense as a tight end ... Conference USA Commissioner's Honor Roll member.

Junior (2019)

Played in all 12 contests in his first season with the Roadrunners ... was a key member of several special teams units ... also saw time as a fullback on offense ... C-USA Commissioner's Honor Roll member.

Prior to UTSA

Sat out the 2018 season as a transfer from Navy after appearing in a pair of games for the Midshipmen in 2017 ... attended Naval Academy Prep School during the 2015-16 academic year ... two-sport athlete at The Colony High School who earned letters in football and track & field ... two-time all-district selection as both a fullback and defensive tackle ... earned Academic All-State recognition as a senior.

Personal

Son of Kenneth and Renee Benning ... brother, Phillip, played football at Texas State (2009-13) ... earned his bachelor's degree in finance in May 2021.



Sean Berry • #36 Cornerback • 5-10 • 175 • So.-1L Dallas, Texas (Wilson HS)

Redshirt Freshman (2020)

Saw action in nine contests, primarily on special teams.

Freshman (2019)

Redshirted.

Prior To UTSA

First-team all-district performer for head coach Bobby Estes at Woodrow Wilson High School in Dallas ... recorded 51 tackles (41 solos), six tackles for loss, four sacks, three fumble recoveries, two pass breakups and a forced fumble as a senior ... posted nine tackles, including a pair behind the line of scrimmage, and a fumble recovery against Lancaster in the first round of the Class 5A playoffs ... had eight stops, including a sack, and recovered a fumble in a 13-10 victory over Frisco ... helped lead the Wildcats to the Class 5A playoffs in each of his final two seasons ... registered 64 tackles (42 solos), six tackles for loss, a sack, one quarterback hurry, four forced fumbles and one fumble recovery as a junior in 2017 ... also a standout for the track & field team, where he finished third in the 200 meters at the district meet and posted a 21.99 at the area meet ... also helped the 4x100m relay team win district and area titles and qualify for the Region II-5A Championship.

Persona

Born April 7, 2000 ... son of Tallie Berry and Sean Berry Sr. ... has five sisters, Ashley Johnson, Angel Lee, Aiuneka Norman, Seanay Alvarado and Felicia Wess, and two brothers, Alonzo Norman II and Shane D. Norman.



Brenden Brady • #5
Running Back • 5-11 • 215 • Sr.-3L
Cibolo, Texas
(Steele HS)

Junior (2020)

Appeared in six games while battling injuries ... rushed for 239 yards and a touchdown on 50 carries ... caught seven passes for 48 yards ... drew the start at running back against UTEP (Nov. 14) and logged his first 100-yard rushing game with 124 on 26 attempts ... also had two receptions for 26 yards in the 52-21 rout of the Miners ... carried eight times for 47 yards and had two catches for six yards in the 51-48 double-overtime win over Texas State (Sept. 12) ... tallied 35 yards on seven totes in the 23-20 road triumph over Southern Miss (Nov. 21) ... had six rushed for 28 yards and a TD to go along with a pair of receptions for eight yards in the 49-17 victory over North Texas (Nov. 28).

Sophomore (2019)

Played in all 12 games ... rushed 67 times for 284 yards and a pair of touchdowns ... caught 14 passes for 115 yards ... tallied a season-high 86 rushing yards on 15 carries against Florida Atlantic (Nov. 23) ... earned the start at tailback and rushed eight times for 22 yards and a TD in the season finale at Louisiana Tech (Nov. 30) ... totaled 29 yards on eight rushes and 42 yards on three receptions in the road win at Old Dominion (Nov. 9) ... carried seven times for 28 yards and a 10-yard touchdown dash to go along with five catches for 47 yards in the 35-7 victory over UIW (Aug. 31) ... had seven totes for 34 yards in the win against Rice (Oct. 19).

Freshman (2018)

Ranked third on the team in rushing yards with 221 ... rushed 49 times and scored one touchdown ... caught eight passes for 44 yards ... set season-highs with 11 rushes and 89 yards and reached paydirt in the season finale versus North Texas (Nov. 24) ... totaled 36 yards on eight rushes at Southern Miss (Oct. 20) ... rushed eight times for 42 yards at UAB (Nov. 3) ... totaled 42 yards on nine carries and had a season-high three catches against FIU (Nov. 10).

Prior to UTSA

Rushed for 3,903 yards and 49 touchdowns and had 33 receptions for 487 yards and six TDs during his four-year career at Steele High School ... averaged 28.5 yards per kickoff return as a prepster ... rushed for 1,944 yards and 25 touchdowns on 261 carries (7.4 avg) as a senior to help lead the Knights to the Class 6A Division II Region IV final ... also caught 10 passes for 130 yards and a TD ... competed in the U.S. Army All-American Bowl in January at the Alamodome ... earned second-team all-state accolades ... two-time first-team all-district performer ... tallied 1,656 yards and 20 TDs on 240 carries and hauled in 16 passes for 277 yards and three scores as a junior to help the Knights reach the 2016 Class 6A Division II State Championship Game.

Personal

Born April 4, 2000 in Fort Bragg, N.C. ... son of Kelli and Andre Brady ... has a sister, Jade, and a brother, Avery ... father wrestled at Missouri State ... business management major.



Spencer Burford • #74
Offensive Line • 6-5 • 295 • Sr.-3L
San Antonio, Texas
(Wagner HS)

Junior (2020)

Dave Campbell's Texas Football All-Texas College First Team pick ... second-team All-Conference USA selection on the offensive line ... appeared in 11 games and drew 10 starts ... saw action at right tackle for the first two games before making the move to left tackle for the remainder of the season ... allowed just three hits on the quarterback and four sacks in 388 pass-blocking snaps, according to Pro Football Focus ... helped the offense break UTSA single-season records for rushing yards (2,585), rushing yards per game (215.4), yards per rush (5.21) and rushing touchdowns (24) ... helped pave the way for All-American running back Sincere McCormick, who rushed for a school-record 1,467 yards and 11 touchdowns ... started in the record-setting regular season finale that saw the offense pile up a program-record 624 yards of offense, including a school-record 443 on the ground, in a 49-17 rout of North Texas (Nov. 28) ... started in the 52-21 victory over UTEP (Nov. 14) that saw the Roadrunners tally 600 yards of offense ... started at right tackle and helped the offense pile up 330 rushing yards in the 51-48 double-overtime win at Texas State (Sept. 12).

Sophomore (2019)

Honorable mention All-Conference USA selection on the offensive line ... appeared in all 12 games and earned 11 starts at left guard ... key part of a unit that helped UTSA post 4,139 yards of offense, including a ground attack that tallied 1,950 yards and a passing offense that produced 2,189 ... started in the 35-7 season-opening victory over UIW (Aug. 31) and helped the Roadrunners churn out 284 rushing yards, the eighth-best total in school history ... helped UTSA register 320 yards on the ground — No. 3 on the program's single-game chart — behind two 100-yard rushers in the 26-16 road win at UTEP (Oct. 5) ... helped pave the way for Freshman All-America running back Sincere McCormick, who rushed for 983 yards and eight touchdowns and broke the program's single-season all-purpose yardage mark with 1,177 yards.

Freshman (2018)

Started all 10 games he played as a true freshman ... helped the offense accumulate 2,570 total yards of offense with 1,918 coming through the air and 1,052 on the ground ... helped UTSA pile up a season-high 400 yards of offense in the season finale against North Texas (Nov. 24) ... started at right guard in victories against Texas State (Sept. 22) and UTEP (Sept. 29) ...part of a unit that held NCAA career sacks leader Jaylon Ferguson to just two assisted tackles in the Louisiana Tech contest (Oct. 13).

Prior to UTSA

UTSA's first-ever four-star signee ... earned first-team all-area and all-district accolades as a senior at Wagner High School ... posted 88 knockdowns and 28 pancake blocks in 2017 ... selected to compete in the Blue-Grey All-American Bowl in December at AT&T Stadium in Arlington, Texas ... played in the San Antonio Sports All-Star game in January at the Alamodome ... earned first-team All-District 27-6A honors on the offensive line as a junior ... registered 87 knockdowns and 12 pancakes in 2016.

Personal

Born July 19, 2000 in San Antonio ... son of Barretta Burford and John Watts ... has one brother, Andre ... cousins include LaAdrian Waddle (NFL offensive tackle) and Sam Hurd (NFL wide receiver) ... criminal justice major.



Caleb Cantrell • #53
Long Snapper • 5-11 • 215 • Sr.-2L
Hurst, Texas
(Birdville HS/Wyoming)

Redshirt Junior (2020)

Honorable mention All-Conference USA ... appeared in 11 contests ... recorded 86 clean snaps on the season ... served as the snapper on both the punt and field goal/extra-point units for six games before focusing on the punt coverage team for the final five contests ... key member of a special teams unit that featured All-American punter and C-USA Special Teams Player of the Year Lucas Dean, who broke the program's single-season punting average record (46.0) ... also played a key role in the success of honorable mention All-American kicker Hunter Duplessis, who made 17 of 20 field goals and 40 of 41 extra points.

Redshirt Sophomore (2019)

Played in 10 games in his debut campaign with UTSA ... shared long snapping duties with Grant Merka during most of the season, primarily with the field goal/extra point unit ... also snapped for the punt team late in the season ... key part of a special teams unit that converted 9 of 11 field goals — including the final nine tries — and all 25 extra-point attempts.

Sophomore (2018)

Sat out the season per NCAA transfer rules after joining the Roadrunners from Wyoming.

Prior to UTSA

Snapped in one game, a 24-3 win over Gardner-Webb, as a freshman at Wyoming in 2017 ... played outside linebacker and snapped for Birdville High School.

Persona

Born April 12, 1999 ... earned his bachelor's degree in communication in May 2021.



Oscar Cardenas • #84
Tight End • 6-4 • 275 • So.-1L
San Antonio, Texas
(Brandeis HS)

Redshirt Freshman (2020)

Played in all 12 contests and drew one start at tight end ... caught three passes for 46 yards (15.3 avg.), all in the final four games of the season ... was on the receiving end of a 21-yard pass against No. 16 Louisiana in the SERVPRO First Responder Bowl (Dec. 26) ... had an 18-yard reception in the 52-21 win over UTEP (Nov. 14) ... hauled in a seven-yard pass in the 49-17 rout of North Texas (Nov. 28) ... also was a key contributor on special teams ... Conference USA Commissioner's Honor Roll member.

Freshman (2019)

Appeared in four games and redshirted the season ... saw action at tight end and on special teams ... played in wins versus UIW (Aug. 31) and Old Dominion (Nov. 9) ... C-USA Commissioner's Honor Roll member.

Prior to UTSA

Unanimous first-team all-district tight end as a senior for head coach David Branscom at San Antonio Brandeis High School ... helped lead the Broncos to the quarterfinal round of the Class 6A Division II playoffs in 2018 ... recorded 27 catches for 489 yards and five TDs during the regular season ... caught two TD passes for a total of 52 yards in a 59-14 victory against Stevens ... Dave Campbell's Texas Football Top 300 prospect ... played in the San Antonio Sports All-Star Game in January at the Alamodome ... hauled in 24 passes for 374 yards and five TDs as a junior.

Personal

Born July 25, 2001 ... son of Oscar and Barbara Cardenas ... father played college baseball at Hill College and was selected in the 10th round of the 1979 MLB January draft by the Texas Rangers ... has two sisters who attend UTSA ... kinesiology major.



JayVeon Cardwell • #16 Cornerback • 5-11 • 195 • Jr.-1L Cibolo, Texas (Steele HS/Okahoma State)

Redshirt Sophomore (2020)

Played in five games in his first season with UTSA ... saw action in the first four contests to help the Roadrunners get off to a 3-1 start ... also logged time against FAU (Oct. 31) ... Conference USA Commissioner's Honor Roll member.

Prior to UTSA

Transfer from Oklahoma State who saw action in one game as a true freshman in 2018 for the Cowboys ... all-state defensive back for head coach David Saenz at Steele High School ... finished his high school career with 11 interceptions ... helped guide the Knights to the 2017 Class 6A Division II regional final as a senior ... recorded 41 tackles, including 24 solo stops ... intercepted three passes and defended seven total ... returned his three interceptions for a combined 121 total yards, including one for a touchdown ... second-team TSWA Class 6A all-state selection and honorable mention APSE all-state honoree as a junior ... first-team All-District 27-6A selection in 2016 after racking up 54 tackles, three tackles for loss, a team-best seven interceptions — including one that was returned for a TD — and a team-high three fumble recoveries ... led Steele to a 14-2 (7-0 district) record and a Class 6A Division II state runner-up finish in 2016 ... played basketball at Steele and was part of the 2015-16 squad that finished with a 32-4 record and advanced to the Class 6A state semifinals ... also a member of the track & field team.

Persona

Born April 13, 2000, in Fort Campbell, Ky. ... son of James and LaTasha Cardwell ... cousin, Raheem Cardwell, played football at Prairie View A&M ... kinesiology major.



Joshua Cephus • #2
Wide Receiver • 6-3 • 190 • Jr.-2L
Houston, Texas
(Dekaney HS)

Sophomore (2020)

Honorable mention All-Conference USA ... started all 12 contests at wide receiver ... tied UTSA's single-season record with 58 receptions ... ranked second on the team with 547 yards and five touchdowns ... had four or more catches in 10 games ... hauled in eight passes for 89 yards — both season highs — and a touchdown in the 24-10 victory against SFA (Sept. 19) ... had six catches for 44 yards, including a highlight-reel TD catch in overtime of the 51-48 win at Texas State (Sept. 12) ... logged 30 yards and a TD on five receptions in the 37-35 triumph over Middle Tennessee (Sept. 25) ... had a 10-yard touchdown catch against No. 16 Louisiana in the SERVPRO First Responder Bowl (Dec. 26) ... caught four passes for 58 yards versus No. 15 BYU (Oct. 10) ... had five receptions for 58 yards in the 52-21 rout of UTEP (Nov. 14) ... was on the receiving end of five passes, including an 8-yard TD grab, in the 49-17 victory against North Texas (Nov. 28) ... had five catches for 63 yards at FAU (Oct. 31) and five receptions for 44 yards in the 23-20 road win over Southern Miss (Nov. 21).

Freshman (2019)

Played in all 12 games and earned starts in five contests ... caught eight passes for 153 yards and a touchdown ... averaged 19.1 yards per reception ... totaled a season-best 95 receiving yards on just three catches, including a season-long 75-yard TD, against Southern Miss (Nov. 16) ... that marked the longest play for UTSA on the season ... drew his first career start at Baylor (Sept. 7) and caught a pair of passes for 23 yards ... also hauled in two passes for 16 yards versus Army (Sept. 14) ... had a 19-yard reception in the victory at Old Dominion (Nov. 9).

Prior to UTSA

First-team all-district wide receiver as a senior for head coach Anthony Williams at Dekaney High School ... caught 19 passes for 358 yards and four touchdowns in 2018 ... also threw for 311 yards and four TDs and rushed for 109 yards and a score in his final season ... as a quarterback his junior year, completed 104-of-201 passes for 1,388 yards and 11 touchdowns and rushed for 242 yards and four TDs ... totaled 2,304 yards and 20 TDs through the air and 425 yards and five scores on the ground for his prep career ... versatile athlete who also excelled for the Wildcats' baseball

and track & field teams ... batted .443 with 27 hits, six doubles, one triple, a home run and nine RBIs as a junior ... won the district, area and regional high jump titles as a junior and owns a personal-best jump of 6-10 ... finished third in the high jump at the state meet with a 6-8 clearance.

Personal

Born March 5, 2001 ... son of Trenesa and Rodney Cephus ... father played football at Texas Southern ... uncle, Marvin Cephus, played wide receiver at Tulane and in the NFL with the New Orleans Saints and Philadelphia Eagles ... has three brothers and one sister ... undeclared major.



De'Corian Clark • #88
Wide Receiver • 6-2 • 210 • Jr.-2L
Fort Worth, Texas
(Wyatt HS)

Sophomore (2020)

Played in 11 contests ... had eight receptions for 58 yards and a touchdown ... hauled in six passes for 41 yards in the 51-48 double-overtime win at Texas State (Sept. 12) ... grabbed a 15-yard TD pass in the corner of the end zone in the 49-17 rout of North Texas (Nov. 28) ... also had a 2-yard catch in the 24-10 victory against SFA (Sept. 19) ... carried once for 12 yards in the 52-21 triumph over UTEP (Nov. 14) ... also saw time on special teams.

Freshman (2019)

Appeared in eight contests in his true freshman campaign ... had a 5-yard reception at Louisiana Tech (Nov. 30) ... also a member of the track & field team.

Prior to UTSA

Multi-sport athlete at O.D. Wyatt High School in Fort Worth ... standout wide receiver and returner for head coach Zach Criss ... was named District MVP as a senior to help lead the Chaparrals to the Class 5A Division II playoffs in 2018 ...turned in a season-high 239 receiving yards and a pair of TDs in a regular season contest ... starred at Everman High School as a junior ...caught 26 passes for 719 yards and 11 touchdowns to help lead the Bulldogs to a district title and the Class 5A Division II playoffs ...was a track & field standout ...leaped 24-8 to earn runner-up honors in the long jump at the Class 5A state meet as a senior at Wyatt ... set the school record in the long jump with a 24-9 1/2 mark in winning the Class 5A Area 05/06 Meet ... also played basketball at both Everman and Wyatt.

Personal

Born March 10, 2001 ... son of Fred Playford and Sarae Jordan ... has one brother, Daveyon and one sister Imunique ... women's studies major.



Christian Clayton • #95
Defensive Line • 6-2 • 275 • So.-1L
Fort Worth, Texas
(South Hills HS)

Redshirt Freshman (2020)

Conference USA All-Freshman Team selection on the defensive line ... appeared in all 12 contests ... registered 21 tackles, including 11 solo stops, 7.5 tackles for loss and a pair of sacks ... also recovered two fumbles and forced a fumble ... had four tackles, including a pair behind the line of scrimmage, against UAB (Oct. 3) ... also recorded four stops, including a sack for an 8-yard loss, in the 49-17 rout of North Texas (Nov. 28) ... had two TFL, including a sack, versus Army (Oct. 17) ... logged a pair of tackles and forced a fumble in the 51-48 double-overtime win at Texas State (Sept. 12) ... had two stops and recovered a fumble in the 27-26 win over Louisiana Tech (Oct. 24) ... returned a fumble 10 yards in the 52-21 victory against UTEP (Nov. 14) ... had three stops at FAU (Oct. 31).

Freshman (2019)

Played in three games and redshirted the season ... saw action in victories against Rice (Oct. 19) and Old Dominion (Nov. 9).

Prior to UTSA

Unanimous first-team All-District 3-5A performer for head coach Mika Harp at South Hills High School in Fort Worth ... registered 97 tackles (60 solo tackles), one sack and a fumble recovery as a senior ... was named his team's Defensive MVP in 2018 ... posted a season-high 18 stops (11 solos) against Fort Worth Brewer ... had 14 tackles against Crowley and 13 stops versus Fort Worth Arlington Heights ... helped lead the Scorpions to a 10-1 overall record and a perfect 7-0 district mark as a junior in 2017.

Personal

Born June 8, 2000 ... has one brother and one sister ... multidisciplinary studies major.



Gregory Clayton Jr. • #83
Wide Receiver • 5-10 • 180 • Sr.-1L
Convent, La.
(Lutcher HS/Trinity Valley [Texas] CC)

Junior (2020)

Played in two games in his first season with UTSA ... saw action in the 49-17 rout of North Texas (Nov. 28) and at FAU (Oct. 31).

Prior to UTSA

Transfer from Trinity Valley Community College, where he played wide receiver for head coach Sherard Poteete in 2019 ... caught 10 passes for 96 yards and a touchdown in six games as a sophomore to help lead the Cardinals to a 7-4 record and an appearance in the Midwest Classic Bowl ... had two receptions for 31 yards in a 45-44 victory over Navarro College ... also had two catches, including a TD, in a 52-24 win against Air Force Prep ... spent his freshman season at Navarro College, where he hauled in 16 passes for 143 yards and a score in 2018 ... caught a season-high six passes for 61 yards against Kilgore College ... standout prep receiver at Lutcher High School near New Orleans ... had 184 receptions for 2,497 yards and 32 touchdowns during his career ... also played basketball and baseball at the prep level.

Persona

Born Dec. 15, 1998, in Convent, La. ... son of Gregory and Betty Clayton ... pre-business major.



Kaedric Cobbs • #17
Running Back • 5-10 • 210 • So.-1L
Denton, Texas
(Guyer HS)

Freshman (2020)

Appeared in 11 games as a true freshman ... saw time at running back and on special teams ... rushed for 56 yards and a touchdown on 11 carries ... had four rushes for 34 yards, including his first career TD on a 1-yard plunge, in the 52-21 rout of UTEP (Nov. 14) ... had three totes for 10 yards before leaving with an injury against No. 16 Louisiana in the SERVPRO First Responder Bowl (Dec. 26) ... carried twice for six yards in the 49-17 victory over North Texas (Nov. 28) ... had one carry for four yards in the 23-20 road triumph over Southern Miss (Nov. 21) ... logged his first career rushing attempt at FAU (Oct. 31) ... Conference USA Academic Medal recipient and Commissioner's Honor Roll member.

Prior to UTSA

Standout running back for head coach John Walsh at Denton Guyer High School ... rushed for 5,490 yards and 86 TDs during his varsity career ... was named to the Denton Record Chronicle All-Decade Team ... Dave Campbell's Texas Football Top 300 selection ... consensus first-team all-state and Dallas/Fort Worth All-Area pick in 2019 ... Denton Record-Chronicle All-Area MVP and District 5-6A Co-Offensive Player of the Year ... rushed for 2,641 yards and 42 touchdowns on 304 carries to help lead the Wildcats to a 14-2 record and the Class 6A Division II state championship game ... also caught 19 passes for 180 yards and a score ... led the Metroplex in rushing yards in 2019 ... averaged 8.1 yards per carry and topped 100 yards on the ground in all 16 contests as a senior ... turned in four 200-yard rushing games, including 245 and five TDs in a 50-30 win against Hebron ... had 35 carries for 212 yards and four scores in the 35-17 state semifinal victory over Spring Westfield ... totaled 163 yards and three touchdowns on just six totes in a 53-6 win versus Fossil Ridge ... rushed for 1,487 yards and 19 TDs on 226 carries en route to first-team all-area and all-district accolades as a junior ... 2017 Denton Record Chronicle Offensive Player of the Year, District 6-6A Newcomer of the Year and first-team all-district selection after rushing for 1,362 yards and 25 touchdowns on 182 totes as a sophomore ... carried 125 times for 1,272 yards and 126 scores as a freshman ... was named 2016 All-Texomaland Newcomer of the Year and District-5-4A-II Newcomer of the Year ... also played basketball for two years ... Davey O'Brien High School Scholarship recipient ... first-team THSCA Academic All-State honoree ... valedictorian of his senior class ... member of the National Honor Society.

Personal

Born Aug, 14, 2001 ... son of Bel and Shana Cobbs ... has one brother, Kaedyn ... father played football at Oklahoma Panhandle State ... pre-business major ... appeared as a guest on The Kelly Clarkson Show in May 2020.



Cade Collenback • #52
Long Snapper • 6-2 • 240 • Jr.-1L
San Antonio, Texas
(O'Connor HS/Tyler JC)

Sophomore (2020)

Saw action in five contests, primarily as the snapper on the field goal/extra-point unit ... handled all snapping duties against No. 16 Louisiana in the SERVPRO First Responder Bowl (Dec. 26) ... key member of a special teams unit that saw Lou Groza Award semifinalist Hunter Duplessis earn honorable mention All-America and first-team all-conference honors ... Conference USA Commissioner's Honor Roll member.

Prior to UTSA

All-conference selection at deep snapper in 2019 as a true freshman for Tyler Junior College ... standout in two sports at O'Connor High School ... three-year letterwinner in football for head coach David Malesky ... helped the Panthers to back-to-back district titles as a junior and senior ... named O'Connor's Special Teams MVP ... played in the 2019 San Antonio Sports All-Star Game at the Alamodome ... four-year standout for O'Connor's baseball team under his father and head coach David Collenback ... helped the Panthers win four straight district crowns ... batted .408 during his prep career ... all-state selection at first base as a senior ... two-time first-team all-district pick ... also collected all-city honors ... played in several all-star games following his senior season.

Personal

Born June 8, 2000, in San Antonio ... son of David and Lauren Collenback ... has a sister, Laine ... kinesiology major ... comes from an athletic family ... father, David, played football and baseball at Trinity University in San Antonio ... grandfather, William, lettered in track & field at Texas in 1952-54 ... grandfather, Leo Seitz III, is in the Ball State Athletics Hall of Fame after playing football there in 1962-65 before a pro career with the San Antonio Toros of the CFL in 1968-74 ... an uncle, Leo Seitz IV, played football at Texas State in 1995-97 ... a cousin, Russell Dear, played football at UIW.



Ke'Chawn Compton • #45
Tight End • 6-2 • 240 • Jr.-SQ
Beaumont, Texas
(Central HS)

Redshirt Sophomore (2020)

Did not see any game action.

Redshirt Freshman (2019)

Did not appear in any games.

Freshman (2018)

Walk-on who joined the team at the start of fall camp ... did not see any game action.

Prior to UTSA

Played football and baseball at Central High School in Beaumont \dots selected to participate in the Christus Southeast Texas All-Star Game following his senior season with the Jaguars \dots graduated in the top 10% of his senior class.

Personal

Born March 4, 1999, in Beaumont, Texas ... son of Daniel Ware Jr. and Schehera'zade Compton ... has three brothers and two sisters ... economics major.



Je'Vaun Dabon • #28
Safety • 6-1 • 180 • So.-1L
Houston, Texas
(Cypress Ridge HS)

Freshman (2020)

Played in six games, primarily on special teams, in his debut season with the Roadrunners ... recorded his first career tackle in the 49-17 rout of North Texas (Nov. 28).

Prior to UTSA

Star defensive back at Cypress Ridge High School in Houston ...posted 19 tackles, two interceptions, three pass breakups and a forced fumble as a senior in 2019 despite playing in only three games ... registered 44 tackles, 1.5 tackles for loss and five interceptions and was named first-team all-district as a junior.

Personal

Born Sept. 21, 2001 ... undeclared major.



B.J. Daniels • #33
Running Back • 6-1 • 210 • Sr.-4L
Melbourne, Fla.
(Palm Bay HS)

Senior (2020)

Appeared in all 12 games ... rushed for 129 yards and two touchdowns on 23 carries ... averaged 5.6 yards per rush ... piled up 81 yards on just eight carries in the 52-21 rout of UTEP (Nov. 14) ... had a career-long rush of 52 yards and a 5-yard TD dash in that win over the Miners ... had three carries for 19 yards, including a 9-yard score, in the 49-17 victory over North Texas (Nov. 28) ... had four rushes for seven yards at No. 15 BYU (Oct. 10) ... rushed three times for nine yards in the 27-26 triumph over Louisiana Tech (Oct. 24) ... also a key contributor on special teams ... had a pair of kickoff returns, including a long of 19 versus UTEP ... registered four tackles, including

a solo stop against the Miners.

Junior (2019)

Played in all 12 contests ... rushed 11 times for 60 yards ... averaged 5.5 yards per carry ... gained 42 yards on just six carries in the 35-7 win over UIW (Aug. 31) ... had four rushes for 15 yards in the road victory over UTEP (Oct. 5) ... also registered a pair of tackles as a member of the kickoff coverage unit.

Sophomore (2018)

Led the team in rushing, totaling 322 yards on 87 carries ... also had four catches for 27 yards ... scored three touchdowns ... registered season highs with 16 rushes and 90 yards and scored a TD against Baylor (Sept. 8) ... carried nine times for 24 yards in the season opener at Arizona State (Sept. 1) ... had 16 carries for 47 yards at Kansas State (Sept. 15) ... carried 12 times for 38 yards in the 25-21 win over Texas State (Sept. 22) ... rushed 13 times for 61 yards and a TD at Marshall (Nov. 17) ... had a season-high 32-yard kick return in the season finale versus North Texas (Nov. 24).

Freshman (2017)

Appeared in nine contests, primarily on special teams ... rushed for 55 yards on 13 carries ... carried 11 times for 48 yards in the 51-17 triumph over Southern (Sept. 16) ... had seven yards on a pair of rushes in the 44-14 rout of Texas State (Sept. 23) ... tallied three tackles (two solos) on special teams.

Prior to UTSA

Played both running back and safety at the prep level ... earned honorable mention all-state and first-team all-region and all-conference honors as a senior ... helped lead the team to a 10-1 overall record and the Class 5A District 14 Championship with a perfect 5-0 mark that season ... coached by Dan Burke.

Personal

Full name is William Daniels ... born Dec. 1, 1998 ... son of Nina Charles ... multidisciplinary studies major.



Lorenzo Dantzler • #6
Defensive Line • 6-1 • 260 • Sr.-3L
Starkville, Miss.
(Starkville HS/East Mississippi CC)

Senior (2020)

Honorable mention All-Conference USA ... appeared in all 12 games and drew nine starts on the defensive line ... registered 31 tackles, including 18 solo stops, 5.5 tackles for loss and a sack ... also posted seven quarterback hurries, one forced fumble and a pass breakup ... had a season-high five tackles and two pressures in the 37-35 victory over Middle Tennessee (Sept. 25) ... recorded four stops, including a pair behind the line of scrimmage, and two QB hurries versus UAB (Oct. 3) ... turned in four tackles and a pair of hurries in the 27-26 triumph over Louisiana Tech (Oct. 24) ... had a sack as part of four total stops in the 52-21 rout of UTEP (Nov. 14) ... logged a tackle for a loss of 19 yards as part of three total stops in the 23-20 road win over Southern Miss (Nov. 21) ... made four tackles in the 49-17 victory against North Texas (Nov. 28).

Junior (2019)

Played in all 12 contests at defensive end ... registered 22 total tackles, 13 solo stops, 6.5 tackles for loss, 4.5 sacks, five quarterback hurries and one pass breakup ... opened the campaign with four tackles, including a pair of sacks for 14 yards, in the 35-7 victory over UIW (Aug. 31) ... also posted four stops, including a sack for a five-yard loss, in the season finale at Louisiana Tech (Nov. 30) ... had half a sack in the win over Rice (Oct. 19) ... also was in on a sack against both Southern Miss (Nov. 16) and Florida Atlantic (Nov. 23) ... had three stops, including a tackle for loss, at North Texas (Sept. 21) ... registered a tackle for a two-yard loss at Baylor (Sept. 7).

Sophomore (2018)

Started nine games and played in all 12 at defensive end ... named second-team All-Conference USA by Pro Football Focus ... notched 27 tackles, 8.5 tackles for a loss, 3.5 sacks, two QB hurries and forced two fumbles ... had three tackles, two tackles for loss, one sack and a fumble forced versus Baylor (Sept. 8) ... recovered a fumble and returned it 27 yards to go along with a QB hurry and a tackle in the 25-21 win over Texas State (Sept. 22) ... recorded three stops, including two for loss, in the 30-21 victory against UTEP (Sept. 29) ... notched three tackles, 1.5 tackles for a loss, one sack and a QB hurry versus Louisiana Tech (Oct. 13) ... posted six stops,

one tackle for a loss and half a sack at Marshall (Nov. 17) ... had two tackles, one sack and forced a fumble at Rice (Oct. 6) ... recorded four tackles and a TFL versus FIU (Nov. 10) ... turned in three stops, including one behind the line of scrimmage, against North Texas (Nov. 24).

Prior to UTSA

Helped East Mississippi CC to the NJCAA National Championship with an 11-1 record in 2017 ... posted 23 total tackles (15 solo) with five TFLs, including three sacks, and one forced fumble ... redshirted the 2016 season at Southern Miss ... helped Starkville HS to the 2015 Class 6A state championship ... named defensive MVP in the 2015 Bernard Blackwell All-Star Game ... tallied 53 tackles with 19 for loss and 13 sacks as a senior ... also forced five fumbles, recovered one fumble and intercepted a pass during that season.

Personal

Born Dec. 23, 1997 ... earned his bachelor's degree in multidisciplinary studies in December 2020.



Isaiah Davis • #14
Wide Receiver • 6-1 • 195 • So.-1L
El Paso, Texas
(Pebble Hills HS)

Freshman (2020)

Played in one game in his true freshman season ... saw action in the 49-17 rout of North Texas (Nov. 28).

Prior to UTSA

Two-year starter at wide receiver for head coach Mark Torres at Pebble Hills High School in El Paso ... first-team all-district and second-team all-city selection as a senior ... caught 58 passes for 912 yards and 14 touchdowns, all school records ... averaged 15.7 yards per reception and 82.9 yards per game ... topped 100 yards receiving in five games, including a season-high 137 and two touchdowns on just five receptions against Americas ... had 126 yards and four TDs on six catches in a win over El Dorado ... hauled in five passes for 82 yards and three scores in a victory against Eastlake ... had 37 catches for 245 yards and four TDs as a junior en route to second-team all-district accolades ... a two-time first-team all-district performer in basketball ... made a pair of all-tournament teams each season ... also a three-year letterman in track & field ... 2019-20 Pebble Hills Senior Male Athlete of the Year.

Personal

Born Dec. 21, 2001, in Leesville, La. ... son of Kevin and Miranda Davis, has one sister, Rachel, and two brothers, Kevin, an offensive lineman for UTSA, and Elijah ... kinesiology major.



Kevin Davis • #61
Offensive Line • 6-3 • 335 • Sr.-3L
Angleton, Texas
(Angleton HS)

Redshirt Junior (2020)

Started the final 10 contests of the season after missing the first two ... made eight of his starts at right guard and a pair at center ... helped the offense break UTSA single-season records for rushing yards (2,585), rushing yards per game (215.4), yards per rush (5.21) and rushing touchdowns (24) ... helped pave the way for All-American running back Sincere McCormick, who rushed for a school-record 1,467 yards and 11 touchdowns ... started in the record-setting regular season finale that saw the offense pile up a program-record 624 yards of offense, including a school-record 443 on the ground, in a 49-17 rout of North Texas (Nov. 28) ... started at center in the 52-21 victory over UTEP (Nov. 14) that saw the Roadrunners tally 600 yards of offense.

Redshirt Sophomore (2019)

Started 10 games at right guard before missing the final two contests due to injury ... key part of a unit that helped UTSA post 4,139 yards of offense, including a ground attack that tallied 1,950 yards and a passing offense that produced 2,189 ... started in the 35-7 season-opening victory over UIW (Aug. 31) and helped the Roadrunners churn out 284 rushing yards, the eighth-best total in school history ... helped UTSA

register 320 yards on the ground — No. 3 on the program's single-game chart — behind two 100-yard rushers in the 26-16 road win at UTEP (Oct. 5) ... helped pave the way for Freshman All-America running back Sincere McCormick, who rushed for 983 yards and eight touchdowns and broke the program's single-season all-purpose yardage mark with 1,177 yards.

Redshirt Freshman (2018)

Stepped right into the starting lineup, making all 12 starts at center ... only offensive lineman to start each game ... helped the offense accumulate 2,570 total yards of offense with 1,918 coming through the air and 1,052 on the ground ... helped UTSA pile up a season-high 400 yards of offense in the season finale against North Texas (Nov. 24) ... started at right guard in victories against Texas State (Sept. 22) and UTEP (Sept. 29) ...part of a unit that did not allow a sack against UAB (Nov. 3) and held NCAA career sacks leader Jaylon Ferguson to just two assisted tackles in the Louisiana Tech contest (Oct. 13).

Freshman (2017)

Redshirted the season.

Prior to UTSA

Saw action at right tackle during his prep career ... a two-year starter who was a firstteam All-District 27-5A selection as a senior ... helped lead the squad to nine victories that season ... coached by Ryan Roark ... also a member of the basketball team.

Personal

Full name is Kevin Deshawn Davis ... born Nov. 4, 1998 ... son of Kevin Davis and Ericka Daggs ... younger brother, Isaiah, is a wide receiver for UTSA ... criminal justice major.



Lucas Dean • #35
Punter • 6-2 • 205 • Jr.-2L
Dunsborough, Australia
(St Mary MacKillop College)

Sophomore (2020)

Named a second-team All-American by the Sporting News and a fourth-team selection by Phil Steele ... Conference USA Special Teams Player of the Year and first-team all-conference punter ... Dave Campbell's Texas Football All-Texas College First Team pick ... led C-USA and ranked sixth nationally with a school-record 46.0 punting average on 57 punts ... four-time Ray Guy Award Ray's 4 honoree ... named Ray Guy Award Punter of the Week after averaging 45.0 yards on six punts with five inside the 20 and three of 50-plus yards against UAB (Oct. 3) ... voted C-USA Special Teams Player of the Week after averaging 46.7 yards with two inside the 20 in the 49-17 victory over North Texas (11/28) ... registered 27 punts that pinned opponents inside the 20-yard line, including 15 inside the 10 and seven inside the 5 ... recorded 21 punts of 50-plus yards, including a career-best 67-yarder at FAU (Oct. 31) ... posted a 45.0-plus-yard average in eight games ... of his 57 total punts, 40 were not returned ... C-USA Academic Medal recipient and Commissioner's Honor Roll member.

Freshman (2019)

Enrolled at UTSA in Spring 2019 and won the starting job as punter for his true freshman campaign ... averaged 40.8 yards on 65 punts ... booted 12 punts of 50-or-more yards ... pinned opponents inside their 20-yard line 16 times ... induced 28 fair catches ... averaged 43.0 yards on eight punts with two sailing 50-plus yards, including a season-long 56-yarder, at Baylor (Sept. 7) ... boomed 56-yard and 54-yard punts and averaged 40.1 yards on seven kicks at Louisiana Tech (Nov. 30) ... turned in a season-best 44.7 average on six punts with two going for 50-plus yards and four inside the 20 against Florida Atlantic (Nov. 23) ... averaged 43.8 yards on five punts with a pair going 50-or-more yards against UAB (Oct. 12) ... posted a 42.7-yard average on three punts in the win over Rice (Oct. 19) ... completed a 22-yard pass to Rashad Wisdom on a fake punt for a first down play versus Army (Sept. 14) ... also served as the team's holder for most of the season ... C-USA Commissioner's Academic Medal recipient and Commissioner's Honor Roll member.

Prior to UTSA

Trained at ProKick Australia in Melbourne under coach Nathan Chapman during the past year ... ProKick Australia has produced NFL punters Michael Dickson, Jordan Berry and Cameron Johnson and more than 65 current NCAA Division I punters

... played Australian Rules Football for the Augusta-Margaret River Hawks and the Dunsborough Sharks.

Personal

Father, Warren, played in the Australian Football League for Subiaco and Melbourne ... pre-business major ... Born May 5, 2000 ... son of Warren and Margaret Dean ... father played professional Australian rules football for the Melbourne Demons ... has one brother ... economics major.



Dan Dishman • #80
Tight End • 6-5 • 235 • Fr.-SQ
Seabrook, Texas
(Clear Falls HS)

Freshman (2020)

Did not appear in any games.

Prior to UTSA

One of the top receiving threats in the Greater Houston Area for head coach Zach Head at Clear Falls High School ... garnered first-team All-District 24-6A honors as a senior in 2019 ... had 51 receptions for 983 yards and 11 touchdowns as a senior ... averaged 19.3 yards per catch and 98.3 yards per game ... posted a season-high 212 receiving yards and three scores on nine catches in a 42-34 victory against Clear Brook ... caught five balls for 191 yards and a TD in a 41-33 win over South Houston ... was on the receiving end of eight passes for 141 yards versus Clear Springs ... had nine receptions for 150 yards and three touchdowns in a 69-42 win over Clear Creek ... had 82 yards and a pair of TDs on six receptions in a 49-7 triumph over Texas City ... caught 25 passes for 419 yards and a pair of TDs as a junior in 2018.

Personal

Born Feb. 13, 2002 ... undeclared major.



Hunter Duplessis • #5
Place-Kicker • 5-9 • 190 • Sr.-3L
San Antonio, Texas
(Cole HS)

Redshirt Senior (2020)

Named an honorable mention All-American by Phil Steele ... one of 20 semifinalists for the Lou Groza Award ... William V. Campbell Trophy semifinalist ... Burlsworth Trophy nominee ... first-team All-Conference USA kicker ... Dave Campbell's Texas Football All-Texas College Second Team pick ... first-team CoSIDA Academic All-District honoree ... C-USA All-Academic Team selection ... made 17 of 20 field goals and 40 of 41 extra points, good for second in both categories on UTSA's single-season chart ... ranked ninth nationally in field goals made, 21st in field-goal percentage (.850) and 25th in field goals per game (1.42) ... scored a UTSA-record 91 points, good for second in C-USA and 23rd nationally ... also kicked off 46 times with 15 touchbacks ... owned an FBS-best consecutive field goals made streak for five weeks until it was snapped at 23 in the win over Louisiana Tech (Oct. 24) ... named C-USA Special Teams Player of the Week after making three field goals, including the game winner from 29 yards in the second overtime of the 51-48 win over Texas State (Sept. 12) ... went 3 for 3, including a 35-yarder in the fourth that proved to be the difference in the 37-35 win over Middle Tennessee (Sept. 25) ... made a career-best 50-yarder against Army (Oct. 17) ... ranks second all-time in UTSA history in points scored (143) and extra points (65) and third in field goals (26) ... C-USA Academic Medal recipient and Commissioner's Honor Roll member.

Redshirt Junior (2019)

Earned UTSA's starting place-kicker job prior to his junior season ... made 9 of 11 field goals (81.1%) and was a perfect 25 of 25 on extra points ... split the uprights on his final nine field-goal attempts of the fall ... drilled 23- and season-long 43-yard field goals in the 26-16 road win at UTEP (Oct. 5) ... was perfect from 28 and 27 yards at Louisiana Tech (Nov. 30) ... kicked a 41-yard field goal versus Florida Atlantic (Nov. 23) ... made a 34-yard field goal in the 31-27 Homecoming victory over Rice (Oct. 19) ... hit a 22-yard field goal and was good on the go-ahead PAT in the 24-23 win at Old Dominion (Nov. 9) ... C-USA Commissioner's Honor Roll member.

Redshirt Sophomore (2018)

Handled kickoff duties in nine contests ... kicked off a team-leading 29 times, good for a 56.3 yard average ... seven of his kickoffs went for touchbacks ... C-USA Commissioner's Honor Roll member.

Redshirt Freshman (2017)

Appeared in one game ... had one kickoff for a touchback in the 51-17 victory over Southern (Sept. 16) ... C-USA Commissioner's Honor Roll member.

Freshman (2016)

Redshirted ... C-USA Commissioner's Honor Roll member.

Personal

Full name is Hunter Reece Duplessis ... born May 21, 1998 ... son of David and Sherri Duplessis ... graduated in August 2020 with a 3.77 GPA as a double major in information systems and cyber security ... currently studying technology management in postgraduate work ... has represented the special teams unit on the football team's Leadership council in 2019 and 2020 ... member of the Society for Collegiate Leadership & Achievement.



Kyle Eaves • #29
Wide Receiver • 5-9 • 145 • Fr.-SQ
Austin, Texas
(Lake Travis HS)

Freshman

Did not appear in any games.

Prior to UTSA

All-state wide receiver for head coach Hank Carter at Lake Travis High School, where he also played for current UTSA passing game coordinator and wide receivers coach Will Stein, who was the Cavaliers' assistant head coach and offensive coordinator for his final two seasons ... 2019 District 25-6A Offensive MVP and All-Centex selection after catching 93 passes for 1,503 yards and 15 touchdowns as a senior, helping lead the Cavaliers to the state semifinal round of the playoffs ... had 65 receptions for 1,028 yards and 14 TDs en route to all-state and all-district accolades as a junior ... helped Lake Travis advance to the state semifinals ... had an interception return for a touchdown in the 2017 state championship game versus Allen as a sophomore ... also played baseball for three years.

Personal

Born Aug. 10, 2001, in Dallas ... son of Jason and Heather Eaves ... has one brother, Brett, and a sister, Kailey ... pre-business major.



Shaquan Flagg • #91
Defensive Line • 6-3 • 260 • Fr.-SQ
San Antonio, Texas
(Brennan HS)

Freshman (2020)

Did not play in any games.

Prior to UTSA

Standout defensive lineman at San Antonio Brennan High School ... registered 53 total tackles, 26 tackles behind the line of scrimmage and three sacks as a senior in 2019 ... earned second-team all-district honors ... helped lead the Bears to the second round of the state playoffs ... also competed in the shot put for the track & field team.

Personal

Born June 6, 2001.



Zakhari Franklin • #4
Wide Receiver • 6-1 • 185 • Jr.-2L
Cedar Hill, Texas
(Cedar Hill HS)

Sophomore (2020)

Honorable mention All-Conference USA at wide receiver ... played in 10 games and made nine starts ... broke UTSA's single-season receiving yardage record with 694 despite missing two contests ... registered seven touchdown receptions, the secondmost in a season in program history ... had 49 receptions, which ranks fourth on the school's single-season chart ... averaged a school-record 69.4 receiving yards per game and 14.2 yards per reception ... logged four 100-yard receiving games, also a UTSA record ... set a single-game mark with 12 receptions for 138 yards and two touchdowns against Army (Oct. 17) ... opened his second season with six catches for 119 yards and a TD in the 37-35 win over Middle Tennessee (Sept. 25) ... also had six receptions for 118 yards and a score in the 52-21 rout of UTEP (Nov. 14) ... piled up 115 yards and a TD on five catches against No. 16 Louisiana in the SERVPRO First Responder Bowl (Dec. 26) ... was on the receiving end of seven passes for 79 yards and a touchdown at No. 15 BYU (Oct. 10) ... had a 6-yard TD reception as part of a three-catch day in the 23-20 road triumph over Southern Miss (Nov. 21) ... totaled 49 yards on three receptions in the 49-17 win over North Texas (Nov. 28).

Freshman (2019)

Emerged as one of UTSA's leading receivers during his true freshman campaign ... hauled in 38 passes for 491 yards and three touchdowns ... shared the team lead in receptions and was second (by one yard) in yards ... averaged 54.6 receiving yards per game, which ranks second on the program's single-season list ... appeared in nine games with starts in the final four contests ... had 435 yards over the final five games ... after catching just five passes for 30 yards through the first six games, had 33 catches for 461 yards and all three scores in the last half of the season ... tallied 134 yards on six receptions, including a season-long 65-yard catch-and-run, in the victory at Old Dominion (Nov. 9) ... that total is a UTSA freshman record and ranks No. 3 on the school's single-game receiving yardage list ... hauled in seven passes for 97 yards with a long of 35 against Southern Miss (Nov. 16) ... totaled 98 yards on eight receptions, including a long of 40 and a 16-yard TD catch, versus Florida Atlantic (Nov. 23) ... had five catches for 60 yards at Louisiana Tech (Nov. 30) ... caught four passes, including a pair of 8-yard touchdowns, in the win over Rice (Oct. 19).

Prior to UTSA

First-team All-District 7-6A wide receiver for head coach Carlos Lynn at Cedar Hill High School near Dallas ... caught 23 passes for 687 yards and nine touchdowns in 2018 ... averaged 29.9 yards per catch ... helped the Longhorns to a 9-2 record and the first round of the state playoffs as a senior ... hauled in three passes — all for TDs — for 158 yards (52.7 ypc) in a 42-17 win over Lake Ridge ... had three receptions for 92 yards and a pair of scores in a 57-7 victory against Tyler John Tyler ... was on the receiving end of two TD passes that totaled 85 yards in a 78-28 triumph over Waxahachie ... had eight catches for 121 yards as a junior ... also a member of the basketball and track & field teams.

Personal

Born October 15, 2000 \dots son of Rod Franklin and Endra Butler \dots has one brother, Zhandon \dots pre-business major.



Jalyn Galmore • #70
Offensive Line • 6-5 • 295 • Sr.-2L
Batesville, Miss.
(South Panola HS/Itawamba [Miss.] CC)

Redshirt Senior (2020)

Appeared in two games in his return from an injury suffered during the 2018 season ... saw action in the 52-21 rout of UTEP (Nov. 14), helping UTSA pile up 600 yards of offense ... played in the 49-17 win over North Texas (Nov. 28), helping the offense break single-game records for total (624) and rushing (443) yards ... did not allow a sack, pressure or hit on the quarterback, according to Pro Football Focus.

Senior (2019)

Redshirted.

Junior (2018)

Started the first five games of the season at left tackle before suffering a season-ending injury in a win over UTEP.

Prior to UTSA

Appeared in a total of 15 games over a two-year span for Itawamba CC ... earned second-team MACJC All-State accolades as a sophomore ... as a prep senior, helped lead South Panola HS to an 11-1 mark and a Region 1-6A championship ... also aided the Tigers to the 2014 Mississippi Class 6A State Championship.

Personal

Born Jan. 2, 1997 ... son of Martha Galmore ... earned his bachelor's degree in multidisciplinary studies in May 2020.



Peter Gray • #86
Tight End • 6-4 • 250 • Jr.-1L
Tupelo, Miss.
(Tupelo HS)

Redshirt Sophomore (2020)

Played in eight games on the defensive line ... earned the starting nod in the season opener and registered a half-tackle for loss in the 51-48 double-overtime victory over Texas State (Sept. 12) ... posted one solo tackle and blocked an extra-point attempt in the 37-35 win against Middle Tennessee (Sept. 25) ... recorded a stop in the 49-17 rout of Nort Texas (Nov. 28) ... Conference USA Commissioner's Honor Roll member.

Redshirt Freshman (2019)

Did not appear in any games ... C-USA Commissioner's Honor Roll member.

Freshman (2018)

Played in three games off the bench, recording three tackles ...posted a pair of stops against FIU (Nov. 10) ... had a solo tackle at UAB (Nov. 3) ... redshirted season ... C-USA Commissioner's Honor Roll member.

Prior to UTSA

Competed in the Mississippi-Alabama All-Star game ... helped lead the Tupelo High School to an 11-1 record in 2017 ... earned first-team Class 6A All-State honors at defensive end as a senior ... also captured All-Region 1-6A laurels ... tallied 56 tackles, including 39 solo stops and one sack, and four interceptions in his final prep season ... a first-team all-state honoree at outside linebacker as a junior ... posted 87 stops, five sacks and three picks in 2016 ... collected second-team All-District 24-6A honors at defensive end as a sophomore at Friendswood (Texas) HS.

Personal

Born Sept. 29, 1999 ... son of Mickey and Lisa Gray ... engineering major.



Dywan Griffin • #14
Cornerback • 5-11 • 180 • Jr.-2L
New Orleans, La.
(Landry-Walker HS)

Sophomore (2020)

Made the move to cornerback ... saw action in the 52-21 rout of UTEP (Nov. 14).

Freshman (2019)

Played in 11 games at wide receiver in his true freshman campaign ... had seven receptions for 26 yards and two rushes for nine yards ... drew a start against Texas A&M (Nov. 2) and caught a 10-yard pass on the first play from scrimmage of that contest ... logged his first career catch for three yards at Baylor (Sept. 7) ... had a 2-yard reception in the 26-16 victory at UTEP (Oct. 5) ... was on the receiving end of a pass in the win over Rice (Oct. 19) ... caught a 6-yard pass at North Texas (Sept. 21) ... had a season-long 7-yard scamper versus UAB (Oct. 12).

Prior to UTSA

Multi-sport athlete who was a standout wide receiver for head coach Emanuel Powell at Landry-Walker High School in 2018 ... earned first-team All-District 8-5A

honors ... caught 42 passes for 931 yards and 11 touchdowns as a senior in his first year playing the sport since the eighth grade ... also recorded a pair of interceptions, two punt returns for TDs and a kickoff return for a touchdown in 2018 ... helped lead Landry-Walker to the second round of the 2018 Class 5A playoffs ... had a 14-yard TD reception against Destrehan in the second round of the playoffs ... also a first-team All-Metro performer for the basketball team ... helped lead the Charging Bucs to the Class 5A state title game in hoops as a junior.

Personal

Born April 28, 2000 ... son of Dwayne Jones and Kimberly Griffin ... has four sisters, Dianjanae, Tyranika, Dajavana and Kimberly and two brothers, Dwayne and Dywante.



De'Marco Guidry • #41
Inside Linebacker • 6-0 • 220 • Sr.-2L
La Marque, Texas
(La Marque HS)

Redshirt Junior (2020)

Appeared in 10 games ... key part of inside linebacker rotation, as well as on special teams ... registered 27 tackles, including 12 solo stops, two tackles for loss and one sack, to go along with a forced fumble ... turned in a season-high five tackles and a half tackle for loss against FAU (Oct. 31) ... matched his season high wth five stops and forced a fumble that was recovered by Trevor Harmanson versus No. 16 Louisiana in the SERVPRO First Responder Bowl (Dec. 26) ... posted four tackles, including a half-tackle for loss, in the 51-48 double-overtime win at Texas State (Sept. 12) ... had three stops in wins over Louisiana Tech (Oct. 24) and North Texas (Nov. 28) ... recorded a sack for a loss of seven yards in the 37-35 victory against Middle Tennessee (Sept. 25).

Redshirt Sophomore (2019)

Played in three of the first four contests before suffering a season-ending injury ... recorded six tackles, three solo stops, one quarterback hurry and a fumble recovery ... posted three tackles at North Texas (Sept. 21) ... had a pair of solo stops in the season-opening win over UIW (Aug. 31) ... logged a tackle and recovered a fumble versus Army (Sept. 14).

Redshirt Freshman (2018)

Played in eight games off the bench in his debut campaign ... posted eight tackles and one tackle for a loss ... had two tackles versus UTEP (Sept. 29) after missing the first four games ... had a stop in the 20-3 win at Rice (Oct. 6) ... registered three stops versus Louisiana Tech (Oct. 13) ... notched his first career TFL at UAB (Nov. 3).

Freshman (2017)

Redshirted.

Prior to UTSA

Played both linebacker and running back at the prep level ... named to the Dave Campbell Texas Football Top 300 list as a senior ... earned second-team all-county honors from the Galveston Daily News and was a first-team All-District 13-3A Division I selection (both at running back) ... helped lead the team to its fifth consecutive District Championship ... an honorable mention all-state, second-team all-county and first-team all-district choice at linebacker as a junior after registering 88 tackles, 22 TFLs and 18 sacks ... also tabbed first-team all-district at running back that season ... coached by Mike Jackson.

Personal

Full name is De'Marco Anthony Guidry ... born Oct. 9, 1997 ... son of Mark Guidry ... history major.



Ronald Gurley • #29
Safety • 6-2 • 210 • Fr.-SQ
Killeen, Texas
(Harker Heights HS)

Freshman (2020)

Did not appear in any games.

Prior to UTSA

Standout defensive back at Harker Heights High School ... also starred in the sprints and jumps for the track & field team.



Trevor Harmanson • #15
Inside Linebacker • 6-3 • 225 • Sr.-2L
Dickinson, Texas
(Dickinson HS/Blinn CC)

Junior (2020)

Honorable mention All-Conference USA at linebacker ... named to the Dave Campbell's Texas Football All-Texas College First Team ... started all 12 contests at inside linebacker ... ranked second on the team with 73 total tackles ... posted nine tackles for loss, including one sack, to go along with a team-high seven guarterback hurries, three pass breakups, one interception, one forced fumble and a fumble recovery ... turned in a season-high nine tackles, two QB pressures, one forced fumble and a PBU in the 49-17 rout of North Texas (Nov. 28) and was named C-USA Defensive Player of the Week for his performance ... had eight stops, 1.5 TFL and a QB hurry in the 37-35 victory against Middle Tennessee (Sept. 25) ... logged eight tackles, a half sack and a pressure in the 27-26 triumph over Louisiana Tech (Oct. 24) . also posted eight tackles, including a key stop on a fake field-goal try, and a PBU in the 23-20 road win over Southern Miss (Nov. 21) ... tallied seven stops, 1.5 TFL and a pair of hurries in the 24-10 win against SFA (Sept. 19) ... also made seven stops, including a pair behind the line, at FAU (Oct. 31) ... turned in five tackles, broke up a pass and recovered a fumble versus No. 16 Louisiana in the SERVPRO First Responder Bowl (Dec. 26) ... recorded four tackles and picked off a pass at UAB (Oct. 3) ... posted five tackles against Texas State (Sept. 12), No. 15 BYU (Oct. 10) and Army (Oct. 17).

Sophomore (2019)

Played in all 12 games and started the final eight contests at linebacker ... ranked third on the team with 48 total tackles and 34 solo stops ... registered 8.5 tackles for loss, broke up one pass and recovered one fumble ... recorded all but four of his tackles in the last eight games ... posted a season-high 10 tackles (nine solo) against Southern Miss (Nov. 16) ... made four tackles and recovered a fumble in the 31-27 win over Rice (Oct. 19) ... logged seven stops in the 26-16 win at UTEP (Oct. 5) ... had eight tackles (six solo) versus UAB (Oct. 12) ... tallied seven tackles against Florida Atlantic (Nov. 23).

Prior to UTSA

Second-team All-Southwest Junior College Football Conference selection at linebacker for head coach Ryan Mahon at Blinn College as a redshirt freshman ... recorded 39 tackles (22 solos), four tackles for loss, two sacks, one interception and a fumble recovery in 2018 ... posted eight tackles, including a sack for an 11-yard loss, and recovered a fumble in a 38-31 victory over Tyler JC ... had a 57-yard interception return in a 58-35 win against New Mexico Military Institute ... redshirted as a true freshman in 2017 ... two-time first-team all-district performer for head coach John Snelson at Dickinson High School ... earned all-county honors as a senior ... helped lead the Gators to the fourth round of playoffs in 2014 and 2015 and the second round in 2016 ... also a member of the basketball and track & field squads.

Persona

Born Feb. 1, 1999, in Galveston, Texas ... son of Amanda Smith and Clifton Harmanson ... has one sibling, Chance ... communication major.



Frank Harris • #0

Quarterback • 6-0 • 200 • Sr.-2L

Schertz, Texas
(Clemens HS)

Redshirt Junior (2020)

Honorable mention All-Conference USA at quarterback ... one of 35 FBS signal-callers named to the Davey O'Brien QB Class of 2020 ... completed 159 of 250 passes for 1,630 yards and 12 touchdowns ... broke the program's single-record by completing 63.6% of his passes ... registered a 129.41 passing efficiency rating and only threw six interceptions ... rushed for 528 yards and nine TDs on 95 attempts ... opened the season with a four-touchdown afternoon, throwing for 169 yards and a score on 23-of-31 passing (74.2%) and running for 51 yards and three TDs in the 51-48 double-overtime victory at Texas State (Sept. 12) ... named C-USA Offensive Player of the Week after throwing for 269 yards and a touchdown on 23-of-36 passing and rushing for 104 yards and a pair of scores on 17 carries in the 24-10 victory against SFA (Sept. 19) ... completed 22 of 26 passes (84.6%) for a season-best 312 yards and three TDs and ran for 43 yards and a pair of scores in the 52-21 rout of UTEP (Nov. 14) ... connected on 19 of 24 passing attempts (79.2%) for 144 yards and two touchdowns and dashed for 113 yards and a TD on just six rushes, including a seasonlong 71-yard scamper, in the 49-17 triumph over North Texas (Nov. 28) ... threw for 208 yards and two touchdowns and rushed for 91 yards and a score versus No. 16 Louisiana in the SERVPRO First Responder Bowl (Dec. 26).

Redshirt Sophomore (2019)

Started the first four games before suffering a season-ending injury ... earned the starting quarterback job late in fall camp ... completed 66 of 91 passes for 486 yards and three touchdowns ... logged a QB efficiency rating of 123.87 ... rushed for 126 yards on 39 carries ... made a splash in his collegiate debut by throwing for 206 yards and a trio of TDs and rushing for 123 yards in the 35-7 victory over UIW (Aug. 31) ... completed his first 13 passes — a school record — and finished 28 of 36 through the air ... also surpassed the UTSA standard for rushing yards in a game by a QB in the season opener ... completed 15 of 24 passes for 93 yards in his second start at Baylor (Sept. 7) ... threw for 187 yards on 23-of-31 passing versus Army (Sept. 14) ... left the game after an injury on the second play of his fourth contest at North Texas (Sept. 21) ... was ranked in the top 15 in FBS in completion percentage (.725) when his season ended.

Redshirt Freshman (2018)

Sat out the season while recovering from injury.

Freshman (2017)

Redshirted.

Prior to UTSA

Four-year starter who was tabbed first-team All-District 27-6A as a senior ... connected on 68-of-118 passes (57.6 percent) for 946 yards and 14 touchdowns in eight games of action that season ... also averaged 12.1 yards per carry on his way to 892 rushing yards and another 12 scores on just 74 attempts ... earned all-state accolades and was the San Antonio Express-News All-Area Offensive Player of the Year as a junior ... also named the District 25-6A Offensive Player of the Year that season after completing 58.6 percent of his passes for 2,033 yards and 17 TDs ... averaged 11.1 yards per rush en route to 2,741 yards and 38 more scores on 248 totes ... led the team to 11 wins and the UIL Class 6A Division II quarterfinals, which was its deepest postseason run since 2006 ... had four game-winning scoring plays that came in the last four minutes of a game or overtime ... threw for 989 yards and 10 TDs and rushed for another 568 yards and 10 scores on 133 carries in 10 starts as a sophomore ... coached by Jared Johnston ... also played basketball and helped the squad make the state playoffs.

Personal

Born March 27, 1999, in San Antonio ... son of Darrell and Tulita Harris ... earned his bachelor's degree in sociology in May 2021.



Makai Hart • #77
Offensive Line • 6-4 • 300 • Sr.-1L
Clinton, Iowa
(Clinton HS/Trinity Valley [Texas] CC)

Junior (2020)

Second-team All-Conference USA selection on the offensive line ... played in nine games and made starts in the final eight contests ... played right tackle in all but two games when he moved to left tackle against Army (Oct. 17) and Louisiana Tech (Oct. 24) ... did not allow a hit on the quarterback and surrendered just two sacks in 312 pass-blocking snaps, according to Pro Football Focus ... helped the offense break UTSA single-season records for rushing yards (2,585), rushing yards per game (215.4), yards per rush (5.21) and rushing touchdowns (24) ... helped pave the way for All-American running back Sincere McCormick, who rushed for a school-record 1,467 yards and 11 touchdowns ... started in the record-setting regular season finale that saw the offense pile up a program-record 624 yards of offense, including a school-record 443 on the ground, in a 49-17 rout of North Texas (Nov. 28) ... drew the starting nod in the 52-21 victory over UTEP (Nov. 14) that saw the Roadrunners tally 600 yards of offense ... C-USA Commissioner's Honor Roll member.

Prior to UTSA

Second-team NJCAA All-American on the offensive line for head coach Sherard Poteete at Trinity Valley Community College in Athens, Texas ... first-team All-Southwest Junior College Conference selection as a sophomore ... helped the Cardinals to a 7-4 record, an appearance in the Midwest Classic Bowl and a No. 16 final national ranking in 2019 ... key member of offensive line that helped Trinity Valley average 452.8 yards and 33.6 points per game ... spent his true and redshirt freshman seasons at Ellsworth Community College in Iowa Falls, Iowa ... played football, baseball and basketball at Clinton High School in Clinton, Iowa ... won his high school's Bernie Saggau Award in 2017.

Personal

Born Jan. 4, 1999 ... multidisciplinary studies major.



Nate Hawkins • #37
Inside Linebacker • 6-0 • 220 • Fr.-SQ
Katy, Texas
(Seven Lakes HS)

Freshman (2020)

Did not see any game action.

Prior to UTSA

Three-year letterman for head coach Jimmy Harmon at Seven Lakes High School ... received the team's Defensive MVP award in each his final two seasons ... three-time academic all-district selection ... helped lead the Spartans to the playoffs as a junior.

Personal

Born Jan. 23, 2002, in Norfolk, Va. ... son of Roy and Denita Hawkins ... has two brothers, Daniel and Gabriel ... plans to major in finance.



Jaylon Haynes • #1
Defensive Line • 6-2 • 300 • Sr.-4L
Wharton, Texas
(Wharton HS)

Senior (2020

Honorable mention All-Conference USA on the defensive line ... appeared in nine games and made eight starts ... recorded 20 tackles, six tackles for loss, four sacks and three quarterback hurries ... posted a season-high six tackles, including three behind the line of scrimmage with a pair of sacks, in the 24-10 victory against SFA (Sept. 19) ... had two TFL with a sack as part of a four-tackle performance in the 51-48 double-overtime win at Texas State (Sept. 12) ... registered three tackles, including a sack for a 6-yard loss, and a QB hurry in the 49-17 rout of North Texas (Nov. 28) ... also logged three stops versus Army (Oct. 17).

Junior (2019)

Honorable mention all-conference performer ... started 11 games and appeared in all 12 contests ... led all defensive linemen with 40 total tackles and 25 solo stops ... paced the team with 12.5 tackles for loss and six quarterback hurries ... also registered two sacks, a pair of pass breakups, one forced fumble and a fumble recovery ... posted 10 of his tackles for loss over a five-game stretch ... recorded a season-high three tackles behind the line of scrimmage as part of five total stops in the win over Rice (Oct. 19) ... matched that season best with a trio of tackles for loss against Southern Miss (Nov. 16) ... had 2.5 TFL, including a sack, in the victory at Old Dominion (Nov. 9) ... had four stops, including one for a loss of six yards, versus Florida Atlantic (Nov. 23) ... registered five tackles, including 0.5 TFL, at Texas A&M (Nov. 2) ... turned in a season-best seven tackles against Army (Sept. 14) ... opened the campaign with three stops, including a sack, in the 35-7 victory over UIW (Aug. 31) ... had two tackles, including one behind the line, at North Texas (Sept 21) ... assisted on a pair of stops, including one for a loss, against UAB (Oct. 12).

Sophomore (2018)

Played in all 12 games with one start on the defensive line ... finished with 18 tackles, two tackles for loss and one sack ... had three stops in the season opener at Arizona State (Sept. 1) ... notched two tackles, including a sack, versus Baylor (Sept. 8) ... posted a pair of tackles, including a TFL, and a QB hurry at Kansas State (Sept. 15) ... registered three tackles in the 30-21 triumph over UTEP (Sept. 29) ... posted two stops in the 20-3 win at Rice (Oct. 6) ... finished with three tackles at UAB (Nov. 3) ... turned in two tackles at Marshall (Nov. 17).

Freshman (2017)

Earned Conference USA All-Freshman Team honors ... appeared in four contests for a defense that led Conference USA in seven statistical categories and ranked in the top five nationally in five ... registered a tackle for loss in the 51-17 triumph over Southern (Sept. 16) ... had one stop in the 44-14 victory at Texas State (Sept. 23) ... posted one tackle in the 31-14 win at UTEP (Oct. 28) ... had a tackle in the 9-7 victory against Marshall (Nov. 18).

Prior to UTSA

Tabbed the District 15-4A Division II Defensive Player of the Year as a senior ... earned honorable mention all-state laurels and was named the District 12-4A Division II Defensive Player of the Year following a junior campaign that saw him record 65 tackles, including eight sacks ... also picked up first-team all-district accolades at offensive tackle that season ... garnered second-team all-district honors as a sophomore after helping lead the club to 10 wins ... coached by Tim Finn.

Personal

Full name is Jaylon Vershaad Haynes ... born Aug. 3, 1999 ... son of Sharolyn Haynes ... multidisciplinary studies major.



Terrell Haynes • #58
Offensive Line • 6-3 • 340 • Jr.-2L
Arlington, Texas
(Seguin HS)

Redshirt Sophomore (2020)

Appeared in 11 games ... emerged as the starter at left guard in the final six games of the season ... did not allow a hit on the quarterback and surrendered just a pair of sacks in 228 pass-blocking snaps, according to Pro Football Focus ... helped the offense break UTSA single-season records for rushing yards (2,585), rushing yards per game (215.4), yards per rush (5.21) and rushing touchdowns (24) ... helped pave the way for All-American running back Sincere McCormick, who rushed for a school-record 1,467 yards and 11 touchdowns ... started in the record-setting regular season finale that saw the offense pile up a program-record 624 yards of offense, including a school-record 443 on the ground, in a 49-17 rout of North Texas (Nov. 28) ... started at center in the 52-21 victory over UTEP (Nov. 14) that saw the Roadrunners tally 600 yards of offense.

Redshirt Freshman (2019)

Played in all 12 contests, primarily on special teams ... key member of UTSA's punt coverage unit that averaged 40.8 yards per punt and posted a net punt average of 38.4 yards ... recorded a solo tackle versus UAB (Oct. 12) ... also saw action as a backup offensive lineman.

Freshman (2018)

Redshirted season.

Prior to UTSA

Collected second-team All-District 9-5A honors as a senior at Seguin HS in Arlington ... second-team all-district selection as a junior ... helped lead the Cougars to seven wins and the bi-district round of the playoffs in 2016.

Personal

Born April 15, 2000 ... son of Robert and Lanessa Haynes ... kinesiology major.



DeQuarius Henry • #45
Outside Linebacker • 6-3 • 240 • Sr.-4L
Houston, Texas
(Sharpstown HS)

Redshirt Senior (2020)

Appeared in all 12 contests at outside linebacker ... posted 22 tackles, two tackles for loss, one sack, one quarterback hurry and a forced fumble ... earned the start in the season opener and registered four tackles in the 51-48 double-overtime victory at Texas State (Sept. 12) ... also posted four tackles in the 49-17 rout of North Texas (Nov. 28) ... had three stops in the 37-35 win over Middle Tennessee (Sept. 25) ... also made three tackles at UAB (Oct. 3) ... turned in a pair of stops versus No. 16 Louisiana in the SERVPRO First Responder Bowl (Dec. 26) ... logged a sack for a 6-yard loss and forced a fumble in the 52-21 triumph over UTEP (Nov. 14).

Redshirt Junior (2019)

Played in all 12 games at defensive end ... registered 29 total tackles, 21 solo stops, nine tackles for loss, a team-high five sacks, three quarterback hurries and one forced fumble ... posted a season-high six tackles, including five solo tackles, in the 31-27 win over Rice (Oct. 19) ... had 3.5 tackles for a total loss of 24 yards, including 1.5 sacks for 17 yards on Rice's final two plays from scrimmage to help seal the victory ... came up with a pair of stops behind the line of scrimmage, including a sack for eight yards, in the win at UTEP (Oct. 5) ... also had two TFL and a sack as part of four total tackles at Louisiana Tech (Nov. 30) ... posted four total tackles against UAB (Oct. 12) ... had three solo stops at Texas A&M (Nov 2) ... recorded a pair of tackles, including a half-sack, against Southern Miss (Nov. 16) ... opened the season with a sack in the 35-7 win over UIW (Aug. 31).

Redshirt Sophomore (2018)

Played in all 12 games at defensive end ... finished with 24 tackles, five tackles for loss and four sacks ... registered six tackles, two tackles for loss, one sack and a forced fumble in the 30-21 triumph over UTEP (Sept. 29) ... had two quarterback hurries, a pair of forced fumbles and one fumble recovery ... tallied three tackles and recovered a fumble in the 20-3 victory at Rice (Oct. 6) ... notched his first sack of the year in the 25-21 win over Texas State (Sept. 22) ... turned in three tackles, one sack and forced a fumble versus Louisiana Tech (Oct. 13) ... recorded three tackles, one sack and a QB hurry versus FIU (Nov. 10).

Redshirt Freshman (2017)

Played in three games and registered two tackles ... had one stop in the season-opening 17-10 victory at Baylor (Sept. 9) ... posted a half-tackle for loss in the 44-14 rout of Texas State (Sept. 23) ... also appeared in the 51-17 triumph over Southern (Sept. 16).

Freshman (2016)

Redshirted.

Prior to UTSA

Former basketball standout made a successful transition to the gridiron his final two prep seasons ... earned first-team All-District 20-5A accolades as a senior ... a second-team All-District 21-4A selection as a junior ... coached by Charles Perridon.

Personal

Born May 13, 1997 ... son of Lena James ... earned his bachelor's degree in communication in December 2019.



Clarence Hicks • #9
Outside Linebacker • 6-2 • 225 • Sr.-2L
Pensacola, Fla.
(Pine Forest HS/Hutchinson [Kan.] CC)

Senior (2020)

Appeared in all 12 contests and made eight starts at outside linebacker ... posted 46 tackles, including 25 solo stops and 4.5 tackles for loss ... registered a team-high seven quarterback hurries to go along with two pass breakups, one interception and a forced fumble ... opened the season with four tackles, 1.5 TFL and a PBU in the 51-48 double-overtime victory at Texas State (Sept. 12) ... had five stops and forced a fumble in the 24-10 win against SFA (Sept. 19) ... recorded a season-high six tackles and a QB hurry in the 37-35 triumph over Middle Tennessee (Sept. 25) ... matched his season high with six stops, including a TFL, versus No. 16 Louisiana in the SERVPRO First Responder Bowl (Dec. 26) ... logged five stops at FAU (Oct. 31) ... posted four tackles and picked off a pass in the 49-17 rout of North Texas (Nov. 28) ... also made four stops against Army (Oct. 17) and Louisiana Tech (Oct. 24).

Junior (2019)

Played in all 12 games ... registered 25 total tackles, including 19 solo stops, and ranked second on the team with 10 tackles for loss ... also posted a pair of sacks, three quarterback hurries , one forced fumble and a pass breakup ... had eight tackles behind the line of scrimmage during the final five contests ... recorded five tackles and a stripsack with less than two minutes to play to help seal the 24-23 win at Old Dominion (Nov. 9) ... tallied a season-high six tackles, including a sack for three yards, in the season finale at Louisiana Tech (Nov. 30) ... had three stops in the backfield versus Southern Miss (Nov. 16) ... posted three tackles, including one for a loss, at Texas A&M (Nov. 2) made a pair of stops, including one TFL, at North Texas (Sept. 21) ... had a tackle behind the line in the 26-16 win at UTEP (Oct. 5).

Prior to UTSA

Transfer from Hutchinson [Kan.] Community College ... earned second-team all-conference honors as a sophomore after posting 36 tackles, 21.5 tackles for loss and 12 sacks ... registered 42 total tackles, 28 solo stops, 23 tackles for loss, 14 sacks, two forced fumbles and a pair of pass breakups during his two-year JUCO career ... recorded 47 tackles, nine tackles for loss and three sacks and a returned a fumble 23 yards for a touchdown as a senior at Pine Forest High School in Pensacola, Fla.

Personal

Born Dec. 7, 1998 \dots son of Clarence and Mary Hicks \dots has two sisters and two brothers \dots multidisciplinary studies major.



Allen Horace II • #16
Tight End • 6-4 • 250 • So.-1L
Crockett, Texas
(Crockett HS)

Freshman (2020)

Appeared in seven games in his true freshman season ... key special teams contributor.

Prior to UTSA

Two-time all-state and three-time all-district performer for head coach Jimmy Thompson at Crockett High School ... Dave Campbell's Texas Football Top 300 selection ... lined up at tight end, defensive end, h-back, outside linebacker and wide receiver during his high school career ... had 85 receptions for 1,500 yards and 20 touchdowns in three seasons as a starter ... had 35 receptions for 552 yards and seven touchdowns as a senior ... helped lead the Bulldogs to a 9-3 record and the area round of the playoffs in 2019 ... had 468 yards and nine TDs receiving as a junior ... also a four-year starter in basketball ... two-time all-state and three-time all-region performer on the hardwood ... scored more than 1,000 points, grabbed 750-plus rebounds and blocked over 350 shots during his career ... averaged 11.2 points, 9.7 rebounds and 2.0 blocks per game en route to District MVP honors in 2019-20 ... averaged 16.0 points, 12.5 rebounds and 2.4 blocks per game as a junior ... also a member of the track & field program where he was a regional qualifier in three different events and helped the Bulldogs win district, area and regional championships.

Personal

Born Aug. 16, 2001, in Crockett, Texas ... son of Allen Horace Sr. and Janetta Almond ... has four brothers and six sisters ... kinesiology major.



Sheldon Jones • #13
Wide Receiver • 5-9 • 160 • Sr.-3L
New Orleans, La.
(Warren Easton HS)

Junior (2020)

Played in all 12 contests and made six starts ... caught 11 passes for 134 yards ... averaged 12.2 yards per reception ... had four catches for 54 yards, including a season-long 27-yard reception, in the 24-10 victory against SFA (Sept. 19) ... was on the receiving end of a pair of passes in the 51-48 double-overtime win at Texas State (Sept. 12) ... hauled in a 16-yard pass in the 37-35 triumph over Middle Tennessee (Sept. 25) ... also had a 16-yard catch at UAB (Oct. 3) ... also served as UTSA's primary punt returner ... had 21 punt returns for 66 yards ... had a season-long 14-yard return at FAU (Oct. 31) ... logged 10-yard returns in back-to-back games against UTEP (Nov. 14) and Southern Miss (Nov. 21).

Sophomore (2019)

Appeared in all 12 games and drew 10 starts ... caught 31 passes for 259 yards ... turned in his first career 100-yard receiving game with 115 yards on eight receptions at Louisiana Tech (Nov. 30) ... was on the receiving end of six passes for 41 yards at North Texas (Sept. 21) ... hauled in three passes for 13 yards against Army (Sept. 14) ... had a pair of catches for 31 yards versus Southern Miss (Nov. 16) ... caught two balls for 15 yards in the 31-27 win over Rice (Oct. 19) ... also had two receptions against UIW (Aug. 31), Baylor (Sept. 7) and Florida Atlantic (Nov. 23).

Freshman (2018)

Played in 10 games and made a pair of starts ... caught 10 passes for 74 yards ... had a catch for eight yards at Arizona State (Sept. 1) ... had an eight-yard grab in the 30-21 win over UTEP (Sept. 29) ... totaled three catches for 18 yards at Marshall (Nov. 17) ... had a season-high three catches for 30 yards, including a season-long 18-yard grab ... returned five punts and a kickoff.

Prior to UTSA

Named to the Louisiana Nifty 50 and The Times-Picayune All-Metro team following his senior season at Warren Easton HS ... tallied 55 receptions for 840 yards and eight touchdowns in his final prep campaign ... helped team to the Class 4A semifinals as a junior ... caught 74 passes for 1,379 yards and 10 touchdowns in 2016.

Personal

Born April 29, 2000 ... son of Lawrence and Shantrelle Jones ... nickname is "Sticks" ... kinesiology major.



Jaden Jones • #50

Defensive Line • 6-2 • 300 • Fr.-SQ

San Antonio, Texas
(East Central HS)

Freshman (2020)

Did not see any game action.

Prior to UTSA

Standout defensive lineman at East Central High School in San Antonio ... recorded 44 tackles as a senior in 2019 ... garnered first-team all-district accolades following his final campaign ... also competed in the throws for the track & field team.

Personal

Born Feb. 22, 2002 ... psychology major.



Jamal Ligon • #8
Inside Linebacker • 6-2 • 220 • So.-1L
Tyler, Texas
(Lee HS)

Freshman (2020)

Conference USA All-Freshman Team selection ... played in 11 games and made nine starts at inside linebacker ... registered 72 tackles, 7.5 tackles for loss, four sacks, four quarterback hurries, two forced fumbles, a pair of fumble recoveries and a pass breakup during his true freshman campaign ... named Athlon Sports Defensive Freshman of the Week and C-USA Defensive Player of the Week after recording a UTSA-record 19 tackles, 1.5 sacks and a pair of hurries in the 37-35 victory over Middle Tennessee ... posted nine stops, including a sack for a 12-yard loss, and forced a fumble in the 23-20 road win over Southern Miss (Nov. 21) ... also had nine tackles against Army (Oct. 17) ... turned in seven tackles, including 1.5 TFL, and deflected a pass in the 27-26 victory against Louisiana Tech (Oct. 24) ... had seven stops and a QB hurry in the 52-21 rout of UTEP (Nov. 14) ... recovered a fumble in the 24-10 win over SFA (Sept. 19) ... posted five tackles and forced and recovered a fumble at UAB (Oct. 3).

Prior to UTSA

All-state performer for head coach Kurt Traylor at Tyler Lee High School ... Dave Campbell's Texas Football Top 300 selection ... second-team All-Class 6A and first-team All-East Texas selection on the defensive line as a senior ... 2019 District 11-6A Utility Player of the Year after seeing action at defensive end, tight end and fullback ... registered 78 tackles, 16 tackles for loss, 11 sacks, two forced fumbles and a pass breakup to help the Red Raiders make the playoffs ... also rushed six times for 31 yards and a touchdown and caught four passes for 69 yards and a pair of touchdowns ... 2018 District 11-6A Utility Player of the Year ... posted 70 tackles and six sacks as a junior ... garnered first-team All-East Texas and all-district honors at fullback and second-team All-East Texas accolades at defensive end ... first-team all-district fullback and second-team all-district outside linebacker as a sophomore ... honorable mention academic all-state honoree.

Personal

Born March 4, 2002, in Lufkin, Texas ... son of Dewayne Ligon and Erika McWilliams ... has two brothers, Dakota and Dalvin ... kinesiology major.



Jaylon Lott • #39
Running Back • 6-0 • 215 • So.-1L
Carrollton, Texas
(Hebron HS)

Freshman (2020)

Played in 10 contests, primarily on special teams, in his true freshman campaign.

Prior to UTSA

Two-time first-team All-District 6-6A performer at running back for head coach Brian Brazil at Hebron High School ... Dave Campbell's Texas Football Top 300 selection ... posted 2,027 rushing yards and 22 touchdowns during his prep career ... rushed for 626 yards and 10 touchdowns and averaged 5.6 yards per carry despite being limited by injury for more than half of his final prep campaign ... rushed 17 times for 125 yards and a score in a 31-11 win over Flower Mound ... gained 120 yards and scored three TDs in a victory over Irving ... had 922 yards and six touchdowns on the ground as a junior en route to first-team all-district accolades ... 2017 District 5-6A Newcomer of the Year after rushing for 479 yards and six scores as a sophomore ... also a track & field standout who anchored the Hawks' 4x100-meter relay team to a district title and Region I-6A appearance in 2019.

Personal

Born Nov. 21, 2001, in Plano, Texas ... son of Marcus Lott and Tarryance Blanchard ... has one brother, Lyndarean, and a sister, Kierston ... pre-business major with an emphasis in finance.



Tyler Mahnke • #38
Inside Linebacker • 6-3 • 235 • Sr.-3L
San Jose, Calif.
(Round Rock [Texas] HS)

Redshirt Junior (2020)

Played in 10 games and earned three starts at inside linebacker ... registered 34 tackles, including 19 solo stops and two tackles for loss ... also broke up a pair of passes and forced a fumble ... started the season opener and recorded seven tackles, including a half-tackle for loss ... turned in a season-high eight tackles in a start versus No. 16 Louisiana in the SERVPRO First Responder Bowl (Dec. 26) ... had five tackles and a TFL in the 49-17 rout of North Texas (Nov. 28) ... posted four stops and a PBU at FAU (Oct. 31).

Redshirt Sophomore (2019)

Appeared in all 12 contests, primarily on special teams ... recorded five total tackles ... made a pair of of his tackles while on the punt coverage unit ... registered a season-high three stops at Baylor (Sept. 7) ... had a solo stop in the season-opening victory over UIW (Aug. 31) ... was in on a tackle in the season finale at Louisiana Tech (Nov. 30).

Redshirt Freshman (2018)

Played in all 12 games ... had six total tackles, including two in punt coverage ... notched his first career tackle at Kansas State (Sept. 15) ... recorded a pair of stops in the 30-21 win over UTEP (Sept. 29) ... also had two tackles against FIU (Nov. 10).

Freshman (2017)

Redshirted ... walk-on who joined the program in August 2017 ... Conference USA Commissioner's Honor Roll member.

Prior to UTSA

Two-year letterwinner at Round Rock High School ... totaled 49 catches for 979 yards and 12 touchdowns as a senior en route to unanimous first team All-District 13-6A honors ... had 26 receptions for 179 yards and two scores as a junior ... helped lead the Dragons to the 2017 area championship and the fourth round of the 6A state playoffs.

Personal

Born Aug. 23, 1999 in San Jose, Calif. ... son of Laurie and Andrew Mahnke ... has a sister, Kira ... father played football at Chico State ... marketing major.



Ahofitu Maka • #55
Offensive Line • 6-3 • 335 • Sr.-2L
Honolulu, Hawai'i
(Punahou HS/Independence [Kan.] CC)

Junior (2020)

Second-team All-Conference USA selection ... member of the Rimington Trophy watch list ... first-team CoSIDA Academic All-District pick ... made 11 starts on the offensive line, 10 at center and one at right guard ... allowed just one sack and three hits on the quarterback in 430 pass-blocking snaps, according to Pro Football Focus ... helped the offense break UTSA single-season records for rushing yards (2,585), rushing yards per game (215.4), yards per rush (5.21) and rushing touchdowns (24) ... helped pave the way for All-American running back Sincere McCormick, who rushed for a school-record 1,467 yards and 11 touchdowns ... started at center in the record-setting regular season finale that saw the offense pile up a program-record 624 yards of offense, including a school-record 443 on the ground, in a 49-17 rout of North Texas (Nov. 28) ... helped the offense pile up 330 rushing yards in the 51-48 double-overtime win at Texas State (Sept. 12) ... C-USA Commissioner's Honor Roll member.

Sophomore (2019)

Drew the starting assignment at center in all 12 games in his debut season for UTSA ... key part of an offensive line that helped the Roadrunners tally 4,139 yards of offense, including a ground attack that posted 1,950 yards and a passing offense that produced 2,189 ... made his debut in the 35-7 season-opening victory over UIW (Aug. 31) and helped the Roadrunners churn out 284 rushing yards, the eighth-best total in school history ... helped UTSA register 320 yards on the ground — No. 3 on the program's single-game chart — behind two 100-yard rushers in the 26-16 road win at UTEP (Oct. 5) ... helped pave the way for Freshman All-America running back Sincere McCormick, who rushed for 983 yards and eight touchdowns and broke

the program's single-season all-purpose yardage mark with 1,177 yards ... C-USA Commissioner's Academic Medal recipient and Commissioner's Honor Roll member.

Prior to UTSA

Offensive guard for head coach Jason Brown at Independence Community College in 2018 ... appeared in seven contests for the Pirates as a freshman ... helped pave the way for an offense that piled up 3,200 yards (1,477 rushing/1,723 passing) ... standout offensive lineman for head coach Charles Ane at Punahou High School in Honolulu ... earned honorable mention all-state accolades as a senior ... enrolled at UTSA in January 2019.

Personal

Born Dec. 28, 1999, son of Falanisi and Kuenilingi Maka ... has three sisters, Emalata, Pineti and Mapuana and one brother, Logini ... pre-business major.



Frankie Martinez • #68
Offensive Line • 6-3 • 295 • Fr.-SQ
San Antonio, Texas
(East Central HS)

Freshman (2020)

Did not appear in any games.

Prior to UTSA

Three-sport standout at East Central High School ... honorable mention all-district selection and team captain as a senior on the gridiron ... also was a member of the powerlifting team for three years and the track & field squad for two seasons.

Personal

Born Dec. 5, 2001, in San Antonio ... son of Oscar Martinez and Evelyn Gomez ... has two brothers and two sisters ... plans to major in kinesiology.



Brandon Matterson • #99
Defensive Line • 6-2 • 290 • Sr.-3L
San Antonio, Texas
(Brandeis HS)

Junior (2020)

Honorable mention All-Conference USA on the defensive line ... started all 10 games in which he was available ... registered 30 tackles, including 4.5 tackles for loss and a pair of sacks, and four quarterback hurries ... turned in a season-high five tackles, two TFL, one sack and a QB pressure at FAU (Oct. 31) ... logged three stops, one sack and a QB hurry in the 27-26 win over Louisiana Tech (Oct. 24) ... had four tackles, including one behind the line, at No. 15 BYU (Oct. 10) ... also posted four stops and a hurry in the 24-10 win over SFA (Sept. 19) ... made four tackles against Army (Oct. 17) and versus No. 16 Louisiana in the SERVPRO First Responder Bowl (Dec. 26) ... Conference USA Commissioner's Honor Roll member.

Sophomore (2019)

Saw action in nine contests ... registered 13 total tackles, nine solo stops, two tackles for loss, one forced fumble and a fumble recovery ... had a season-high three tackles at North Texas (Sept. 21) ... made a pair of solo stops, including one behind the line of scrimmage, against both Army (Sept. 14) and UAB (Oct. 12) ... had two solo tackles versus Southern Miss (Nov. 16) ... was in on a pair of stops in the 24-23 win at Old Dominion (Nov. 9) ... C-USA Commissioner's Honor Roll member.

Freshman (2018)

Played in 10 games ... had 10 tackles and 1.5 tackles for loss ... tallied three tackles at Marshall (Nov. 17) ... notched two tackles and a tackle for a loss versus Louisiana Tech (Oct. 13) ... had two tackles at Southern Miss (Oct. 20) ... registered a pair of tackles and a TFL versus FIU (Nov. 10) ... recorded a stop in his collegiate debut at Arizona State ... C-USA Commissioner's Honor Roll member.

Prior to UTSA

Played in the San Antonio Sports All-Star game in January at the Alamodome ... named to Dave Campbell's Texas Football Top 300 prior to his senior campaign ... tabbed first-team All-District 28-6A Zone A at defensive tackle in 2017 ... helped the Broncos to a 7-4 record and the first round of the playoffs in 2016 ... named first-team All-District 27-6A Zone B as a sophomore.

Personal

Born Nov. 29, 1999 ... son of Cedric and Kimberly Matterson ... cyber security major.



Corey Mayfield Jr. • #26 Cornerback • 5-11 • 190 • Sr.-3L Forney, Texas (North Forney HS)

Junior (2020)

Honorable mention All-Conference USA in the secondary ... started all 12 contests at cornerback ... registered 37 tackles, including 30 solo stops, three tackles for loss and a sack, to go along with two interceptions, a team-high six pass breakups, one forced fumble and a quarterback hurry ... posted a season-high six tackles, forced a key fumble inside the red zone and broke up a pass at No. 15 BYU (Oct. 10) ... had four stops, including one TFL, and an interception in the 51-48 double-overtime win at Texas State (Sept. 12) ... logged five tackles and a PBU in the 37-35 victory against Middle Tennessee (Sept. 25) ... picked off his second pass of the season and returned it six yards at UAB (Oct. 3) ... recorded four tackles, two PBUs and a hurry in the 27-26 win over Louisiana Tech (Oct. 24) ... also had four stops and a PBU at FAU (Oct. 31) ... had a sack for a 5-yard loss and a breakup versus Army (Oct. 17).

Sophomore (2019)

Logged action in 11 games and made eight starts at cornerback ... posted 19 total tackles, 13 solo stops, one tackle for loss and four pass breakups ... had four solo stops, including one behind the line of scrimmage, and a pair of PBUs at Baylor (Sept. 7) ... also recorded four tackles and broke up a pass versus UAB (Oct. 12) ... made three tackles and deflected a pass in the 26-16 win at UTEP (Oct. 5) ... made two solo stops in the 24-23 victory at Old Dominion (Nov. 9) ... also had a pair of tackles at Texas A&M (Nov. 2).

Freshman (2018)

Played in 10 of 12 games with two starts ... finished with 10 tackles and one pass breakup ... had three stops at Marshall (Nov. 17) ... registered a pair of tackles in the 25-21 win over Texas State (Sept. 22) ... notched two stops versus FIU (Nov. 10).

Prior to UTSA

Registered 23 tackles, one sack, three pass breakups and a forced fumble as a senior at North Forney HS ... two-way player also caught 35 passes for 701 yards and nine touchdowns in 2017 ... tallied more than 200 return yards ... helped lead the Falcons to a 10-3 record and the third round of the Class 5A playoffs ... posted 43 tackles and picked off three passes on defense and 1,147 receiving yards as a junior at Dallas Parish Episcopal ... Dave Campbell's Texas Football Top 300 recruit ... Fort Worth Star-Telegram Top 100 Dallas-Fort Worth recruit.

Persona

Born Sept. 9, 1999 ... son of Corey and Tonia Mayfield ... father was a defensive lineman at Oklahoma and in the NFL for the 49ers, Buccaneers and Jaguars ... undeclared major.



Sincere McCormick • #3
Running Back • 5-9 • 205 • Jr.-2L
Converse, Texas
(Judson HS)

Sophomore (2020)

Named a second-team All-American by both the Football Writers Association of America and Phil Steele ... one of five finalists for the Earl Campbell Tyler Rose Award ... one of 10 semifinalists for the Doak Walker Award ... Dave Campbell's Texas Football Texas College Player of the Year and All-Texas College First Team selection ... Conference USA Offensive Player of the Year and first-team all-conference performer ... rushed for 1,467 yards and 11 touchdowns on 249 carries, all UTSA single-season records ... led Conference USA and ranked second in the FBS in rushing yards ... set the UTSA single-season mark with 133.4 rushing yards per game, good for sixth nationally ... averaged 5.9 yards per carry ... caught 20 passes for 131 yards ... broke his own UTSA single-season all-purpose yardage record with 1,598 yards ... logged a conferencebest seven 100-yard rushing games, including five of 150-plus yards ... registered the top two and five of the top 10 rushing games in C-USA ... four-time C-USA Offensive Player of the Week ... became UTSA's all-time rushing yardage leader after piling up 122 yards on 23 carries against No. 16 Louisiana in the SERVPRO First Responder Bowl, as he has racked up 2,450 yards and 19 touchdowns on 426 attempts in only 23 career contests ... eclipsed his own UTSA single-game standard with 251 rushing yards and two TDs on 23 totes in the 49-17 victory against North Texas (Nov. 28), helping the Roadrunners smash single-game records for rushing (443) and total (624) yards ... named Earl Campbell Tyler Rose Award National Player of the Week on Oct. 27 after tallying 165 yards and three scores on a school-record 37 carries in the win over Louisiana Tech (Oct. 24) ... posted 173 yards and a pair of touchdowns on 32 rushes in the 23-20 road win over Southern Miss (Nov. 21) ... opened his sophomore season with a then-school-record 197 yards and a TD on 29 carries in the 51-48 double-overtime triumph over Texas State (Sept. 12) ... carried 22 times for 150 yards and a score versus UAB (Oct. 3) ... piled up 133 yards on 18 attempts against Army (Oct. 17) ... missed the UTEP game on Nov. 14 for the birth of his daughter, Legacy.

Freshman (2019)

Named to the Football Writers Association of America (FWAA) Shaun Alexander Freshman All-America Team ... Conference USA Freshman of the Year and honorable mention all-conference selection ... stepped into the starting tailback role as a true freshman and broke a pair of school records (since broken) ... took down the singleseason all-purpose yardage standard with 1,177 yards ... also eclipsed the singlegame rushing yardage mark with 189 in the win at UTEP (Oct. 5) ... had 22 carries, including a 51-yard touchdown dash, in that victory in El Paso ... finished the year with 983 rushing yards and eight touchdowns, totals that each rank second on the program's single-season list, on 177 carries for an average of 5.6 yards per attempt ... established UTSA freshman records for rushes, rushing yards, rushing TDs, rushing yards per attempt and rushing yards per game ... also caught 24 passes for 194 yards and a TD ... led all C-USA freshman and ranked third in rushing yards per game (81.9) and rushing yards per carry (5.55), fifth in rushing yards (983), sixth in all-purpose yards (1,177) and ninth in rushing TDs (8) among all FBS freshmen ... also topped the century mark on the ground with 134 yards and a pair of TDs on a season-best 23 totes in the win at Old Dominion (Nov. 9) and 119 yards on 17 attempts versus Louisiana Tech (Nov. 30) ... made his collegiate debut with 74 yards on 12 rushes in the 35-7 win over UIW (Aug. 31) ... rushed 12 times for 87 yards and two scores, including a season-long 54-yard scoring jaunt, at Baylor (Sept. 7) ... nearly hit the 100-yard mark with 94 yards and a touchdown on 14 carries in the victory over Rice (Oct. 19) ... had a season-long 44-yard reception to go along with 43 rushing yards at Texas A&M (Nov. 2) ... averaged 8.9 yards per carry and registered 12 first downs on 19 total third-down attempts.

Prior to UTSA

Rushed for 3,407 yards and 43 touchdowns during his prep career for head coach Sean McAuliffe at Converse Judson High School ... first-team All-District 26-6A selection as a senior ... posted 1,489 yards and 22 touchdowns on 145 carries in 2018 ... averaged 10.3 yards per rush and 106.4 yards per game ... also caught 11 passes for 235 yards and a TD ... helped lead Judson to a 13-1 record, a district championship and the Class 6A Division I quarterfinal round of the playoffs his final season ... topped the century mark in eight contests, including 178 yards on just 10 totes in the 63-21 area-round victory over Reagan ... 2017 District 27-6A Offensive Player of the Year ... first-team all-state selection as a junior after racking up 1,211 yards and 13 touchdowns on the ground ... helped the Rockets to a 10-2 record and the area round of the playoffs as a junior ... rushed for 691 yards and eight TDs and caught 11 passes for 280 yards

as a sophomore ... Dave Campbell's Texas Football Top 300 prospect ... enrolled at UTSA in January 2019.

Personal

Born September 10, 2000, in Long Beach, Calif. ... son of Anthony McCormick and Precious Thompson ... has one brother ... has a daughter, Legacy ... kinesiology major.



Avery Morris • #25
Inside Linebacker • 6-2 • 225 • So.-1L
Humble, Texas
(Atascocita HS)

Freshman (2020)

Appeared in five games in his true freshman season ... recorded his first career tackle in the 24-10 victory over SFA (Sept. 19) ... also saw action in victories against Middle Tennessee (Sept. 25), UTEP (Nov. 14), Southern Miss (Nov. 21) and North Texas (Nov. 28).

Prior to UTSA

All-district defensive end for head coach Craig Stump at Atascocita High School ... garnered second-team all-district accolades as a senior ... registered 77 tackles, 12 tackles for loss, six sacks and one forced fumble in 2019 ... helped guide the Eagles to a 12-2 record, the District 22-6A title and the regional final round of the Class 6A Division I playoffs ... leader on a defense that limited opponents to 15.6 points per game ... helped Atascocita to 11 wins, the district title and an appearance in the area round of the playoffs as a junior in 2018 ... also was a member of the track & field team.

Persona

Born Dec. 12, 2001, in Humble, Texas ... son of Patrick and Kewanna Morris ... has two brothers, Alex Morris and Aaron Sharp, and one sister, Ashlyn ... mother played basketball and father played football at Oklahoma Panhandle State ... brother, Alex, plays safety at North Texas ... Aaron plays quarterback at Mary Hardin-Baylor.



Lowell Narcisse • #10

Quarterback • 6-2 • 255 • Sr.-2L

Vacherie, La.

(St. James HS/LSU/Mississippi Gulf Coast CC)

Redshirt Junior (2020)

Appeared in four games and made one start before suffering a season-ending injury against Army (Oct. 17) ... completed 35 of 56 passes (62.5%) for 417 yards and three touchdowns ... logged a 142.73 passing efficiency rating and did not throw an interception ... rushed for 126 yards on 32 carries ... came off the bench late in the second quarter and threw for 229 yards and a pair of TDs on 17-of-20 passing (85%) at No. 15 BYU (Oct. 10) ... passed for 155 yards and a score and ran for 47 yards before his injury early in the fourth quarter versus the Black Knights ... came off the bench and carried seven times for 42 yards at UAB (Oct. 3) ... also saw action in the 24-10 win over SFA (Sept. 19).

Redshirt Sophomore (2019)

Played in 11 games and started at quarterback in seven contests in his debut season with the Roadrunners ... completed 107 of 201 passes for 1,226 yards and eight touchdowns ... also rushed for 492 yards and four TDs on 118 carries ... rushed for 115 yards and a TD and threw for 46 yards and a score in his first career start, a 26-16 road win over UTEP (Oct. 5) ... his 100-yard performance on the ground was the second by a UTSA signal-caller that season and the third in program history ... completed 18 of 23 passes for 240 yards, including an 11-yard TD pass to Carlos Strickland II that helped seal a 24-23 win at Old Dominion (Nov. 9) ... also had a 65-yard completion to Zakhari Franklin in that road victory over the Monarchs ... threw for 212 yards and a pair of TDs on 19-of-29 passing in a 31-27 win over Rice (Oct. 19) ... had a season-best 325 yards passing and a pair of touchdowns, including a season-long 75-yard strike to Joshua Cephus, versus Southern Miss (Nov. 16) ... that passing yardage ranks third on UTSA's all-time list ... rushed for 98 yards on 15 carries and completed 16 passes for 124 yards at North Texas (Sept. 21) ... gashed UAB for 86 yards and a score on the ground and added 94 yards through the air ... tossed a pair of TD passes against Florida Atlantic (Nov. 23) ... had a 2-yard TD plunge versus Army (Sept. 14).

Prior to UTSA

Dual-threat quarterback who appeared in eight games for head coach Jack Wright at Mississippi Gulf Coast Community College in Perkinston, Miss. ... racked up nearly 700 yards of offense in limited playing time ... completed 44 passes for 506 yards and three touchdowns ... ran for 192 yards and six TDs ... connected on 16-of-23 passes for 241 yards and a pair of touchdowns and added three rushing TDs in a 48-14 victory over Holmes CC ... redshirted at LSU in 2017 ... four-star recruit out of St. James High School ... was listed as the nation's fifth-best dual-threat QB for the Class of 2017 ... missed most of senior season with an injury suffered in preseason ... completed 23-of-36 passes for 296 yards, six touchdowns and no interceptions and rushed for 305 yards and 4 scores as a junior in 2015 despite missing part of the season due to injury ... connected on 205-of-358 passes for 3,124 yards and 31 TDs as a sophomore ... rushed for 1,402 yards and 18 TDs that season ... completed 122-of-235 passes for 2,013 yards and 27 touchdowns and added 637 rushing yards and 12 TDs as a freshman ... enrolled at UTSA in January 2019.

Personal

Born July 7, 1998 ... son of Lowell and Stacy Narcisse ... has two sisters and two brothers ... earned his bachelor's degree in multidisciplinary studies in May 2021.



Kelechi Nwachuku • #11 Safety • 6-0 • 210 • Jr.-2L McAllen, Texas (Memorial HS)

Redshirt Sophomore (2020)

Played in all 12 games and drew a start at safety in two contests ... ranked fourth on the team with 56 tackles and second on the squad with 35 solo stops ... also posted three pass breakups ... recorded a season-high 16 tackles, including nine solo stops, against Army (Oct. 17) ... had seven tackles at No. 15 BYU (Oct. 10) ... made six stops in the 27-26 victory over Louisiana Tech (Oct. 24) ... also turned in six tackles and a PBU in the 49-17 rout of North Texas (Nov. 28) ... posted four tackles and broke up a pair of passes in the 37-35 triumph over Middle Tennessee (Sept. 25) ... Conference USA Commissioner's Honor Roll member.

Redshirt Freshman (2019)

Saw action in all 12 contests and drew a starting assignment at safety in the final six games ... registered 36 total tackles, 23 solo stops, one tackle for loss and three pass breakups ... tallied a season-high nine tackles at Louisiana Tech (Nov. 30) ... posted six stops, including one for a 4-yard loss, versus Florida Atlantic (Nov. 23) ... also made six tackles at Texas A&M (Nov. 2) ... had two tackles and a pair of PBUs against UAB (Oct. 12) ... logged three tackles in his first career start, a 31-27 victory over Rice (Oct. 19) ... also had three stops in the 24-23 win at Old Dominion (Nov. 9) ... C-USA Commissioner's Honor Roll member.

Freshman (2018)

Played in three games ...redshirted season ... C-USA Commissioner's Honor Roll member.

Prior to UTSA

District 30-6A Defensive Newcomer of the Year and honorable mention all-state selection as a senior at McAllen Memorial HS ... posted 163 tackles (110 solo), six tackles for loss, nine pass breakups, two forced fumbles, one fumble recovery and an interception ... helped the Mustangs to a 9-2 record, the district championship and area round of the playoffs in 2017 ... garnered second-team academic all-state honors as a senior ... first-team All-District 12-4A Division II pick at outside linebacker and second-team all-district selection at running back as a junior at Hardin-Jefferson High School ... helped the Hawks to the area round of the playoffs in 2016.

Personal

Born Feb. 22, 2000 ... son of Bisi and Myra Nwachuku ... cyber security major.



Tykee Ogle-Kellogg • #11 Wide Receiver • 6-5 • 200 • Jr.-2L Alcoa, Tenn. (Alcoa HS)

Redshirt Sophomore (2020)

Played in six contests ... caught 11 passes for 169 yards and a touchdown ... totaled 96 receiving yards on just four catches, including a long of 54 yards, in the 27-26 win over Louisiana Tech (Oct. 24) ... was on the receiving end of two passes for 34 yards, including a 15-yard TD catch, in the 52-21 rout of UTEP (Nov. 14) ... had three receptions for 23 yards at FAU (Oct. 31) ... caught two balls for 18 yards in the 49-17 win over North Texas (Nov. 28).

Sophomore (2019)

Appeared in the first three contests before suffering a season-ending injury ... caught six passes for 57 yards and a touchdown ... hauled in a 36-yard TD pass in the season-opening win over UIW (Aug. 31) ... was on the receiving end of four passes for 15 yards at Baylor (Sept. 7) ... had a 6-yard reception versus Army (Sept. 14).

Freshman (2018)

Played in 11 games with six starts ... had 14 catches for 179 yards and a team-leading three touchdowns ... opened the year with receptions in five straight games ... grabbed two balls for 18 yards in his collegiate debut at Arizona State (Sept. 1) ... had a pair of catches for 18 yards versus Baylor (Sept. 8) ... totaled three catches for 38 yards at Kansas State (Sept. 15) ... had two receptions for a season-best 41 yards and a TD in the 30-21 win over UTEP (Sept. 29) ... made an acrobatic catch in the end zone on a seven-yard pass for his first career TD in the 25-21 victory against Texas State (Sept. 22) ... had a season-long 36-yard reception for a score versus FIU (Nov. 10).

Prior to UTSA

Named 2016 Tennessee Titans Mr. Football Awards Class 3A Back of the Year ... also earned all-state honors after posting 39 receptions for 808 yards and 12 touchdowns as a junior ... helped the Tornadoes to the Tennessee Class 3A State Championship.

Personal

Born June 17, 1999 ... son of Ranetta Ogle and Myron Kellogg ... multidisciplinary studies major.



Everett Ornstein • #92
Place-Kicker • 6-0 • 175 • So.-1L
Houston, Texas
(Langham Creek HS)

Freshman (2020)

Emerged as UTSA's kickoff specialist in the last half of his true freshman season ... kicked off 20 times and saw nine go for a touchback ... made his debut in an onside kick attempt at No. 15 BYU (Oct. 10) ... kicked off three times with one touchback in the 52-21 rout of UTEP (Nov. 14) ... saw three of his four kickoffs go for a touchback in the 23-20 road win over Southern Miss (Nov. 21) ... had three touchbacks on eight kickoffs in the 49-17 triumph over North Texas (Nov. 28) ... kicked off five times with a pair of touchbacks versus No. 16 Louisiana in the SERVPRO First Responder Bowl (Dec. 26) ... Conference USA Academic Medal recipient and C-USA Commissioner's Honor Roll member.

Prior to UTSA

Special teams weapon for head coach Todd Thompson at Langham Creek High School ... District 14-6A Special Teams Player of the Year and unanimous first-team all-district selection at both place-kicker and punter as a senior ... had 43 touchbacks on 61 career kickoffs ... made 25 of 26 career extra points and booted a career-long 43-yard field goal ... averaged 43 yards per punt with a long of 79 ... first-team THSCA Academic All-State pick in 2019 ... one of five finalists for the Touchdown Club of Houston's 2019 High School Scholar-Athlete of the Year ... academic all-district honoree ... two-time Kicking World Houston Golden Boot Champion ... 2019 Vegas XXXIV Class of 2020 Punt Champion ... also played soccer for two seasons ... helped the Lobos to a district title and the area round of the playoffs as a sophomore and to the regional quarterfinals as a junior.

Personal

Born Dec. 10, 2001, in Houston ... son of Greg and Mary Ornstein ... has two brothers, Emerson and Daniel ... mechanical engineering major.



Antonio Parks • #4
Safety • 5-8 • 190 • Sr.-2L
Reserve, La.
(East St. John HS/Arizona)

Redshirt Senior (2020)

Appeared in all 12 contests and made 10 starts at safety ... posted 50 tackles, including 32 solo stops and four tackles for loss ... also recorded two pass breakups, a pair of quarterback hurries, an interception, one forced fumble and a fumble recovery ... registered six tackles, picked off a pass and forced a fumble in the 27-26 win over Louisiana Tech (Oct. 24) and was named Conference USA Defensive Player of the Week for his performance ... logged a season-high eight tackles and a QB hurry versus No. 16 Louisiana in the SERVPRO First Responder Bowl (Dec. 26) ... made seven stops at No. 15 BYU (Oct. 10) ... recovered a fumble in the 52-21 rout of UTEP (Nov. 14) ... had five tackles in back-to-back games against Middle Tennessee (Sept. 25) and UAB (Oct. 3) ... C-USA Commissioner's Honor Roll member.

Redshirt Junior (2019)

Played in 11 games in his first season with the Roadrunners ... posted 10 total tackles, including eight solo stops, and forced a fumble ... logged a season-high five tackles at Texas A&M (Nov. 2) ... recorded a pair of stops and caused a fumble versus UAB (Oct. 12) ... also had two tackles in the 31-27 win over Rice (Oct. 19) ... C-USA Commissioner's Honor Roll member.

Prior to UTSA

Played cornerback and on special teams for two years at Arizona ... appeared in 24 career games for the Wildcats and posted nine tackles (six solos) and a pass breakup ... recorded seven tackles and a PBU as a redshirt freshman in 2017 ... redshirted in 2016 after enrolling in January a grayshirt ... all-state defensive back for head coach Phil Banko at East St. John High School in Reserve, La. ... two-time all-district performer ... ranked as the No. 85 athlete nationally by ESPN ... rated as the No. 3 safety in Louisiana for the Class of 2015 by Scout.com ... also competed on the track & field team.

Personal

Born Dec. 2, 1995 ... son of Alex Henderson and Melba Parks ... has four brothers and one sister ... health education major.



Dominic Pastucci • #66
Offensive Line • 6-5 • 315 • Sr.-4L
Pflugerville, Texas
(Hendrickson HS)

Senior (2020)

Appeared in 10 contests and earned starts in the first four games on the offensive line ... key member of UTSA's special teams units ... did not allow a sack and gave up just one hit on the quarterback in 146 pass-blocking snaps, according to Pro Football Focus ... helped the offense break UTSA single-season records for rushing yards (2,585), rushing yards per game (215.4), yards per rush (5.21) and rushing touchdowns (24) ... helped pave the way for All-American running back Sincere McCormick, who rushed for a school-record 1,467 yards and 11 touchdowns ... started at left guard and helped UTSA rush for 330 yards in the 51-48 double-overtime victory at Texas State (Sept. 12) ... also started and helped the offense pile up 498 yards in the 24-10 win over SFA (Sept. 19) ... started and helped the offense pass for 303 yards in the 37-35 win against Middle Tennessee (Sept. 25) ...

Junior (2019)

Saw action in all 12 games and earned three starts on the offensive line ... logged time at guard and tackle, as well as on special teams ... started at left guard and helped UTSA register 320 yards on the ground — the third-best single-game total in school history — behind two 100-yard rushers in the 26-16 road win at UTEP (Oct. 5) ... key part of a line that helped pave the way for Freshman All-America running back Sincere McCormick, who rushed for 983 yards and eight touchdowns and broke the program's single-season all-purpose yardage mark with 1,177 yards.

Sophomore (2018)

Played in 11 games as a reserve offensive lineman and on special teams ... helped UTSA to victories against Texas State (Sept. 22), UTEP (Sept. 29) and Rice (Oct. 6).

Freshman (2017)

Played in nine contests and drew four starts ... was on the field for the first play from scrimmage in the UTEP, FIU, UAB and Marshall games ... helped the offense rush for 2,030 yards and pass for 2,231 yards ... saw action in the 44-14 rout of Texas State (Sept. 23) and helped UTSA post 569 total yards, including 357 rushing yards.

Prior to UTSA

Combined good size with solid footwork, especially in the running game, at the prep level ... picked up second-team All-District 13-6A accolades as a senior ... helped club post nine victories as a junior ... coached by Chip Killian ... also a member of the track & field squad.

Personal

Full name is Dominic Antonio Pastucci ... born April 30, 1999 ... son of Tony and Tresa Pastucci ... earned his bachelor's degree in kinesiology in May 2021.



Cam Peters • #18

Quarterback • 6-4 • 205 • Fr.-SQ

Stafford, Texas

(Stafford HS)

Freshman (2020)

Did not see any game action.

Prior to UTSA

Pro-style quarterback with a big arm for head coach Ken Savanah at Stafford High School in the Greater Houston Area ... passed for 913 yards and eight touchdowns and ran for 303 yards and six scores as a senior in 2019 ... helped lead the Spartans to the playoffs during his final campaign ... completed 14 of 24 passes for 226 yards and three TDs in a 30-0 shutout of Houston Yates ... accounted for 183 total yards and a score versus St. Thomas Catholic ... passed for 1,824 yards and 24 TDs as a junior ... also plays basketball for the Spartans.



Jarret Preston • #27
Safety • 6-0 • 190 • Jr.-2L
Missouri City, Texas
(Ridge Point HS)

Redshirt Sophomore (2020)

Played in eight games, primarily on special teams ... registered three tackles ... posted a pair of tackles in the 51-48 double-overtime win at Texas State (Sept. 12) ... made a solo stop in the 27-26 victory against Louisiana Tech (Oct. 24).

Redshirt Freshman (2019)

Saw action in all 12 contests, primarily on special teams ... registered seven total tackles and three solo stops ... led UTSA with seven special teams tackles, four as a member of the kickoff coverage unit and three with the punt team ... posted a pair of tackles versus UAB (Oct. 12) ... had a solo stop apiece at Baylor (Sept. 7) and North Texas (Sept. 21).

Freshman (2018)

Played in four games off the bench ... redshirted season.

Prior to UTSA

Earned first-team All-District 20-6A accolades at safety as a senior at Ridge Point HS ... recorded 51 tackles (41 solo), two interceptions and a fumble recovery in 2017 ... helped the Panthers to a 9-2 record, their second straight district title and the second round of the playoffs that season ... academic all-district selection as a senior ... first-team all-district performer at outside linebacker as a junior after posting 69 tackles, six tackles for loss, one sack, two pass breakups, two fumble recoveries and a pair of interceptions, including a pick-six ... helped lead Ridge Point to an 11-1 record, a

district championship and the second round of the playoffs in 2016 ... posted 57 stops and four TFLs as a sophomore.

Personal

Born Dec. 4, 1999 ... son of John and Normanique Preston ... pre-business major.



Jared Randle • #28
Wide Receiver • 6-2 • 185 • Fr.-SQ
San Antonio, Texas
(Johnson HS)

Freshman (2020)

Did not see any game action ... Conference USA Commissioner's Honor Roll member.

Prior to UTSA

Three-sport standout at San Antonio Johnson High School ... earned first-team all-district accolades at both wide receiver and return specialist as a senior ... caught 40 passes for 637 yards and eight touchdowns with a long reception of 70 yards in 2019 ... had 11 receptions for 208 yards as a junior ... averaged 16.6 yards per catch during his prep career ... also played basketball and competed for the track & field team.

Personal

Born April 25, 2001 ... biology major.



Ken Robinson • #21
Cornerback • 5-11 • 175 • So.-1L
Grand Prairie, Texas
(South Grand Prairie HS)

Redshirt Freshman (2020)

Conference USA All-Freshman Team selection at defensive back ... played in nine games and drew five starts at cornerback ... registered 28 tackles, including 13 solo stops and one tackle for loss, to go along with three pass breakups and a forced fumble ... earned his first start against Army (Oct. 17) and posted a season-high 10 tackles and a forced fumble ... made five stops and broke up a pass in the 52-21 rout of UTEP (Nov. 14) ... had four tackles in the 23-20 road win over Southern Miss (Nov. 21) ... recorded a PBU in each of the final two games of the season.

Freshman (2019)

Played in four games and used his redshirt season ... recorded his first career tackle — a solo stop — at Baylor (Sept. 7) ... also saw action against UIW (Aug. 31), North Texas (Sept. 21) and Louisiana Tech (Nov. 30) ... Conference USA Commissioner's Honor Roll member.

Prior to UTSA

Speedy and athletic cornerback for head coach Brent Whitson at South Grand Prairie High School in the Dallas-Fort Worth Metroplex ... earned first-team all-district honors at returner and second-team accolades at defensive back in 2018 ... helped the Warriors advance to the Class 6A Division playoffs as a senior ... first-team all-district performer as a junior ... his fourth-quarter interception secured a win against Cedar Hill and clinched a spot in the Class 6A Division I playoffs ... the Warriors advanced to the area round of the playoffs that season.

Persona

Born Nov. 20, 2000 ... son of Kenneth and Tashara Robinson ... has two sisters, Kenya and Kennedy and one brother, Kent ... engineering, mathematics and sciences studies major.



Justin Rodriguez • #21
Running Back • 5-7 • 180 • Fr.-SQ
San Antonio, Texas
(Johnson HS)

Freshman (2020)

Saw action in the 52-21 rout of UTEP (Nov. 14).

Prior to UTSA

Star running back during his prep career at San Antonio Johnson High School ... rushed for 3,283 yards and 44 touchdowns on 472 carries (7.0 ypc) during his three years in the Jaguars backfield ... averaged 113.2 yards per game during his career ... carried 160 times for 1,135 yards and 16 TDs in eight games as a senior en route to first-team all-district accolades ... also caught 11 passes for 226 yards and four touchdowns in 2019 ... averaged 21.3 yards per kickoff return in his final season ... tallied 1,731 yards and 23 scores on 236 rushes as a junior ... had 417 rushing yards and five touchdowns as a sophomore in 2017 ... played in the San Antonio Sports All-Star Football Game in January 2020 at the Alamodome.

Personal

Born Sept. 12, 2001 ... kinesiology major.



Brandon Rolfe • #75
Offensive Line • 6-3 • 310 • Sr.-1L
Dallas, Texas
(Commerce HS/Ellsworth [Iowa] CC)

Redshirt Junior (2020)

Appeared in seven games and earned a pair of starts on the offensive line ... did not allow a sack and surrendered just one hit on the quarterback in 80 pass-blocking snaps, according to Pro Football Focus ... helped the offense break UTSA single-season records for rushing yards (2,585), rushing yards per game (215.4), yards per rush (5.21) and rushing touchdowns (24) ... helped pave the way for All-American running back Sincere McCormick, who rushed for a school-record 1,467 yards and 11 touchdowns ... started at left tackle in the 51-48 double-overtime win at Texas State (Sept. 12) and helped UTSA rush for 330 yards and total 499 yards of offense ... drew a start at left guard versus Army (Oct. 17).

Junior (2019)

Played in the season-opening victory over UIW (Aug. 31) ... used his redshirt season.

Prior to UTSA

Physical and experienced offensive lineman for head coach Tony Haynes at Ellsworth Community College in Iowa Falls, Iowa ... helped the Panthers compile 2,275 total yards in 2018, including providing protection for a passing attack that racked up 1,515 yards ... top-40 ranked JUCO offensive lineman by both 247Sports and GridironRR. com ... spent his freshman season at New Mexico Military Institute ... 2015 District 6-3A Defensive Player of the Year as a senior under head coach Jeff Cleveland at Commerce High School ... registered 40 tackles and five sacks as a defensive end and tackle ... helped lead the Tigers to seven wins and the area round of the Class 3A Division playoffs as a junior.

Personal

Born March 27, 1997, in Dallas ... son of Anthony Rolfe and Bridgette Esheku ... cousin, Josh Watson, played collegiately at Colorado State and signed as a free agent with the Denver Broncos in April 2019 ... has one sister and one brother ... earned his bachelor's degree in multidisciplinary studies in May 2021.



Jahmal Sam • #13
Safety • 5-9 • 185 • So.-1L
New Orleans, La.
(Warren Easton HS)

Sophomore (2020)

Sat out the season due to injury.

Freshman (2019)

Played in all 12 games and earned starts at cornerback in the final two contests ... recorded 24 total tackles, 19 solo stops, two forced fumbles and a half-tackle for loss ... posted five tackles, including four solo stops, and a half-tackle behind the line of scrimmage in his first career start versus Florida Atlantic (Nov. 23) ... made five solo tackles and forced a fumble against Southern Miss (Nov. 16) ... registered five tackles and a forced fumble at Baylor (Sept. 7) ... had three stops at Louisiana Tech (Nov. 30) ... turned in a pair of tackles in the 31-27 win against Rice (Oct. 19) ... also saw action as a kick returner ... returned 17 kickoffs for 315 yards (18.5 avg.) ... had a season-long 35-yard return at Texas A&M (Nov. 2) ... had five returns for 94 yards, including a 23-yarder, in the 24-23 win at Old Dominion (Nov. 9) ... returned a kick 22 yards at Louisiana Tech.

Prior to UTSA

Standout two-way player for head coach Jerry Phillips at Warren Easton High School in New Orleans ... named the 2018 LSWA Class 4A Outstanding Defensive Player and first-team all-state at defensive back ... District 9-4A Defensive MVP ... had 55 tackles, three sacks, two forced fumbles and six interceptions — three of which he returned for touchdowns, as a senior ... scored 25 touchdowns as a running back in 2018 ... had a 96-yard rushing touchdown, a 98-yard kickoff return for a TD, a 10-yard touchdown reception and a 55-yard interception return for a score in a state quarterfinal playoff win against Shreveport Northwood ... rushed for 368 yards and 5 TDs in one game ... helped the Eagles advance to the state title game against district rival Edna Karr High School ... also was a standout for the track & field team ... advanced to the state meet in both the 110-meter and 300m hurdles and with the 4x100m relay team as a senior.

Personal

Born Jan. 3, 2001 ... son of Alred Luke and Candace Wilson ... has one sister and two brothers ... undeclared major.



Daniel Santallana • #78
Offensive Line • 6-3 • 295 • Fr.-SQ
San Antonio, Texas
(East Central HS)

Freshman (2020)

Did not appear in any games ... Conference USA Commissioner's Honor Roll member.

Prior to UTSA

Standout offensive lineman at East Central High School in San Antonio ... earned the News4 Scholar Athlete of the Week award in October 2019 ... played in the San Antonio Sports All-Star Football Game in January 2020 at the Alamodome.

Personal

Born Aug. 14, 2001 ... finance major.



Gavin Sharp • #87
Tight End • 6-5 • 235 • Sr.-3L
Leander, Texas
(Rouse HS)

Junior (2020)

Appeared in nine games and earned a pair of starts at tight end ... caught six passes for 67 yards ... had two receptions for 19 yards in the 27-26 victory against Louisiana Tech (Oct. 24) ... made a 21-yard grab at No. 15 BYU (Oct. 10) ... was on the receiving end of a 17-yard pass in the 37-35 win over Middle Tennessee (Sept. 25) ... had catches in victories against Texas State (Sept. 12) and SFA (Sept. 19).

Sophomore (2019)

Saw action in 11 contests and made four starts at tight end ... caught 11 passes for 74 yards and a touchdown ... made three receptions for 18 yards, including a 5-yard TD, in the 35-7 win against UIW (Aug. 31) ... had three catches for 23 yards versus Army (Sept. 14) ... was on the receiving end of a pair of passes for 20 yards at Texas A&M (Nov. 2) ... had a 9-yard reception in the 31-27 victory over Rice (Oct. 19).

Freshman (2018)

Played in all 12 games with eight starts ... had 16 catches for 114 yards ... notched a stretch of eight straight games with a reception ... hauled in five passes for 26 yards in the 25-21 win over Texas State (Sept. 22) ... caught two passes for 42 yards, including a season-long 36-yard grab, at UAB (Nov. 3) ... had two catches for 26 yards versus FIU (Nov. 10).

Persona

Born Sept. 12, 1998 ... son of Michael and Sharon Palchaud... has two sisters, Rozlyn and Jazymn, and two brothers, Ayden and Bowen ... kinesiology major.



Ryan Shockency • #22
Safety • 6-0 • 185 • Jr.-1L
Rosenberg, Texas
(Lamar Consolidated HS/Mary Hardin-Baylor)

Redshirt Sophomore (2020)

Saw action in nine contests, primarily on special teams ... recorded three tackles ... had a solo stop at No. 15 BYU (Oct. 10) ... posted a tackle in the 23-20 road win over Southern Miss (Nov. 21) ... also made a stop versus No. 16 Louisiana in the SERVPRO First Responder Bowl (Dec. 26) ... Conference USA Commissioner's Honor Roll member.

Sophomore (2019)

Did not appear in any games.

Prior to UTSA

Walk-on transfer from Mary Hardin-Baylor, who did not play in any games as a true freshman in 2018 ... two-way standout at Lamar Consolidated High School ... second-team all-district selection as a senior ... selected to play in the 2018 Bayou Bowl ... also competed for the track & field team.

Personal

Born Feb. 25, 2000.



Asyrus Simon • #17
Defensive Line • 6-4 • 265 • So.-1L
Humble, Texas
(Atascocita HS)

Freshman (2020)

Saw action in a pair of games in his true freshman season ... posted three tackles ... registered a pair of stops at No. 15 BYU (Oct. 10) ... had one tackle versus Army (Oct. 17).

Prior to UTSA

Three-year letterman for head coach Craig Stump at Atascocita High School ... Dave Campbell's Texas Football Top 300 selection ... all-state, all-city and District 22-6A Defensive Player of the Year as a senior in 2019 ... leader on a defense that limited opponents to 15.6 points per game ... helped guide the Eagles to a 12-2 record, the District 22-6A title and the regional final round of the Class 6A Division I playoffs ... earned first-team all-district accolades as a junior ... posted 10 sacks in 2018 to help lead Atascocita to the district crown.

Personal

Born June 20, 2001, in Houston ... son of Amon and Tynishia Simon ... has two brothers, Amon and Amir ... father played linebacker at Texas A&M ... brother, Amon, earned All-America accolades on the offensive line for Texas A&M-Commerce in 2019 ... plans to major in kinesiology.



Xavier Spencer • #23 Cornerback • 6-1 • 185 • So.-1L Converse, Texas (Judson HS)

Freshman (2020)

Played in 10 contests in his true freshman season ... posted seven tackles, including six solo stops ... made a pair of solo tackles in the 37-35 victory over Middle Tennessee (Sept. 25) ... also had two solo stops in the 27-26 win against Louisiana Tech (Oct. 24) ... recorded a tackle in the 51-48 double-overtime win at Texas State (Sept. 12) and in the 24-10 triumph over SFA (Sept. 19) ... also made a stop at UAB (Oct. 3).

Prior to UTSA

First-team All-District 26-6A selection at cornerback for head coach Rodney Williams and prep powerhouse program Converse Judson ... recorded 71 tackles, including 47 solo stops, six tackles for loss and a sack as a senior ... also had nine pass breakups and an interception in 2019 ... helped the Rockets to a 12-2 record and the regional final round of the playoffs in his final season ... posted a season-high nine tackles and two PBUs in Judson's 30-13 win over Smithson Valley ... registered eight tackles and three TFL versus Schertz Clemens ... had six stops apiece in playoff wins against Buda Hays Consolidated and San Antonio Reagan ... returned an interception 66 yards in the San Antonio Sports All-Star Game in January at the Alamodome ... teammate of current UTSA sophomores Sincere McCormick and Rashad Wisdom as a junior ... helped the Rockets to a 13-1 record and the regional final round of the playoffs in 2018 ... also lettered two years with the track & field program.

Personal

Born Sept. 1, 2002, in Tacoma, Wash. ... son of Eddie and Jasmine Spencer ... has three siblings, Trayvon, Daunte and Aniyah, who plays football for Texas A&M-Commerce ... kinesiology major.



Cade Stoever • #15
Wide Receiver • 5-10 • 190 • Jr.-1L
Wimberley, Texas
(Wimberley HS)

Redshirt Sophomore (2020)

Saw action in the 52-21 rout of UTEP (Nov. 14) ... Conference USA Commissioner's Honor Roll member.

Redshirt Freshman (2019)

Did not appear in any games ... C-USA Commissioner's Honor Roll member.

Freshman (2018)

Redshirted ... C-USA Commissioner's Honor Roll member.

Prior to UTSA

Standout wide receiver at Wimberley High School, where he was a teammate of UTSA quarterback Jordan Weeks ... 2017 District 13-4A Division II MVP ... caught 77 passes for 1,312 yards and 15 touchdowns as a senior to help lead the Texans to a 13-2 record, the District 13-4A Division II Championship and the state semifinals of the Class 4A Division II playoffs in 2017 ...also had 11 carries for 215 yards and three TDs during his final campaign ... also a member of the track & field team.

Personal

Born March 3, 2000 ... management major.



Dadrian Taylor • #7
Outside Linebacker • 5-11 • 175 • Sr.-3L
Shiner, Texas
(Shiner HS)

Redshirt Junior (2020)

Played in 10 games and made a pair of starts ... posted 17 tackles, including 13 solo stops and three tackles for loss ... also logged two pass breakups, one quarterback hurry and a fumble recovery ... had a season-high four tackles and a PBU in the 27-26 victory over Louisiana Tech (Oct. 24) ... made three stops, including a pair behind the line, in the 23-20 road win over Southern Miss (Nov. 21) ... recorded three tackles and a PBU at UAB (Oct. 3) ... recovered a fumble in the red zone, broke up a pass and made a tackle at No. 15 BYU (Oct. 10).

Redshirt Sophomore (2019)

Saw action in 10 contests ... registered nine total tackles, eight solo stops and an interception ... three of his tackles came on special teams, including a pair with the kickoff coverage team ... posted a pair of solo tackles and returned an interception 58 yards for a touchdown at Texas A&M (Nov. 2) ... that play ranks as the third-longest INT return in program history ... posted four solo tackles in the season-opening 35-7 win over UIW (Aug. 31) ... made two tackles versus Southern Miss (Nov. 16).

Redshirt Freshman (2018)

Played in 12 games with two starts in the secondary ... finished the year with 12 tackles and two pass breakups ... had a season-best three tackles against FIU (Nov. 10) ... had two stops each versus Southern Miss (Oct. 20), UAB (Nov. 3) and North Texas (Nov. 24) ... recorded one stop apiece against UTEP (Sept. 29), Louisiana Tech (Oct. 13) and Marshall (Nov. 17).

Freshman (2017)

Redshirted.

Prior to UTSA

Two-way standout (running back/wide receiver/safety) who was a threat to score every time he touched the ball at the prep level (also returned kickoffs and punts) ... earned honorable mention all-state and first-team all-area accolades on offense as a senior ... was tabbed the District 15-2A Division I Offensive Player of the Year and first-team all-district on defense in each of his final two seasons ... accumulated 1,702 rushing yards and scored 32 TDs en route to first-team all-area laurels as a junior ... led the team to a 13-1 record that season ... coached by Steven Cerny.

Personal

Born Nov. 6, 1998 ... son of Leonard Taylor and Barbara Curtis ... younger brother, Donyai, also plays for UTSA ... multidisciplinary studies major.



Donyai Taylor • #12
Outside Linebacker • 6-1 • 205 • So.-1L
Shiner, Texas
(Shiner HS)

Freshman (2020)

Saw action in all 12 contests in his true freshman season ... recorded 10 tackles and an interception ... picked off his first career pass and returned it 28 yards in the 37-35 win over Middle Tennessee (Sept. 25) ... registered a pair of tackles in the 52-21 rout of UTEP (Nov. 14) ... also made two stops in the 49-17 victory against North Texas (Nov. 28).

Prior to UTSA

Three-time honorable mention all-state selection for Shiner ... helped lead the Comanches to the district title and the regional semifinal round of the Class 2A Division I playoffs ... District 15-2A Most Valuable Player and honorable mention all-state running back as a senior ... rushed for 1,694 yards and 31 touchdowns on 121 carries in 2019 ... averaged 14 yards per rush and 128.8 yards per game ... also registered 116 tackles, 12 tackles for loss, four sacks, five quarterback hurries, two forced fumbles, two fumble recoveries, one interception and a pair of defensive TDs ... scored five touchdowns in a 55-0 victory over Hearne in the area round of the playoffs ... district MVP, second-team Padilla Poll All-State honoree at running back and an honorable mention all-state selection at running back and at defensive back as a junior ... rushed for 1,459 yards and 23 TDs in 2018 to help guide Shiner to a district crown and the regional semifinal round of the playoffs ... District 15-2A Division I Newcomer of the Year and honorable mention all-state pick as a sophomore ... also plays basketball for Shiner ... a track & field standout for the Comanches ... anchored the 4x100-meter and 4x200m relay teams to gold medals at the 2019 Class 2A State Championships.

Persona

Born Aug. 19, 2002, in Yoakum, Texas ... son of Leonard Taylor and Barbara Curtis ... younger brother of UTSA safety Dadrian Taylor ... has a sister, leisha Garner.



Kyle Wakefield • #39
Inside Linebacker • 6-0 • 210 • Jr.-SQ
Austin, Texas
(Lake Travis HS/Trinity Valley CC)

Sophomore

Did not appear in any games.

Prior to UTSA

Transfer from Trinity Valley Community College, where he played in 11 career games ... caught 21 passes for 222 yards and a pair of touchdowns as a redshirt freshman in 2019 ... versatile standout for perennial power Lake Travis High School ... lined up at H-back, tight end, running back, wide receive and defensive end and also saw time as the team's deep snapper and holder ... earned all-state accolades from the Texas Sports Writers Association and Padilla Poll ... rushed for a team-best 479 yards and scored seven touchdowns as a senior in 2017 ... also caught 38 passes for 460 yards and nine TDs to help lead the Cavaliers to the state championship game ... named his team's offensive MVP ... one of three players on the team with a rushing, receiving and passing touchdown that season.

Personal

Born Jan. 11, 2000.



Leroy Watson • #1
Tight End • 6-5 • 275 • Sr.-2L
Snellville, Ga.
(Shiloh HS/Hutchinson [Kan.] CC)

Senior (2020)

Honorable mention All-Conference USA at tight end ... played in all 12 games and earned 11 starts ... caught 14 passes for 176 yards ... averaged 12.6 yards per catch ... also one of the top blocking tight ends in the league ... had four receptions for 46 yards, including a season long of 26 yards, in the 52-21 victory over UTEP (Nov. 14) ... was on the receiving end of three passes for a season-best 49 yards at No. 15 BYU (Oct. 10) ... had two receptions for 26 yards in the 37-25 victory against Middle Tennessee (Sept. 25) ... had a 19-yard catch in the 24-10 win over SFA (Sept. 19).

Junior (2019)

Played in all 12 games and earned a start at tight end in 10 contests ... caught four passes for 56 yards and a touchdown in his debut season with UTSA ... had a 2-yard TD reception against Florida Atlantic (Nov. 23) ... hauled in a season-long 37-yard pass versus Army (Sept. 14) ... was on the receiving end of a 12-yard pass in the season-opening 35-7 win over UIW (Aug. 31) ... caught a 5-yard pass against Southern Miss (Nov. 16).

Prior to UTSA

Two-year letterwinner at tight end for head coach Rion Rhodes at Hutchinson [Kan.] Community College ... earned first-team All-Jayhawk Conference honors in 2018 ... regarded as one of the top tight ends in the NJCAA ... caught six passes for 88 yards and a touchdown as a sophomore ... helped the Blue Dragons to a 9-3 record, a final No. 8 national ranking and a 35-6 win against Navarro College in the Salt City Bowl ... had a 24-yard TD reception in a 27-13 victory over Butler CC ... caught a 25-yard pass in a 61-21 win against Fort Scott CC ... collected honorable mention all-conference accolades in 2017 ... hauled in six passes for 51 yards and a TD as a freshman ... had two receptions against both Highland CC and Ellsworth CC that season ... two-way standout at tight end and defensive end for head coach Ryan Andrews at Shiloh High School in Snellville, Ga. ... enrolled at UTSA in January 2019.

Personal

Born June 10, 1998 ... has three sisters and one brother ... earned his bachelor's degree in multidisciplinary studies in May 2021 ... enjoys playing the piano at a local church and cooking in his spare time.



Charles Wiley • #2
Outside Linebacker • 6-3 • 255 • Sr.-1L
Stockbridge, Ga.
(Stockbridge HS/Mississippi)

Senior (2020)

Honorable mention All-Conference USA performer ... played in all 12 contests and made 11 starts at outside linebacker ... registered 43 tackles, including 17 solo stops, a team-high 10 tackles for loss and a pair of sacks ... also posted four quarterback hurries, one fumble recovery and a pass breakup ... recorded a season-high eight tackles, including 3.5 TFL, at FAU (Oct. 31) ... had six stops, including one TFL, and a PBU at No. 15 BYU (Oct. 3) ... also made tackles and recovered a fumble versus Army (Oct. 17) ... posted 2.5 TFL, a 9-yard sack and a QB hurry in the 51-48 double-overtime win at Texas State (Sept. 12) ... had five stops and a pressure in the 37-35 victory over Middle Tennessee (Sept. 25) ... made five tackles, including a sack for a 10-yard loss, and a hurry in the 49-17 rout of North Texas (Nov. 28) ... registered four stops, including one behind the line, versus No. 16 Louisiana in the SERVPRO First Responder Bowl.

Prior to UTSA

Graduate transfer from Mississippi who will be eligible immediately in 2020 ... played in 33 games over three seasons for the Rebels and recorded 57 tackles, 12 tackles for loss, 5.5 sacks and six quarterback hurries ... tallied 27 tackles, TFL, three sacks and three QB hurries in 2019 ... posted 24 tackles, TFL, 2.5 sacks and two QB hurries in 2018 ... registered six tackles, 1.0 TFL and one QB hurry as a redshirt freshman in 2017 ... consensus 4-star prospect by the major recruiting services at Stockbridge High School ... as a senior, racked up 32 tackles and 16.5 sacks to lead Stockbridge to a 12-1 season ... named the Southside Defensive Player of the Year by the Atlanta Journal-Constitution ... named to USA Today and Atlanta Journal-Constitution All-State teams ... selected to the AJC's Super 11 team ... recorded 57 tackles and 18 sacks as a junior.

Personal

Born May 18, 1998 ... son of Wayne and Kandi Wiley.



Julon Williams • #19
Wide Receiver • 5-9 • 190 • Jr.-1L
Converse, Texas
(Judson HS/Houston)

Redshirt Sophomore (2020)

Appeared in nine contests in his first season with the Roadrunners ... had five receptions for 22 yards ... caught an 11-yard pass in the 52-21 rout of UTEP (Nov. 14) ... completed an 8-yard pass to Frank Harris and had a 10-yard grab in the 27-26 win over Louisiana Tech (Oct. 24) ... also returned a pair of kickoffs in the 51-48 double-overtime win at Texas State (Sept. 12) with a long of 17.

Prior to UTSA

Transfer from Houston ... appeared in a pair of contests for the Cougars as a true freshman in 2018 ... had two receptions for 57 yards, including a 48-yarder, in Houston's win over Texas Southern ... had a catch in the victory against Arizona ... did not see any action as a redshirt freshman in 2019 ... standout dual-threat quarterback at perennial powerhouse Converse Judson in 2014-17 ... threw for 6,715 yards and 60 touchdowns and rushed for 3,369 yards and 58 touchdowns while logging a 42-12 record as a starter during his career ... threw for 2,074 yards and 19 touchdowns while rushing for 815 yards and 14 more scores as a senior ... earned all-district accolades and led the Rockets to the playoffs in all four seasons, including the state semifinals as a freshman and a sophomore.

Personal

Born Feb. 3, 2000 ... younger brother of former UTSA running back and graduate assistant Jarveon Williams ... economics major.



Monte Williams • #69
Offensive Line • 6-2 • 310 • So.-1L
Mesquite, Texas
(Horn HS)

Freshman (2020)

Appeared in pair of games in his true freshman season ... saw action in the 51-48 double-overtime win at Texas State (Sept. 12), helping UTSA rush for 330 yards and total 499 yards of offense ... also played in the 52-21 rout of UTEP (Nov. 14), helping the offense tally 600 yards.

Prior to UTSA

Two-time all-district offensive lineman for head coach Chris Hudler at Mesquite Horn High School ... garnered first-team All-District 11-6A accolades as a senior ... helped pave the way for an offense that churned out 1,802 yards and 26 touchdowns on the ground ... was credited with 75 pancake blocks and graded out at 97% in 10 games in 2019 ... recorded 12 pancake blocks against both Tyler John Tyler and Arlington ... had nine pancakes versus North Mesquite and Cedar Hill ... first-team all-district performer as a junior in 2018 when he helped the Jaguars advance to the third round of the Class 6A Division II playoffs ... also played on varsity as a sophomore and helped Horn win a district championship and reach the second round of the Class 6A Division I playoffs ... also a member of the track & field team.

Personal

Born Dec. 7, 2001, in Dallas ... plans to major in business management.



Rashad Wisdom • #0
Safety • 5-9 • 205 • Jr.-2L
Converse, Texas
(Judson HS)

Sophomore (2020)

First-Team All-Conference USA honoree ... Dave Campbell's Texas Football All-Texas College First Team pick ... picked off a UTSA record-tying four passes, which was tied for most in C-USA ... led UTSA and ranked second in the league with 95 total tackles ... recorded a team-best 60 solo stops, 2.5 tackles for loss, a pair of forced fumbles and a pass breakup ... registered 10 tackles, including 1.5 TFL, and returned an interception 81 yards for a touchdown for his second career pick-six, which is tied atop the program's all-time list, in the 51-48 double-overtime victory against Texas State (Sept. 12) ... named Jim Thorpe Award Player of the Week and C-USA Defensive Player of the Week after posting nine tackles and causing two fumbles in the 52-21 win over UTEP (Nov. 14) ... logged a career-high 13 tackles, including one behind the line, versus FAU (Oct. 31) ... matched his career high with 13 stops against No. 16 Louisiana in the SERVPRO First Responder Bowl (Dec. 26) ... posted 10 tackles and a PBU in the 27-26 victory over Louisiana Tech (Oct. 24) ... turned in nine tackles in the 24-10 win against SFA (Sept. 19) ... C-USA Commissioner's Honor Roll member.

Freshman (2019)

C-USA All-Freshman Team selection as a defensive back ... made all 12 starts at safety as a true freshman ... registered 44 total tackles, 31 solo stops, 5.5 tackles for a loss, a pair of sacks and one quarterback hurry in his debut campaign ... picked off his first career pass and returned it 34 yards for a touchdown in the win over Rice (Oct. 19) ... tallied a season-high 10 tackles and forced a fumble against Florida Atlantic (Nov. 23) ... had six tackles against Army (Sept. 14) ... recorded four tackles in the win at UTEP (Oct. 5) ... also had four tackles against North Texas (Sept. 21) and UAB (Oct. 12) ... came up with his first career fumble recovery to go along with three stops versus Louisiana Tech (Nov. 30) ... caught a 22-yard pass from Lucas Dean on a fake punt play for a first down against Army (Sept. 14) ... C-USA Commissioner's Honor Roll member.

Prior to UTSA

Posted 218 tackles, seven interceptions, 14 pass breakups, four fumble recoveries and a pair of forced fumbles during his three-year career at Converse Judson ... honorable mention all-state and unanimous first-team All-District 27-6A selection as a senior under head coach Sean McAuliffe ... tallied 83 tackles (43 solos), three interceptions, including two that were returned for touchdowns, six PBUs, one forced fumble and an 87-yard fumble return his final season ... versatile athlete who also rushed for 161 yards and three TDs and caught four passes for 135 yards and a score ... helped lead the Rockets to a 13-1 record, a district championship and the Class 6A Division I quarterfinal round of the playoffs in 2018 ... first-team all-district and honorable mention all-state selection as a junior ... posted 82 tackles, two interceptions, including one returned for a TD, a pair of pass breakups and a fumble recovery in 2017 ... also rushed for 301 yards and six TDs that season ... helped the Rockets to a 10-2 record and the area round of the playoffs as a junior ... collected first-team all-district accolades as a sophomore ... registered 53 tackles, six PBUs, two interceptions, two fumble recoveries, including one that was returned for a score, and one forced fumble in 2016 ... Dave Campbell's Texas Football Top 300 prospect ... enrolled at UTSA in January 2019.

Persona

Born June 6, 2001 ... son of Richard and Diana Wisdom ... father played for the United States 16U squad at the 1989 FIFA World Cup ... cyber security major.



Tariq Woolen • #3
Cornerback • 6-4 • 205 • Sr.-3L
Fort Worth, Texas
(Arlington Heights HS)

Redshirt Junior (2020)

Appeared in 11 contests and made seven starts at cornerback ... registered 35 tackles, including 20 solo stops, 2.5 tackles for loss and 1.5 sacks ... also posted four pass breakups, two quarterback hurries and one interception ... earned the start in the season opener and logged five tackles, including sack for a 10-yard loss, and one QB hurry in the 51-48 double-overtime win at Texas State (Sept. 12) ... made five stops and broke up four passes in the 24-10 win over SFA (Sept. 19) ... had five tackles and his first career interception in the 37-35 victory against Middle Tennessee (Sept. 25) ... turned in a season-high six stops against No. 16 Louisiana in the SERVPRO First Responder Bowl (Dec. 26) ... had five tackles and a pressure in the 49-17 rout of North Texas (Nov. 28) ... made four stops at No. 15 BYU (Oct. 10) ... posted three tackles, including one behind the line, in the 23-20 road win over Southern Miss (Nov. 21).

Redshirt Sophomore (2019)

Saw action in nine games and earned three starts at wide receiver ... spent majority of the season on offense before making the move to cornerback in the final weeks ... caught nine passes for 105 yards ... averaged 11.7 yards per reception ... had two catches for 33 yards, including a 19-yarder, in the 31-27 victory over Rice (Oct. 19) ... was on the receiving end of a pair of passes for 16 yards in the 26-16 win at UTEP (Oct. 5) ... had two receptions for 14 yards versus UAB (Oct. 12) ... had a seasonlong 25-yard catch at North Texas (Sept. 21) ... caught a 10-yard pass in the 356-7 win against UIW (Aug. 31).

Redshirt Freshman (2018)

Played in 12 games with three starts ... recorded 15 catches for 158 yards and one touchdown ... hauled in three catches for 51 yards, including a season-long 33-yarder, in the season opener at Arizona State (Sept. 1) ... was on the receiving end of a pair of passes in the 25-21 victory over Texas State (Sept. 22) ... had three receptions for 33 yards, including a 15-yard TD in the season finale versus North Texas (Nov. 24) ... recorded a 23-yard catch in the 20-3 triumph at Rice (Oct. 6) ... grabbed two passes for 20 yards versus Louisiana Tech (Oct. 13).

Freshman (2017)

Redshirted ... Conference USA Commissioner's Honor Roll member.

Prior to UTSA

Had a team-leading 31 receptions for 536 yards (17.3 avg.) and 10 touchdowns en route to first-team All-District 7-5A honors as a senior ... helped lead the team to an 11-1 record as a junior ... also an all-district performer in basketball who was tabbed Newcomer of the Year as a junior ... coached by Phil Young ... member of the track & field team.

Persona

Born May 2, 1999 ... son of Jerome Woolen and Nola Davis ... has one sister and one brother ... earned his bachelor's degree in multidisciplinary studies in May 2021.

NEWCOMERS



Kevorian Barnes • #31
Running Back • 5-10 • 195 • Fr.-HS
San Augustine, Texas
(San Augustine HS)

Prior to UTSA

Four-year letterman and three-year team captain for head coach Marty Murr at San Augustine High School in East Texas ... piled up more than 4,000 rushing yards during his prep career ... helped the Wolves win their region and advance to the state semifinal round three times ... three-time all-district performer ... topped 1,000 yards on the ground for the third straight season as a senior in 2020 ... rushed for 2,197 yards and 29 touchdowns on 142 carries as a junior ... averaged 15.5 yards per rush and 156.9 yards per game ... also caught seven passes for 131 yards and a pair of scores in 2019 ... racked up 321 yards and six TDs on the ground in an 84-46 area-round playoff win over Normangee ... registered 70 tackles, 10 PBUs and two interceptions as a junior ... rushed for 1,053 yards and 16 TDs as a sophomore ... 3-star prospect by 247Sports and ESPN ... also competed for the track & field, baseball, basketball and powerlifting teams ... helped the Wolves to a pair of state track & field meet appearances, including a state title in the 4x200-meter relay ... member of the National Honor Society and National Society of High School Scholars ... on track to graduate in the top 10 of his senior class.

Personal

Aug, 10, 2003, in Nacogdoches, Texas \dots son of Kevon and Latasha Barnes \dots plans to major in business.



Tre'Von Bradley • #81
Wide Receiver • 6-1 • 185 • Jr.-TR
Cleburne, Texas
(Cleburne HS/Houston)

Prior to UTSA

Transfer wide receiver who played in 31 career games at Houston in 2018-20 ... had 37 catches for 613 yards during his career with the Cougars ... caught 18 passes for 228 yards in just six games in 2020 ... piled up 76 receiving yards on six receptions against UCF ... posted 16 receptions for 326 yards as a redshirt sophomore in 2019 ... was on the receiving end of three passes for 59 yards in 2018 ... honorable mention Class 5A all-state performer at Cleburne High School ... racked up 4,061 yards of total offense and 49 total touchdowns as a senior ... threw for 2,247 yards and 23 TDs and rushed for 1,814 yards and 26 scores on 201 carries in 2016 ... named 2016 District 9-5A MVP and 2016 All-Johnson County MVP ... regional qualifier in track & field ... 3-star recruit by 247Sports and Rivals ... rated the No. 16 athlete in the state of Texas by Rivals for the class of 2017.



Brandon Brown • #90
Defensive Line • 6-2 • 305 • Fr.-TR
Katy, Texas
(Morton Ranch HS/Tulane)

Prior to UTSA

Transfer from Tulane who appeared in one game for the Green Wave as a true freshman in 2020 ... recorded a solo tackle against Temple ... finished his senior season at Morton Ranch High School with 87 total tackles, (51 solo), seven sacks, three forced fumbles and four quarterback hurries... had 52 tackles (39 solo), nine sacks, two forced fumbles and a fumble recovery en route to first-team all-district accolades as a junior ... 3-star prospect by 247Sports.



Clifford Chattman • #10
Safety • 6-5 • 190 • Sr.-TR
New Orleans, La.
(McDonogh 35 HS/Texas A&M)

Prior to UTSA

Graduate transfer from Texas A&M who will have immediate eligibility ... posted 35 tackles (19 solo), six pass breakups, one interception and a fumble recovery in 25 career games with the Aggies ... played in 12 contests as a redshirt junior in 2019, making three starts at nickel ... registered a career-high 10 tackles against Alabama ... made four stops and an interception against Ole Miss ... had four tackles and broke up a pass against New Mexico State as a true freshman in 2016 ... recovered a fumble on a kickoff in A&M's win over Tennessee ... standout prep performer for head coach Wayne Reese at McDonogh 35 High School in New Orleans ... 4-star prospect by ESPN ... 3-star by 247Sports, Scout and Rivals ... also played basketball in high school.

Personal

Born May 23, 1997, in New Orleans, La., ... son of Clifford Chattman and Dwanda Sam ... has one brother, Vernal Sam, and a sister, Dernika Sam ... earned his bachelor's degree from Texas A&M in December 2020.



Denzel Feaster • #20
Inside Linebacker • 6-3 • 225 • Sr.-TR
Austin, Texas
(Manor HS/Kansas)

Prior to UTSA

Graduate transfer from Kansas who will have immediate eligibility ... second-team Academic All-Big 12 selection in 2019 ... played in 30 career contests for the Jayhawks in 2015-20 ... registered 36 total tackles, 2.5 tackles for loss, two forced fumbles and a pair of fumble recoveries during his career ... earned five starts in 2020 and posted 20 tackles, including 16 solo stops ... all-district performer for head coach Sadd Jackson at Manor High School near Austin ... earned first-team All-District 17-5A accolades in 2014 after he recorded 30 tackles, 3.0 tackles for loss, five pass breakups, one interception, a forced fumble and a fumble recovery ... collected second-team all-district honors at quarterback as a junior in 2013 ... also played basketball for the Mustangs.

Personal

Son of Ella and Hayward Feaster ... has one brother, Isaiah ... earned his bachelor's degree in liberal arts and sciences from Kansas in May 2019.



Karch Gardiner • #32
Wide Receiver • 5-9 • 180 • So.-TR
El Paso, Texas
(Del Valle HS/Arkansas)

Prior to UTSA

Transfer from Arkansas, where he saw action against San Jose State in 2019 and versus Mississippi State in 2020 ... four-year letterwinner at Del Valle High School in El Paso ... recorded 103 total tackles over his high school career, with 35 stops coming as a senior in 2018 ... registered eight interceptions and 30 passes defended as a Conquistador ... had five picks as a junior ... hauled in 137 receptions for 2,139 yards and 28 touchdowns during his prep career as a receiver ... posted 62 catches for 948 yards and 14 TDs as a senior ... caught 66 passes for 1,046 yards and 14 scores as a junior ... also lettered in basketball.



Ronnie Garza • #79
Offensive Line • 6-6 • 295 • Fr.-HS
Edinburg, Texas
(Vela HS)

Prior to UTSA

Three-year starter on the offensive line for head coach John Campbell at Edinburg Vela High School ... 2020 Whataburger Super Team selection ... All-South Texas Super Team pick ... McAllen Monitor All-Area Lineman of the Year ... first-team all-district and all-city performer ... second-team academic all-state pick ... helped guide the SaberCats to the District 31-6A title and state playoffs as a senior ... first-team all-city and first-team All-District 31-6A performer at offensive tackle as a junior in 2019 ... named second team all-area ... has not allowed a sack during his last two prep seasons ... helped Vela advance to the third round of the playoffs as a junior ... second-team THSCA All-State Academic Team selection ... 3-star prospect by 247Sports, ESPN and Rivals ... Dave Campbell's Texas Top 300 selection ... National Honor Society member.

Persona

Born May 4, 2003, in Edinburg, Texas ... son of Reynaldo and Mirella Garza, has one sister, Monica ... plans to major in kinesiology.



River Gordon • #72
Offensive Line • 6-4 • 305 • Fr.-HS
Mansfield, Texas
(Mansfield HS)

Prior to UTSA

Three-year veteran on the offensive line at Mansfield High School ... all-district selection as a junior in 2019 ... versatile lineman who saw action primarily at guard ... 3-star prospect by 247Sports.

Personal

Born Jan. 28, 2003, in Arlington, Texas ... son of Alan and Ashley Gordon ... has two brothers, Cade and Jhett ... plans to major in business.



Caden Holt • #32 Inside Linebacker • 6-1 • 215 • Fr.-HS New Braunfels, Texas (Canyon HS)

Prior to UTSA

Three-year starter on the defense for head coach Joe Lepsis at New Braunfels Canyon High School ... District 12-5A D-I Defensive MVP as a senior ... selected for the San Antonio Sports All-Star Game ... recorded 95 tackles (61 solo), eight tackles for loss, three sacks, two forced fumbles, a pair of fumble recoveries and a pass breakup during his final campaign ... helped the Cougars make a remarkable turnaround from 0-10 in 2019 to a 10-2 record, a District 12-5A-I title and a trip to the playoffs in 2020 ... made the transition from noseguard to linebacker during his junior campaign ... posted 70 tackles and three sacks as a junior en route to honorable mention all-district accolades ... 3-star prospect by 247Sports and ESPN.

Personal

Born Sept. 9, 2002, in San Antonio, Texas ... son of Scott and Kirsten Holt ... has two brothers, Chase and Conor.



JaCorey Hyder • #34
Tight End • 6-3 • 245 • Fr.-HS
Woodville, Texas
(Woodville HS)

Prior to UTSA

Four-year letterman and three-year starter for head coach Ty Robinson at Woodville High School in East Texas ... helped the Eagles post a combined 29-6 record during his final three seasons, the most successful three-year stretch in school history ... two-way star as a senior in 2020 ... caught 50 passes for 921 yards and 11 touchdowns and was named first-team all-district at wide receiver ... had 25 tackles, four tackles for loss, three pass breakups and a quarterback hurry during his final campaign on defense ... registered 94 tackles, eight TFL, three sacks and two interceptions as a junior ... posted 75 tackles, three TFL and a trio of PBUs as a sophomore en route to second-team all-district honors ... named the district's newcomer of the year as a freshman ... 3-star prospect by 247Sports, ESPN and Rivals ... Dave Campbell's Texas Top 300 selection ... also played basketball and competed for the track & field team.

Personal

Born June 27, 2003, in Woodville, Texas ...son of Tommy Hyder and Thalia Rigsby ... has two brothers, Jaylon and Jacob ... plans to major in finance or marketing.



Malik Jones • #18
Outside Linebacker • 6-2 • 190 • So.-TR
Grenada, Miss.
(Grenada HS/Mississippi Gulf Coast CC)

Prior to UTSA

Transfer from Mississippi Gulf Coast Community College who will have three years of eligibility remaining ... earned first-team All-MACCC South Division honors in 2020 ... posted 45 tackles, three tackles for loss and four pass breakups as a sophomore ... made 12 tackles and broke up a pass in a 42-25 win over Pearl River CC ... had eight stops and three PBUs in a 31-3 victory against East Central CC ... registered 67 tackles, seven TFL, four fumble recoveries, one forced fumble and an interception as a freshman in 2019 ... received the MACJC All-Academic Award ... 3-star prospect by 247 Sports and ESPN ... tallied 91 tackles, 11 tackles for loss, two forced fumbles and a recovery as a senior at Grenada High School ... all-district performer ... posted 95 tackles, eight TFL, two sacks, a pair of interceptions and a forced fumble as a junior ... also played basketball and averaged 10.1 points and 5.4 rebounds per game.



Ethan Laing • #91

Punter • 5-11 • 190 • Fr.-HS

Boerne, Texas
(Champion HS)

Prior to UTSA

Prepped at Boerne Champion High School for coach Keith Kaiser ... played running back for three years, linebacker as a freshman and punted for Boerne Champion all four years ... named first-team academic all-state.

Persona

Full name is Ethan Williams Laing ... born June 16, 2002, in Boerne, Texas ... son of Linda and Stan ... has a brother, Noah and a sister, Courtney ... Courtney played basketball at UTSA in 2010 ... interested in majoring in criminal justice.



Luke Lapeze • #76
Offensive Line • 6-5 • 305 • Fr.-HS
Humble, Texas
(Summer Creek HS)

Prior to UTSA

Four-year letterman at Summer Creek High School in the Greater Houston Area ... starter on the offensive line for his final three seasons ... earned second-team All-District 22-6A accolades as a junior ... named the team's offensive lineman of the year as a sophomore and junior ... saw action at center, guard and tackle ... helped the Bulldogs reach the second round of the playoffs his freshman year and the third round as a sophomore ... 3-star prospect by 247 Sports.

Personal

Born Nov. 7, 2002, in Humble, Texas ... son of Keith and Christy Lapeze ... plans to major in education.



Caleb Lewis • #54

Outside Linebacker • 6-3 • 225 • Fr.-HS

Cibolo, Texas
(Steele HS)

Prior to UTSA

All-district outside linebacker for head coach David Saenz at Steele High School ... earned first-team All-District 27-6A honors in 2020 ... registered 110 tackles, 35 tackles for loss, six sacks, four forced fumbles, two fumble recoveries and a pass breakup as a senior ... helped the Knights to nine wins and the regional final round of the Class 6A D-I playoffs ... logged 15 tackles in a 42-27 victory against Wagner ... had 11 stops versus Smithson Valley and Life Christian Academy ... posted 54 tackles, 11 tackles for loss, four sacks, two forced fumbles, two fumble recoveries and a pair of PBUs as a junior ... played in the San Antonio Sports All-Star Game ... 3-star prospect by 247Sports.



De'Anthony Lewis • #30
Running Back • 6-1 • 195 • Fr.-HS
Converse, Texas
(Judson HS)

Prior to UTSA

All-state running back for head coach Rodney Williams at Converse Judson High School ... rushed for 3,698 yards and 45 touchdowns during his prep career ... named 2020 District 27-6A Offensive Player of the Year ... San Antonio Express-News All-Area Team pick ... rushed for 1,240 yards and 11 touchdowns on 121 carries ... also caught 12 passes for 159 yards as a senior to help the Rockets advance to the playoffs ... second-team all-state performer as a junior ... piled up 1,864 yards and 27 TDs on the ground in 2019 ... topped 100 rushing yards in 10 contests ... had 164 receiving yards and a pair of scores ... averaged 24.4 yards per kickoff return ... helped Judson to a 12-2 record and a Class 6A D-I state quarterfinal appearance in 2019 ... had 491 rushing yards as a sophomore ... Dave Campbell's Texas Football Top 300 selection ... 3-star prospect by 247Sports, ESPN and Rivals.



Kennedy Lewis • #85
Wide Receiver • 6-3 • 190 • Fr.-TR
Melissa, Texas
(Melissa HS/Texas)

Prior to UTSA

Transfer wide receiver from Texas who will have three years of eligibility remaining ... appeared in two games as a true freshman in 2019 ... had a 37-yard catch versus Rice ... recorded 47 receptions for 753 yards (16.0 avg.) and 10 touchdowns as a senior at Melissa High School ... part of an offense that averaged 38.9 points per game in 2018 ... helped the Cardinals to an 8-4 record and an appearance in the Class 4A D-I area playoffs ... honorable mention all-state performer as a junior ... first-team All-District

5-4A II selection in 2017 ... had 48 catches for 1,099 yards (22.9 avg.) and 11 TDs that season ... part of an offense that averaged 43.2 points per game, including six games of 50 or more ... helped Melissa to a 12-2 overall record, including the district crown with a 5-0 mark, and an appearance in the 4A D-I quarterfinals ... second-team all-district as a sophomore in 2016 ... recorded 11 receptions for 297 yards and five touchdowns that year ... helped Melissa to a 9-4 overall record and an appearance in the 4A D-II area playoffs ... consensus 3-star prospect.



Eddie Lee Marburger • #12
Quarterback • 6-1 • 205 • Fr.-HS
McAllen, Texas
(Sharyland Pioneer HS)

Prior to UTSA

Record-setting quarterback for head coach Tom Lee at Sharyland Pioneer High School ... 2020 Whataburger Super Team selection ... All-South Texas Super Team Player of the Year ... District 16-5A D-II West Zone Most Valuable Player ... honorable mention academic all-state ... became the Rio Grande Valley's all-time passing touchdowns leader on Dec. 11 after throwing the 88th passing TD of his prep career ... passed for 8,966 yards and rushed for 2,381 yards during his four years ... completed 203 of 306 passes for 3,365 yards and 36 TDs and rushed 131 times for 1,177 yards and 26 scores as a senior ... helped the Diamondbacks to the District 16-5A-II Championship and the regional final round of the playoffs ... topped 400 passing yards in six of his nine contests ... passed for 444 yards and four TDs and ran for 247 yards and six scores in a 77-64 regional semifinal victory against Georgetown Eastview ... had 460 yards and six touchdowns through the air and 104 yards and a pair of scores on the ground in the 56-53 regional final setback to Liberty Hill ... completed 23 of 28 passes for 406 yards and five TDs in a 54-47 playoff win over Marble Falls ... threw for 440 yards and three touchdowns in a win over Mission Veterans Memorial ... passed for 428 and four TDs in a victory against Rowe ... finalist for the Dave Campbell's Texas Football Mr. Texas Football High School Player of the Year Award ... passed for 4,505 yards and 58 touchdowns and ran for 1,009 yards and 16 TDs as a junior in helping Sharyland Pioneer to an 11-2 record, a district title and the regional semifinal round of the playoffs ... first-team all-state selection in 2019 ... Dave Campbell's Top 300 selection ... 3-star prospect by 247Sports, ESPN and Rivals.

Personal

Born July 10, 2002, in Edinburg, Texas ... son of Lance Marburger and Rene and Rachelle Torres ... has one brother, Bo, and a sister, Robbie.



Lamonte McDougle • #33

Defensive Line • 6-0 • 290 • Jr.-TR

Pompano Beach, Fla.

(Deerfield Beach HS/Washington State)

Prior to UTSA

Played the 2019 season at Washington State ... as a redshirt sophomore in 2019 – after a redshirt year in 2018 – appeared in all 13 games, one as a starter ... recorded 14 tackles with 2.5 for loss ... recovered one fumble and blocked one field goal ... made two tackles against Northern Colorado ... recovered a fumble at Houston ... shared a tackle-for-loss against UCLA ... made three tackles including one for loss and blocked a field goal attempt at Cal ... made one stop against Stanford...made two tackles and shared a tackle-for-loss at Washington ... made first start at WSU, recorded season-high five tackles against Air Force in the Cheez-It Bowl ... redshirted the 2018 season ... opened his career at West Virginia, where he earned freshman All-America honors by ESPN.com ... played in all 13 games for the Mountaineers in 2017 with 23 tackles, including four for a loss, two sacks, one forced fumble and one fumble recovery ... Prepped at Deerfield Beach High School, where he was rated as the ninth-best defensive tackle in Florida as a senior ... earned 3A All-State first-team honors as a junior.

Personal

Dad, Stockar, played on the offensive line at Oklahoma (1998-99) ... uncle, Jerome McDougle, played at Miami before enjoying a successful career with the Philadelphia Eagles.



Trey Moore • #56
Outside Linebacker • 6-2 • 250 • Fr.-HS
Spring Branch, Texas
(Smithson Valley HS)

Prior to UTSA

District 27-6A Defensive Player of the Year as a senior for head coach Larry Hill at Smithson Valley High School ... San Antonio Express-News All-Area Team pick ... honorable mention academic all-state ... recorded 70 tackles, 19 tackles for loss, eight sacks, 16 quarterback hurries, five pass breakups, three forced fumbles, two fumble recoveries and three blocked kicks in 2020 ... helped the Rangers advance to the area round of the Class 6A D-1 playoffs ... recorded 39 tackles and five sacks as a junior ... played in the San Antonio Sports All-Star Game.



Xavier Player • #35
Cornerback • 6-0 • 175 • Fr.-TR
Cibolo, Texas
(Steele HS/Oklahoma State/Blinn CC)

Prior to UTSA

Transfer from Blinn College ... appeared in one game as a true freshman for Oklahoma State in 2019 and redshirted the season ... 3-star prospect by 247Sports, ESPN and Rivals for head coach David Saenz at Steele High School, where he helped the Knights to 45 victories during his prep career ... racked up 48 total tackles, defended four passes, recovered two fumbles and logged one interception as a senior in 2018 ... Whataburger Super Team Defense and second-team all-district selection in his final campaign ... had six tackles and a pair of PBUs in the 2018 San Antonio Sports All-Star Game ... intercepted two passes and added nine PBUs and 37 tackles as a junior to help Steele reach the regional final round of the playoffs ... posted 16 stops, two PBUs and a fumble recovery of a defense that helped the Knights to a 14-2 record and to the 2016 Class 6A-II State Championship Game as a sophomore ... state meet qualifier for the track & field team ... member of KEY Club, Business Professionals of America ... first-team academic all-state selection.

Personal

Born Sept. 16, 2000, in San Antonio ... son of Harvey and Jonnell Player ... has two sisters, Jazzlin Gayden and Dominique McMillan, and a brother, Brian ... a cousin, Donald Driver, played wide receiver for the Green Bay Packers and another cousin, Anthony Brock, played for the Houston Gamblers of the USFL and for the Saskatchewan Roughriders of the CFL ... plans to major in psychology.



Dru Prox • #16
Inside Linebacker • 6-2 • 225 • Sr.-TR
Kaufman, Texas
(Kaufman HS/Kansas)

Prior to UTSA

Transfer from Kansas ... played in 26 games and drew seven starts during his four-year career with the Jayhawks ... recorded 78 tackles, including 58 solo stops, 6.5 tackles for loss and three sacks ... registered a career-high 11 tackles in games versus Coastal Carolina in both 2019 and 2020 ... turned in 10 tackles and forced a fumble against Boston College in 2019 ...all-state linebacker at Kaufman High School in the Dallas area ... district MVP as a senior ... helped lead the Lions to a district title and the third round of the playoffs ... tabbed the district's Defensive MVP as a junior ... earned four letters in track & field and was a state qualifier in the 400 meters.

Personal

Born Nov. 13, 1997, in Kaufman, Texas ...son of Brian and Aime Hadnot ...has four brothers, Dre, Dawson, Carter and Carson ... Dawson played football at Arkansas State.



Jalen Rainey • #24 Cornerback • 6-4 • 200 • Fr.-HS San Antonio, Texas (Brandeis HS)

Prior to UTSA

Three-year starter in the secondary for head coach David Branscom at Brandeis High School ... named to the San Antonio Express-News All-Area Team ... unanimous first-team all-district selection ... posted 29 tackles (21 solo) and an interception in nine games as a senior ... selected for the San Antonio Sports All-Star Game ... registered 55 tackles and picked off a pair of passes as a junior ... helped the Brancos to a 13-1 record, a district title and the regional final round of the playoffs in 2019 ... also helped Brandeis to the fourth round of the playoffs as a sophomore ... 3-star prospect by 247 Sports and ESPN ... Dave Campbell's Texas Top 300 selection ... also an accomplished hurdler for the track & field team.

Personal

Born Sept. 18, 2002, in San Antonio ... son of Harold Rainey and Amanda Botello ... has four sisters, Amber, Tiffany, Madison and Mikayla ... plans to major in business.



Robert Rigsby • #62
Offensive Line • 6-4 • 330 • Fr.-HS
Converse, Texas
(Judson HS)

Prior to UTSA

Standout offensive lineman for head coach Rodney Williams at Converse Judson High School ... two-time first-team all-district selection ... helped the Rockets reach the playoffs each season of his prep career ... named to the San Antonio Express-News All-Area Team as a senior ... second-team academic all-state ... helped pave the way for a rushing attack that averaged more than 240 yards per game in 2020 ... key part of an offensive line that helped the Rockets average 281.1 rushing yards and 200.9 passing yards per game his junior year ... helped Judson to a 12-2 record and the regional final round of the playoffs in 2019 ... member of the National Honor Society, student council and the FCA.

Personal

Born Jan 2, 2003, in Temple, Texas ... son of Gary and Stephanie Rigsby ...has one brother, Andrew, and a sister, Jessica ... plans to major in psychology.



Jimmori Robinson • #40
Outside Linebacker • 6-6 • 235 • So.-TR
Alexandria, Va.
(Hayfield Secondary HS/Monroe [N.Y.] College)

Prior to UTSA

Transfer from Monroe College in New Rochelle, N.Y., where the Mustangs did not have a 2020-21 season due to the COVID-19 pandemic ... starred as a freshman in 2019 at Dodge City (Kan.) Community College ... registered 20 tackles, including 10 tackles for loss ...posted three stops behind the line of scrimmage against both Iowa Western and Coffeyville and a pair of tackles for loss versus Ellsworth ... 3-star prospect by 247Sports, ESPN and Rivals, as well as the third-best edge defender and No. 19 overall JUCO prospect by 247Sports ... first-team all-state selection, all-region pick and unanimous all-conference honoree as a senior at Hayfield Secondary School in Fairfax, Va., after leading the state in sacks ... recorded 48 tackles, including 16 tackles for loss and 14 sacks, in 2018 ... also was a three-year letterman and all-district performer for the basketball team, averaging 13 points, nine rebounds and three assists per game as a senior after posting seven points and seven boards per contest as a junior.

Personal

Born June 29, 2000 \dots son of Akeshis Tugwell and Frederick Hazel \dots has one sister, Shanelle Gould.



Kamron Scott • #65
Offensive Line • 6-4 • 340 • Fr.-HS
Converse, Texas
(Judson HS)

Prior to UTSA

All-state offensive lineman for head coach Rodney Williams at Converse Judson High School ... helped the Rockets reach the playoffs each season of his prep career ... helped pave the way for a rushing attack that averaged more than 240 yards per game during his senior campaign ... key part of an offensive line that helped the Rockets average 281.1 rushing yards and 200.9 passing yards per game in 2019 ... helped Judson to a 12-2 record and the regional final round of the playoffs as a junior ... 3-star prospect by 247Sports, ESPN and Rivals ... Dave Campbell's Texas Top 300 selection.



Dre Spriggs • #24
Wide Receiver • 6-3 • 170 • Fr.-HS
San Antonio, Texas
(Harlan HS)

Prior to UTSA

Two-time first-team all-district wide receiver for head coach Eddie Salas at Harlan High School ... caught 38 passes for 662 yards and seven touchdowns as a senior in 2020 ... helped the Hawks qualify for the state playoffs for the second consecutive season ... had seven receptions for 166 yards and a pair of TDs in a win against Warren ... hauled in eight passes for 129 yards and a score versus Marshall ... posted 100 yards and two touchdowns on six catches in a victory over Stevens ... played in the San Antonio Sports All-Star Game ... had 21 receptions for 430 yards and 8 TDs in just seven games as a junior ... helped lead Harlan to a 12-1 record and the third round of the Class 5A playoffs in 2019 ... 3-star prospect by 247 Sports, ESPN and Rivals ... also plays basketball for the Hawks.



Ronald Triplette • #44

Defensive Line • 6-2 • 260 • Fr.-TR

Houston, Texas
(Shadow Creek HS/Kansas State)

Prior to UTSA

Transfer from Kansas State who will have four years of eligibility remaining ... did not appear in any games for the Wildcats in 2020 ... standout defender for head coach Brad Butler at Shadow Creek High School ... tallied 110 tackles with 30 tackles for loss and six sacks over the final two seasons of his prep career ... posted 57 tackles and 17.0 TFL as a senior to help lead the Sharks to a 16-0 record and the 2019 Class 5A Division I State Championship ... earned first-team all-district honors as a junior ... helped Shadow Creek to a 15-1 record and a state title game appearance ... 3-star prospect by 247Sports, ESPN and Rivals ... regarded as the 69th-best strongside defensive end in the Class of 2020 by 247Sports ... also competed for the Sharks' track & field team.

Personal

Born Nov. 20, 2001 ... son of Ronald Triplette and Valerie Williams ... has two brothers, Anthony and Noah ... a cousin, Arthur, played football at LSU.



Cameron Wilkins • #20
Inside Linebacker • 6-2 • 230 • Sr.-TR
Del Valle, Texas
(Del Valle HS/Missouri)

Prior to UTSA

Must sit out the 2021 season at UTSA due to NCAA transfer rules ... played the 2018-20 seasons at Missouri, where he logged 24 games over three seasons ... 2020: saw action in three games with seven tackles and one tackle for a loss ... 2019: saw action in 10 games as a sophomore, making a pair of starts ... ranked seventh on the team with 33 tackles, including four tackles for a loss and a sack ... had his sack and nabbed an interception at Vanderbilt, returning it 43 yards to the Commodore oneyard line ... added eight tackles with a half a tackle for a loss at Vanderbilt ... went for five tackles at Troy and had six against Ole Miss ... had two tackles for a loss vs. SEMO ... 2018: played in 11 games as a true freshman, excelling on special teams ... was named Brick Squad Lifter of the Year in the strength and conditioning program and was tabbed the Missouri Defensive Scout Team Player of the Year ... three-star prospect by Rivals.com who was rated as the nation's No. 35 linebacker ... also rated as a three-star prospect by 247Sports.com and ESPN, the latter of which rated him as the nation's No. 44 linebacking prospect ... recorded 24.0 tackles for loss over his sophomore and junior seasons ... all-district performer as a junior when he tallied 56 tackles, 11.0 tackles for loss and 2.5 sacks ... also ran the ball for 452 yards on 82 attempts with five scores ... competed in track & field, showing his athleticism in the 100m dash while throwing the shot put and discus ... was coached by Charles Burton.

Personal

Born April 7, 2000, in Austin, Texas ...son of Larue and Yolanda Wilkins ... plans to major in business.



Alex Wyant • #56
Offensive Line • 6-5 • 310 • Jr.-TR
Santa Ana, Calif.
(Foothill HS/Orange Coast College/UConn)

Prior to UTSA

Spent the 2020 season at UConn ... played two seasons at Orange Coast College in Costa Mesa, Calif., for head coach Bubba Gonzalez ... started 16 games in two years at OCC ... was a second-team all-conference selection in 2019 ... had 18 Pancake blocks in 2019 ... won the MIke Musso Award for Character in 2019 ... prepped at Foothill High School.

2020 SEASON REVIEW



«2020 UTSA STATISTICS»

SCHEDULE/RESULTS

Date	Opponent	Result	Score	Record	Time	Attend
Sept. 12 _	_at Texas State	W, 2OT	51-48	1-0	4:00	<i>7,</i> 500
Sept. 19 _	Stephen F. Austin	W	24-10	2-0	3:25	6,611
Sept. 25 _	Middle Tennessee *	W	37-35	3-0, 1-0	3:35	6,182
Oct. 03 _	at UAB *	L	13-21	3-1, 1-1	3:20	12,547
Oct. 10	at # 15 BYU	L	20-27	3-2	3:35	
Oct. 17	Army	L	16-28	3-3	3:17	7,887
Oct. 24	Louisiana Tech *	W	27-26	4-3, 2-1	3:37	6,114
Oct. 31	at Florida Atlantic *	L	3-24	4-4, 2-2	3:18	5,026
Nov. 14 _	UTEP *	W	52-21	5-4, 3-2	2:57	6,243
Nov. 21 _	at Southern Miss *	W	23-20	6-4, 4-2	3:12	
Nov. 28 _	North Texas *	W	49-17	7-4, 5-2	3:03	5,936
Dec. 26 _	vs. #16 Louisiana ^	L	24-31	7-5, 5-3	3:19	3,512
* ~ (LICA					

^{*}Conference USA game

[^] SERVPRO First Responder Bowl (Dallas)

SCORING POINTS PER GAME POINTS OFF TURNOVERS FIRST DOWNS RUSHING PASSING PENALTY RUSHING YARDAGE YARDS GAINED RUSHING YARDS LOST RUSHING RUSHING ATTEMPTS AVERAGE PER RUSH AVERAGE PER GAME TDS RUSHING PASSING YARDAGE COMP-ATT-INT AVERAGE PER PASS AVERAGE PER CATCH AVERAGE PER GAME TDS PASSING TOTAL OFFENSE TOTAL PLAYS	28.2 56 262 121 115 26 2,585 2,848 263 496 5.2 215.4 24 2,399 222-370-8 6.5 10.8	
POINTS OFF TURNOVERS FIRST DOWNS RUSHING PASSING PENALTY RUSHING YARDAGE YARDS GAINED RUSHING YARDS LOST RUSHING RUSHING ATTEMPTS AVERAGE PER RUSH AVERAGE PER GAME TDS RUSHING PASSING YARDAGE COMP-ATT-INT AVERAGE PER PASS AVERAGE PER GAME TDS PASSING TOTAL OFFENSE	56_ 262_ 121_ 115_ 26_ 2,585_ 2,848_ 263_ 496_ 5.2_ 215.4_ 24_ 2,399_ 222-370-8_ 6.5_ 10.8_ 199.9	3. 24: 11 10 10 3. 3. 2.26: 3.2. 4.5. 4 162. 1. 2,65.
FIRST DOWNS RUSHING PASSING PENALTY RUSHING YARDAGE YARDS GAINED RUSHING YARDS LOST RUSHING RUSHING ATTEMPTS AVERAGE PER RUSH AVERAGE PER GAME TDS RUSHING PASSING YARDAGE COMP-ATT-INT AVERAGE PER PASS AVERAGE PER CATCH AVERAGE PER GAME TDS PASSING TOTAL OFFENSE	262 121 115 26 2,585 2,848 263 496 5.2 215.4 24 2,399 222-370-8 6.5 10.8 199.9	24:11103:
RUSHING PASSING PENALTY RUSHING YARDAGE YARDS GAINED RUSHING YARDS LOST RUSHING RUSHING ATTEMPTS AVERAGE PER RUSH AVERAGE PER GAME TDS RUSHING PASSING YARDAGE COMP-ATT-INT AVERAGE PER PASS AVERAGE PER CATCH AVERAGE PER GAME TDS PASSING TOTAL OFFENSE	121	
PASSING PENALTY RUSHING YARDAGE YARDS GAINED RUSHING YARDS LOST RUSHING RUSHING ATTEMPTS AVERAGE PER RUSH AVERAGE PER GAME TDS RUSHING PASSING YARDAGE COMP-ATT-INT AVERAGE PER PASS AVERAGE PER CATCH AVERAGE PER GAME TDS PASSING TOTAL OFFENSE	115	
PENALTY RUSHING YARDAGE YARDS GAINED RUSHING YARDS LOST RUSHING RUSHING ATTEMPTS AVERAGE PER RUSH AVERAGE PER GAME TDS RUSHING PASSING YARDAGE COMP-ATT-INT AVERAGE PER PASS AVERAGE PER CATCH AVERAGE PER GAME TDS PASSING TOTAL OFFENSE	26 2,585 2,848 263 496 5.2 215.4 24 2,399 222-370-8 6.5 10.8	30 1,94 2,26 32: 45: 162. 162.
RUSHING YARDAGE YARDS GAINED RUSHING YARDS LOST RUSHING RUSHING ATTEMPTS AVERAGE PER RUSH AVERAGE PER GAME TDS RUSHING PASSING YARDAGE COMP-ATT-INT AVERAGE PER PASS AVERAGE PER CATCH AVERAGE PER GAME TDS PASSING TOTAL OFFENSE	2,585 2,848 263 496 5.2 215.4 24 2,399 222-370-8 6.5 10.8 199.9	1,94: 2,26: 32: 45: 4.: 162. 2,65:
YARDS GAINED RUSHING YARDS LOST RUSHING RUSHING ATTEMPTS AVERAGE PER RUSH AVERAGE PER GAME TDS RUSHING PASSING YARDAGE COMP-ATT-INT AVERAGE PER PASS AVERAGE PER CATCH AVERAGE PER GAME TDS PASSING TOTAL OFFENSE	2,848 263 496 5.2 215.4 24 2,399 222-370-8 6.5 10.8 199.9	
YARDS LOST RUSHING RUSHING ATTEMPTS AVERAGE PER RUSH AVERAGE PER GAME TDS RUSHING PASSING YARDAGE COMP-ATT-INT AVERAGE PER PASS AVERAGE PER CATCH AVERAGE PER GAME TDS PASSING TOTAL OFFENSE	263 496 5.2 215.4 24 2,399 222-370-8 6.5 10.8	323 457 4.5 162. 2,653
RUSHING ATTEMPTS AVERAGE PER RUSH AVERAGE PER GAME TDS RUSHING PASSING YARDAGE COMP-ATT-INT AVERAGE PER PASS AVERAGE PER CATCH AVERAGE PER GAME TDS PASSING TOTAL OFFENSE	496	45; 162. 10 10 2,65;
AVERAGE PER RUSH	5.2	4.: 162. 10 2,65:
AVERAGE PER GAME TDS RUSHING PASSING YARDAGE COMP-ATT-INT AVERAGE PER PASS AVERAGE PER CATCH AVERAGE PER GAME TDS PASSING TOTAL OFFENSE	215.4 24 2,399 222-370-8 6.5 10.8 199.9	162. 16 2,65:
TDS RUSHING	24 2,399 222-370-8 6.5 10.8 199.9	10 2,655
PASSING YARDAGE COMP-ATT-INT AVERAGE PER PASS AVERAGE PER CATCH AVERAGE PER GAME TDS PASSING TOTAL OFFENSE	2,399 222-370-8 6.5 10.8	2,65
COMP-ATT-INT AVERAGE PER PASS AVERAGE PER CATCH AVERAGE PER GAME TDS PASSING TOTAL OFFENSE	222-370-8 6.5 10.8 199.9	2,653 219-361-1
AVERAGE PER PASS AVERAGE PER CATCH AVERAGE PER GAME TDS PASSING TOTAL OFFENSE	6.5 10.8 199.9	219-361-1
AVERAGE PER CATCH AVERAGE PER GAME TDS PASSING TOTAL OFFENSE	10.8 199.9	
AVERAGE PER GAME TDS PASSING TOTAL OFFENSE	199.9	/.4
TDS PASSINGTOTAL OFFENSE		12.
TOTAL OFFENSE		
TOTAL OFFENSE	16	22
TOTAL PLAYS	4,984	4600
	866	
AVERAGE PER PLAY	5.8	5.0
AVERAGE PER GAMEKICK RETURNS: #-YARDS	415.3	383.3
KICK RETURNS: #-YARDS	29-508	29-669
PUNT RETURNS: #-YARDS	21-66	17-260
INT RETURNS: #-YARDS	11-147	8-80
KICK RETURN AVERAGE	17.5	23.
PUNT RETURN AVERAGE	3.1	15.0
INT RETURN AVERAGE	13.4	10.0
FUMBLES-LOST	10-4	20-8
PENALTIES-YARDS	84-803	71-664
AVERAGE PER GAME	66.9	55.3
PUNTS-YARDS	57-2,621	57-2,414
AVERAGE PER PUNT	46.0	42.4
NET PUNT AVERAGEKICKOFFS-YARDS	39.9	40.5
KICKOFFS-YARDS	66-3,823	61-3,568
AVERAGE PER KICK		
NET KICK AVERAGE	38.7	40.3
TIME OF POSSESSION/GAME	29:42	30:18
3RD-DOWN CONVERSIONS	78/179	66/163
3RD-DOWN PCT	44%	40%
4TH-DOWN CONVERSIONS		
4TH-DOWN PCT	53%	53%
SACKS BY-YARDS		
MISC YARDS	1	(
TOUCHDOWNS SCORED	41	40
FIELD GOALS-ATTEMPTS	17-20	11 - 10
ON-SIDE KICKS	0-1	0-:
red-zone scores	(42-47) 89%	(38-44) 869
red-zone touchdowns	(30-47) 64%	(28-44) 649
PAT-ATTEMPTS		
attendance	38,973	25,073
GAMES/AVG PER GAMENEUTRAL SITE GAMES	6/6,496	5/5,013

RECORD BREAKDOWN

Overall	7-5
Conference USA	5-2
Non-conference	2-3
Home	5-1
Away	2-3
Neutral	0-1
Day	5-5
Night	
Indoor	5-1
Outdoor	
Artificial surface	7-3
Natural grass	
Win coin toss	4-3
Lose coin toss	
Televised	7-5
Score first	3-2
Opponent scores first	4-3
Leading after 1st quarter	4-1
Trailing after 1st quarter	3-4
Tied after 1st quarter	0-0
Leading at half	5-0
Trailing at half	2-5
Tied at half	
Leading after 3rd quarter	6-0
Trailing after 3rd quarter	1-5
Tied after 3rd quarter	

SCORE BY QUARTERS

	<u>1 st</u>	2nd	<u>3rd</u>	<u>4th</u>	OT	<u>Total</u>
UTSA	29	125	83	92	10	339
Орр.	54	103	<i>7</i> 1	73	7	308

«2020 UTSA INDIVIDUAL STATISTICS»

RUSHING

Player	_G_	Att	_ Gain	Loss _	_ Net_	_Avg_	_TD .	_Long	_Avg/G
Sincere McCormick	11	249 _	_ 1490	23	1467	_ 5.9 _	_ 11	69_	133.4
Frank Harris	11 _	95	648	120	528	_ 5.6 _	_9_	71 _	48.0
Brenden Brady	6	50	246	7	239	_ 4.8 _	_ 1_	36 _	39.8
B.J. Daniels	12 _	23	129	0	129	_ 5.6 _	_ 2 _	52 _	10.8
Lowell Narcisse	_ 4	32	157	31	126	3.9 _	_0_	25	31.5
Kaedric Cobbs	11 _	11	56	0	_ 56 _	5.1 _	_ 1_	24	5.1
Brennon Dingle	12 _	5	48	7	41	8.2 _	_0_	26 _	3.4
Kadari Johnson	1	2	28	0	28	14.0_	_0_	23 _	28.0
De'Corian Clark	11 _	1	12	0	12	12.0 _	_0_	12	1.1
Josh Adkins	5	2	9	0	9	_ 4.5 _	_0_	8	1.8
Zakhari Franklin	10 _	1	8	0	8	_ 8.0 _	_0_	8	0.8
Joshua Cephus	12 _	2	0	13	13	6.5 _	_0_	0	1.1
Jordan Weeks	_ 2 _	8	17	36	19	2.4 _	_0_	9	9.5
Team	10	15	00	26	-26	-1.7	0_	00	-2.6
Total	12 _	_ 496 _	_ 2848_	263	2585	5.2 _	_24	71 _	215.4
Opponents	12	_ 457 _	_ 2268_	323	1945	4.3 _	_16	73 _	162.1

PASSING

Player	G_	Effic	Cmp-Att-Int	Pct	_ Yds _	_TD_	Lng	Avg/G
Frank Harris	11	129.41	159-250-6 _	_ 63.6 _	1630_	_ 12 _	_54_	148.2
Lowell Narcisse	4_	142.73	35-56-0	62.5	417 _	_ 3	_ 34 _	104.2
Josh Adkins	_ 5 _	_ 133.27	18-33-0	_ 54.5 _	_ 270 _	_ 1	_48 _	54.0
Jordan Weeks	_ 2 _	48.95	9-27-1	_ 33.3 _	74	_ 0	_ 17 _	37.0
Team	_10	0.00	0-2-0	0.0	0	_ 0	_ 0	0.0
Sheldon Jones	_12	200.00	0-1-1	0.0	0	_ 0	_ 0	0.0
Julon Williams	9	167.20	1-1-0	100.0	8	0	8	0.9
Total	_12	_ 124.41	222-370-8 _	_ 60.0 _	_2399_	_ 16 _	_54_	_ 199.9
Opponents	_12	_ 136.46	219-361-11 _	_ 60.7 _	_2655_	_ 22 _	_ 75 _	_ 221.2

RECEIVING

Player	G	No	Yds	Avg_	_TD_	Long _	Avg/G
Joshua Cephus	12	58	547	9.4	5	35	45.6
Zakhari Franklin	10	49	694	14.2	7 _	52	69.4
Brennon Dingle	12	27	266	9.9	2 _	44	22.2
Sincere McCormick	11	20	131	6.6	0	30	11.9
Leroy Watson	12	14	176	12.6	0 _	26	14.7
Tykee Ogle-Kellogg	6	11	169	15.4	1_	54	28.2
Sheldon Jones	12	11	134	12.2	0	27	11.2
De'Corian Clark	11	8	58	7.2	1 _	15	5.3
Brenden Brady	6	7	48	6.9	0 _	18	8.0
Gavin Sharp	9	6	67	11.2	0 _	21	7.4
Julon Williams	9	5	22	4.4	0 _	11	2.4
Oscar Cardenas	12	3	46	15.3	0 _	21	3.8
Andrew McGowan	11	1	33	33.0	0	33	3.0
Frank Harris	11	1	8	8.0	0 _	8	0.7
B.J. Daniels	12	1	0	0.0	0	0	0.0
Total	12	222	2399	10.8	_ 16 _	54	199.9
Opponents	12	219	2655	12.1	_ 22 _	75	221.2

FIELD GOALS

Player	FGM-FGA_	Pct	1-19_	_20-29_	30-39	40-49	50-99	_ Lg _	Blk
Hunter Duplessis									

FG SEQUENCE	UTSA	OPPONENTS
Texas State	(27),(42),(29)	20
Stephen F. Austin	(28)	43,(32)
Middle Tennessee	(24),(27),(35)	
UAB		36
BYU	(39),(36)	-
Army	(50)	
Louisiana Tech	(21),(37),43	(27),(46),(22),(24)
FAU	(49)	(24),47
UTEP	(49)	21
Southern Miss		(37),(27)
North Texas	52	(23)
Louisiana	42,(20)	(31)

Numbers in (parentheses) indicate field goal was made.

TOTAL OFFENSE

I O I AL OI I L	IIJE					
Player	G	Plays_	Rush	Pass	_ Total_	Avg/G
Frank Harris	11	345	528	1630	2158	_ 196.2
Sincere McCormick	11	249	1467	0	1467	133.4
Lowell Narcisse	4	88	126_	417	543	135.8
Josh Adkins	5	35	9	270	279	55.8
Brenden Brady	6	50	239_	0	239 _	39.
B.J. Daniels	12	23	129	0	129	10.8
Kaedric Cobbs	11	11	56	0	56	5.1
Jordan Weeks	2	35	-19	74	55_	27.5
Brennon Dingle	12	5	41	0	41	3.4
Kadari Johnson	1	2	28	0	28	28.0
De'Corian Clark	11	1	12	0	12	1.1
Julon Williams	9	1	0	8	8	0.9
Zakhari Franklin	10	1	8	0	8	0.8
Joshua Cephus	12	2	13	0	13 _	1.1
Team	10	17	-26	0	-26	-2.6
Total	12	866	2585	2399	4984	_ 415.3
Opponents	12	818	1945	2655	4600	383.3

PUNT RETURNS

Player	No	Yds	Avg	TD	Long
Sheldon Jones	21	66	3.1	0	14
Total	21	66	3.1	0_	14
Opponents	17	266	15.6	1	01

KICK RETURNS

ridyer	140	ras	Avg	ID	Long
Brennon Dingle	21	401	19.1	0	43
Julon Williams	2	30	15.0	0	17
B.J. Daniels	2	36	18.0	0	19
Oscar Cardenas	1	10	10.0	0	10
Brenden Brady	1	3	3.0	0	3
Leroy Watson	1	13	13.0	0	13
Sheldon Jones	11	15	15.0	0	15
Total	29	508	17.5	0	43
Opponents	29	669	23.1	0	95

INTERCEPTIONS

Player	No.	Yds	_ Avg _	TD	Long
Rashad Wisdom	4	107	26.8	1_	81
Corey Mayfield Jr.	2	9	4.5	0	6
Antonio Parks	1	3	3.0	0	3
Trevor Harmanson	1	0	0.0	0_	0
Taria Woolen	1	0	0.0	0	0
Donyai Taylor	1	28	28.0	0	28
Clarence Hicks	1	0	0.0	0	0
Total	11	147	13.4	1	81
Opponents	8	80	10.0	1	60

ALL-PURPOSE

ALL-PURPUSE								
Player	G _	Rush _	Rec		_ KOR _	IR	Tot	Avg/G
Sincere McCormick		1467_			0	0	1598 _	145.3
Brennon Dingle	12	41	266	0	401 _	0_	708 _	59.0
Zakhari Franklin	10	8	694	0	0	0_	702 _	70.2
Frank Harris	- 11	528	8	0_	0	0	536	48.7
Joshua Cephus	12	-13	547	0_	0	0	534	44.5
Brenden Brady	6_			0_	3	0		48.3
Sheldon Jones	12_	0	134	66	15	0	215	17.9
Leroy Watson	12	0	176	0_	13	0	189	15.8
Tykee Ogle-Kellogg	6_	0	169	0_	0	0	169	28.2
B.J. Daniels	12	129	0_	0		0	165	13.8
Lowell Narcisse	4	126	0	0_	0	0	126	31.5
Rashad Wisdom	12_	0	0	0_	0	_ 107 _	107	8.9
De'Corian Clark	11	12	58	0	0	0	70	6.4
Gavin Sharp	9	0	67	0_	0	0	67	7.4
Oscar Cardenas	12	0	46			0_	56	4.7
Kaedric Cobbs	11	56	0	0	0			5.1
Julon Williams	9	0	22	0_	30	0		5.8
Andrew McGowan	11	0	33	0_	0		33	3.0
Kadari Johnson	1_	28	0	0_	0	0	28	28.0
Donyai Taylor	12	0	0	0_	0	_ 28 _		2.3
Corey Mayfield Jr.	12_	0	0	0	0		9	0.8
Josh Adkins	5_	9	0	0_	0	0	9	1.8
Antonio Parks	12	0	0	0_	0	3	3	0.2
Jordan Weeks	2	- 19	0	0_	0	0	19	-9.5
Team		-26	0	0	0	0	-26	-2.6
Total	12_	2585	2399	_ 66_	_ 508	147_	_ 5705 _	475.4
Opponents		1945	2655_	_266	_ 669	80	_ 5615 _	467.9

SCORING		1-		PATs		l			
Player	TD	FGs	Kick _	Rush	Rcv_	Pass	DXP	Saf	Points
Hunter Duplessis	0	17-20	40-41	0-0	0	0-0_	0	0	91
Sincere McCormick	11	0-0	0-0	0-0	0	0-0	0 _	0	66
Frank Harris	9	0-0	0-0	0-0	0	0-0	0	0	54
Zakhari Franklin	7	0-0	0-0	0-0	0	0-0	0 _	0	42
Joshua Cephus	5	0-0	0-0	0-0	0	0-0	0	0	30
Brennon Dingle	2	0-0	0-0	0-0	0	0-0	0	0	12
B.J. Daniels	2	0-0	0-0	0-0	0	0-0	0	0	12
Kaedric Cobbs	1	0-0	0-0	0-0	0	0-0	0 _	0	6
Brenden Brady	_ 1	0-0	0-0	0-0	0	0-0	0 _	0	6
De'Corian Clark	1	0-0	0-0	0-0	0	0-0	0	0	6
Rashad Wisdom	1	0-0	0-0	0-0	0	0-0	0 _	0	6
Tykee Ogle-Kellogg	_ 1	0-0	0-0	0-0	0	0-0	0	0	6
Team	0	0-0	0-0	0-0	0	0-0	0	1	2
Total	41	17-20	40-41 _	0-0	0	0-0	0	1	339
Opponents	_40 _	11-16	35-38	0-0	0	0-2	0	0	308

PUNTING

Player	No	Yds	Avg	Long	TB	FC	120 _	50+	
Lucas Dean	57	2621	46.0	67	4	10	27	21	0
Total	57	2621	46.0	67	4	10	27	21	_ 0
Oppopents	57	2/1/	12.1	63	2	14	14	0	

KICKOFFS

Player	No	Yds	Avg	TB _	_ ОВ	Retn	Net	_Yd Line
Hunter Duplessis	46	2633	57.2	15	1			
Everett Ornstein	20	1190	59.5	9	0			
Total	66	3823_	57.9	24	1	669	38.7_	26
Opponents	61	3568	58.5	24	1	508	40.3	24

«2020 UTSA DEFENSIVE STATISTICS»

				Tackles	3		Sacks	Pass Def	ense		Fumbles		Blkd	
##_	_ Player	GP-GS_	_ Solo	_Ast _	_Total _	TFL-Yds	No-Yds	Int-Yds _	_ BU	Qbh	_ Rcv-Yds	_ FF	Kick	_ Saf
0	_ Rashad Wisdom	12-10	60_	35	95	2.5-5		4-107	1_		·	2	·	
15	_ Trevor Harmanson	12-12	30_	43	73	9.0-31	1.0-4	1-0	3	7	1-0	1		
88 _	_Jamal Ligon	11-9	31 _	41	72	7.5-42	4.0-26		1_	4	2-0	2		
11	_ Kelechi Nwachuku	12-2	35 _	21	56				3					
4	_ Antonio Parks	12-10	32 _	18	50	4.0-9	·	1-3	2_	2	1-2	1		
9	_ Clarence Hicks	12-8	25 _	21	46	4.5-11		1-0	2	7		1		
96 _	_ Charles Wiley	12-11	17 _	26	43	10.0-46	2.0-19		1_	4	1-0			
26 _	_ Corey Mayfield Jr	12-12	30_	7	37	3.0-11	1.0-9	2-9	6_	1		1		
20 _	_ Tariq Woolen	11-7	20 _	15	35	2.5-12	1.5-11	1-0	4	2				
38 _	_ Tyler Mahnke	10-3	19 _	15	34	2.0-3			2	·	·	1		
98 _	_ Lorenzo Dantzler	12-9	18	13	31	5.5-36	1.0-2		1_	7	·	1	·	
99 _	_ Brandon Matterson	10-10	14 _	16	30	4.5-23	2.0-19			4	·	·		
21	_ Ken Robinson	9-5	13 _	15	28	1.0-2			3			1		
41 _	_ De'Marco Guidry	10-0	12 _	15	27	2.0-9	1.0-7	·			·	1	·	
24 _	_ SaVion Harris	8-2	13	13	26				1_					
45 _	_ DeQuarius Henry	12-1	8	14	22		1.0-6					1		
		12-0					2.0-11				2-10	1		
1	_ Jaylon Haynes	9-8	9 _	11	20	6.0-15	4.0-12	·		3				
							·				1-0			
49 _	Trumane Bell II	12-0					4.5-26			1				
94 _	_ Kevin Nelson	10-8	3 _	8	11				1_	1				
	_ Donyai Taylor						·							
23 _	_ Xavier Spencer													
	_ Solomon Wise		3 _	2	5	0.5-1								
	_ B.J. Daniels													
	_ Asyrus Simon	2-0												
57 _	_ Peter Gray	9-1	1	2	3	0.5-2	·						1	
22	Ryan Shockency						·							
27 _	Jarrett Preston													
6	_ Brennon Dingle													
	_ Leroy Watson													
	 _Walker Baty	7-0 <u></u>		1	1									
	_ Ahofitu Maka	11 - 11	1		1									
	_Je'Vaun Dabon													
	Oscar Cardenas													
	_ Avery Morris													
	_ De'Corian Clark													
	Joshua Cephus													
	Lucas Dean													
	_ Everett Ornstein													
	_ Sincere McCormick													
	Team													
	_ Total													
	_ Opponents													

«2020 UTSA STARTERS/CAPTAINS»

				Star	rters Sumi	mary					
Offense	QB	ТВ	WR	WR/TE	WR/	TE	LT	LG	С	RG	RT
at Texas State	Harris	McCormick	Jones	Dingle	Cephus	Watson	Rolfe	Pastucci	Maka	Osakwe	Burford
vs. Stephen F. Austin	Harris	McCormick	Jones	Dingle	Cephus	Watson	Oatis	Pastucci	Maka	Osakwe	Burford
vs. Middle Tennessee	Harris	McCormick	Jones	Dingle	Cephus	Watson	Burford	Pastucci	Maka	Davis	Oatis
at UAB	Adkins	McCormick	Franklin	Dingle	Cephus	Watson	Burford	Pastucci	Maka	Davis	Oatis
at #15 BYU	Harris	McCormick	Franklin	Dingle	Cephus	Watson	Burford	Allen	Maka	Davis	Hart
vs. Army	Narcisse	McCormick	Franklin	Jones	Cephus	Watson	Hart	Rolfe	Maka	Davis	Oatis
vs. Louisiana Tech	Harris	McCormick	Franklin	Jones	Cephus	Watson	Hart	Haynes	Maka	Davis	Oatis
at Florida Atlantic	Harris	McCormick	Franklin	Dingle	Cephus	Sharp	Burford	Haynes	Davis	Maka	Hart
vs. UTEP	Harris	Brady	Franklin	Jones	Cephus	Watson	Burford	Haynes	Davis	Allen	Hart
at Southern Miss	Harris	McCormick	Franklin	Cardenas	Cephus	Watson	Burford	Haynes	Maka	Davis	Hart
vs. North Texas	Harris	McCormick	Franklin	Dingle	Cephus	Watson	Burford	Haynes	Maka	Davis	Hart
vs. #16 Louisiana	Harris	McCormick	Franklin	Sharp	Cephus	Watson	Burford	Haynes	Maka	Davis	Hart
Defense	DL	NG	DL	LB	LB	LB	OLB	S	S	СВ	СВ
at Texas State	Gray	Haynes	Matterson	Harmanson	Mahnke	Henry	Taylor	Parks	Wisdom	Woolen	Mayfield Jr.
vs. Stephen F. Austin	Nelson	Haynes	Matterson	Harmanson	Ligon	Wiley.	Taylor	Harris	Wisdom	Woolen	Mayfield Jr.
Middle Tennessee	Nelson	Haynes	Matterson	Harmanson	Ligon	Wiley	Hicks	Harris	Wisdom	Woolen	Mayfield Jr.
at UAB	Dantzler	Nelson	Matterson	Harmanson	Ligon	Wiley	Hicks	Parks	Wisdom	Woolen	Mayfield Jr.
at BYU	Dantzler	Nelson	Matterson	Harmanson	Ligon	Wiley	Taylor	Parks	Nwachuku	Woolen	Mayfield Jr.
Army	Dantzler	Nelson	Matterson	Harmanson	Ligon	Wiley	Hicks	Parks	Nwachuku	Robinson	Mayfield Jr.
vs. Louisiana Tech	Dantzler	Haynes	Matterson	Harmanson	Ligon	Wiley	Taylor	Parks	Wisdom	Robinson	Mayfield Jr.
at Florida Atlantic	Dantzler	Nelson	Matterson	Harmanson	Mahnke	Wiley	Hicks	Parks	Wisdom	Robinson	Mayfield Jr.
vs. UTEP	Dantzler	Haynes	Nelson	Harmanson	Ligon	Wiley	Hicks	Parks	Wisdom	Robinson	Mayfield Jr.
at Southern Miss	Dantzler	Haynes	Nelson	Harmanson	Ligon	Wiley	Hicks	Parks	Wisdom	Robinson	Mayfield Jr.
vs. North Texas	Dantzler	Haynes	Matterson	Harmanson	Ligon	Wiley	Hicks	Parks	Wisdom	Woolen	Mayfield Jr.
vs. #16 Louisiana	Dantzler	Haynes	Matterson	Harmanson	Mahnke	Wiley	Hicks	Parks	Wisdom	Woolen	Mayfield Jr.

Team Game Captains

- at Texas State Rashad Wisdom
- vs. Stephen F. Austin Rashad Wisdom
- vs. Middle Tennessee Rashad Wisdom
- at UAB Rashad Wisdom
- at #15 BYU Rashad Wisdom
- vs. Army Rashad Wisdom
- vs. Louisiana Tech Rashad Wisdom
- at Florida Atlantic Rashad Wisdom
- vs. UTEP Rashad Wisdom
- at Southern Miss Lorenzo Dantzler
- vs. North Texas Rashad Wisdom
- **vs. #16 Louisiana** Rashad Wisdom

«2020 UTSA GAME-BY-GAME STATISTICS»

OFFENSE

			RUSHI	NG			RECEIV	ING		PA	SSING			KI	CK RET	URNS	5	PL	JNT RE	TURNS	6	Total
Date	Opponent	_No.	Yds _	_TD_	Lg .	_No	_ Yds _	_TD _	_ Lg _	Cmp-Att-Int	Yds	_TD	Lg	No_	_Yds _	_TD _	Lg_	_No_	_ Yds _	_TD	Lg	_ Off
Sept. 12 _	at Texas State	_ 51 _	330_	_ 4_	58	23 _	_ 169 _	_ 1	_44_	23-31-0	169	_ 1_	44	_ 2	_ 30	_ 0	17_	3	_ 16 _	_ 0	_8	_ 499
Sept. 19 _	Stephen F. Austin	_ 48_	229 _	_ 2_	37	23 _	_269 _	_ 1	_ 35 _	23-36-1	269	_ 1_	35	_ 2	_ 16	_ 0	13_	1 _	0	_ 0	_0	_ 498
Sept. 25 _	Middle Tennessee	_ 28_	88 _	_ 2_	20	23 _	_303_	_ 2	_48_	23-43-1	303	_ 2_	48	5	_ 120 _	_ 0	43_	3	12	_ 0	_7	_ 391
Oct. 3	at UAB	_ 36_	190 _	_ 1_	27 .	9	_ 90	_ 0	_ 23 _	9-25-1	90	_ 0_	23	_ 2	_ 51	_ 0	34_	2	1	_ 0	_0	_ 280
Oct. 10	at BYU	_ 28_	72 _	_ 0_	23 .	24 _	_287_	_ 2	_ 34 _	24-33-1	287	_ 2_	34	_ 1	_ 34	_ 0	34_	1 _	0	_ 0	_0	_ 359
Oct. 17	Army	_ 32_	197 _	_ 0_	26	19 _	_ 186 _	_ 2	_ 24 _	19-39-0	186	_ 2_	24	_ 4	_ 77	_ 0	31_	1 _	3	_ 0	_3	_ 383
Oct. 24	Louisiana Tech	_ 53_	188 _	_ 3_	45	19 _	_ 197 _	_ 0	_54_	19-34-2	197	_ 0_	54	_ 2	9	_ 0	10_	4 _	1	_ 0	_2	_ 385
Oct. 31	at FAU	_ 37_	104 _	_ 0_	50	14 _	_ 126 _	_ 0	_ 18 _	14-35-0	126	_ 0_	18	_ 1	_ 22	_ 0	22_	2	17	_ 0	14	_ 230
Nov.14	UTEP	_ 48_	288_	_ 4_	52	22 _	_ 312 _	_ 3	_45_	22-28-0	312	_ 3_	45	_ 2	_ 38	_ 0	19_	1 _	_ 10 _	_ 0	10	_ 600
Nov. 21 _	at Southern Miss	_ 47_	233 _	_ 2_	69	12 _	_ <i>7</i> 1	_ 1	_ 18 _	12-19-1	71	_ 1_	18	3	_ 48	_ 0	20_	1 _	_ 10 _	_ 0	10	_ 304
Nov. 28 _	North Texas	_ 44_	443_	_ 5_	_71.	21 _	_ 181 _	_ 2	_ 33 _	21-26-0	181	_ 2_	33	_ 2	_ 46	_ 0	26_	1 _	2	_ 0	_0	_ 624
Dec. 26 _	vs. Louisiana	_44_	223	_ 1	_29	13	208	2	_52_	13-21-1	208_	2_	52	3	17	0_	13	1	-2	0	_0	431
	Totals	_496 .	_ 2585	_ 24 _	_ <i>7</i> 1 .	_222_	2399	_ 16 _	_ 54 _	_ 222-370-8 _	2399 _	_ 16 _	54	29 _	_508_	_ 0	43_	21	_ 66 _	_ 0	14	_4984
	Opponents	_457 .	1945	_ 16 _	73 .	_ 219 _	2655	_22 _	_ 75 _	_ 219-361-11 _	2655 _	_22 .	75	29 _	_669 _	_ 0	95_	17 _	_266_	_ 1	91	_4600

Games: 12 Avg/rush: 5.2 Avg/catch: 10.8 Pass effic: 124.41 KR avg: 17.5 PR avg: 3.1

All purpose avg/game: 475.4

DEFENSE

		TACKLE	S		SACKS	FU <i>l</i>	MBLES			Pass	Blkd		XPTS		0	FF
DateOpponent	Solo_	Ast _	Total _	TFL-Yds _	No-Yds_	_FF_	FR-Yds_	Int-Yds_	QBH _	Brk _	_ Kick_	_ Made-Att	Run	Rcv	5af _T/	O_ Pts
Sept. 12 at Texas State	40	37	77 _	14.0-46 _	5.0-30 _	0 _	0-0	2-84	3	1	0	6-6	0 _	0	_05	51
Sept. 19 Stephen F. Austin	31	34	65	10.0-28 _	3.0-7	2 _	1-0	0-0	3	6	0	3-3	0 _	0	_0 2	24
Sept. 25 Middle Tennessee	46	48	94	9.0-48 _	3.0-21 _	0 _	0-0	2-28	8	3	1	4-4	0 _	0	_0 3	B7
Oct. 3 at UAB	43	6	49	<i>7</i> .0-23	0.0-0	_1_	1-0	3-5	4	1	0	1-1	0 _	0	_01	3
Oct.10 at BYU	43	16	59	4.0-10	0.0-0	_1_	1-0	0-0	2	2	0	2-2	0 _	0	_0 2	20
Oct. 17 Army	36	42	78	4.0-18	2.0-12 _	_1_	1-0	0-0	0	2	0	2-1	0 _	0	_0 1	6
Oct. 24 Louisiana Tech	41	36	77 _	5.0-25	2.0-17 _	2 _	1-0	1-3	7	5	0	3-3	0 _	0	_0 2	27
Oct. 31 at FAU	32	52	84	14.0-41_	2.0-8	0 _	0-0	0-0	2	2	0	0-0	0 _	0	_0 :	3
Nov.14 UTEP	36	14	50	4.0-22	3.0-20 _	4 _	_ 2-12	0-0	4	1	0	7-7	0 _	0	_0 5	52
Nov. 21 at Southern Miss	33	28	61	8.0-40	2.0-13 _	_1_	0-0	1-27	2	3	0	3-3	0 _	0	_1 2	23
Nov. 28 North Texas	30	46	76	4.0-25	3.0-24	_1_	0-0	2-0	8	4	0	7-7	0 _	0	_0 4	19
Dec. 26vs. Louisiana	35	36	71	2.0-3	0.0-0	_1_	1-0	0-0	2	3	0	3-3	0	0	0 2	24
Totals	446 _	395 _	841	85.0-329_	_ 25.0-152 _	_ 14_	8-12	11-147	45	33 _	1	41-40	0 _	0	_1 30	39
Opponents	492 _	382 _	874	65.0-241 _	_ 23.0-150 _	5 _	4-2	8-80	40	36 _	2	38-35	0 _	0	_030	80

SPECIAL TEAMS

			PUN	NTING					FIELD	GOAL	5		1	CICKOFFS	;	
No _	Yds	Avg _	Long_	_ Blkd_	_ TB	FC	50+_	_ I20 <u></u>	Att-Made	_Long	_Blkd	_ No_	Yds	Avg	TB	OB
8	_ 382 _	47.8 _	57	0	0 _	0	2	3	3-3	42	0	8	520	65.0	3	0
4	_ 168 _	42.0 _	53	0	0 _	3	1	3	1-1	28 _	0	5	265	53.0	1_	0
6 _	_ 295 _	49.2 _	57	0	0 _	2	3	3	3-3	35 _	0	7	374	53.4	3	0
6 _	270	45.0 _	55	0	0 _	1_	3	5	2-2	48 _	0	4	235	58.8	3	0
5	_ 226 _	45.2 _	59	0	_1_	2	2	2	2-2	39 _	0	5	268	53.6	2	0
4	172	43.0 _	50	0	0 _	0	1	1	1-1	50 _	0	4	183	45.8	1_	_
4	186	46.5 _	53	0	0 _	0	1	1	3-2	37 _	1	6	329	54.8	0_	0
8	_ 383 _	47.9 _	67	0	2 _	0	4	2	1-1	49 _	0	2	126	63.0	1_	1
1 _	39	39.0 _	39	0	0 _	0	0	0	1-1	49 _	0	9	544	60.4	2	0
6 _	_ 286 _	47.7 _	55	0	0 _	1_	3	5	0-0	0	0	4	260	65.0	3	0
3	140	46.7 _	52	0	_1_	1_	1_	2	1-0	0	0	8	431	53.9	3	0
2	74	37.0	38	0	00	0	0_	0	2-1	20	00	5	304_	60.8	2	0
57	2621	46.0 _	67	0	4 _	10	21 _	27	20-17	50 _	1	66	_ 3823 _	57.9	24 _	1
57	_ 2414 _	42.4 _	63	0	2 _	14	9	14	16-11	46 _	0	61	_ 3568 _	58.5	24	_1
	8	8 382 4 168 6 295 26 270 5 226 4 172 4 186 8 383 1 39 6 286 3 140 2 74 57 2621	8 382 47.8 4 168 42.0 6 295 49.2 6 270 45.0 5 226 45.2 4 172 43.0 4 186 46.5 8 383 47.9 1 39 39.0 6 286 47.7 3 140 46.7 2 74 37.0 57 2621 46.0	No Yds Avg Long 8 382 47.8 57 4 168 42.0 53 6 295 49.2 57 6 270 45.0 55 5 226 45.2 59 4 172 43.0 50 4 186 46.5 53 8 383 47.9 67 1 39 39.0 39 6 286 47.7 55 3 140 46.7 52 2 74 37.0 38	8 382 47.8 57 0 4 168 42.0 53 0 6 295 49.2 57 0 6 270 45.0 55 0 5 226 45.2 59 0 4 172 43.0 50 0 4 186 46.5 53 0 8 383 47.9 67 0 1 39 39.0 39 0 6 286 47.7 55 0 3 140 46.7 52 0 2 74 37.0 38 0 57 2621 46.0 67 0	No Yds Avg Long Blkd TB 8 382 47.8 57 0 0 4 168 42.0 53 0 0 6 295 49.2 57 0 0 6 270 45.0 55 0 0 5 226 45.2 59 0 1 4 172 43.0 50 0 0 4 186 46.5 53 0 0 8 383 47.9 67 0 2 1 39 39.0 39 0 0 6 286 47.7 55 0 0 3 140 46.7 52 0 1 2 74 37.0 38 0 0 57 2621 46.0 67 0 4	No Yds Avg Long Blkd TB FC 8 382 47.8 57 0 0 0 4 168 42.0 53 0 0 3 6 295 49.2 57 0 0 2 6 270 45.0 55 0 0 0 1 5 226 45.2 59 0 1 2 4 172 43.0 50 0 0 0 4 186 46.5 53 0 0 0 8 383 47.9 67 0 2 0 1 39 39.0 39 0 0 0 6 286 47.7 55 0 0 1 3 140 46.7 52 0 1 1 2 74 37.0 38 0 0<	No Yds Avg Long Blkd TB FC 50+ 8 382 47.8 57 0 0 0 2 4 168 42.0 53 0 0 3 1 6 295 49.2 57 0 0 2 3 6 270 45.0 55 0 0 1 3 5 226 45.2 59 0 1 2 2 4 172 43.0 50 0 0 0 1 2 4 186 46.5 53 0 0 0 1 1 8 383 47.9 67 0 2 0 4 1 39 39.0 39 0 0 0 0 6 286 47.7 55 0 0 1 3 3 140	No Yds Avg Long Blkd TB FC 50+ 120 8 382 47.8 57 0 0 0 2 3 4 168 42.0 53 0 0 3 1 3 6 295 49.2 57 0 0 2 3 3 6 270 45.0 55 0 0 1 3 5 5 226 45.2 59 0 1 2 2 2 4 172 43.0 50 0 0 0 1 1 4 186 46.5 53 0 0 0 1 1 8 383 47.9 67 0 2 0 4 2 1 39 39.0 39 0 0 0 0 0 6 286 47.7	No Yds Avg Long Blkd TB FC 50+ 120 Att-Made 8 382 47.8 57 0 0 0 2 3 3-3 4 168 42.0 53 0 0 3 1 3 1-1 6 295 49.2 57 0 0 2 3 3 3-3 6 270 45.0 55 0 0 1 3 5 2-2 5 226 45.2 59 0 1 2 2 2 2-2 4 172 43.0 50 0 0 0 1 1 1-1 4 186 46.5 53 0 0 0 1 1 3-2 8 383 47.9 67 0 2 0 4 2 1-1 1 39 30.0	No Yds Avg Long Blkd TB FC 50+ I20 Att-Made Long 8 382 47.8 57 0 0 0 2 3 3-3 42 4 168 42.0 53 0 0 3 1 3 1-1 28 6 295 49.2 57 0 0 2 3 3 3-3 35 6 270 45.0 55 0 0 1 3 5 2-2 48 5 226 45.2 59 0 1 2 2 2 2-2 39 4 172 43.0 50 0 0 0 1 1 1-1 50 4 186 46.5 53 0 0 0 1 1 3-2 37 8 383 479 67 0 2	No Yds Avg Long Blkd TB FC 50+ 120 Att-Made Long Blkd 8 382 47.8 57 0 0 0 2 3 3-3 42 0 4 168 42.0 53 0 0 3 1 3 1-1 28 0 6 295 49.2 57 0 0 2 3 3 3-3 35 0 6 270 45.0 55 0 0 1 3 5 2-2 48 0 5 226 45.2 59 0 1 2 2 2-2 39 0 4 172 43.0 50 0 0 0 1 1 1-1 50 0 4 186 46.5 53 0 0 0 1 1 3-2 37 1	No Yds Avg Long Blkd TB FC 50+ 120 Att-Made Long Blkd No 8 382 47.8 57 0 0 0 2 3 3-3 42 0 8 4 168 42.0 53 0 0 3 1 3 1-1 28 0 5 6 295 49.2 57 0 0 2 3 3 3-3 35 0 7 6 270 45.0 55 0 0 1 3 5 2-2 48 0 4 5 226 45.2 59 0 1 2 2 2-2 48 0 4 4 172 43.0 50 0 0 0 1 1 1-1 50 0 4 4 186 46.5 53 0	No Yds Avg Long Blkd TB FC 50+ 120 Att-Made Long Blkd No Yds 8 382 47.8 57 0 0 0 2 3 3-3 42 0 8 520 4 168 42.0 53 0 0 3 1 3 1-1 28 0 5 265 6 295 49.2 57 0 0 2 3 3-3 35 0 7 374 6 295 49.2 57 0 0 2 3 3 3-3 35 0 7 374 6 270 45.0 55 0 0 1 3 5 2-2 48 0 4 235 5 226 45.2 59 0 1 2 2 2 2 2 2 2	No Yds Avg Long Blkd TB FC 50+ 120 Att-Made Long Blkd No Yds Avg 8 382 47.8 57 0 0 0 2 3 3-3 42 0 8 520 65.0 4 168 42.0 53 0 0 3 1 3 1-1 28 0 5 265 53.0 6 295 49.2 57 0 0 2 3 3 3-3 35 0 7 374 53.4 6 295 49.2 57 0 0 2 3 3 3-3 35 0 7 374 53.4 6 270 45.0 55 0 0 1 3 2-2 48 0 4 235 58.8 5 226 45.2 59 0 1	No Yds Avg Long Blkd TB FC 50+ 120 Att-Made Long Blkd No Yds Avg TB 8 382 47.8 57 0 0 0 2 3 3-3 42 0 8 520 65.0 3 4 168 42.0 53 0 0 3 1 3 1-1 28 0 5 265 53.0 1 6 295 49.2 57 0 0 2 3 3 3-3 35 0 7 374 53.4 3 6 270 45.0 55 0 0 1 3 5 2-2 48 0 4 235 58.8 3 5 226 45.2 59 0 1 2 2 2 2-2 39 0 5 268 53.6 2

RED ZONE

KED ZOITE			Times	Times	Total		Rush	Pass	FGs		Faile	d to sco	re inside	RZ	
DateOpponent		_ Score_	_ In RZ _	Scored_	Pts	TDs	TDs	TDs _	Made	FGA	_ Downs	_ Int _	Fumb_	_ Half_	Game
Sept. 12 at Texas Stat	eW _	_ 51-48 _	7	7	37	4	4	0	3	0	0	0	0	0	0
Sept. 19 Stephen F. A	ustin W _	_ 24-10 _	4	4	24	3	2	1	1	0	0	0	0	0	0
Sept. 25 Middle Tenn	essee W _	_ 37-35 _	6	6	30	3	2	1	3	0	0	0	0	0	0
Oct 03 at UAB	L	_ 13-21_	3	2	10	1	1	0	1	0	1	0	0	0	0
Oct 10 at BYU	L	_ 20-27 _	1	1	3	0	0	0	1	0	0	0_	0	0	0
Oct. 17 Army	L	_ 16-28 _	3	2	13	2	0	2	0	0	1	0	0	0	0
Oct. 24Louisiana Te	ch W _	_ 27-26 _	4	4	20	2	2	0	2	0	0	0	0	0	0
Oct. 31 at FAU	L	3-24	2	0	0	0	0	0	0	0	1	0	0	1_	0
Nov. 14 UTEP	w _	_ 52-21 _	6	5	35	5	3	2	0	0	0	0	0	1	0
Nov. 21 at Southern	Miss W _	_ 23-20 _	2	2	14	2	1	1	0	0	0	0	0	0	0
Nov. 28 North Texas	W _	_ 49-17 _	6	6	42	6	4	2	0	0	0	0	0	0	0
Dec. 26vs. Louisiana	<u>L</u>	24-31	3	3	17	2	1	1	1	0	00	0	0	0	0
Totals (42 of	47 (89.4%))		47	42	245	30	20	10	12	0	3	0_	0	2	0

«2020 OPPONENTS GAME-BY-GAME STATISTICS»

OFFENSE

OTTEINSE																					
		RUSHI	NG			RECEIV	ING		PA	SSING			KI	CK RET	TURN:	5	Pl	JNT RE	TURN	S	Total
DateOpponent	_No.	Yds _	_TD_	_Lg	No	_ Yds _	_TD	Lg _	Cmp-Att-Int	Yds	_TD	Lg _	_ No _	_Yds _	_TD_	Lg_	_No_	_ Yds _	_TD_	_Lg_	_ Off
Sept. 12 _ at Texas State	37	123 _	_ 2	21	27 _	_349 _	_ 4_	66_	27-41-2	349	_ 4_	66 _	5	_ 115 _	0	28_	4 _	_ 149 _	_ 1	_ 91	_ 472
Sept. 19 _ Stephen F. Austin	28	59 _	_ 0	_ 17 .	21 _	285 _	_ 1_	47 _	21-33-0	285	_ 1_	47 _	2	_ 49	0	_ 28	0 _	0	_ 0	0	_ 344
Sept. 25 _ Middle Tennessee	41	191 _	_ 2	_64	31 _	_372 _	_ 3_	42 _	31-48-2	372	_ 3_	42 _	1	_ 14	0	14_	2 _	6	_ 0	6	_ 563
Oct. 3 at UAB	37	214 _	_ 0	_73 .	18 _	_ 195 _	_ 3_	23 _	18-30-3	195	_ 3_	23 _	0_	0	0	_0_	0 _	0	_ 0	0	_ 409
Oct. 10 at BYU	38	178 _	_ 2	18 _	22 _	_292 _	_ 2_	52 _	22-30-0	292	_ 2_	52 _	2	_ 41	0	24_	0 _	0	_ 0	0	_ 470
Oct. 17 Army	60_	305_	_ 4	_66	1_	_ 53	_ 0_	53_	1-3-0	53	_ 0_	53 _	2	_ 19	0	_ 19	2 _	_ 33 _	_ 0	_ 20	_ 358
Oct. 24 Louisiana Tech	27	78 _	_ 0	18 _	25 _	_ 169 _	_ 1_	37 _	25-39-1	169	_ 1_	37 _	5	_ 121 _	0	_ 27	2 _	_ 38 _	_ 0	_ 22	_ 247
Oct. 31 at FAU	50	196 _	_ 2	_30	11 _	_ 136 _	_ 1_	36_	11-20-0	136	_ 1_	36 _	0_	0	0	_0_	3 _	_ 28 _	_ 0	_ 27	_ 332
Nov. 14 _ UTEP	28	77 _	_ 2	16 _	15 _	_ 169 _	_ 1_	52 _	15-22-0	169	_ 1_	52 _	7_	_ 185 _	0	95_	0 _	0	_ 0	0	_ 246
Nov. 21 _ at Southern Miss	26	75 _	_ 0	_24	22 _	272 _	_ 2_	51 _	22-39-1	272	_ 2_	51 _	1	_ 25	0	_ 25	2 _	6	_ 0	4	_ 347
Nov. 28 _ North Texas	39	184 _	_ 0	32 _	14 _	_ 217 _	_ 2_	<i>7</i> 5 _	14-33-2	217	_ 2_	<i>7</i> 5 _	2	_ 35	0	_ 26	1 _	6	_ 0	6	_ 401
Dec. 26 vs. Louisiana	46_	265	2_	29	12	146	2	36	12-23-0	146_	2_	36	3	65_	0	26	1	0	00	00	411
Opponents	457 _	1945	_ 16 _	_73 .	_ 219 _	2655	_22 _	75 _	_ 219-361-11 _	2655 _	_22	<u></u> 75 _	29 _	_669_	0	95_	17 _	_266_	_ 1	_ 91	_4600
UTSA	496 _	_ 2585	_24_	_ <i>7</i> 1 .	_222_	2399	_ 16 _	54 _	_ 222-370-8 _	2399 _	_ 16 .	54 _	29 _	_508_	0	43_	21 _	_ 66 _	_ 0	_ 14	_4984

Games: 12 Avg/rush: 4.3 Avg/catch: 12.1 Pass effic: 136.46 KR avg: 23.1 PR avg: 15.6

All purpose avg/game: 467.9 Total offense avg/gm: 383.3

DEFENSE

		TACKLES			SACKS	FU	IMBLES			Pass		Blkd	XPTS			OFF	
DateOpponent	Solo	Ast _	Total _	TFL-Yds _	_No-Yds_	_ FF.	_ FR-Yds_	_ Int-Yds _	QBH	_ Brk _	_ Kick	_ Made-Att	_ Run	_Rcv_	Saf _	T/O_Pts	
Sept. 12at Texas State	43	50	93 _	8.0-24	1.0-1	0 _	0-0	0-0	0_	2_	0	7-6	0_	0	0	_ 48	
Sept. 19Stephen F. Austin	53	24	77 _	2.0-7	1.0-6	2	1-2	1-0	3	3	0	1-1	0_	0	0	10	
Sept. 25Middle Tennessee	32	42	74 _	4.0-21	1.0-14 _	_1.	0-0	1-2	6_	5	0	3-2	0_	0	0	35	
Oct. 3at UAB	41	12	53 _	9.0-34	4.0-28 _	0 _	0-0	1-5	6_	6_	0	3-3	0_	0	0	21	
Oct. 10at BYU	35	18	53 _	8.0-23	1.0-8	0 _	0-0	1-0	4	1_	0	4-3	0_	0	0	_ 27	
Oct. 17Army	37	28	65 _	3.0-14	1.0-8	0	0-0	0-0	4	4	1	4-4	0_	0	0	28	
Oct. 24Louisiana Tech	57	26	83	9.0-32	4.0-27 _	1.	0-0	2-70	4	5	1	2-2	0_	0	0	_ 26	
Oct. 31at FAU	32	36	68	10.0-56 _	7.0-41 _	0	0-0	0-0	6_	4	0	3-3	0_	0	0	_ 24	
Nov.14UTEP	44	40	84	4.0-9	1.0-5	_1.	2-0	0-0	2	2	0	3-3	0_	0	0	21	
Nov. 21at Southern Miss	39	36	75 _	5.0-8	0.0-0	0 _	0-0	1-3	0_	0_	0	2-2	0_	0	0	_ 20	
Nov. 28North Texas	46	28	74 _	2.0-5	1.0-4	0	0-0	0-0	2	3	0	2-2	0_	0	0	_ 17	
Dec. 26 vs. Louisiana	34	40	74	1.0-8	1.0-8	0_	1-0	1-0	2	1_	0	4-4	0_	0	0	31_	
Opponents	492	382 _	874	65.0-241_	23.0-150	5_	4-2	8-80	_ 40 _	_ 36 _	2	38-35	0_	0	0	_308	
UTSA	446	395	841_	85.0-329_	25.0-152	_ 14	8-12	_ 11-147 _	45 _	_ 33 _	1	41-40	0 _	0	1_	_339	

SPECIAL TEAMS

		PUNTING							FIELD	-	KICKOFFS					
No _	Yds	_ Avg _	Long_	_ Blkd_	_ TB	FC	50+_	_ 120	Att-Made	_Long	_Blkd	No	Yds	Avg	TB	OB
7	312	_ 44.6 _	49	0	0	1_	0	1	1-0	0	0	6	390	65.0	4	0
7	_ 280 _	40.0	48	0	0 _	4	0	3	2-1	32 _	0	3	124	41.3	0_	0
6	_ 246 _	41.0	51	0	0_	2	2	1	1-1	26 _	0	6	348	58.0	0_	_1
3	115	_ 38.3 _	43	0	0 _	1_	0_	0	1-0	0	0	4	251	62.8	2_	0
4	176	_ 44.0 _	53	0	0 _	2	1_	2	0-0	0	0	5	324	64.8	4	0
3	139	46.3	59	0	0_	0	1	2	0-0	0	0	5	310	62.0	1_	0
5	181	36.2	44	0	0_	0	0	0	4-4	46 _	0	7	421	60.1	5 _	0
6 _	278	46.3	53	0	_1_	1_	2	2	2-1	24 _	0	5	296	59.2	3	0
5	251	50.2	63	0	_1_	2	3	2	1-0	0	0	4	191	47.8	0_	0
4	151	37.8	44	0	0 _	1_	0_	0	2-2	37 _	0	6	299	49.8	1	0
5	212	42.4	46	0	0 _	0	0	0	1-1	23 _	0	4	230	57.5	1_	0
2_	73	36.5	41	0	0	0	0_	1	1-1	31	0	6	384	64.0	3_	_0
57	2414	42.4	63	0	2 _	14	9	14	16-11	46 _	0	61	_ 3568 _	58.5	24	_1
57	2621	46.0	67	0	4 _	10	21 _	27	20-17	50 _	1	66	_ 3823 _	57.9	24	_1
	7	7312	7 312 44.6 7 280 40.0 6 246 41.0 3 115 38.3 4 176 44.0 3 139 46.3 5 181 36.2 6 278 46.3 5 251 50.2 4 151 37.8 5 212 42.4 2 73 36.5 57 2414 42.4	No Yds Avg Long 7 312 44.6 49 7 280 40.0 48 6 246 41.0 51 3 115 38.3 43 4 176 44.0 53 3 139 46.3 59 5 181 36.2 44 6 278 46.3 53 5 251 50.2 63 4 151 37.8 44 5 212 42.4 46 2 73 36.5 41 57 2414 42.4 63	No Yds Avg Long Blkd 7 312 44.6 49 0 7 280 40.0 48 0 6 246 41.0 51 0 3 115 38.3 43 0 4 176 44.0 53 0 3 139 46.3 59 0 5 181 36.2 44 0 6 278 46.3 53 0 5 251 50.2 63 0 4 151 37.8 44 0 5 212 42.4 46 0 2 73 36.5 41 0 57 2414 42.4 63 0	No Yds Avg Long Blkd TB 7 312 44.6 49 0 0 7 280 40.0 48 0 0 6 246 41.0 51 0 0 3 115 38.3 43 0 0 4 176 44.0 53 0 0 3 139 46.3 59 0 0 5 181 36.2 44 0 0 6 278 46.3 53 0 1 5 251 50.2 63 0 1 4 151 37.8 44 0 0 5 212 42.4 46 0 0 2 73 36.5 41 0 0 57 2414 42.4 63 0 2	No Yds Avg Long Blkd TB FC 7 312 44.6 49 0 0 1 7 280 40.0 48 0 0 4 6 246 41.0 51 0 0 2 3 115 38.3 43 0 0 1 1 4 176 44.0 53 0 0 2 2 3 139 46.3 59 0 0 0 0 5 181 36.2 44 0 0 0 0 5 251 50.2 63 0 1 1 1 5 251 50.2 63 0 1 2 4 151 37.8 44 0 0 0 0 0 0 0 0 0 0 0 0 0 0 0	No Yds Avg Long Blkd TB FC 50+ 7 312 44.6 49 0 0 1 0 7 280 40.0 48 0 0 4 0 6 246 41.0 51 0 0 2 2 3 115 38.3 43 0 0 1 0 4 176 44.0 53 0 0 2 1 3 139 46.3 59 0 0 0 1 5 181 36.2 44 0 0 0 0 1 5 251 50.2 63 0 1 1 2 5 251 50.2 63 0 1 2 3 4 151 37.8 44 0 0 1 0 5 212 42.4 <td>No Yds Avg Long Blkd TB FC 50+ 120 7 312 44.6 49 0 0 1 0 1 7 280 40.0 48 0 0 4 0 3 6 246 41.0 51 0 0 2 2 1 3 115 38.3 43 0 0 1 0 0 4 176 44.0 53 0 0 2 1 2 3 139 46.3 59 0 0 0 1 2 5 181 36.2 44 0 0 0 0 0 6 278 46.3 53 0 1 1 2 2 5 251 50.2 63 0 1 2 3 2 4 151 37.8</td> <td>No Yds Avg Long Blkd TB FC 50+ 120 Att-Made 7 312 44.6 49 0 0 1 0 1 1-0 7 280 40.0 48 0 0 4 0 3 2-1 6 246 41.0 51 0 0 2 2 1 1-1-1 3 115 38.3 43 0 0 1 0 0 1-0 4 176 44.0 53 0 0 2 1 2 0-0 3 139 46.3 59 0 0 0 1 2 0-0 5 181 36.2 44 0 0 0 0 4-4 6 278 46.3 53 0 1 1 2 2 2-1 5 251 50.2 63</td> <td>No Yds Avg Long Blkd TB FC 50+ 120 Att-Made _Long 7 312 44.6 49 0 0 1 0 1 1-0 0 7 280 40.0 48 0 0 4 0 3 2-1 32 6 246 41.0 51 0 0 2 2 1 1-1 26 3 115 38.3 43 0 0 1 0 0 1-0 0 4 176 44.0 53 0 0 2 1 2 0-0 0 3 139 46.3 59 0 0 0 1 2 0-0 0 5 181 36.2 44 0 0 0 0 4-4 46 6 278 46.3 53 0 1 1 2</td> <td>No Yds Avg Long Blkd TB FC 50+ 120 Att-Made Long Blkd 7 312 44.6 49 0 0 1 0 1 1-0 0 0 7 280 40.0 48 0 0 4 0 3 2-1 32 0 6 246 41.0 51 0 0 2 2 1 1-1 26 0 3 115 38.3 43 0 0 1 0 0 1-0 0 0 4 176 44.0 53 0 0 2 1 2 0-0 0 0 3 139 46.3 59 0 0 0 1 2 0-0 0 0 5 181 36.2 44 0 0 0 0 4-4 46 0 <td>No Yds Avg Long Blkd TB FC 50+ 120 Att-Made Long Blkd No 7 312 44.6 49 0 0 1 0 1 1-0 0 0 6 7 280 40.0 48 0 0 4 0 3 2-1 32 0 3 6 246 41.0 51 0 0 2 2 1 1-1 26 0 6 3 115 38.3 43 0 0 1 0 0 1-0 0 0 4 4 176 44.0 53 0 0 2 1 2 0-0 0 0 5 3 139 46.3 59 0 0 0 1 2 0-0 0 0 5 5 181 36.2 44 <t< td=""><td>No Yds Avg Long Blkd TB FC 50+ 120 Att-Made Long Blkd No Yds 7 312 44.6 49 0 0 1 0 1 1-0 0 0 6 390 7 280 40.0 48 0 0 4 0 3 2-1 32 0 3 124 6 246 41.0 51 0 0 2 2 1 1-1 26 0 6 348 3 115 38.3 43 0 0 1 0 0 1-0 0 0 4 251 4 176 44.0 53 0 0 2 1 2 0-0 0 0 5 324 3 139 46.3 59 0 0 0 1 2 0-0 0 0</td><td>No Yds Avg Long Blkd TB FC 50+ 120 Att-Made Long Blkd No Yds Avg 7 312 44.6 49 0 0 1 0 1 1-0 0 0 6 390 65.0 7 280 40.0 48 0 0 4 0 3 2-1 32 0 3 124 41.3 6 246 41.0 51 0 0 2 2 1 1-1 26 0 6 348 58.0 3 115 38.3 43 0 0 1 0 0 1-0 0 0 4 251 62.8 4 176 44.0 53 0 0 2 1 2 0-0 0 0 5 324 64.8 3 139 46.3 59 0</td><td>No Yds Avg Long Blkd TB FC 50+ 120 Att-Made Long Blkd No Yds Avg TB 7 312 44.6 49 0 0 1 0 1 1-0 0 0 6 390 65.0 4 7 280 40.0 48 0 0 4 0 3 2-1 32 0 3 124 41.3 0 6 246 41.0 51 0 0 2 2 1 1-1 26 0 6 348 58.0 0 3 115 38.3 43 0 0 1 0 0 1-0 0 0 4 251 62.8 2 4 176 44.0 53 0 0 2 1 2 0-0 0 5 324 64.8 4 3</td></t<></td></td>	No Yds Avg Long Blkd TB FC 50+ 120 7 312 44.6 49 0 0 1 0 1 7 280 40.0 48 0 0 4 0 3 6 246 41.0 51 0 0 2 2 1 3 115 38.3 43 0 0 1 0 0 4 176 44.0 53 0 0 2 1 2 3 139 46.3 59 0 0 0 1 2 5 181 36.2 44 0 0 0 0 0 6 278 46.3 53 0 1 1 2 2 5 251 50.2 63 0 1 2 3 2 4 151 37.8	No Yds Avg Long Blkd TB FC 50+ 120 Att-Made 7 312 44.6 49 0 0 1 0 1 1-0 7 280 40.0 48 0 0 4 0 3 2-1 6 246 41.0 51 0 0 2 2 1 1-1-1 3 115 38.3 43 0 0 1 0 0 1-0 4 176 44.0 53 0 0 2 1 2 0-0 3 139 46.3 59 0 0 0 1 2 0-0 5 181 36.2 44 0 0 0 0 4-4 6 278 46.3 53 0 1 1 2 2 2-1 5 251 50.2 63	No Yds Avg Long Blkd TB FC 50+ 120 Att-Made _Long 7 312 44.6 49 0 0 1 0 1 1-0 0 7 280 40.0 48 0 0 4 0 3 2-1 32 6 246 41.0 51 0 0 2 2 1 1-1 26 3 115 38.3 43 0 0 1 0 0 1-0 0 4 176 44.0 53 0 0 2 1 2 0-0 0 3 139 46.3 59 0 0 0 1 2 0-0 0 5 181 36.2 44 0 0 0 0 4-4 46 6 278 46.3 53 0 1 1 2	No Yds Avg Long Blkd TB FC 50+ 120 Att-Made Long Blkd 7 312 44.6 49 0 0 1 0 1 1-0 0 0 7 280 40.0 48 0 0 4 0 3 2-1 32 0 6 246 41.0 51 0 0 2 2 1 1-1 26 0 3 115 38.3 43 0 0 1 0 0 1-0 0 0 4 176 44.0 53 0 0 2 1 2 0-0 0 0 3 139 46.3 59 0 0 0 1 2 0-0 0 0 5 181 36.2 44 0 0 0 0 4-4 46 0 <td>No Yds Avg Long Blkd TB FC 50+ 120 Att-Made Long Blkd No 7 312 44.6 49 0 0 1 0 1 1-0 0 0 6 7 280 40.0 48 0 0 4 0 3 2-1 32 0 3 6 246 41.0 51 0 0 2 2 1 1-1 26 0 6 3 115 38.3 43 0 0 1 0 0 1-0 0 0 4 4 176 44.0 53 0 0 2 1 2 0-0 0 0 5 3 139 46.3 59 0 0 0 1 2 0-0 0 0 5 5 181 36.2 44 <t< td=""><td>No Yds Avg Long Blkd TB FC 50+ 120 Att-Made Long Blkd No Yds 7 312 44.6 49 0 0 1 0 1 1-0 0 0 6 390 7 280 40.0 48 0 0 4 0 3 2-1 32 0 3 124 6 246 41.0 51 0 0 2 2 1 1-1 26 0 6 348 3 115 38.3 43 0 0 1 0 0 1-0 0 0 4 251 4 176 44.0 53 0 0 2 1 2 0-0 0 0 5 324 3 139 46.3 59 0 0 0 1 2 0-0 0 0</td><td>No Yds Avg Long Blkd TB FC 50+ 120 Att-Made Long Blkd No Yds Avg 7 312 44.6 49 0 0 1 0 1 1-0 0 0 6 390 65.0 7 280 40.0 48 0 0 4 0 3 2-1 32 0 3 124 41.3 6 246 41.0 51 0 0 2 2 1 1-1 26 0 6 348 58.0 3 115 38.3 43 0 0 1 0 0 1-0 0 0 4 251 62.8 4 176 44.0 53 0 0 2 1 2 0-0 0 0 5 324 64.8 3 139 46.3 59 0</td><td>No Yds Avg Long Blkd TB FC 50+ 120 Att-Made Long Blkd No Yds Avg TB 7 312 44.6 49 0 0 1 0 1 1-0 0 0 6 390 65.0 4 7 280 40.0 48 0 0 4 0 3 2-1 32 0 3 124 41.3 0 6 246 41.0 51 0 0 2 2 1 1-1 26 0 6 348 58.0 0 3 115 38.3 43 0 0 1 0 0 1-0 0 0 4 251 62.8 2 4 176 44.0 53 0 0 2 1 2 0-0 0 5 324 64.8 4 3</td></t<></td>	No Yds Avg Long Blkd TB FC 50+ 120 Att-Made Long Blkd No 7 312 44.6 49 0 0 1 0 1 1-0 0 0 6 7 280 40.0 48 0 0 4 0 3 2-1 32 0 3 6 246 41.0 51 0 0 2 2 1 1-1 26 0 6 3 115 38.3 43 0 0 1 0 0 1-0 0 0 4 4 176 44.0 53 0 0 2 1 2 0-0 0 0 5 3 139 46.3 59 0 0 0 1 2 0-0 0 0 5 5 181 36.2 44 <t< td=""><td>No Yds Avg Long Blkd TB FC 50+ 120 Att-Made Long Blkd No Yds 7 312 44.6 49 0 0 1 0 1 1-0 0 0 6 390 7 280 40.0 48 0 0 4 0 3 2-1 32 0 3 124 6 246 41.0 51 0 0 2 2 1 1-1 26 0 6 348 3 115 38.3 43 0 0 1 0 0 1-0 0 0 4 251 4 176 44.0 53 0 0 2 1 2 0-0 0 0 5 324 3 139 46.3 59 0 0 0 1 2 0-0 0 0</td><td>No Yds Avg Long Blkd TB FC 50+ 120 Att-Made Long Blkd No Yds Avg 7 312 44.6 49 0 0 1 0 1 1-0 0 0 6 390 65.0 7 280 40.0 48 0 0 4 0 3 2-1 32 0 3 124 41.3 6 246 41.0 51 0 0 2 2 1 1-1 26 0 6 348 58.0 3 115 38.3 43 0 0 1 0 0 1-0 0 0 4 251 62.8 4 176 44.0 53 0 0 2 1 2 0-0 0 0 5 324 64.8 3 139 46.3 59 0</td><td>No Yds Avg Long Blkd TB FC 50+ 120 Att-Made Long Blkd No Yds Avg TB 7 312 44.6 49 0 0 1 0 1 1-0 0 0 6 390 65.0 4 7 280 40.0 48 0 0 4 0 3 2-1 32 0 3 124 41.3 0 6 246 41.0 51 0 0 2 2 1 1-1 26 0 6 348 58.0 0 3 115 38.3 43 0 0 1 0 0 1-0 0 0 4 251 62.8 2 4 176 44.0 53 0 0 2 1 2 0-0 0 5 324 64.8 4 3</td></t<>	No Yds Avg Long Blkd TB FC 50+ 120 Att-Made Long Blkd No Yds 7 312 44.6 49 0 0 1 0 1 1-0 0 0 6 390 7 280 40.0 48 0 0 4 0 3 2-1 32 0 3 124 6 246 41.0 51 0 0 2 2 1 1-1 26 0 6 348 3 115 38.3 43 0 0 1 0 0 1-0 0 0 4 251 4 176 44.0 53 0 0 2 1 2 0-0 0 0 5 324 3 139 46.3 59 0 0 0 1 2 0-0 0 0	No Yds Avg Long Blkd TB FC 50+ 120 Att-Made Long Blkd No Yds Avg 7 312 44.6 49 0 0 1 0 1 1-0 0 0 6 390 65.0 7 280 40.0 48 0 0 4 0 3 2-1 32 0 3 124 41.3 6 246 41.0 51 0 0 2 2 1 1-1 26 0 6 348 58.0 3 115 38.3 43 0 0 1 0 0 1-0 0 0 4 251 62.8 4 176 44.0 53 0 0 2 1 2 0-0 0 0 5 324 64.8 3 139 46.3 59 0	No Yds Avg Long Blkd TB FC 50+ 120 Att-Made Long Blkd No Yds Avg TB 7 312 44.6 49 0 0 1 0 1 1-0 0 0 6 390 65.0 4 7 280 40.0 48 0 0 4 0 3 2-1 32 0 3 124 41.3 0 6 246 41.0 51 0 0 2 2 1 1-1 26 0 6 348 58.0 0 3 115 38.3 43 0 0 1 0 0 1-0 0 0 4 251 62.8 2 4 176 44.0 53 0 0 2 1 2 0-0 0 5 324 64.8 4 3

RED ZONE

		Times	Times	Total		Rush	Pass	FGs	Failed to score inside RZ							
DateOpponent		Score_	_ In RZ _	Scored_	Pts	TDs	TDs	TDs	Made	FGA	Downs	_ Int _	Fumb _	_ Half_	Game	
Sept. 12at Texas State	W	_ 51-48 _	5	4	28	4	2	2	0_	1	0	0	0	0	0	
Sept. 19Stephen F. Austin	W	_ 24-10 _	2	2	10	1	0	1	1	0	0	0	0	0	0	
Sept. 25Middle Tennessee	W	_ 37-35 _	4	4	22	3	1	2	1	0	0	0	0	0_	0	
Oct 03at UAB	L	_ 13-21	4	3	21	3	0	3	0_	1	0	0	0	0	0	
Oct 10at BYU	L	_ 20-27 _	5	4	27	4	2	2	0	0	0	0	1	0	0	
Oct 17Army	L	_ 16-28 _	2	2	14	2	2	0	0_	0	0	0	0	0_	0	
Oct. 24Louisiana Tech	W	_ 27-26 _	4	4	16	1	0	1	3	0	0	0	0	0	0	
Oct. 31at FAU	L	3-24	3	3	17	2	2	0	1	0	0	0	0	0_	0	
Nov. 14UTEP	W	_ 52-21 _	3	2	14	2	2	0	0_	1	0	0	0	0	0	
Nov. 21at Southern Miss	W	_ 23-20 _	4	3	13	1	0	1	2	0	1	0	0	0	0	
Nov. 28North Texas	W	49-17	2	2	10	1	0	1	1	0	0	0	0	0	0	
Dec. 26 vs. Louisiana	L	24-31	66	5	31	4	22	2	1	0	1	00	00	00	0	
Totals (38 of 44 (86.4%))			44 _	38	223	28	13	15	10	3	2	0	1	0_		

«2020 UTSA/OPPONENTS SUPERLATIVES»

INDIVIDUAL

Rushes	29	Sincere McCormick at Texas State (Sept. 12)
Yards Rushing	251	Sincere McCormick vs North Texas (Nov. 28)
TD Rushes		Frank Harris at Texas State (Sept. 12)
		Sincere McCormick vs Louisiana Tech (Oct. 24)
Long Rush	<i>7</i> 1	Frank Harris vs North Texas (Nov. 28)
Pass attempts	36	Frank Harris vs Stephen F. Austin (Sept.19)
Pass completions		Frank Harris at Texas State (Sept. 12)
		Frank Harris vs UTEP (Nov. 14)
TD Passes	3	Frank Harris vs UTEP (Nov. 14)
Long Pass	54	Frank Harris vs Louisiana Tech (Oct. 24)
Receptions	12	Zahkari Franklin vs. Army (Oct. 17)
		Zahkari Franklin vs Army (Oct. 17)
		Zahkari Franklin vs Army (Oct. 17)
Long Reception	54	Tykee Ogle-Kellogg vs Louisiana Tech (Oct. 24)
Field Goals	3	Hunter Duplessis at Texas State (Sept. 12)
		Hunter Duplessis vs Middle Tennessee (Sept. 25)
Long Field Goal	50	Hunter Duplessis vs Army (Oct. 17)
		Lucas Dean at Texas State (Sept. 12)
Punting Avg	49.2	Lucas Dean vs Middle Tennessee (Sept. 25)
Long Punt	67	Lucas Dean at FAU (Oct. 31)
Punts inside 20	5	Lucas Dean at UAB (Oct. 3)
Long Punt Return	14	Sheldon Jones at FAU (Oct. 31)
Long Kickoff Return	43	Brennon Dingle vs Middle Tennessee (Sept. 25)
Tackles	19	Jamal Ligon vs Middle Tennessee (Sept. 25)
Sacks	1.0	Jaylon Haynes at Texas State (Sept. 12)
		Jamal Ligon at Texas State (Sept. 12)
		Tariq Woolen at Texas State (Sept. 12)
		Trumane Bell II at Texas State (Sept. 12)
		Charles Wiley at Texas State (Sept. 12)
Tackles For Loss	3.5	Charles Wiley at FAU (Oct. 31)
Interceptions	1	Rashad Wisdom at Texas State (Sept. 12)
		Corey Mayfield Jr. at Texas State (Sept. 12)
		Tariq Woolen vs Middle Tennessee (Sept. 25)
		Donyai Taylor vs Middle Tennessee (Sept. 25)
		Rashad Wisdom at UAB (Oct. 3)
		Trevor Harmanson at UAB (Oct. 3)
		Corey Mayfield Jr. at UAB (Oct. 3)
		Antonio Parks vs Louisiana Tech (Oct. 24)
		Rashad Wisdom at Southern Miss (Nov. 21)
		Clarence Hicks vs North Texas (Nov. 28)
		Rashad Wisdom vs North Texas (Nov. 28)

TEAM

Rushes	53	vs Louisiana Tech (Oct. 24)
		vs North Texas (Nov. 28)
		vs North Texas (Nov. 28)
		vs North Texas (Nov. 28)
		vs Middle Tennessee (Sept. 25)
Pass completions	23	at Texas State (Sept. 12)
		vs Stephen F. Austin (Sept.19)
		vs Middle Tennessee (Sept. 25)
Yards Passing	312	vs UTEP (Nov. 14)
Yards Per Pass	11.1	vs UTEP (Nov. 14)
TD Passes	33	vs UTEP (Nov. 14)
		vs Middle Tennessee (Sept. 25)
		at BYU (Oct.10)
Total Plays	87	vs Louisiana Tech (Oct. 24)
Total Offense	624	vs North Texas (Nov. 28)
Yards Per Play	8.9	vs North Texas (Nov. 28)
Points	52	vs UTEP (Nov. 14)
Sacks By	55	at Texas State (Sept. 12)
First Downs	29	vs UTEP (Nov. 14)
		at Texas State (Sept. 12)
Penalty Yards	126	at Texas State (Sept. 12)
		vs Stephen F. Austin (Sept.19)
		vs Louisiana Tech (Oct. 24)
		vs UTEP (Nov. 14)
		vs Louisiana (Dec. 26)
Interceptions By	33	at UAB (Oct. 3)
Punts	88	at Texas State (Sept. 12)
		at FAU (Oct. 31)
Punting Avg	49.2	vs Middle Tennessee (Sept. 25)
		at FAU (Oct. 31)
Punts inside 20	55	at UAB (Oct. 3)
Long Punt Return	14	at FAU (Oct. 31)

OPPONENT INDIVIDUAL

Rushes	26	Spencer Brown, UAB (Oct. 3)
Yards Rushing	144	Spencer Brown, UAB (Oct. 3)
TD Rushes	2	Chaton Mobley, Middle Tennessee (Sept. 25)
Long Rush	73	Spencer Brown, UAB (Oct. 3)
Pass attempts	47	Asher O'Hara, Middle Tennessee (Sept. 25)
		Asher O'Hara, Middle Tennessee (Sept. 25)
Yards Passing	372	Asher O'Hara, Middle Tennessee (Sept. 25)
TD Passes	4	Tyler Vitt, Texas State (Sept. 12)
Long Pass	75	Jason Bean, North Texas (Nov. 28)
Receptions	8	Yusuf Ali, Middle Tennessee (Sept. 25)
		Cee Jay Powell, Louisiana Tech (Oct. 24)
Yards Receiving	143	Jaelon Darden, North Texas (Nov. 28)
·		Marcell Barbee, Texas State (Sept. 12)
		Gerrit Prince, UAB (Oct. 3)
Long Reception		Jaelon Darden, North Texas (Nov. 28)
		Jacob Barnes, Louisiana Tech (Oct. 24)
		Jacob Barnes, Louisiana Tech (Oct. 24)
	7	
		Max Quick, Stephen F. Austin (Sept.19)
Punting Ava	50.2	Joshua Sloan, UTEP (Nov. 14)
Long Punt		
Punts inside 20		
		Jeremiah Haydel, Texas State (Sept. 12)
Long Kickoff Return		
		Trey Baldwin, Louisiana Tech (Oct. 24)
Sacks		•
Tackles		. ,
		Sione Tupou, Texas State (Sept. 12)
Sacks		
		Kenny Haynes, Texas State (Sept. 12)
Tackles For Loss	3.0	
		Jaylen Joyner, FAU (Oct. 31)
Interceptions	1	
		Gregory Grate, Middle Tennessee (Sept. 25)
		Michael Fairbanks II, UAB (Oct. 3)
		Troy Warner, BYU (Oct. 10)
		Trey Baldwin, Louisiana Tech (Oct. 24)
		Ezekial Barnett, Louisiana Tech (Oct. 24)
		Malik Shorts, Southern Miss (Nov. 21)
		Percy Butler, Louisiana (Dec. 26)
		Total bollot, Louisiana (Dec. 20)

OPPONENT TEAM

Rushes	60	Army (Oct. 17
Yards Rushing	305	Army (Oct. 17
		UAB (Oct. 3
		Army (Oct. 17
Pass attempts	48	Middle Tennessee (Sept. 25
Pass completions	31	Middle Tennessee (Sept. 25
Yards Passing	349	Texas State (Sept. 12
		Army (Oct. 17
TD Passes	4	Texas State (Sept. 12
Total Plays	89	Middle Tennessee (Sept. 25
Total Offense	563	Middle Tennessee (Sept. 25
Yards Per Play	6.9	BYU (Oct. 10
Points	48	Texas State (Sept. 12
Sacks By	7	FAU (Oct. 31
First Downs	27	Middle Tennessee (Sept. 25
Penalties	10	Louisiana (Dec. 26
Penalty Yards	84	Louisiana (Dec. 26
Turnovers	4	UAB (Oct. 3
Interceptions By	2	Louisiana Tech (Oct. 24
Punts	7	Texas State (Sept. 12
		Stephen F. Austin (Sept.19
Punting Avg	50.2	UTEP (Nov. 14
Long Punt	63	UTEP (Nov. 14
Punts inside 20	3	Stephen F. Austin (Sept.19
Long Punt Return	91	Texas State (Sept. 12

«2020 UTSA MISCELLANEOUS STATISTICS»

LONG PLAY CHART

	Play	LONG PLAT CHART	
Yards	Type	Player	Opponent
81 *	Int	Rashad Wisdom	Texas State
		Frank Harris	North Texas
69*	Rush	Sincere McCormick	Southern Miss
65*	Rush	Sincere McCormick	North Texas
58	Rush	Sincere McCormick	Texas State
58	Rush	Sincere McCormick	Texas State
54	Pass	Tykee Ogle-Kellogg from Frank Harris	LA Tech
52	Pass	Zakhari Franklin from Frank Harris	Louisiana
52	Russ	B.J. Daniels	UTEP
50	Rush	Frank Harris	FAU
48	Pass	Zakhari Franklin from Josh Adkins	Middle Tenn.
45	Pass	Zakhari Franklin from Frank Harris	UTEP
			LA Tech
		Brennon Dingle from Frank Harris	
		Brennon Dingle	
37	Rush	Sincere McCormick	Stephen F. Austin
		Brenden Brady	
35	Pass	Joshua Cephus from Frank Harris	Stephen F. Austin
35*	Pass	Zakhari Franklin from Frank Harris	UTEP
35*	Rush		UTEP
34	Pass	Zakhari Franklin from Josh Adkins	
		Brennon Dingle	
		Andrew McGowan from Josh Adkins	
31	KR	Brennon Dingle	Army
30	Pass	Brennon Dingle Sincere McCormick from Frank Harris	Stephen F Austin
20*	Pass	Zakhari Franklin from Frank Harris	Louisiana
29	Push	Sincere McCormick	Louisiana
20	Pass	Brennon Dingle from Josh Adkins	Middle Tenn
28	I U33	Donyai Taylor	Middle Tenn
28	INIT	Pachad Wisdom	Southorn Miss
27	Pass	Rashad WisdomSheldon Jones from Frank Harris	Stophon F Austin
27	russ	Sincere McCormick	Jiephen 1. Ausilii UAB
26	KUSII	Brennon Dingle	Tayas State
26	KUSII	Singara McCarmiak	iexus sidie
26	RUSII	Sincere McCormick Leroy Watson from Frank Harris	AIIIIy
26	rass	Leroy vvaison from Frank Harris	UIEP
25*	NK	Brennon Dingle Zakhari Franklin from Frank Harris	INORTH TEXAS
25	rass	Zaknari Franklin from Frank Harris	Middle lenn.
25	Pass	Joshua Cephus from Frank Harris	lexas State
25	Kush	Lowell Narcisse	UAB
23	Kusn	Sincere McCormick	UAB
24	Pass	Zahkari Franklin from Lowell Narcisse	Army
		Sincere McCormick from Frank Harris	
		Kaedric Cobbs	UTEP
23*	Rush	Frank Harris	Stephen F. Austin
23	Pass	Joshua Cephus from Lowell Narcisse	UAB
22	Rush	Sincere McCormick	Army
		Brennon Dingle from Frank Harris	
22	KR	Brennon Dingle	North Texas
		Zakhari Frnaklin from Frank Harris	
		Oscar Cardenas from Frank Harris	
		Brennon Dingle	
			Army
		Brennon Dingle from Frank Harris	
20	Pass	Brennon DIngle from Josh Adkins	Middle Tenn.
		Frank Harris	Middle Tenn.
20	KR	Brennon Dingle	Southern Miss
20	KR	Brennon Dingle	North Texas

 $^{^{\}star}$ touchdown scored on play

LONG PLAYS BY THE NUMBERS

Long Plays By Yards	No.	TD
90-99	0	0
80-89	1	1
70-79	1	0
60-69	2	2
50-59	6	0
40-49	5	1
30-39	15	4
20-29	43	4
Long Plays By Type	No.	TD
Long Plays By Type Rushing	No. 27	TD 5
Rushing	27	5
Rushing Passing	27 34	5
Rushing Passing Punt returns	27 34 0	5 6 0
Rushing Passing Punt returns Kick returns	27 34 0 9	5 6 0

LONG PLAYS BY PLAYER

Player	No.	TD	R	Р	KR	PR	IR	FR
Sincere McCormick	17	3	15	2	0	0	0	0
Brennon Dingle	15	1	1	5	9	0	0	0
Zakhari Franklin	14	4	0	14	0	0	0	0
Frank Harris	5	2	5	0	0	0	0	0
Joshua Cephus	4	1	0	4	0	0	0	0
Leroy Watson	3	0	0	3	0	0	0	0
Rashad Wisdom	2	1	0	0	0	0	2	0
Sheldon Jones	2	0	0	2	0	0	0	0
Lowell Narcisse	2	0	2	0	0	0	0	0
Gavin Sharp	1	0	0	1	0	0	0	0
Oscar Cardenas	1	0	0	1	0	0	0	0
Kadari Johnson	1	0	1	0	0	0	0	0
Kaedric Cobbs	1	0	1	0	0	0	0	0
Donyai Taylor	1	0	0	0	0	0	1	0
Brenden Brady	1	0	1	0	0	0	0	0
B.J. Daniels	1	0	1	0	0	0	0	0
Tykee Ogle-Kellogg	1	0	0	1	0	0	0	0
Andrew McGowan	1	0	0	1	0	0	0	0
TOTAL	73	12	27	34	9	0	3	0

LONGEST PLAYS

Rushing

Frank Harris vs. North Texas (11/28/20)

Rushing Touchdown

69 Sincere McCormick at Southern Miss (11/21/20)

Passing

54 Tykee Ogle-Kellogg from Frank Harris, vs. Louisiana Tech (10/24/20)

Passing Touchdown

35 Zahkari Franklin from Frank Harris, vs. UTEP (11/14/20)

Punt Return

14 Sheldon Jones at FAU (10/31/20)

Kick Return

43 Brennon Dingle vs. Middle Tenn. (9/25/20)

Interception Return

81 Rashad Wisdom at Texas State (9/12/20)

Fumble Return

10 Christian Clayton vs. UTEP (11/14/20)

<u>Punt</u>

Lucas Dean at FAU (10/31/20)

Field Goal

50 Hunter Duplessis vs. Army (10/17/20)

SATURDAY, SEPT. 12 UTSA 51, Texas State 48 (2OT) San Marcos, Texas (Bobcat Stadium)

SAN MARCOS, Texas — Sincere McCormick rushed for a school-record 197 yards and Hunter Duplessis drilled a 29-yard field goal in the second overtime to lift UTSA to a 51-48 road win over Texas State, keeping the Roadrunners perfect all-time against the Bobcats on a steamy Saturday afternoon at Bobcat Stadium.

 $McCormick's\ record\ day\ and\ Dupless is'\ 12th\ consecutive\ made\ field\ goal\ dating\ back\ to\ last$ season helped seal a victorious debut for first-year head coach Jeff Traylor and sent the Bobcats to their second straight loss to open the 2020 campaign.

Duplessis, a senior from San Antonio Cole High School, split the uprights on his third kick of the day to help the Roadrunners put an end to a wild contest in the fourth meeting on the gridiron between the I-35 rivals. The Roadrunners built a 24-7 halftime lead only to see the Bobcats claw back to knot the score on a 91-yard punt return by Jeremiah Haydel with 1:16 left to play in regulation. Texas State had a chance to grab the lead but Alan Orona's extra point sailed wide.

Attendance: 7,500	1	2	3	4	ot	ot	Final
UTSA (1-0)	7	17	7	10	7	3	51
Texas State (0-2)	7	0	14	20	7	0	48

	(1-0)		,	17	,	10	,	0	51		
Texas	State (0-	-2)	7	0	14	20	7	0	48		
scol	SCORING SUMMARY										
1st 13:48 TXST Brock Sturges 66 yd pass from Tyler Vitt (Alan Orona kick)											
			3 plays, 73 yards						0 - 7		
	13:23	UTSA	Frank Harris 17 y			s kick)					
			2 plays, 75 yards						7 - 7		
2nd	12:27	UTSA	Hunter Duplessis								
	00.40	LITCA	12 plays, 62 yard			15.13			10 - 7		
	03:43	UTSA	Frank Harris 19 y			kick)			17 - 7		
	00:44	UTSA	6 plays, 63 yards Sincere McCormi			البامنيا منمماس			17 - 7		
	00.44	UISA	9 plays, 66 yards			ipiessis kickį			24 - 7		
3rd	11:28	TXST	Jah'Marae Shere			er Vitt (Alan	Orona kick	١	24-7		
0.0	20	17101	4 plays, 59 yards			or viii (viidii	OTOTIO RICK	,	24 - 14		
	09:48	UTSA	Frank Harris 13 y			kick)					
			4 plays, 75 yards			•			31 - 14		
	02:04	TXST	Calvin Hill 12 yd	run (Alan C	Orona kick)						
			2 plays, 53 yards	, TOP 0:51					31 - 21		
4th	10:35	TXST	Brock Sturges 2 y			c)					
			11 plays, 91 yard						31 - 28		
	07:26	UTSA	Hunter Duplessis								
			8 plays, 50 yards						34 - 28		
	03:24	UTSA	Rashad Wisdom	81 yd inter	ception retur	n (Hunter D	plessis kick	:)			
	01:51	TXST	AAII Dl	ΔΙ	(T. I V	:u / A l O	12.14		41 - 28		
	01:51	1721	Marcell Barbee 2 6 plays, 75 yards			III (Alan Orc	nan kick)		41 - 35		
	01:16	TXST	Jeremiah Haydel			Orona kick	failed)		41 - 33		
	01.10	17.01	Jerennan Hayaer	71 ya pom	retorn (Alai	i Ololia kici	idiledj		41 - 41		
OT	15:00	UTSA	Joshua Cephus 2	5 vd pass f	rom Frank H	larris (Hunte	Duplessis	kick)			
			5 plays, 0 yards,			,,,,,,,,,,,,,,,,,,,,,,,,,,,,,,,,,,,,,,,		,	48 - 41		
	15:00	TXST	Marcell Barbee 4		om Tyler Vitt	(Alan Oron	a kick)				
			6 plays, 25 yards	, TOP 0:00)				48 - 48		
	15:00	UTSA	Hunter Duplessis	29 yd field	goal						
			5 plays, 13 yards	, TOP 0:00					51 - 48		

	UTSA	TXST
FIRST DOWNS	24	26
RUSHES-YARDS (NET)	51-330	37-123
PASSING YDS (NET)	169	349
PASSES ATT-COMP-INT	31-23-0	41-27-2
TOTAL OFFENSE PLAYS-YARDS	82-499	78-472
FUMBLE RETURNS-YARDS	0-0	0-0
PUNT RETURNS-YARDS	3-16	4-149
KICKOFF RETURNS-YARDS	2-30	5-115
INTERCEPTION RETURNS-YARDS	2-84	0-0
PUNTS (NUMBER-AVG)	8-47.8	7-44.6
FUMBLES-LOST	0-0	0-0
PENALTIES-YARDS	11-126	6-60
POSSESSION TIME	31:32	28:28
THIRD-DOWN CONVERSIONS	7 OF 17	5 OF 15
FOURTH-DOWN CONVERSIONS	0 OF 0	1 OF 2
RED-ZONE SCORES-CHANCES	7-7	4-5
SACKS BY: NUMBER-YARDS	5-30	1-1

RUSHING: UTSA-Sincere McCormick 29-197: Frank Harris 11-51: Brenden Brady 8-47: Brennon Dingle 2-37; Joshua Cephus 1-minus 2. **Texas State-**Brock Sturges 16-69; Calvin Hill 10-50; Tyler Vitt 11-4.

PASSING: UTSA-Frank Harris 23-31-0-169. Texas State-Tyler Vitt 26-40-2-346; Jeremiah Havdel 1-1-0-3

RECEIVING: UTSA-Joshua Cephus 6-44; De'Corian Clark 6-41; Brennon Dingle 4-54; Sheldon Jones 2-14; Sincere McCormick 2-8; Brenden Brady 2-6; Gavin Sharp 1-2. **Texas State-**Jeremiah Haydel 5-26; Marcell Barbee 4-75; J Sheread 4-57; Blake Aragon 4-32; Brock Sturges 2-72; Jackson Lanam 2-42; C Speights 2-26; T Graham Jr 2-9; Drue Jackson 1-7; Calvin Hill 1-3.

INTERCEPTIONS: UTSA-Rashad Wisdom 1-81; Corey Mayfield Jr. 1-3. Texas State-None

SATURDAY, SEPT. 19 UTSA 24, Stephen F. Austin 10 San Antonio, Texas (Alamodome)

SAN ANTONIO — Frank Harris threw for 269 yards and ran for 104 more to help lead UTSA to a 24-10 victory over Stephen F. Austin on Saturday afternoon at the Alamodome

The Roadrunners ran their record to 2-0 under first-year head coach Jeff Traylor, who faced his alma mater in his home debut. UTSA, which opened up a 17-0 lead but could not put away the Lumberjacks (0-2) until late in the fourth quarter, now has won its first two games for the first time since 2017.

Harris completed 23 of 36 passes, including his second touchdown pass of the season, en route to a career-high passing yardage output. The junior quarterback also rushed for a pair of TDs and registered his second career 100-yard day on the ground, becoming the first UTSA QB in program history to top the century mark twice.

Sincere McCormick nearly notched his second straight 100-yard rushing game, as the sophomore from Converse Judson had 98 on 19 carries to go along with four receptions for 47

Meanwhile, Joshua Cephus had a career-best eight receptions for 89 yards and his second touchdown of his sophomore campaign and Sheldon Jones added four catches for 54 yards as the Roadrunners rang up 498 yards of total offense.

Rashad Wisdom paced the defense with nine tackles, while Trevor Harmanson recorded seven stops, including 1.5 behind the line of scrimmage. Jaylon Haynes posted six tackles, including three TFL and a pair of sacks, as UTSA tallied 10 total stops in the backfield.

Attendance: 7,500	1	2	3	4	Final
Stephen F. Austin (0-2)	0	7	3	0	10
UTSA (2-0)	3	14	0	7	24

SCORING SUMMARY

1 st	11:34	UTSA	Hunter Duplessis 28 yd field goal 9 plays, 64 yards, TOP: 3:26	0-3
2nd	13:01	UTSA	Frank Harris 3 yd run (Hunter Duplessis kick)	
	00:35	UTSA	15 plays, 75 yards, TOP: 5:10 Joshua Cephus 4 yd pass from Frank Harris (Hunter Duplessis kick)	0-10
	00.00	OTOA	9 plays, 63 yards, TOP: 1:50	0-17
	00:02	SFA	Xavier Gibson 10 yd pass from Self, Trae (Chris Campos kick)	
3rd	06:06	SFA	4 plays, 72 yards, TOP: 0:33 Chris Campos 32 yd field goal	7-17
			8 plays, 71 yards, TOP: 3:58	10-17
4th	07:08	UTSA	Frank Harris 23 yd run (Hunter Duplessis kick)	10.04
l			7 plays, 90 yards, TOP: 2:31	10-24

	SFA	UTSA
FIRST DOWNS	15	25
RUSHES-YARDS (NET)	28-59	48-229
PASSING YDS (NET)	285	269
PASSES ATT-COMP-INT	33-21-0	36-23-1
TOTAL OFFENSE PLAYS-YARDS	61-344	84-498
FUMBLE RETURNS-YARDS	1-2	0-0
PUNT RETURNS-YARDS	0-0	1-0
KICKOFF RETURNS-YARDS	2-49	2-16
INTERCEPTION RETURNS-YARDS	1-0	0-0
PUNTS (NUMBER-AVG)	7-40.0	4-42.0
FUMBLES-LOST	3-1	3-1
PENALTIES-YARDS	5-45	7-65
POSSESSION TIME	27:34	32:26
THIRD-DOWN CONVERSIONS	2 OF 12	13 OF 19
FOURTH-DOWN CONVERSIONS	1 OF 1	0 OF 0
RED-ZONE SCORES-CHANCES	2-2	4-4
SACKS BY: NUMBER-YARDS	1-6	3-7

RUSHING: Stephen F. Austin-Da'leon Ward 12-41; Josh McGowen 7-16; Trae Self 7-6; JaQuari Turner minus 4. UTSA-Frank Harris 17-104; Sincere McCormick 19-98; Lowell Narcisse 6-24; Brenden Brady 2-4; B.J. Daniels 1-1; Team 3-minus 2.

PASSING: Stephen F. Austin-Trae Self 21-33-0-285, UTSA-Frank Harris 23-36-1-269.

RECEIVING: Stephen F. Austin-Xavier Gibson 6-94; Larry Jones 4-52; Remi Simmons 3-65; Jeremiah Miller 3-40; Quenty Borders 2-15; Lawton Rikel 1-10; Da'leon Ward 1-7; Josh McGowen 1-2. **UTSA-**Joshua Cephus 8-89; Sheldon Jones 4-54; Sincere McCormick 4-47; Brennon Dingle 3-42; Leroy Watson 1-19; Brenden Brady 1-8; Gavin Sharp 1-8; De'Corian Clark 1-2

INTERCEPTIONS: Stephen F. Austin-Myles Heard 1-0. UTSA-None.

FUMBLES: Stephen F. Austin-Trae Self 1-0; Remi Simmons 1-1; Da'leon Ward 1-0. UTSA-Leroy Watson 1-1; Team 1-0; Sincere McCormick 1-0.

FRIDAY, SEPT. 25 UTSA 37. Middle Tennessee 35 San Antonio, Texas - Alamodome

SAN ANTONIO - Josh Adkins came off the bench to throw for 233 yards, Zakhari Franklin registered his second career 100-yard receiving game and Jamal Ligon broke UTSA's singlegame tackles record as the Roadrunners outlasted Middle Tennessee, 37-35, in the Conference USA opener on Friday night at the Alamodome.

UTSA held on for the two-point win in the final minutes to run its record to 3-0 on the season, making Jeff Traylor the first head coach in program history to start his career with three wins. The Blue Raiders (0-3, 0-1) had a chance to tie it but failed on a two-point conversion attempt with 1:04 left to play, sending the Roadrunners to their fifth win in nine all-time league lid-lifters.

Ligon registered 19 tackles, including eight solo stops and 1.5 sacks, to go along with a pair of quarterback hurries in his record-setting night. The true freshman from Tyler eclipsed the previous standard of 16 set by Cody Rogers on Nov. 12, 2011, against McNeese State to lead the defense. Meanwhile, Adkins completed 16 of 28 passes for 233 yards and a touchdown in a little more than one half of football. The junior transfer from Smithson Valley High School entered the game on the final drive of the second quarter after Frank Harris left the game with an injury.
Franklin hauled in six passes for 119 yards and a TD in his first action of the season. The sophomore

from Cedar Hill logged his second career 100-yard receiving game and the 15th in program history to lead the receiving corps.

Attendance: 6,182	1	2	3	4	Final
Middle Tennessee (0-3, 0-1)	3	7	13	12	35
UTSA (3-0, 1-0)	0	17	17	3	37

sco	RING SL	JMMAR	Y	
1 st	08:20	MT	Crews Holt 26 yd field goal	
			10 plays, 64 yards, TOP: 3:36	0-3
2nd	11:11	UTSA	Zahkari Franklin 25 yd pass from Frank Harris (Hunter Duplessis kick)	
			1 play, 40 yards, TOP: 0:16	3-7
	07:38	UTSA	Sincere McCormick 11 yd run (Hunter Duplessis kick)	
			2 plays, 14 yards, TOP: 0:36	3-14
	01:08	MT	Chaton Mobley 1 yd run (Crews Holt kick),	
			9 plays, 91 yards, TOP: 2:19	10-14
	00:00	UTSA	Hunter Duplessis 24 yd field goal	
			11 plays, 63 yards, TOP: 1:08	10-17
3rd	11:25	UTSA	Hunter Duplessis 27 yd field goal	
			9 play, 64 yards, TOP: 3:35	10-20
	08:30	MT	Chaton Mobley 4 yd pass from Asher O'Hara (team kick blocked)	
			7 plays, 75 yards, TOP: 2:55	16-20
	06:40	MT	Chaton Mobley 24 yd run (Crews Holt kick)	
			3 plays, 96 yards, TOP: 1:06	23-20
	06:01	UTSA		
			3 plays, 49 yards, TOP: 0:39	23-27
	02:12	UTSA	Joshua Cephus 7 yd pass from Josh Adkins (Hunter Duplessis kick)	
			7 plays, 66 yards, TOP: 2:41	23-34
4th	14:46	MT	DJ England-Chilsolm 26 yd pass from Asher O'Hara	
			(Asher O'Hara pass failed)	
			9 plays, 75 yards, TOP: 2:26	29-34
	11:39	UTSA	Hunter Duplessis 35 yd field goal	
			9 plays, 55 yards, TOP: 3:07	29-37
	01:04	MT	Yusuf Ali 6 yd pass from Asher O'Hara (Asher O'Hara pass failed)	
			13 plays, 72 yards, TOP: 4:43	35-3 <i>7</i>

	MT	UTSA
FIRST DOWNS	27	16
RUSHES-YARDS (NET)	41-191	28-88
PASSING YDS (NET)	372	303
PASSES ATT-COMP-INT	48-31-2	43-23-1
TOTAL OFFENSE PLAYS-YARDS	89-563	71-391
FUMBLE RETURNS-YARDS	0-0	0-0
PUNT RETURNS-YARDS	2-6	3-12
KICKOFF RETURNS-YARDS	1-14	5-120
INTERCEPTION RETURNS-YARDS	1-2	2-28
PUNTS (NUMBER-AVG)	6-41.0	6-49.2
FUMBLES-LOST	0-0	1-0
PENALTIES-YARDS	8-82	3-29
POSSESSION TIME	35:40	24:20
THIRD-DOWN CONVERSIONS	8 OF 18	7 OF 17
FOURTH-DOWN CONVERSIONS	0 OF 1	0 OF 1
RED-ZONE SCORES-CHANCES	4-4	6-6
SACKS BY: NUMBER-YARDS	1-14	3-21

RUSHING: Middle Tennessee-Jayy McDonald 7-76; Asher O'Hara 21-61; Chaton Mobley 13-54. UTSA-Sincere McCormick 19-82; Frank Harris 4-7; B.J. Daniels 1-3; Josh Adkins 1-1; Team 2-minus 2; Brennon Dingle 1-minus 3.

PASSING: Middle Tennessee-Asher O'Hara 31-47-2-372; TEAM 0-1-0-0. UTSA-Josh Adkins 16-28-0-233; Frank Harris 7-13-0-70; Sheldon Jones 0-1-1-0; Team 0-1-0-0.

RECEIVING: Middle Tennessee-Yusuf Ali 8-86; Jarrin Pierce 7-107; DJ England-Chilsom 4-85; Chaton Mobley 4-20; Jimmy Marshall 3-39; Jayy McDonald3-25; Marquel Tinsley 2-10. UTSA-Zahkari Franklin 6-119; Brennon Dingle 5-72; Joshua Cephus 5-30; Sincere McCormick 2-25; Leroy Watson 2-23; Gavin Sharp 1-17; Sheldon Jones 1-16; Julon Williams 1-1.

INTERCEPTIONS: Middle Tennessee-Gregory Grate 1-2. UTSA-Donyai Taylor 1-28; Tariq Woolen 1-0.

FUMBLES: Middle Tennessee-None. UTSA-Sincere McCormick 1-0.

SATURDAY, OCT. 3 UAB 21, UTSA 13 Birmingham, Ala. - Legion Field

BIRMINGHAM, Ala. - Sincere McCormick rushed for 150 yards and a touchdown and the UTSA defense forced four UAB turnovers, but it was not enough in a 21-13 loss to the Blazers in

Conference USA action on Saturday at Legion Field.

Trailing by two scores in the fourth quarter, the Roadrunners (3-1, 1-1 C-USA) took advantage of their fourth takeaway of the day when Trevor Harmanson picked off a Bryson Lucero pass over the middle to set up UTSA on the UAB 34-yard line. McCormick dashed around left end for 25 yards on first down and, following a defensive pass interference penalty in the end zone, the sophomore from Converse Judson found paydirt from two yards. Hunter Duplessis' extra point made it 21-13

with 10:31 remaining.

UTSA then forced a three-and-out and drove into UAB territory, as Lowell Narcisse's 16-yard quarterback keeper put the ball on the 33. However, two straight tackles in the backfield followed

by two incomplete passes turned the ball over on downs with 4:40 left to play. The Roadrunners held on third down near midfield and forced a punt with a little more than one

minute left, but a roughing the punter penalty gave the Blazers (3-1, 1-0) an automatic first down and they ran out the clock to secure the win, their 20th in a row at Legion Field.

McCormick paced the UTSA offense with his second 100-yard rushing game of the season and fifth of his career came on the strength of 22 carries. Narcisse added 42 yards on the ground, while Jordan Weeks, who came into the game after starting quarterback Josh Adkins was injured on the first play from scrimmage, completed seven passes for 57 yards.

Attendance: 12,547	1	2	3	4	Final
UTSA (3-1, 1-1)	3	3	0	7	13
UAB (3-1, 1-1)	7	7	7	0	21

SCORING SUMMARY

1 st	09:40	UTSA	Hunter Duplessis 48 yd field goal 11 plays, 49 yards, TOP: 5:20	3-0
	03:34	UAB	Myron Mitchell 18 yd pass from Bryson Lucero (Matt Quinn kick) 4 plays, 88 yards, TOP: 1:48	3-7
2nd	12:10	UAB	Gerrit Prince 15 yd pass from Bryson Lucero (Matt Quinn kick)	
			5 plays, 30 yards, TOP: 2:18	3-14
	06:49	UTSA	Hunter Duplessis 35 yd field goal	
			7 plays, 25 yards, TOP: 2:11	6-14
3rd	01:32	UAB	Gerrit Prince21 yd pass from Bryson Lucero (Matt Quinn kick)	
			10 plays, 90 yards, TOP: 5:38	6-21
4th	10:31	UTSA	Sincere McCormick 2 yd run (Hunter Duplessis kick)	
l			2 plays, 34 yards, TOP: 0:48	13-21

	UTSA	UAB
FIRST DOWNS	17	21
RUSHES-YARDS (NET)	36-190	37-214
PASSING YDS (NET)	90	195
PASSES ATT-COMP-INT	25-9-1	30-18-3
TOTAL OFFENSE PLAYS-YARDS	61-280	67-409
FUMBLE RETURNS-YARDS	0-0	0-0
PUNT RETURNS-YARDS	21	0-0
KICKOFF RETURNS-YARDS	2-51	0-0
INTERCEPTION RETURNS-YARDS	3-5	1-5
PUNTS (NUMBER-AVG)	6-45.0	3-38.3
FUMBLES-LOST	1-0	1-1
PENALTIES-YARDS	10-98	6-72
POSSESSION TIME	26:53	33:07
THIRD-DOWN CONVERSIONS	2 OF 13	4 OF 11
FOURTH-DOWN CONVERSIONS	1 OF 3	0 OF 1
RED-ZONE SCORES-CHANCES	2-3	3-4
SACKS BY: NUMBER-YARDS	0-0	4-28

RUSHING: UTSA-Sincere McCormick 22-150; Lowell Narcisse 7-42; B.J. Daniels 2-3; Jordan Weeks 5-minus 5. UAB-Spencer Brown 26-144; Jermaine Brown Jr.. 5-38; DeWayne McBride 2-31; Bryson Lucero 1-7; Trea Shropshire 1-minus 2; TEAM 2-minus 4.

PASSING: UTSA-Jordan Weeks 7-19-1-57; Lowell Narcisse 2-5-0-33; Josh Adkins 0-1-0-0. UAB-Bryson Lucero 18-29-3-195; TEAM 0-1-0-0.

RECEIVING: UTSA-Joshua Cephus 3-42; Brennon Dingle 2-23; Zahkari Franklin 2-10; Sheldon Jones 1-16; Leroy Watson 1-minus 1. UAB-Myron Mitchell 6-65; Hayden Pittman 4-50; Gerrit Prince 2-36; Spencer Brown 2-16: Austin Watkins Jr. 1-12: Trea Shropshire 1-12: MOLL, K. 1-2: Rob Johnson 1-2.

INTERCEPTIONS: UTSA-Corey Mayfield Jr. 1-6; Trevor Harmanson 1-0; Rashad Wisdom 1-minus 1. UAB-

FUMBLES: UTSA-Sheldon Jones 1-0, UAB-Kristopher Moll 1-1.

SATURDAY, OCT. 10 #15 BYU 27, UTSA 20 Provo Utah - LaVell Edwards Stadium

PROVO, Utah - Lowell Narcisse came off the bench to throw for 229 yards and two uchdowns, but Zach Wilson threw for 292 yards and a pair of scores to help No. 15 BYU hold

off UTSA 27-20 on Saturday at LaVell Edwards Field.

Entering the Saturday afternoon nationally televised matchup as sizeable underdogs, the Roadrunners (3-2) battled the Cougars (4-0) to the wire thanks to a big-play passing attack and a bend-but-don't-break defense in their sixth all-time game against a ranked FBS opponent. UTSA pulled to within one score early in the final quarter when Zakhari Franklin went up high to grab a 32-yard touchdown pass from Narcisse. Hunter Duplessis' PAT made it 21-13 with 14:26

remaining. The two teams traded possessions before BYU pushed its lead out to 27-13 on a 6-yard TD dash by Tyler Allgeier, who finished with 116 yards on 19 carries

The Roadrunners raced right back down the field and made things interesting after Narcisse hit a wide-open Brennon Dingle on a 34-yard touchdown pass with 1:17 left to play.

UTSA then attempted an onside kick that the Cougars recovered. However, the Roadrunners forced a punting situation with fewer than 20 seconds left, but a roughing the punter penalty gave the ball back to BYU, which secured the win with one kneel-down.

the ball Dack to BTU, which secured the win with one kneel-down. Narcisse entered the contest late in the opening half and finished 17 of 20 through the air to lead the UTSA offense to a 359-yard output. The junior quarterback's favorite target was Franklin, who hauled in seven passes for 79 yards and the one TD. Brennon Dingle had four catches for 60 yards and a score, Joshua Cephus had four for 58 and leroy Watson caught three for 49. Charles Wiley posted six tackles, including one behind the line of scrimmage, and one quarterback pressure, while Antonio Parks and Kelechi Nwachuku had seven stops apiece.

Attendance: -	1	2	3	4	Final
UTSA (3-2)	3	0	3	14	20
#15 BYU (4-0)	0	14	7	6	27

SCORING SUMMARY

1 st	04:55	UTSA	Hunter Duplessis 39 yd field goal	
			8 plays, 38 yards, TOP: 2:54	3-0
2nd	13:41	BYU	Pau'u, Neil 4 yd pass from Wilson, Zach (SMITH, Justen kick)	
			11 plays, -75 yards, TOP: 6:14	3-7
	04:44	BYU	Katoa,Lopini 11 yd pass from Wilson,Zach (SMITH, Justen kick)	
			5 plays, 45 yards TOP: 2:33	3-14
3rd	11:01	UTSA	Hunter Duplessis 36 yd field goal	
			10 plays, 56 yards, TOP: 3:59	6-14
	01:04	BYU	Wilson, Zach 4 yd run (SMITH, Justen kick)	
			7 plays, 90 yards TOP: 3:23	6-21
4th	14:26	UTSA	Zahkari Franklin 32 yd pass from Lowell Narcisse (Hunter Duplessis kick)	
			5 plays, 65 yards, TOP: 1:26	13-21
	02:18	BYU	Allgeier, Tyler 6 yd run (SMITH, Justen kick failed)	
			12 plays, 80 yards, TOP: 6:11	13-27
	01:17	UTSA	Brennon Dingle 34 yd pass from Lowell Narcisse (Hunter Duplessis kick)	
			4 plays, 75 yards, TOP: 1:01	20-27

	UTSA	BYU
FIRST DOWNS	17	22
RUSHES-YARDS (NET)	28-72	38-178
PASSING YDS (NET)	287	292
PASSES ATT-COMP-INT	33-24-1	30-22-0
TOTAL OFFENSE PLAYS-YARDS	61-359	68-470
FUMBLE RETURNS-YARDS	0-0	0-0
PUNT RETURNS-YARDS	1-0	0-0
KICKOFF RETURNS-YARDS	1-34	2-41
INTERCEPTION RETURNS-YARDS	0-0	1-0
PUNTS (NUMBER-AVG)	5-45.2	4-44.0
FUMBLES-LOST	0-0	3-1
PENALTIES-YARDS	9-75	7-55
POSSESSION TIME	26:58	33:02
THIRD-DOWN CONVERSIONS	4 OF 13	7 OF 14
FOURTH-DOWN CONVERSIONS	1 OF 1	1 OF 2
RED-ZONE SCORES-CHANCES	1-1	4-5
SACKS BY: NUMBER-YARDS	0-0	1-8

RUSHING: UTSA-Sincere McCormick 11-42; Lowell Narcisse 9-13; Zahkari Franklin 1-8; B.J. Daniels 4-7; Frank Harris 2-4; Team 1-minus 2. **BYU-**Tyler Allgeier 19-116; Lopini Katoa 8-36; Zach Wilson 6-19; Gunne Romney 2-9; Masen Wake 1-5; TEAM 1-minus 2; Dax Milne 1-minus 5.

PASSING: UTSA-Lowell Narcisse 17-20-0-229; Frank Harris 7-13-1-58. BYU-Zach Wilson 22-30-0-292.

RECEIVING: UTSA-Zahkari Franklin 7-79; Brennon Dingle 4-60; Joshua Cephus 4-58; Leroy Watson 3-49; Sincere McCormick 2-0; Gavin Sharp 1-21; Sheldon Jones 1-21; B.J. Daniels 1-0; Julon Williams 1-minus 1. BYU-Dax Milne 7-102; Neil Pau'u 5-29; Gunner Romney 4-80; Isaac Rex 2-26; Carter Wheat 1-19; Masen Wake 1-18; Lopini Katoa 1-11; Tyler Allgeier1-7

INTERCEPTIONS: UTSA-None, BYU-Troy Warner 1-0.

FUMBLES: UTSA-None. BYU-Zach Wilson 1-0; Neil Pau'u 1-1; Lopini Katoa 1-0.

SATURDAY, OCT. 17 **Army 28, UTSA 16** San Antonio, Texas - Alamodome

SAN ANTONIO — Zakhari Franklin set a program record for receptions in a game, Sincere McCormick topped 100 rushing yards for the third time this season and Kelechi Nwachuku registered 16 tackles, but Army West Point used a potent ground attack to outlast UTSA 28-16 on Saturday afternoon at the Alamodome.

The Black Knights (5-1) gained 305 of their 358 yards on the ground and completed just one pass — a 53-yarder in the fourth quarter — to escape Military City USA with their second straight victory against the Roadrunners (3-3). Anthony Adkins led the way with 101 yards on just eight

carries, while Tyhier Tyler added 95 yards on 19 totes for the visitors.

Meanwhile for UTSA, Franklin caught 12 passes for a career-high 138 yards and two touchdowns to eclipse the previous school standard for single-game receptions of 11 set by Greg Campbell Jr. in 2018. It marked the second 100-yard receiving game of his sophomore season

and the third of his young career.

McCormick, who entered the game as the leading rusher in the FBS, carried 18 times for 133 yards to notch his sixth career 100-yard rushing game and help the Roadrunners tally 197 yards

Nwachuku led all players with 16 tackles, including nine solo stops, to pace the Roadrunners defense. The sophomore from McAllen now stands in a tie for second on UTSA's single-game tackles chart.

Making his first start of the season, Lowell Narcisse completed 16 passes for 15.5 yards and a TD and also rushed for 47 before suffering an injury early in the fourth quarter. Facing fourth down and short at the Army 31 and staring at a 21-10 deficit, the junior quarterback rumbled up the middle for 20 yards to the 11 but was injured on the tackle. On the next play, Frank Harris hit Franklin on a fade route in the end zone for the wide receiver's second score of the day. The Black Knights blocked the extra-point attempt, leaving the score at 21-16.

Attendance: - 7,887	1	2	3	4	Final
Army (4-1)	7	7	7	7	28
UTSA (3-3)	0	10	0	6	16

SCORING SUMMARY

ı	300.		,,,,,,,,,,,,,,,,,,,,,,,,,,,,,,,,,,,,,,,	•	
	1 st	10:03	ARMY	Adkins, Anthony 66 yd run (Salyers, Landon kick)	
				5 plays, 90 yards TOP: 2:43	7-0
	2nd	14:48	UTSA	Hunter Duplessis 50 yd field goal	
				14 plays, 53 yards, TOP:	7-3
		05:06	ARMY	Buchanan, J. 5 yd run (Salyers, Landon kick)	
				13 plays, 74 yards, TOP: 6:27	14-3
		00:11	UTSA	Zahkari Franklin 1 yd pass from Lowell Narcisse (Hunter Duplessis kick)	
				14 plays, 87 yards, TOP: 4:55	14-10
	3rd	04:04	ARMY	Tyler, Tyhier 37 yd run (Salyers, Landon kick)	
				7 plays, 70 yards, TOP: 3:06	21-10
	4th	14:06	UTSA	Zahkari Franklin 11 yd pass from Frank Harris (Hunter Duplessis kick blocked)	
				11 plays, 75 yards, TOP: 4:58	21-16
		12:47	ARMY	Ballard, Cade 5 yd run (Salyers, Landon kick)	
				4 plays, 75 yards, TOP: 1:19	28-16

	Army	UTSA
FIRST DOWNS	24	24
RUSHES-YARDS (NET)	60-305	32-197
PASSING YDS (NET)	53	186
PASSES ATT-COMP-INT	3-1-0	39-19-0
TOTAL OFFENSE PLAYS-YARDS	63-358	71-383
FUMBLE RETURNS-YARDS	0-0	0-0
PUNT RETURNS-YARDS	2-33	1-3
KICKOFF RETURNS-YARDS	2-19	4-77
INTERCEPTION RETURNS-YARDS	0-0	0-0
PUNTS (NUMBER-AVG)	3-46.3	4-43.0
FUMBLES-LOST	1-1	0-0
PENALTIES-YARDS	5-51	9-85
POSSESSION TIME	33:29	26:31
THIRD-DOWN CONVERSIONS	6 OF 10	6 OF 15
FOURTH-DOWN CONVERSIONS	1 OF 1	1 OF 3
RED-ZONE SCORES-CHANCES	2-2	2-3
SACKS BY: NUMBER-YARDS	1-8	2-12

RUSHING: ARMY-Anthony Adkins 8-101; Tyhier Tyler 19-95; Jakobi Buchanan 10-40; Tyrell Robinson, 8-34; Sandon McCoy 6-19; AJ. Howard 2-8; Artice Hobbs 2-7; Cade Ballard 3-5; TEAM 2-minus 4. UTSA-Sincere McCormick 18-133; Lowell Narcisse 10-47; Frank Harris 3-21; Brennon Dingle 1-minus 4.

PASSING: ARMY-Cade Ballard 1-3-0-53; Tyhier Tyler 0-0-0-0. UTSA-Lowell Narcisse 16-31-0-155; Frank Harris 3-8-0-31

RECEIVING: ARMY-Camden Harrison 1-53. UTSA-Zahkari Franklin 12-138; Joshua Cephus 5-46; Brennon Dingle 1-2; Sincere McCormick 1-0.

INTERCEPTIONS: ARMY-None UTSA-None

FUMBLES: ARMY-Tyhier Tyler 1-1. UTSA-None.

SATURDAY, OCT. 24 UTSA 27, Louisiana Tech 26 San Antonio, Texas - Alamodome

SAN ANTONIO - Sincere McCormick registered his fourth 100-yard game of the season and UTSA held Louisiana Tech to 35 second-half yards in a 27-26, come-from-behind victory in

Conference USA action on Saturday night at the Alamodome.

The Roadrunners trailed by 13 points twice in the second half, but they piled up 269 yards of offense over the final 30 minutes and used a stingy defense to improve to 4-3 overall and 2-1 in league play and snap a six-game losing streak against the Bulldogs (3-3, 2-2).

LA Tech held a 26-20 lead with time winding down in the final frame before McCormick broke

loose for a 45-yard dash up the middle to knot the score. Hunter Duplessis drilled the extra point

to hand UTSA its first lead of the night at 27-26 with 6:16 remaining.

The Bulldogs had two more tries to reclaim the lead but the UTSA defense forced a punt and later sealed the win after Antonio Parks picked off a pass with under a minute remaining.

McCormick, a sophomore from Converse Judson, rushed for 165 yards and three touchdowns on a school-record 37 carries for his second straight and seventh career 100-yard performance on the ground. The nation's leading rusher tied another UTSA record with his three scores and upped integround, the indion's leading tostier lied artifaction of 13A fector with his limiter scores and upped his season yardage total to 867, which ranks fourth on the program's single-season list, and 1,850 for his career, good for third all-time.

Meanwhile, Rashad Wisdom posted 10 tackles to pace a defense that held the Bulldogs to 247 yards, the fewest allowed by the Roadrunners since surrendering 209 to UIV in the 2019 season opener. Parks had six stops and a forced fumble to go along with his interception, while Trevor Harmanson and Jamal Ligon turned in eight and seven tackles, respectively.

Attendance: 6,114	1	2	3	4	Final
Louisiana Tech (3-3, 2-2)	3	16	7	0	26
UTSA (4-3, 2-1)	3	3	7	14	27

SCORING SUMMARY

1 st	08:50	TECH	Jacob Barnes 27 yd field goal	
			13 plays, 63 yards, TOP: 6:10	3-0
	03:04	UTSA	Hunter Duplessis 21 yd field goal	
			14 plays, 56 yards, TOP: 5:46	3-3
2nd	14:03	TECH	Jacob Barnes 46 yd field goal	
			6 plays, 14 yards, TOP:1:59	6-3
	09:22	TECH	Jacob Barnes 22 yd field goal	
			10 plays, 29 yards, TOP: 3:49	9-3
	06:36	UTSA	Hunter Duplessis 37 yd field goal	
			10 plays, 55 yards, TOP: 2:46	9-6
	03:43	TECH	Jacob Adams 13 yd pass from Luke Anthony (Jacob Barnes kick)	
			7 plays, 72 yards, TOP: 2:53	16-6
	00:29	TECH	Jacob Barnes 24 yd field goal	
			8 plays, 40 yards, TOP: 1:38	19-6
3rd	09:36	UTSA -	Sincere McCormick 2 yd run (Hunter Duplessis kick)	
			15 plays, 75 yards, TOP: 5:24	19-13
	06:32	TECH	Ezekial Barnett 60 yd interception return (Jacob Barnes kick)	
				26-13
4th	10:28	UTSA	Sincere McCormick 6 yd run (Hunter Duplessis kick)	
			3 plays, 71 yards, TOP: 0:35	26-20
	06:16	UTSA	Sincere McCormick 45 yd run (Hunter Duplessis kick)	
			7 plays, 80 yards, TOP: 2:43	26-27

	LA Tech	UTSA
FIRST DOWNS	15	25
RUSHES-YARDS (NET)	27-78	53-188
PASSING YDS (NET)	169	197
PASSES ATT-COMP-INT	39-25-1	34-19-2
TOTAL OFFENSE PLAYS-YARDS	66-247	87-385
FUMBLE RETURNS-YARDS	0-0	0-0
PUNT RETURNS-YARDS	2-38	41
KICKOFF RETURNS-YARDS	5-121	2-9
INTERCEPTION RETURNS-YARDS	2-70	1-3
PUNTS (NUMBER-AVG)	5-36.2	4-46.5
FUMBLES-LOST	3-1	1-0
PENALTIES-YARDS	4-55	6-44
POSSESSION TIME	27:39	32:21
THIRD-DOWN CONVERSIONS	6 OF 16	6 OF 18
FOURTH-DOWN CONVERSIONS	1 OF 1	4 OF 4
RED-ZONE SCORES-CHANCES	4-4	4-4
SACKS BY: NUMBER-YARDS	4-27	2-17

RUSHING: Louisiana Tech-Israel Tucker 19-70; Justin Henderson 3-11; uke Anthony 5-minus 3. UTSA-Sincere McCormick 37-165; Brennon Dingle 1-11; B.J. Daniels 3-9; Frank Harris 10-5; Team 2-minus 2.

PASSING: Louisiana Tech-Luke Anthony 22-33-0-148; Agron Allen 3-6-1-21, UTSA-Frank Harris 18-33-2-189; Julon Williams 1-1-0-8

RECEIVING: Louisiana Tech-Cee Jay Powell 8-54; Adrian Hardy 4-31; Isaiah Graham 3-43; Israel Tucker 3-8; Griffin Hebert 2-13; Tahj Magee 2-0; Jacob Adams 1-13; Justin Henderson 1-5; Jawaun Johnson1-2. UTSA-Tykee Ogle-Kellogg 4-96; Joshua Cephus 4-14; Zahkari Franklin 2-24; Gavin Sharp 2-19; Sincere McCormick 2-12; Brennon Dingle 2-4; Julon Williams 1-10; Sheldon Jones 1-10; Frank Harris 1-8.

INTERCEPTIONS: Louisiana Tech-Ezekial Barnett 1-60; Trey Baldwin 1-10. UTSA-Antonio Parks 1-3.

FUMBLES: Louisiana Tech-Justin Henderson 1-0: Cee Jav Powell1-1: Luke Anthony 1-0, UTSA-Frank Harris

SATURDAY, OCT. 31 Florida Atlantic 24, UTSA 3 Boca Raton, Fla. - FAU Stadium

BOCA RATON, Fla. — Rashad Wisdom posted 13 tackles and the UTSA defense tied a school record with 14 tackles for loss, but Florida Atlantic used a strong running game and a stingy

defense in a 24-3 victory in Conference USA action on Saturday at FAU Stadium.

The Owls rushed for 196 yards on the strength of Malcolm Davidson, who tallied 115 yards on 14 carries, and held the Roadrunners (4-4, 2-2) to 230 yards of offense in improving to 3-0 all-

time against UTSA.
FAU built a 17-3 halftime lead and tacked on a touchdown late thanks to a short field to improve to 2-1 on the season. The Owls limited the Roadrunners to just 104 yards on the ground and 83 total yards in the second half.

Wisdom had nine solo stops and one tackle for loss as part of his team-high tackles total, while Charles Wiley logged eight tackles, including 3.5 behind the line of scrimmage to help UTSA match the program standard for single-game tackles for loss set in the season opener against Texas State

The Owls built a 10-0 advantage in the opening quarter after Vladimir Rivas capped the opening drive with a 24-yard field goal and Aaron Young hauled in a 27-yard TD pass from Nick Tronti UTSA got on the board after Hunter Duplessis drilled a 49-yard field goal at the 8:55 mark of the second stanza.

FAU pushed its lead to 17-3 following a Tronti 2-yard QB keeper with two minutes left to play in the half

The Roadrunners threatened to cut into the deficit after driving to the FAU 23 but time ran out on the visitors, leaving the margin at 14 points at the break.

UTSA took the opening possession of the second half into FAU territory but turned it over on

From there, both defenses took control of the game as the two teams combined for only 174 second-half yards.

Frank Harris completed 12 passes for 109 yards and ran for 66, including a 50-yard dash in the opening half, while Joshua Cephus caught five passes for 63 yards to lead the receiving corps. Sincere McCormick rushed for 54 yards on 16 carries and now has 921 for the year, already the third-best season total in school history.

Attendance: 5,026	1	2	3	4	Fino
UTSA (4-4, 2-2 C-USA)	0	3	0	0	3
FAU (2-1, 2-1 C-USA)	10	7	0	7	24

SCORING SUMMARY

1 st	10:53	FAU	Vladimir Rivas 24 yd field goal	
			10 plays, 58 yards, TOP: 4:07	0-3
	04:55	FAU	Aaron Young 27 yd pass from Nick Tronti (Vladimir Rivas kick)	
			10 plays, 80 yards, TOP:4:00	0-10
2nd	08:55	UTSA	Hunter Duplessis 49 yd field goal,	
			15 plays, 43 yards, TOP: 6:08	3-10
	01:58	FAU	Nick Tronti 2 yd run (Vladimir Rivas kick)	
			9 plays, 80 yards, TOP: 3:46	3-17
4th	02:35	FAU	James Charles 2 yd run (Vladimir Rivas kick)	
			5 plays, 19 yards, TOP:1:03	3-24

	UTSA	FAU
FIRST DOWNS	16	19
RUSHES-YARDS (NET)	37-104	50-196
PASSING YDS (NET)	126	136
PASSES ATT-COMP-INT	35-14-0	20-11-0
TOTAL OFFENSE PLAYS-YARDS	72-230	70-332
FUMBLE RETURNS-YARDS	0-0	0-0
PUNT RETURNS-YARDS	2-17	3-28
KICKOFF RETURNS-YARDS	1-22	0-0
INTERCEPTION RETURNS-YARDS	0-0	0-0
PUNTS (NUMBER-AVG)	8-47.9	6-46.3
FUMBLES-LOST	0-0	0-0
PENALTIES-YARDS	6-77	6-40
POSSESSION TIME	27:54	32:06
THIRD-DOWN CONVERSIONS	5 OF 18	5 OF 15
FOURTH-DOWN CONVERSIONS	1 OF 3	1 OF 1
RED-ZONE SCORES-CHANCES	0-2	3-3
SACKS BY: NUMBER-YARDS	2-8	7-41

RUSHING: UTSA-Frank Harris 14-66; Sincere McCormick 16-54; B.J. Daniels 1-6; Kaedric Cobbs 1-2; Brenden Brady 1-1; Joshua Cephus 1-minus 11; Jordan Weeks 3-minus 14. **FAU-**Malcom Davidson 14-115; James Charles 12-43; Nick Tronti 14-32; Willie Wright 1-6; Kelvin Dean 6-5; Willie Taggert 3-minus 5.

PASSING: UTSA-Frank Harris 12-26-0-109; Jordan Weeks 2-8-0-17; Team 0-1-0-0. FAU-Nick Tronti 11-19-0-136; Willie Taggart 0-1-0-0.

RECEIVING: UTSA-Joshua Cephus 5-63; Tykee Ogle-Kellogg 3-23; Zahkari Franklin 3-20; Sincere McCormick 2-17; Brennon Dingle 1-3. FAU-Aaron Young 3-54; Willie Wright 3-16; CHASE, TJ 2-43; Lajohntay Wester 2-9; Malcom Davidson 1-14.

SATURDAY, NOV. 14 UTSA 52, UTEP 21

San Antonio, Texas - Alamodome

SAN ANTONIO — UTSA shattered the school record for total offense with 600 yards and the defense held UTEP to 71 yards as part of a second-half shutout in a 52-21 victory in Conference USA action on Stutted reference at the Algorithm of the Algo

USA action on Saturday afternoon at the Alamodome.
Frank Harris registered his first career 300-yard passing performance, throwing for 312 yards and three touchdowns on 22-of-26 passing to help lead the Roadrunners (5-4, 3-2 C-USA) to their fifth win of the season, their most since winning six games in 2017. Brenden Brady rushed for a career-high 124 yards on 26 carries and Zakhari Franklin had six receptions for 118 yards and a score to help the offense eclipse the previous program standard of 569 yards set in the 2017 win gaginst Texas State.

2017 win against Texas State.

Meanwhile, the defense put the clamps on UTEP after halftime, surrendering 71 total yards, including only 14 on the ground, while holding the Miners (3-4, 0-3) off the scoreboard in the final 30 minutes. For the game, UTSA limited the visitors to 246 total yards and just 77 rushing yards, while forcing two turnovers in beating UTEP for the fourth straight time.

Rashad Wisdom led the way with nine tackles and a pair of forced fumbles, while Jamal Ligon added seven stops. Lorenzo Dantzler had 1.5 tackles for loss, including a sack, while Trumane Bell II and DeQuarius Henry also added sacks.

Holding a slim 24-21 advantage at halftime, UTSA exploded for four touchdowns over the final two quarters to run away from the Miners.

Tykee Ogle-Kellogg reached the end zone on a 15-yard pass play to help put the Roadrunners up 31-21 midway through the third quarter. That TD catch capped a nine-play, 80-yard drive that featured 26 rushing yards from Brady and a 19-yard reception by Joshua Cephus, who finished with 58 yards on five receptions.

Attendance: 6,243	1	2	3	4	Final
UTEP (3-4, 0-3)	7	14	0	0	21
LITCA /5 / 2 2)	2	21	1.4	1.4	50

SCORING SUMMARY

1 st	11:49	UTSA	Hunter Duplessis 49 yd field goal	
			10 plays, 43 yards, TOP: 3:11	0-3
	02:22	UTEP	Jacob Cowing 52 yd pass from Gavin Hardison (Gavin Baechle kick)	
			6 plays, 80 yards, TOP: 2:41	7-3
2nd	12:44	UTSA	3 - 7 - 1 - 1 - 1 - 1 - 1 - 1 - 1 - 1 - 1	
			6 plays, 80 yards, TOP: 2:16	<i>7</i> -10
	03:32	UTEP	Calvin Brownholtz 1 yd run (Gavin Baechle kick)	
			10 plays, 74 yards, TOP: 4:55	14-10
	01:35	UTSA		
			6 plays, 71 yards, TOP: 1:57	14-17
	00:58	UTEP	Deion Hankins 1 yd run (Gavin Baechle kick)	
			2 plays, 5 yards, TOP: 0:37	21 - 17
	00:19	UTSA		
			3 plays, 70 yards, TOP: 0:39	21-24
3rd	08:26	UTSA		
			9 plays, 80 yards, TOP: 3:05	21-31
	02:54	UTSA	and the second of the second o	
			9 plays, 46 yards, TOP: 4:25	21-38
4th	11:05	UTSA	Kaedric Cobbs 1 yd run (Hunter Duplessis kick)	
			8 plays, 59 yards, TOP: 4:24	21-45
	03:16	UTSA		
			11 plays, 89 yards, TOP: 6:07	21-52

	UTEP	UTSA
FIRST DOWNS	13	29
RUSHES-YARDS (NET)	28-77	48-288
PASSING YDS (NET)	169	312
PASSES ATT-COMP-INT	22-15-0	28-22-0
TOTAL OFFENSE PLAYS-YARDS	50-246	76-600
FUMBLE RETURNS-YARDS	0-0	2-12
PUNT RETURNS-YARDS	0-0	1-10
KICKOFF RETURNS-YARDS	7-185	2-38
INTERCEPTION RETURNS-YARDS	0-0	0-0
PUNTS (NUMBER-AVG)	5-50.2	1-39.0
FUMBLES-LOST	5-2	2-2
PENALTIES-YARDS	6-56	6-43
POSSESSION TIME	27:08	32:52
THIRD-DOWN CONVERSIONS	3 OF 10	10 OF 13
FOURTH-DOWN CONVERSIONS	0 OF 0	1 OF 1
RED-ZONE SCORES-CHANCES	2-3	5-6
SACKS BY: NUMBER-YARDS	1-5	3-20

RUSHING: UTEP-Deion Hankins 16-74; Ronald Awatt 4-21; Walter Dawn Jr. 1-1; Calvin Brownholtz 2-0; Team 1-minus 3; Gavin Hardison 4-minus 16. UTSA-Brenden Brady 26-124; B.J. Daniels 8-81; Frank Harris 5-43; Kaedric Cobbs 4-34; De'Corian Clark 1-12; Josh Adkins 1-8; Team 3-minus 14.

PASSING: UTEP-Gavin Hardison 14-21-0-159; Calvin Brownholtz 1-1-0-10. UTSA-Frank Harris 22-26-0-312; Josh Adkins 0-2-0-0.

RECEIVING: UTEP-Justin Garrett 5-53; Walter Dawn Jr. 4-38; Jacob Cowing 2-58; Miles Banks 1-10; Devaughn Cooper 1-6; Deion Hankins 1-3; James Tupou 1-1. UTSA-Zahkari Franklin 6-118; Joshua Cephus 5-58; Leroy Watson 4-46; Tykee Ogle-Kellogg 2-32; Brenden Brady 2-26; Oscar Cardenas 1-18; Julon Williams 1-11; Brennon Dingle 1-3.

FUMBLES: UTEP-Gavin Hardison 2-0; Calvin Brownholtz 1-1; AWATT, Ronald 1-0; Walter Dawn Jr.1-1. UTSA-Team 1-1; Zahkari Franklin 1-1.

SATURDAY, NOV. 21 UTSA 23, Southern Miss 20 Hattiesburg, Miss. - Roberts Stadium

HATTIESBURG, Miss. — Sincere McCormick broke the UTSA single-season rushing yardage record after piling up 173 yards on the ground to help lead UTSA to a 23-20 win over Southern Miss in Conference USA action on Saturday afternoon at Roberts Stadium.

Miss in Conference USA action on Saturday afternoon at Roberts Stadium.

McCormick's fifth 100-yard rushing output of the season highlighted the sixth win of head coach Jeff Traylor's first season at the helm of the Roadrunners, who improved to 6-4 overall and 4-2 in the conference while reaching six victories for the fifth time in the program's 10-year history and the first since 2017.

McCormick carried the ball 32 times and reached the end zone twice in eclipsing Jarveon Williams' previous school standard of 1,042 yards set in 2015. The sophomore from Converse Judson High School also fied Williams with his eighth career 100-yard performance and now has matched Jalen Rhodes' single-season rushing touchdowns mark of nine established in 2016. He also surpassed 2,000 yards on the ground with his 173-yard effort, as he now has 2,077 in just 21 games as a Roadrunner.

Trailing 10-9 at the half, UTSA put together back-to-back touchdown drives to take a 23-10 lead in the third quarter.

McCormick broke loose for a 69-yard touchdown dash on the opening drive of the second half that helped UTSA reclaim the lead. That run was a milestone setter, as it put the him over the 1,000-yard mark for the season and above the 2,000-yard for his career.

McCormick found pay dirt again later in the third quarter on a possession that was set up by Rashad Wisdom's third interception of the season. Brenden Brady had runs of 11, 6 and 9 yards to help set up McCormick's 1-yard TD plunge, which tied him atop UTSA's single-season rushing tauchdows chart.

Attendance: -	1	2	3	4	Final
UTSA (6-4, 4-2)	0	9	14	0	23
Southern Miss (2-7, 1-5)	3	7	3	7	20

SCORING SUMMARY

	1 st	07:27	USM	Briggs Bourgeois 37 yd field goal	
ı				10 plays, 66 yards, TOP: 4:59	0-3
	2nd	12:19	UTSA	Team safety	2-3
		05:48	UTSA	Zakhari Franklin 6 yd pass from Frank Harris (Hunter Duplessis kick) 8 plays, 49 yards, TOP: 3:45	9-3
		02:18	USM	Tim Tim Jones 13 yd pass from Tate Whatley (Briggs Bourgeois kick) 8 plays, 75 yards, TOP: 3:30	9-10
	3rd	13:19	UTSA	Sincere McCormick 69 yd run (Hunter Duplessis kick)	
				4 plays, 80 yards, TOP: 1:41	16-10
		06:30	UTSA	Sincere McCormick 1 yd run (Hunter Duplessis kick)	
				9 plays, 48 yards, TOP: 4:35	23-10
		00:34	USM	Briggs Bourgeois 27 yd field goal	
				8 plays, 79 yards, TOP: 2:58	23-13
	4th	10:19	USM	Frank Gore 51 yd pass from Tate Whatley (Briggs Bourgeois kick)	
				3 plays, 57 yards, TOP: 0:53	23-20

	UTSA	USM
FIRST DOWNS	16	18
RUSHES-YARDS (NET)	47-233	26-75
PASSING YDS (NET)	<i>7</i> 1	272
PASSES ATT-COMP-INT	19-12-1	39-22-1
TOTAL OFFENSE PLAYS-YARDS	66-304	65-347
FUMBLE RETURNS-YARDS	0-0	0-0
PUNT RETURNS-YARDS	1-10	2-6
KICKOFF RETURNS-YARDS	3-48	1-25
INTERCEPTION RETURNS-YARDS	1-27	1-3
PUNTS (NUMBER-AVG)	6-47.7	4-37.8
FUMBLES-LOST	0-0	1-0
PENALTIES-YARDS	5-51	5-44
POSSESSION TIME	31:30	28:30
THIRD-DOWN CONVERSIONS	6 OF 14	6 OF 15
FOURTH-DOWN CONVERSIONS	0 OF 1	0 OF 1
RED-ZONE SCORES-CHANCES	2-2	3-4
SACKS BY: NUMBER-YARDS	2-13	0-0

RUSHING: UTSA-Sincere McCormick 32-173; Brenden Brady 7-35; Frank Harris 5-23; Kaedric Cobbs 1-4; Team 2-minus 2. Southern Miss-Frank Gore 13-70; Kevin Perkins 4-13; Dee Baker 2-3; Briggs Bourgeois. 1-0; TEAM 1-minus 1; Tate Whatley 5-minus 10.

PASSING: UTSA-Frank Harris 12-19-1-71. Southern Miss-Tate Whatley 22-39-1-272

RECEIVING: UTSA-Joshua Cephus 5-44; Zakhari Franklin 3-22; Sincere McCarmick 2-10; Brennon Dingle 2-minus 5. Southern Miss-Tim Jones 5-65; Antone Robinson 4-16; Cole Cavallo 3-39; Frank Gore 2-57; Jason Brownlee 2-55; Crayson Gunter 2-34; Demarcus Jones 2-26; Kevin Perkins 1-minus 1; Tate Whatley 1-minus 19.

INTERCEPTIONS: UTSA-Rashad Wisdom 1-27. Southern Miss-Malik Shorts 1-3.

FUMBLES: UTSA-None. Southern Miss-Tate Whatley 1-0.

SATURDAY, NOV. 28 UTSA 49, North Texas 17 San Antonio, Texas - Alamodome

SAN ANTONIO — UTSA broke school records for total offense and rushing yards in a game as part of a 49-17 victory over North Texas in Conference USA action on Saturday afternoon

The Roadrunners tallied 624 yards of offense and rode a ground game that churned out a school-record 443 yards to run their record to 7-4 overall and 5-2 in league play with the victory, which closed out a program-best 5-1 home slate this season. UTSA eclipsed the previous program standard for yards in a game of 600 set just two weeks against UTEP and also shattered the rushing yardage mark of 357 posted against Texas State in 2017.

Sincere McCormick led the rushing attack with 251 yards and a pair of touchdowns on 23

carries, bettering his own UTSA single-game rushing yardage record of 197 set in the season-opening win over Texas State. The sophomore running back averaged 10.9 yards per attempt in turning in his ninth career 100-yard game — also a school record — and moved into sole possession of the program's single-season rushing TDs mark with 11. He now leads the FBS with a school-record 1,345 rushing yards and with 2,328 career rushing yards, he has inched closer to

Jarveon Williams' UTSA record of 2,393 yards.

Meanwhile, Frank Harris completed 19 of 24 passes for 144 yards and two TDs and the junior quarterback also registered his third career 100-yard rushing game with 113 yards and a score on six totes. It marked the first time two Roadrunners topped the century mark on the ground in the same game since McCormick and Lowell Narcisse against UTEP in 2019.

The UTSA defense held the high-powered Mean Green offense to 17 points in snapping a

three-game losing skid to North Texas, which fell to 3-4 and 2-3.

Trevor Harmanson paced the unit with nine tackles, two quarterback hurries, one forced fumble and a pass breakup, while Kelechi Nwachuku contributed six stops and a PBU. Charles Wiley, Tyler Mahnke and Tariq Woolen registered five tackles apiece with Wiley adding one of the team's three sacks, along with Christian Clayton and Jaylon Haynes.

Attendance: 5,936	1	2	3	4	Final
North Texas (3-4, 2-3)	0	7	3	7	17
UTSA (7-4, 5-2)	7	21	7	14	49

sco	RING SL	JMMAR	Υ	
1 st	02:38	UTSA	Frank Harris 19 yd run (Hunter Duplessis kick)	
			9 plays, 80 yards, TOP: 2:47	0-7
2nd	11:10	UTSA	Joshua Cephus 8 yd pass from Frank Harris (Hunter Duplessis kick) 9 plays, 78 yards, TOP: 3:50	0-14
	10:58	UNT		7-14
	10:26	UTSA	Sincere McCormick 65 yd run (Hunter Duplessis kick)	
			2 plays, 71 yards, TOP: 0:32	7-21
	01:22	UTSA	De'Corian Clark 15 yd pass from Frank Harris (Hunter Duplessis kick) 5 plays, 51 yards, TOP: 2:16	7-28
3rd	06:12	UNT		, 20
			15 plays, 78 yards, TOP: 4:21	10-28
	04:55	UTSA		
			3 plays, 74 yards, TOP: 1:17	10-35
4th	14:02	UTSA	Sincere McCormick 18 yd run (Hunter Duplessis kick)	
			6 plays, 65 yards, TOP: 4:08	10-42
	07:12	UTSA	B.J. Daniels 9 yd run (Hunter Duplessis kick)	
			7 plays, 69 yards, TOP: 5:42	10-49
	03:40	UNT	Jason Pirtle 8 yd pass from Jason Bean (Ethan Mooney kick)	
			11 plays, 87 yards, TOP: 3:32	17-49

	UNT	UTSA
FIRST DOWNS	19	26
RUSHES-YARDS (NET)	39-184	44-443
PASSING YDS (NET)	217	181
PASSES ATT-COMP-INT	33-14-2	26-21-0
TOTAL OFFENSE PLAYS-YARDS	72-401	70-624
FUMBLE RETURNS-YARDS	0-0	0-0
PUNT RETURNS-YARDS	1-6	12
KICKOFF RETURNS-YARDS	2-35	2-46
INTERCEPTION RETURNS-YARDS	0-0	2-0
PUNTS (NUMBER-AVG)	5-42.4	3-46.7
FUMBLES-LOST	1-0	1-0
PENALTIES-YARDS	3-20	5-40
POSSESSION TIME	24:19	35:41
THIRD-DOWN CONVERSIONS	8 OF 17	8 OF 12
FOURTH-DOWN CONVERSIONS	1 OF 3	0 OF 0
RED-ZONE SCORES-CHANCES	2-2	6-6
SACKS BY: NUMBER-YARDS	1-4	3-24

RUSHING: North Texas-Oscar Adaway 15-101; DeAndre Torrey 12-54; Tre Siggers 3-28; Jason Bean 6-10; Austin Aune 3-minus 5; Deonte Simpson 0-minus 4. UTSA-Sincere McCormick 23-251; Frank Harris 6-113; Kadari Johnson 2-28; Brenden Brady 6-28; B.J. Daniels 3-19; Kaedric Cobbs 2-6; Team 2-minus 2.

PASSING: North Texas-Austin Aune 9-19-0-115; Jason Bean 5-14-2-102. UTSA-Frank Harris 19-24-0-144;

RECEIVING: North Texas-Jaelon Darden 8-143; Deonte Simpson 3-58; Oscar Adaway 2-8; Jason Pirtle 1-8. UTSA-Joshua Cephus 5-33; Zakhari Franklin 3-49; Tykee Ogle-Kellogg 2-18; Brenden Brady 2-8; Brennon Dingle 2-8; Andrew McGowan 1-33; De'Corian Clark 1-15; Oscar Cardenas 1-7; Sincere McCormick 1-3; Sheldon Jones 1-3; Leroy Watson 1-3; Julon Williams 1-1

INTERCEPTIONS: North Texas-None, UTSA-Clarence Hicks 1-0; Rashad Wisdom 1-0.

FUMBLES: North Texas-Austin Aune 1-0. UTSA-Frank Harris 1-0.

SATURDAY, DEC. 26 #16 Louisiana 31, UTSA 24 Dallas, Texas - Gerald J. Ford Stadium

DALLAS — Frank Harris passed for 208 yards and two touchdowns and ran for 91 yards and another score, but No. 16 Louisiana rode a strong ground game to hold on for a 31-24 victory in the SERVPRO First Responder Bowl on Saturday at Gerald J. Ford Stadium.

Harris completed 13 of 21 passes to lead an offense that piled up 431 yards with 223 coming on the ground. Sincere McCormick totaled 122 yards on 23 carries to move back into the national lead with 1,467 rushing yards and also surpass Jarveon Williams' UTSA career rushing yardage record.

Meanwhile, Zakhari Franklin led all receivers with five catches for 115 yards and a TD — his fourth 100-yard game this season — to help UTSA (7-5) mount a wild comeback in the second half against the Ragin' Cajuns (10-1), who were led by Elijah Mitchell's 127 rushing yards.

Trailing 24-7 early in the third quarter, the Roadrunners reeled off 17 unanswered points to

tie the game early in the fourth.

UTSA started the rally after turning a fumble that was forced by De'Marco Guidry and recovered by Trevor Harmanson at the 40-yard line into points. Harris had a 15-yard run that helped set up a 29-yard touchdown pass to Franklin. The Cedar Hill High School product's seventh TD catch of the season helped pull the Roadrunners back to within 10.

The Harris-to-Franklin connection worked again on the Roadrunners' next possession, as

the two hooked up for a 52-yard pass play that helped set up a 10-yard TD pass from Harris to Joshua Cephus, which pulled the sophomore into a tie atop the program's single-season receptions list. Duplessis' PAT made it 24-21 with 4:09 left in the third.

Duplessis split the uprights from 20 yards early in the fourth to knot the score at 24-all. The senior's 17th field goal of the year capped a nine-play, 82-yard march that was keyed by a 29-yard run from McCormick that put the sophomore from Converse Judson over the century mark for the seventh time this season and 10th for his career.

Louisiana reclaimed the lead midway through the final frame on a 1-yard TD plunge by Trey

Ragas. The PAT made it 31-24 with 7:16 left to play.

UTSA made its way into Louisiana territory once again, but facing a 4th-and-7 at the 35 with 4:40 left, an incomplete pass turned it over on downs.

Attendance: 3,512	1	2	3	4	Final
Louisiana (10-1)	7	10	7	7	31
UTSA (7-5)	0	7	14	3	24

6 plays, 89 yards, TOP: 2:24

9 plays, 82 yards, TOP: 3:33

Hunter Duplessis 20 yd field goal

Trey Ragas 1 yd run (Kenneth Almenda kick) 12 plays, 72 yards, TOP: 6:09

13:32 UTSA

07:16

sco	RING SU	JMMAR	Y	
1 st	10:43	LA	Jalen Williams 15 yd pass from Levi Lewis (Kenneth Almenda kick)	
			8 plays, 68 yards, TOP: 4:17	0-7
2nd	08:27	LA	Kenneth Almenda 31 yd field goal	
			11 plays, 61 yards, TOP: 4:35	0-10
	04:33	UTSA	Frank Harris 11 yd run (Hunter Duplessis kick)	
			9 plays, 75 yards, TOP: 3:54	7-10
	01:21	LA	Kyren Lacy 10 yd pass from Levi Lewis (Kenneth Almenda kick)	
			8 plays, 74 yards, TOP: 3:06	7-17
3rd	14:19	LA	Elijah Mitchell 3 yd run (Kenneth Almenda kick)	
			1 play, 3 yards, TOP: 0:04	7-24
	10:14	UTSA	Zakhari Franklin 29 yd pass from Frank Harris (Hunter Duplessis kick)	
			4 plays, 62 yards, TOP: 1:33	14-24
	04:09	UTSA	Joshua Cephus 10 yd pass from Frank Harris (Hunter Duplessis kick)	
ı				

	LA	UISA
FIRST DOWNS	23	27
RUSHES-YARDS (NET)	46-265	44-223
PASSING YDS (NET)	146	208
PASSES ATT-COMP-INT	23-12-0	21-13-1
TOTAL OFFENSE PLAYS-YARDS	69-411	65-431
FUMBLE RETURNS-YARDS	0-0	0-0
PUNT RETURNS-YARDS	1-0	12
KICKOFF RETURNS-YARDS	3-65	3-17
INTERCEPTION RETURNS-YARDS	1-0	0-0
PUNTS (NUMBER-AVG)	2-36.5	2-37.0
FUMBLES-LOST	2-1	1-1
PENALTIES-YARDS	10-84	7-66
POSSESSION TIME	32:37	27:23
THIRD-DOWN CONVERSIONS	6 OF 12	4 OF 10
FOURTH-DOWN CONVERSIONS	2 OF 3	1 OF 2
RED-ZONE SCORES-CHANCES	5-6	3-3
SACKS BY: NUMBER-YARDS	1-8	0-0

RUSHING: Louisiana-Elijah Mitchell 19-127; Trey Ragas14-98; Levi Lewis 7-25; Chris Smith 3-18; TEAM 3-minus 3. UTSA-Sincere McCormick 23-122: Frank Harris 18-91: Kaedric Cobbs 3-10

PASSING: Louisiana-LeviLewis 12-22-0-146; Dalen Cambre 0-1-0-0. UTSA-Frank Harris 13-21-1-208

RECEIVING: Louisiana-Kyren Lacy 4-38; Chris Smith 3-32; Elijah Mitchell 2-45; Jalen Williams 1-15; Calif Gossett 1-14; Neal Johnson 1-2. **UTSA-**Zakhari Franklin 5-115; Joshua Cephus 3-26; Leroy Watson 2-37; Sincere McCormick 2-9; Oscar Cardenas 1-21.

INTERCEPTIONS: Louisiana-Percy Butler 1-0. UTSA-None

FUMBLES: Louisiana-Trey Ragas 1-1: TEAM 1-0, UTSA-Frank Harris 1-1.

21-24

24-24

24-31

«2020 CONFERENCE USA REVIEW»

			FINA	L STA	NDINGS				
West Division		Con	ference	USA			Ov	erall	
Team	W-L	Pct.	Н	A	Div.	W-L	Pct.	Н	A
x - UAB	3-1	<i>.7</i> 50	2-0	1-1	2-1	6-3	.667	3-1	3-2
UTSA	5-2	.714	4-0	1-2	4-1	7-5	.583	5-1	2-4
Louisiana Tech	4-2	.667	2-1	2-1	4-1	5-5	.500	3-1	2-4
North Texas	3-4	.429	1-3	2-1	2-3	4-6	.400	2-4	2-2
Rice	2-3	.400	0-2	2-1	1-2	2-3	.400	0-2	2-1
Southern Miss	2-4	.333	1-3	1-1	1-3	3-7	.300	2-5	1-2
UTEP	0-4	.000	0-1	0-3	0-3	3-5	.375	2-1	1-4
East Division		Con	ference	USA		Overall			
Team	W-L	Pct.	Н	A	Div.	W-L	Pct.	Н	A
y Marshall	4-1	.800	2-1	2-0	3-0	7-3	.700	5-2	2-1
Florida Atlantic	4-2	.667	3-0	1-2	3-1	5-4	.556	4-0	1-4
WKU	4-3	.571	2-1	2-2	3-2	5-7	.417	3-2	2-5
Charlotte	2-2	.500	1-1	1-1	0-2	2-4	.333	1-0	1-4
Middle Tennessee	2-4	.333	0-2	2-2	1-2	3-6	.333	0-3	3-3
FIU	0-3	.000	0-2	0-1	0-3	0-5	.000	0-3	0-2
x - Conference Champion									
y - Division Champion									

C-USA CHAMPIONSHIP

(Marshall, W.Va.) | December 18

UAB 22, Marshall 13

BOWL SCHEDULE/RESULTS

SERVPRO FIRST RESPONDER BOWL

(Dallas, Texas) <u>Saturday, Dec. 26</u> #16 Louisiana 31, UTSA 24

LENDINGTREE BOWL

(Mobile, Ala.) Saturday, Dec. 26 Georgia State 39, WKU 21

CAMELIA BOWL

(Montgomery, Ala.) <u>Friday, Dec. 25</u> Buffalo 17, Marshall 10

MONTGOMERY BOWL

(Montgomery, Ala.)
Wednesday, Dec. 23
Memphis 25, Florida Atlantic 10

R+L CARRIERS NEW ORLEANS BOWL

(New Orleans, La.)

<u>Wednesday, Dec. 23</u>

Georgia Southern 38, Louisiana Tech 3

MYRTLE BEACH BOWL

(Conway, S.C.) <u>Monday, Dec. 21</u> Appalachian State 56, North Texas 28

UNION HOME MORTGAGE GASPARILLA BOWL

(Tampa, Fla.)
<u>Saturday, Dec. 26</u>
UAB vs. South Carolina (canceled)

CONFERENCE USA AWARDS

COACH OF THE YEAR

Doc Holliday - Marshall

MOST VALUABLE PLAYER

Jaelon Darden - WR - North Texas

OFFENSIVE PLAYER OF THE YEAR

Sincere McCormick - RB - UTSA

DEFENSIVE PLAYER OF THE YEAR

Tavante Beckett - LB - Marshall

SPECIAL TEAMS PLAYER OF THE YEAR

Lucas Dean - P - UTSA

NEWCOMER OF THE YEAR

Luke Anthony - QB - Louisiana Tech

FRESHMEN OF THE YEAR

Grant Wells - QB - Marshall



ALL-CONFERENCE USA (UTSA Players Only)

First Team

Sincere McCormick, RB Rashad Wisdom, DB Hunter Duplessis, K Lucas Dean, P

Second Team

Spencer Burford, OL Makai Hart, OL Ahofitu Maka, OL

Honorable Mention

Frank Harris, QB Leroy Watson, TE Joshua Cephus, WR Zakhari Franklin, WR Lorenzo Dantzler, DL Jaylon Haynes, DL Brandon Matterson, DL Trevor Harmanson, LB Charles Wiley, LB Corey Mayfield Jr., DB Brennon Dingle, KR Caleb Cantrell, LS

C-USA ALL-FRESHMAN TEAM (UTSA Players Only)

Demetris Allen, OL Christian Clayton, DL Jamal Ligon, LB Ken Robinson, DB

RECORD BOOK



TEAM

RUSHING

Rushes

59 at Middle Tennessee; 11/5/16 Game

Season 524; 2016

Rushing Yards

___ 443 vs. North Texas; 11/28/20 Game

2,585; 2020 Season

Per Game 215.4; 2020

Rushing Yards Per Attempt

Game_____ 10.1 vs. North Texas; 11/28/20

5.21; 2020 Season

Rushing Touchdowns

Game_____ 6 vs. Northwestern Oklahoma State; 9/22/12

_ 6 vs. Southern Miss; 10/8/16

24: 2020

PASSING

_____ 52 at Sam Houston State; 10/1/11 Game_

Season_____412; 2013

Completions

Game __ 36 vs. Houston; 9/28/13

___ 259; 2013 Season

Passing Yards

Game_____414 vs. Charlotte; 11/26/16

_2,909; 2013

Per Game 242.4; 2013

Completion Percentage

Season_____ 62.9 (259-412); 2013

Passing Efficiency

245.9 vs. Southern Miss; 10/8/16 Game

140.15; 2012 Season

Yards Per Completion

Game_____21.0 vs. Rice; 11/21/15

12.9; 2016 Season

Passing Touchdowns

Game_____ 4 at Louisiana Tech; 11/3/12

4 vs. Oklahoma State; 9/7/13

4 vs. Louisiana Tech; 10/10/15

4 vs. UTEP; 10/22/16

_ 4 vs. Southern; 9/16/17

Season_____ 26; 2016

Fewest Interceptions

Game_____0 (53x), last vs. North Texas; 11/28/20

7; 2012, 2016, 2017 Season

Most Interceptions

Game_ _4 vs. Houston; 9/28/13

__ 4 vs. FIU; 11/10/18

__ 13; 2013 Season

TOTAL OFFENSE

Total Offense Yards

__624 vs. North Texas; 11/29/20 Game_

5,014; 2013

Per Game____417.8; 2013

Plays

Game_ _ 95 at Arizona; 9/3/15

Season_____ 870; 2015

Per Game____72.5; 2015

Yards Per Play

___ 11.3 vs. Southern Miss; 10/8/16 Game

5.98: 2013



Sincere McCormick rushed for a school record 251 yards to help UTSA shatter program marks for total offense and rushing yards in a 49-17 win over North Texas in 2020.

First Downs

__ 31 vs. Oklahoma State; 9/7/13

_31 at North Texas; 10/31/15

263; 2013 Season__ Per Game 21.9; 2013

Third-Down Conversions

Game_____ 14 (of 20) at North Texas; 11/23/13

_ 91 (of 207); 2016

Fourth-Down Conversions

Game_____4 (of 6) vs. Rice; 10/12/13

4 (of 6) at Louisiana Tech; 11/12/16

_ 4 (of 4) vs. Louisiana Tech; 10/24/20

Season_____ 17 (of 31); 2019

<u>Time of Possession</u>

Game_____41:29 at Georgia State; 9/8/12

Season_____ 408:47; 2016

Per Game 33:13; 2017

Fewest Turnovers

Game_____0 (22x), last vs. North Texas; 11/28/20

___ 12; 2020

Most Turnovers

____7 at Oklahoma State; 9/19/15 Game

__ 23; 2015, 2019 Season

Game_____ 5 vs. San Jose State; 10/20/12

__ 5 at Oklahoma State; 9/19/15

___ 15; 2017 Season__

Fewest Penalties

Game_____ 1 (for 15) at North Texas; 9/21/19

Season_ ___ 63 (for 632); 2011

Most Penalties

Game_____ 15 (for 142) vs. Northwestern Oklahoma State; 9/22/12

_ 94 (for 913); 2012

SCORING

56 vs. Northwestern Oklahoma State; 9/22/12 Game

379: 2016 Season

Per Game 31.2: 2012

<u>Touchdowns</u>

Game_____ 8 vs. Northwestern Oklahoma State; 9/22/12

49; 2016 Season

Game_____ 8 (of 8) vs. Northwestern Oklahoma State; 9/22/12

Season_____45 (of 45); 2012

Two-Point Conversions

Game_____2 vs. Florida Atlantic; 11/23/19

Season_____3; 2019

Field Goals

_ 4 (of 4) vs. Bacone; 9/24/11 Game_

4 (of 4) at South Alabama; 9/1/12

_ 4 (of 4) vs. Southern Miss; 11/13/14

Season_____ 20 (of 24); 2017

Field Goal Percentage

Season_____ 85.0 (17-20); 2020

1 vs. Arizona: 9/4/14

__ 1 at UTEP; 10/3/15

1 vs. Texas State; 9/22/18

1 at Southern Miss; 11/21/20 Season_____1; 2014, 2015, 2018, 2020

SPECIAL TEAMS

_ 11 vs. Bacone; 9/24/11

___ 74; 2012 Season

Touchbacks

Game_____7 at Idaho; 11/17/12

Season_____27; 2016

Kickoff Returns

Game_____10 at Oklahoma State; 9/19/15

Kickoff Return Yards Game_____ 200 at Oklahoma State; 9/19/15

_ 1,453; 2015 Season_

70; 2015

Kickoff Return Average

Season

_ 11 at Oklahoma State; 9/13/14

11 vs. UTEP; 10/25/14

23.42; 2011

Season__ 84: 2014

Punting Average

Season_____46.0; 2020

Game_____7 vs. Alabama State; 9/3/16

_33; 2014

Punt Return Yards

Game_____ 132 vs. Northwestern Oklahoma State; 9/22/12

281; 2012 Season

Punt Return Average

Season_____ 15.61; 2012

Blocked Kicks Game_____ 1 (18x), last vs. Middle Tennessee; 9/25/20

_6; 2011 Season

«TEAM / INDIVIDUAL RECORDS»



UTSA held Houston to minus-26 rushing yards in a 27-7 road victory in the 2014 season opener.

DEFENSE

Fewest Rushing Yards Allowed

-26, at Houston, 8/29/14 Game 1,262, 2011 Season Per Game 107.8, 2012

Fewest Rushing Attempts Allowed

Game_____ 19, vs. Charlotte, 11/26/16 365, 2011

Fewest Rushing Yards Per Attempt Allowed

Season_____ 3.3, 2012

Fewest Rushing Touchdowns Allowed

10, 2017 Season_

Fewest Passing Yards Allowed

Completion__ 11.6, 2013 __ 18, Army, 9/14/19 Season_ _ 1,761, 2017 Per Game____ 160.1, 2017

Fewest Passing Completions Allowed

Game_____1, Army, 10/17/20 128, 2017

Pass Efficiency Defense

__ 112.2, 2017 Season

Fewest Passing Touchdowns Allowed

Season 11, 2011

Total Defense

Per Play _____ 4.98, 2017 _ 149, vs. Southern, 11/16/17 Season_____3,166, 2017

Per Game____ 287.8, 2017

Fewest Points Allowed

Game_____3, vs. Northeastern State, 9/3/11 3, vs. Northwestern Oklahoma State, 9/22/12

3, at Rice, 10/6/18 ___ 187, 2017 Per Game____ 17.0, 2011

Fewest Touchdowns Allowed

Season_ 24, 2017

Turnovers Gained

Game_____ 6, at Houston, 8/29/14 29, 2012

__+14 (29/15), 2012

Tackles

103, at Rice, 11/8/14 Game 934, 2016 Season

Solo Tackles

__ 63, vs. Oklahoma State, 9/7/13

530, 2018

Assisted Tackles

_ 67, at Rice, 11 / 8 / 14 Game 494, 2016 Season

Tackles For Loss

_ 14 (for 46), at Texas State, 9/12/20 _ 14 (for41), at Florida Atlantic, 10/31/20 96 (for 344), 2019

Per Game____ 8.0, 2019

Sacks

__ 6, vs. Alabama State, 9/3/16 Game

Season____ 27 (for 166), 2016

Per Game 2.2, 2019

Quarterback Hurries

_ 8, vs. Middle Tennessee, 9/25/20 8, vs. North Texas, 11/28/20

_45, 2020

Forced Fumbles

__ 6, vs. FIU, 10/11/14 Game

16, 2012

Fumbles Recoveries

3 (3x), last vs. FIU, 10/11/14 Game

16, 2012 Season

Fumble Return Touchdowns

Season_____2, 2013; 2017

Interceptions

4. at Houston, 8/29/14 4, at UTEP, 10/3/15

14, 2015

Interception Return Yards

101, vs. Minot State, 11/19/11 Game

218 2015 Season

Interception Return Touchdowns

__ 2, at UTEP, 10/3/15 Game 2, 2011; 2015; 2019 Season

Passes Defended

__ 12, at Houston, 8/29/14

60, 2015

INDIVIDUAL

RUSHING

37, Sincere McCormick vs. Louisiana Tech, 10/24/20

249, Sincere McCormick, 2020 Season

474, Jarveon Williams, 2013-16 Career

__ 251, Sincere McCormick vs. North Texas, 11/28/20 Game

1,467, Sincere McCormick, 2020 Season

2,450, Sincere McCormick, 2019-20

Rushing Yards Per Attempt

__ 13.9, Tyrell Clay vs. Rice, 10/21/17 (10 attempts) _ 6.0, Jarveon Williams, 2015 (207 attempts)

5.8, Sincere McCormick, 2019-20 (426 attempts)

Rushing Yards Per Game

Season _____ 133.4, Sincere McCormick, 2020

Career _____ 106.5, Sincere McCormick, 2019-20

100-Yard Rushing Games

7, Sincere McCormick, 2020 10. Sincere McCormick, 2019-20 Career

Rushing Touchdowns

_3, Evans Okotcha at Georgia State, 9/15/12 3, Eric Soza at Idaho, 11/17/12 3, Jalen Rhodes vs. Southern Miss, 10/8/16 3, Jarveon Williams at Middle Tennessee, 11/5/16 3, Frank Harris at Texas State, 9/12/20 3, Sincere McCormick vs. Louisiana Tech, 10/24/20 11, Sincere McCormick, 2020

Rushing Yards by a Freshman

Game_____ 189, Sincere McCormick at UTEP, 10/5/19 983, Sincere McCormick, 2019

20, David Glasco II, 2011-14

Rushing Yards by a Quarterback

_ 123, Frank Harris vs. UIW, 8/31/19 545 Dalton Sturm 2017

_ 1,227, Dalton Sturm, 2014-17

PASSING

Career

52, Eric Soza at Sam Houston State, 10/1/11 Game 377, Eric Soza, 2013 Season

966. Eric Soza. 2011-13 Career

Completions

30, Eric Soza at Arizona, 9/14/13 Game_ 30, Eric Soza at North Texas, 11/23/13

236, Eric Soza, 2013 Season Career _ 574, Eric Soza, 2011-13

Passing Yards

367, Dalton Sturm vs. Southern Miss, 10/7/17 Game 2,719, Eric Soza, 2013 Season 6,952, Eric Soza, 2011-13


Completion Percentage 86.4 (19-22), Dalton Sturm vs. Southern, 9/16/17 63.6 (159-250), Frank Harris, 2020 Season _66.0 (225-341), Frank Harris, 2019-20

Passing Efficiency

Career

257.9, Dalton Sturm vs. Southern, 9/16/17

142.2, Eric Soza, 2012 Season_ 134.7, Dalton Sturm, 2014-17



Eric Soza set numerous UTSA passing records during his three-year career, including career passing yards (6,952), consecutive games with a touchdown pass (10) and most passes thrown without an interception (256).

«INDIVIDUAL RECORDS»



Dalton Sturm finished his career with a UTSA-best 49 touchdown passes and a 134.7 passing efficiency.

300-Yard Passing Games

Season_____2, Eric Soza, 2013 _ 3, Eric Soza, 2011-13

Passing Touchdowns

Game4, Eric Soza at Louisiana Tech, 11/3/12
4, Dalton Sturm vs. Louisiana Tech, 10/10/15
4, Dalton Sturm vs. Southern, 9/16/17
Season 20, Eric Soza, 2012
20, Dalton Sturm, 2016
Career 49, Dalton Sturm, 2014-17

Passing Yards by a Freshman

Game_	332, Blake Bogenschutz at Arizona, 9/3/15
Season	897 Blake Bogenschutz 2015

Consecutive Games with a Touchdown Pass

Career	10, Eric Soza, 2011-12
	10, Dalton Sturm, 2015-16

Consecutive Completions

Game	13,	Frank	Harris vs.	UIW,	8/31,	/19

Most Passes Without an Interception

Career	256,	Eric	Soza,	2012

RECEIVING

Receptions

Game	12, Zakhari Franklin, vs. Army, 10/17/20
Season	58, Greg Campbell Jr., 2018
	58, Joshua Cephus, 2020
Career	130, Kam Jones, 2011-14

Receiving Yards

Game	186, Greg Campbell Jr., vs. UNT, 11/24/18
Season	694, Zakhari Franklin, 2020
Career	1,630, Kerry Thomas Jr., 2014-17

Yards Per Reception

Season	18.9, Josh Stewart, 2016
Career	18.3, Kenny Bias, 2011-15

Receiving Yards Per Game

Season	69.4,	Zakhari	Franklin,	2020
Career	62.4,	Zakhari	Franklin,	2020

100-Yard Receiving Games

Season	_4,	Zakhari	Franklin,	2020
Career	_ 5,	Zakhari	Franklin,	2019-20

Receiving Touchdowns

Game	2, Cole Hubble at Louisiana Tech, 11/3/12
	2, Kenny Bias vs. Oklahoma State, 9/7/13
	2, JaBryce Taylor vs. Louisiana Tech, 10/10/15
	2, David Morgan II vs. Louisiana Tech, 10/10/15
	2, Aaron Grubb vs. Old Dominion, 11/7/15
	2, Josh Stewart at Rice, 10/15/16
	2, Kerry Thomas Jr. vs. UTEP, 10/22/16
	2, Shaq Williams vs. Southern, 9/16/17
	2, Marquez McNair vs. Southern Miss, 10/7/17
	2, Zakhari Franklin vs. Rice, 10/19/19
	2, Zakhari Franklin vs. Army, 10/17/20
Season	8, Kerry Thomas Jr., 2016
Career	17, Kerry Thomas Jr., 2014-17
Receivina	Yards by a Freshman

Game	134, Zakhari Franklin at Old Dominion,	11/9/19
Season	_578, Kam Jones, 2011	

Consecutive Games with a Reception

_ 24, Kam Jones, 2012-14

MISCELLANEOUS

Total Offense Yards

Game	395, Dalton Sturm vs. Southern Miss, 10/7/17
Season	3,088, Eric Soza, 2013
Career	7.970, Eric Soza, 2011-13

All-Purpose Yards

Game	254, Sincere McCormick vs North Texas, 11/28/20
Season	_ 1,598, Sincere McCormick, 2020
Career	3,463, Jarveon Williams, 2013-16

Consecutive Games Played

Career	48,	Eric	Banks,	2016-19
--------	-----	------	--------	---------

Consecutive Games Started

Career _____ 46, Nate Leonard, 2011-14

SCORING

Points

Game 18, Sean lanno vs. Bacone, 9/24/11
18, Evans Okotcha at Georgia State, 9/15/12
18, Eric Soza at Idaho, 11/17/12
18, Kenny Bias vs. Oklahoma State, 9/7/13
18, Jalen Rhodes vs. Southern Miss, 10/8/16
18, Jarveon Williams at Middle Tennessee, 11/5/16
18, Frank Harris at Texas State, 9/12/20
18, Sincere McCormick vs. Louisiana Tech, 10/24/20
Season 66, Evans Okotcha, 2012
Career 134, David Glasco II, 2011-14

Points by a Kicker

Game	18, Sean lanno vs. Bacone, 9/24/1
Season	91, Hunter Duplesses, 2020
Career	256, Sean lanno, 2011-14

<u>Touchdowns Scored</u>

Game	_ 3, Evans Okotcha at Georgia State, 9/15/12
	_ 3, Eric Soza at Idaho, 11 / 17 / 12
	_ 3, Kenny Bias vs. Oklahoma State, 9/7/13
	_ 3, Jalen Rhodes vs. Southern Miss, 10/8/16
	_ 3, Jarveon Williams at Middle Tenn., 11/5/16
	_ 3, Frank Harris at Texas State, 9/12/20
	3, Sincere McCormick vs. Louisiana Tech, 10/24/20
Season	_ 11, Evans Okotcha, 2012
	_ 11, Sincere McCormick, 2020

Touchdowns Responsible For

Career _____ 22, David Glasco II, 2011-14

Season	26, Eric Soza, 2012
Career	62, Eric Soza, 2011-13

Career _____ 109, Sean lanno, 2011-14

Extra Points Made

Game	_7, Sean lanno vs. Minot State, 11/19/11
	7, Kristian Stern vs. Northwestern Oklahoma State, 9/22/12
	_7, Sean Ianno vs. UAB, 10/26/13
	_7, Victor Falcon vs. Southern Miss, 10/8/16
	_7, Hunter Duplessis vs. UTEP, 11/14/20
	_7, Hunter Duplessis vs. North Texas, 11/28/20
Season	_ 43, Victor Falcon, 2016

Extra Points Attempted

Season	43,	Victor Falcon, 2016
Career	111.	Sean lanno, 2011-14

Consecutive Extra Points Made

Career	101,	Sean	lanno,	2011-14
--------	------	------	--------	---------

Field Goals

Game	_4, Sean Ianno vs. Bacone, 9/24/11
	_4, Sean Ianno at South Alabama, 9/1/12
	4, Sean Ianno vs. Southern Miss, 11/13/14
Season	19, Jared Sackett, 2017
Career	_49, Sean lanno, 2011-14

Consecutive Field Goals Made

___ 23, Hunter Duplessis, 2019-20

SPECIAL TEAMS

Kickoffs

Game	10, Sean lanno vs. Bacone, 9/24/11
Season	68, Daniel Portillo, 2016
Career	179, Daniel Portillo, 2014-17

Touchbacks

Game	7, Josh Ward at Idaho, 11/17/12
Season	27, Daniel Portillo, 2016
Career	62, Daniel Portillo, 2014-17

Kickoff Returns

Game	9, Matt Guidry at Louisiana Tech, 11/12/1
Season	36, Brett Winnegan, 2015
Career	68, Brett Winnegan, 2015-17, '19

Kickott Retu	<u>rn Yards</u>
Game	188, Matt Guidry at Louisiana Tech, 11/12/16
Season	747, Brett Winnegan, 2015

Career _____ 1,515, Brett Winnegan, 2015-17, '19

KICKOTT KET	rurn Average
Season	27.3, Kam Jones, 2014
Career	24.9, Kenny Harrison, 2011-14

Kickoff Return Touchdowns

<u>Punts</u>	
Game	11, Kristian Stern at Oklahoma State, 9/13/14
	11, Kristian Stern vs. UTEP, 10/25/14
Season	83, Kristian Stern, 2014



Sean Ianno holds career records for field goals, extra points made and total points scored.

«INDIVIDUAL RECORDS»



Kenny Harrison's 79-yard punt return for a touchdown in the 38-31 victory against Texas State on Nov. 24, 2012, was the first in program history.

Punting	Average

Game	49.3, Kristian Stern at UC Davis, 10/15/11
Season	46.0, Lucas Dean, 2020
Carner	42.2 Lugge Dogn 2010.20

Punt Returns

Game	7, JaBryce Taylor vs. Alabama State, 9/3/16
Season	24, Kenny Harrison, 2014
Career	43, Kenny Harrison, 2011-14
	43 Sheldon Jones 2018-20

Punt Return Yards

Game	81, Kenny Harrison vs. lexas State, 11/24/12
Season	208, Kenny Harrison, 2012
Career	377, Kenny Harrison, 2011-14

Punt Return Average

Season	17.3, Kenny Harrison, 2012
Career	8.8, Kenny Harrison, 2011-14

Punt Return Touchdowns

Game	_ 1, Kenny Harrison vs. Texas State, 11/24/12
Season	_ 1, Kenny Harrison, 2012
Career	_ 1, Kenny Harrison, 2011-14

DEFENSE

Total Tackles

Game	19, Jamal Ligon vs. Middle Tennessee, 9/25/20
Season	115, Josiah Tauaefa, 2016
Career	293, Triston Wade, 2011-14

Solo Tackles

Game	11, Duke Wheeler at Charlotte, 11/14/15
Season	67, C.J. Levine, 2018
Career	169 Triston Wade 2011-14

Assisted Tackles

Game	13, Josiah Tauaefa at Old Dominion, 9/24/16
Season_	65, Josiah Tauaefa, 2016
Career _	144, Drew Douglas, 2012-15

Tackles For Loss

Game	4.5, Robert Singletary vs. FIU, 10/11/1
Season	17.5, Marcus Davenport, 2017
Career	38.0, Marcus Davenport, 2014-17

Game	4.0, Marlon Smith vs. McMurry, 9/10
Season	8.5, Jason Neill, 2015
	8.5, Marcus Davenport, 2017
Career	22.0, Marcus Davenport, 2014-17

Quarterback Hurries

Quarierb	ack nornes
Game	4, Jason Neill vs. Northwestern Oklahoma State, 9/22/12
Season	8, Marcus Davenport, 2016
	8, Marcus Davenport, 2017
Career	21, Marcus Davenport, 2014-17

Game	2, Robert Singletary vs. FIU, 10/11/14
	2, Michael Egwuagu at Rice, 10/15/16
	2, Rashad Wisdom vs. UTEP, 11/14/20
Season	4, Nic Johnston, 2012
	4, Triston Wade, 2012
	4, Robert Singletary, 2014
Career	8, Triston Wade, 2011-14

Fumble Recoveries

Game	2, Nic Johnston vs. Bacone, 9/24/11
Season	3, Nic Johnston, 2011
Career	6, Triston Wade, 2011-14

rumbie ke	turn louchdowns
Game	1, Crosby Adams III vs. UAB, 10/26/13
	1, Nic Johnston at Tulsa, 11/2/13
	1, Steven Kurfehs vs. San Jose State, 10/20/12
	1, Josiah Tauaefa at Texas State, 9/23/17
	1, Marcus Davenport vs. Rice, 10/21/17
	1, Lorenzo Dantzler vs. Texas State, 9/22/18
Season	1, Steven Kurfehs, 2012
	1, Crosby Adams III, 2013
	1, Nic Johnston, 2013
	1, Josiah Tauaefa, 2017
	1, Marcus Davenport, 2017
	1, Lorenzo Dantzler, 2018
Career	1, Crosby Adams, 2011-14
	1, Nic Johnston, 2011-14
	1, Steven Kurfehs, 2011-13
	1, Josiah Tauaefa, 2016-17
	1, Marcus Davenport, 2014-17
	1, Lorenzo Dantzler, 2018



2017 Conference USA Defensive Player of the Year Marcus Davenport set UTSA career records with 38 tackles for loss, 22 sacks and 21 quarterback hurries.



Nic Johnston recovered two fumbles against Bacone College and three during the 2011 season, both school records.

Intercept	ions
Game	2, Triston Wade at Tulsa, 11/2/13
	2, Nate Gaines at UTEP, 10/3/15
	2, Bennett Okotcha at Southern Miss, 10/17/15
	2, Clayton Johnson vs. Rice, 10/21/17
Season	4, Erik Brown, 2012
	4, Triston Wade, 2012
	4, Triston Wade, 2014
	4, Bennett Okotcha, 2015
	4, Nate Gaines, 2017
	4, Cassius Grady, 2018
	4 Rashad Wisdom 2020

Interception Return Yards

Game_	93, Triston Wade at Tulsa, 11/2/13
Season_	107, Rashad Wisdom, 2020
Career _	195, Triston Wade, 2011-14

Career _____ 12, Triston Wade, 2011 - 14

interception	Keturn touchdowns
Game	2, Michael Egwuagu at UTEP, 10/3/15
Season	_ 2, Michael Egwuagu, 2015
Career	_ 2, Michael Egwuagu, 2013-15
	_ 2, Triston Wade, 2011-14
	_ 2, Rashad Wisdom, 2019-20

Passes Defended

Game	4, Nate Gaines at UTEP, 10/3/15
	4, Tariq Woolen vs. SFA, 9/25/20
Season	16, Erik Brown, 2012
Career	35, Triston Wade, 2011-14

LONGEST PLAYS

Yards Player	Play	TD	Opponent	Date
92Jarveon Williams	Rush	_ N _	vs. Southern Miss	10/8/16
87Kam Jones	_ Kickoff Return	_ N _	at Florida Atlantic	9/27/14
85Jarveon Williams	_ Rush	Y	vs. Colorado State	9/26/15
84Kenny Harrison	_ Kickoff Return	_ N _	at Georgia State	9/15/12
84Kam Jones	_ Rush	Y	at Tulsa	11/2/13
82Kenny Bias	Reception	Y	at New Mexico State	9/29/12
82Triston Wade	_ Interception Return _	Y	at Tulsa	11/2/13
82Michael Egwuagu	_ Blocked FG Return _	Y	at Louisiana Tech	11/12/16
81Rashad Wisdom	_ Interception Return _	Y	at Texas State	9/12/20
80Jalen Rhodes	Rush	Y	vs. Southern Miss	10/8/16

LONGEST RUSHES

Yards Player	TD	Opponent	<u>Date</u>
92Jarveon Williams	N	vs. Southern Miss	10/8/16
85Jarveon Williams	Y	vs. Colorado State	9/26/15
84Kam Jones	Y	at Tulsa	11/2/13
80Jalen Rhodes	Y	vs. Southern Miss	10/8/16
78Jarveon Williams	Y	vs. Rice	11/21/15
77Evans Okotcha	Y	vs. Minot State	11/17/11
73Tyrell Clay	N	vs. Rice	10/21/17
71Brett Winnegan	Y	at Texas State	9/23/17
71Frank Harris	N	vs. North Texas	11/28/20
70David Glasco II	N	vs. Southern Miss	11/13/14

LONGEST PASSES

Yards _Player	TD	Opponent	Date
82Eric Soza (to Kenny Bias)	Y	at New Mexico State	9/29/12
77Dalton Sturm (to Josh Stewart)	N	vs. Southern Miss	10/8/16
75Dalton Sturm (to Josh Stewart)	Y	at Rice	10/15/16
75Lowell Narcisse (to Joshua Cephus)	Y	vs. Southern Miss	11/16/19
73Dalton Sturm (to Kerry Thomas Jr.)	Y	vs. Charlotte	11/26/16
71Dalton Sturm (to Kerry Thomas Jr.)	Y	vs. Southern Miss	10/8/16
69Ryan Polite (to Evans Okotcha)	Y	vs. San Jose State	10/20/12
67Eric Soza (to Kenny Bias)	Y	vs. Oklahoma State	9/7/13
65Lowell Narcisse (to Zakhari Franklin)	N	at Old Dominion	11/9/19
63Eric Soza (to David Morgan II)	N	vs. Northeastern State	9/3/11
63Eric Soza (to Brandon Freeman)	Y	vs. Bacone	9/24/11

LONGEST KICKOFF RETURNS

Yards Player	_TD	Opponent	<u>Date</u>
87Kam Jones	_ N	at Florida Atlantic	9/27/14
84Kenny Harrison	_ N	at Georgia State	9/15/12
65Brett Winnegan	_ N	vs. Army	9/14/19
57Matt Guidry	_ N	at Middle Tennessee	11/5/16
51Brett Winnegan	_ N	at North Texas	10/14/17
48Matt Guidry	_ N	vs. Charlotte	11/26/16
44Matt Guidry	_ N	at Louisiana Tech	11/25/17
44B.J. Daniels	_ N	at Louisiana Tech	11/30/19
43Brennon Dingle	_ N	vs. Middle Tennessee	9/25/20
41Kenny Harrison	_ N	vs. Bacone	9/24/11

LONGEST PUNT RETURNS

Yards	Player	TD	Opponent	Date
	Kenny Harrison	_Y	_vs. Texas State	11/24/12
62	_Kenny Harrison	N	_vs. Oklahoma State	9/7/13
54	_Kenny Harrison	N	vs. Northwestern Oklahoma State	9/22/12
54	_Aaron Grubb	N	vs. Northwestern Oklahoma State	9/22/12
36	_Matt Guidry	N	_ at Louisiana Tech	11/12/16
34	_Kenny Harrison	N	_ vs. Arizona	9/4/14
31	_Kenny Harrison	N	_ at Oklahoma State	_9/13/14



2017 Ray Guy Award semifinalist Yannis Routsas owns four of the seven longest punts in UTSA history.



Jarveon Williams broke loose for a 92-yard run in the 2016 victory over Southern Miss, the longest play from scrimmage in UTSA history.

LONGEST INTERCEPTION RETURNS

Yards	_Player	TD	Opponent	<u>Date</u>
	Triston Wade	Y	at Tulsa	11/2/13
81	Rashad Wisdom	Y	at Texas State	9/12/20
67	Jason Neill	Y	vs. Minot State	_ 11/17/11
58	Dadrian Taylor	Y	at Texas A&M	11/2/19
40	Michael Egwuagu	Y	at UTEP	10/3/15
38	Triston Wade	Y	vs. Northwestern Oklahoma State _	9/22/12
36	Mauricio Sanchez	_ N	at Houston	8/29/14
35	_Nate Gaines	_ N	at Louisiana Tech	_ 11/25/17
34	Rashad Wisdom	Y	vs. Rice	_10/19/19
32	Trevor Baker	_ N	at UTEP	10/3/15

LONGEST FUMBLE RETURNS

Yards Player	TD	Opponent	<u>Date</u>
59Michael Egwuagu	N	vs. North Texas	10/29/16
50Steven Kurfehs	Y	vs. San Jose State	10/20/12
34Marcus Davenport	Y	vs. Rice	10/21/17
27Lorenzo Dantzler	Y	vs. Texas State	9/22/18
22Josiah Tauaefa	Y	at Texas State	9/23/17
16Crosby Adams III	Y	vs. UAB	10/26/13
16Crosby Adams III	N	vs. Tulane	11/9/13

LONGEST FIELD GOALS

Yards Player	Opponent	<u>Date</u>
53Sean lanno	at Florida Atlantic	9/27/14
51Jared Sackett	vs. UTEP	9/29/18
51Sean lanno	at South Alabama	9/1/12
51Daniel Portillo	vs. Kansas State	9/12/15
50Hunter Duplessis	vs. Army	10/17/20
49Hunter Duplessis	at Florida Atlantic	10/31/20
49Hunter Duplessis	vs. UTEP	11/14/20
48Sean lanno	vs. South Alabama	10/8/11
48Hunter Duplessis	at UAB	10/3/20
47Sean lanno	at South Alabama	9/1/12
47Jared Sackett	vs. Baylor	9/8/18

LONGEST PUNTS

Yards Player	Opponent	Date
69Kristian Stern	at Oklahoma State	9/13/14
67Lucas Dean	at Florida Atlantic	10/31/20
63Yannis Routsas	vs. Baylor	9/8/18
62Yannis Routsas	at UTEP	10/3/15
61Yannis Routsas	at North Texas	10/14/17
60Kristian Stern	at Tulsa	11/2/13
60 Yannis Routsas	at Old Dominion	9/24/16

LONGEST PLAYS AGAINST

* longest of each type of play

Yards	_Player	Play	_TD_	Team	Date
100	_Autrey Golden	Kickoff Return	Y	UTEP	9/21/13
96	_William Jackson	_ Interception Return _	Y	Houston	9/28/13
91	_Jeremiah Haydel	Punt Return	Y	Texas State	9/12/20
85	_Cayleb Jones	_ Pass (Anu Solomon) _	Y	Arizona	9/4/14
89	_Ito Smith	Rush	Y	Southern Miss	10/7/17
78	_Brandon Wilson	_ Blocked FG Return _	Y	Houston	9/28/13
74	_Marcus Ripley	Punt		Texas State	9/23/17
54	_Zane Gonzalez	Field Goal		Arizona State	9/16/16
45	_SaQwan Edwards _	Fumble Return	Y	New Mexico	8/31/13
45	_Kishawn McClain	Fumble Return	Y	North Texas	10/31/15

«GAME SUPERLATIVES»

100-PLUS RUSHING YARDS (34)

Yards	Player	Att	Opponent	Date
	Sincere McCormick	23	vs. North Texas	11/28/20
			at Texas State	
			at UTEP	
			at Charlotte	
174	Jalen Rhodes	15	at Texas State	9/23/17
173	Sincere McCormick	32	at Southern Miss	11/21/20
170	Jarveon Williams	13	vs. Colorado State	9/26/15
			vs. Southern Miss	
			vs. Louisiana Tech	
			vs. Rice	
153	Tyrell Clay	11	vs. Rice	10/21/17
			at UAB	
35	David Glasco II	21	at Tulsa	11/2/13
34	Sincere McCormick	23	at Old Dominion	11/9/19
33	Jarveon Williams	28	at UTEP	10/3/15
			vs. Army	
			at New Mexico	
24	Brenden Brady	26	vs. UTEP	11/14/20
			vs. UIW	
22	Jarveon Williams	15	vs. Southern Miss	10/8/16
22	Sincere McCormick	23	vs. Louisiana	12/26/20
19	Sincere McCormick	17	at Louisiana Tech	11/30/19
15	Lowell Narcisse*	19	at UTEP	10/5/19
13	Frank Harris*	6	vs. North Texas	11/28/20
09	Jarveon Williams	21	at Middle Tennessee	11/5/16
08	David Glasco II	16	vs. Southern Miss	11/13/14
			vs. Bacone	
			vs. Minot State	
			vs. Louisiana Tech	
			at North Texas	
			vs. UTEP	
			vs. Stephen F. Austin	
			at Baylor	
	Eric Soza*			

300-PLUS PASSING YARDS (8)

Yards	Player	Comp-Att-Int	Opponent	Date
367	Dalton Sturm	27-43-1	vs. Southern Miss	10/7/17
332	Blake Bogenschutz	25-43-1	at Arizona	9/3/15
325	Lowell Narcisse	21-40-1	vs. Southern Miss	11/16/19
316	Eric Soza	29-40-3	vs. Houston	9/28/13
314	Eric Soza	23-41-0	at Louisiana Tech	11/3/12
312	Frank Harris	22-26-0	vs. UTEP	11/14/20
308	Eric Soza	24-41-2	vs. Oklahoma State	9/7/13
302	Ryan Polite	20-32-1	vs. San Jose State	10/20/12

100-PLUS RECEIVING YARDS (18)

Yards	Player		Opponent	Date
186			vs. UNT	
145	Kerry Thomas Jr	5	vs. Charlotte	11/26/16
138	Zakhari Franklin	12	vs. Army	10/17/20
134	Zakhari Franklin	6	at Old Dominion	11/9/19
120	Kam Jones	8	at McNeese State	11/12/11
119	Zakhari Franklin	6	vs. Middle Tennessee	9/25/20
118	Zakhari Franklin	6	vs. UTEP	11/14/20
115	Zakhari Franklin	5	vs. Louisiana	12/26/20
113	Josh Stewart	7	at Louisiana Tech	11/12/16
109	David Morgan II	9	at Arizona	9/3/15
108	Brandon Freeman	5	at UC Davis	10/15/11
108	Greg Campbell Jr	10	vs. Southern Miss	10/7/17
106	Kerry Thomas Jr	10	vs. Marshall	11/18/17
103	Kam Jones	7	at Sam Houston State	10/1/11
103	Kam Jones	5	vs. South Alabama	10/8/11
103	Josh Stewart	2	at Rice	10/15/16
101	Cole Hubble	3	at Louisiana Tech	11/3/12
101	Josh Stewart	5	vs. Southern Miss	10/7/17



Greg Campbell Jr. set the single-game record for receiving yards with 186 against North Texas in 2018.

12-PLUS TACKLES (39)

No.	Player	UA-A	Opponent	Date
19	Jamal Ligon	8-11	vs. Middle Tennessee	9/25/20
16	Cody Rogers	7-9	at McNeese State	11/12/11
16	Kelechi Nwachuku	9-7	vs. Army	10/17/20
15	Duke Wheeler	10-5	vs. Louisiana Tech	10/10/15
15			at Old Dominion	
	Duke Wheeler	11-3	at Charlotte	11/14/15
14	Andrew Martel	10-4	at Southern Miss	10/20/18
14	C.J. Levine	4-10	at Marshall	11/17/18
14	Josiah Tauaefa	8-6	vs. North Texas	11/24/18
	Steven Kurfehs			
	Steven Kurfehs			
13	Brandon Reeves	4-9	vs. McNeese State	11/10/12
13	Duke Wheeler	6-7	vs. Old Dominion	11/7/15
13	Duke Wheeler	8-5	vs. Middle Tennessee	11/28/15
13	Josiah Tauaefa	9-4	vs. Alabama State	9/3/16
13	Josiah Tauaefa	7-6	vs. Louisiana Tech	10/13/18
13	Josiah Tauaefa	5-8	at Southern Miss	10/20/18
13	Darryl Godfrey	5-8	vs. FIU	11/10/18
	Rashad Wisdom			
13	Rashad Wisdom	6-7	vs. Louisiana	12/26/20
12	Mauricio Sanchez	6-6	at Sam Houston State	10/1/11
	Steven Kurfehs			
	Mark Waters			
12	Brandon Reeves	4-8	at South Alabama	9/1/12
12	Brandon Reeves	3-9	at New Mexico State	9/29/12
12	Brandon Reeves	6-6	at Rice	10/13/12
12	Nic Johnston	6-6	at Louisiana Tech	11/3/12
12	Triston Wade	9-3	at Arizona	9/14/13
12	Triston Wade	7-5	vs. Houston	9/28/13
12	Jens Jeters	4-8	vs. Southern Miss	11/13/14
12	Nate Gaines	9-3	vs. Louisiana Tech	10/10/15
12	Michael Egwuagu	5-7	at Colorado State	9/10/16
12	Josiah Tauaefa	5-7	vs. Southern Miss	10/8/16
12	La'Kel Bass	2-10	at Rice	10/15/16
12	C.J. Levine	7-5	at Southern Miss	10/20/18
12	Les Maruo	8-4	at Southern Miss	10/20/18
12	C.J. Levine	10-2	at UAB	11/3/18
12	Les Maruo	1-11	vs. FIU	11/10/18
12	Josiah Tauaefa	1-11	at Marshall	11/17/18

2-PLUS SACKS (22)

No	Player	Yds	Opponent	Date
4.0	Marlon Smith	27	vs. McMurry	9/10/11
3.0	Robert Singletary	17	vs. FIU	10/11/14
2.5	Marcos Curry	12	vs. Southern	9/16/17
2.5	Marcus Davenport	24	at North Texas	10/14/17
2.5	Josiah Tauaefa	20	vs. Texas State	9/22/18
2.0	Marlon Smith	16	at UC Davis	10/15/11
2.0	Codie Brooks	10	vs. Oklahoma State	9/7/13
2.0	Codie Brooks	99	at Marshall	10/5/13
2.0	Robert Singletary	16	at Marshall	10/5/13
2.0	Cody Rogers	8	vs. UTEP	10/25/14
2.0	Jason Neill	15	vs. North Texas	10/31/15
2.0	Jason Neill	9	at Charlotte	11/14/15
2.0	Marcus Davenport	6	vs. Rice	11/21/15
2.0	Jason Neill	8	vs. Rice	11/21/15
2.0	Marcus Davenport	2	vs. Alabama State	9/3/16
2.0	Josiah Tauaefa	14	vs. Alabama State	9/3/16
2.0	La'Kel Bass	12	at Middle Tennessee	11/5/16
2.0	Marcus Davenport	10	at Louisiana Tech	11/12/16
2.0	Marcus Davenport	8	vs. Rice	10/21/17
2.0	Lorenzo Dantzler	14	vs. UIW	8/31/19
2.0	Jarrod Carter-McLin	13	at UTEP	10/5/19
2.0	Jaylon Haynes	4	vs. Stephen F. Austin	9/19/20

2-PLUS INTERCEPTIONS (4)

No.	Player	Yds	Opponent	Date
2	Triston Wade	93	at Tulsa	11/2/13
2	Nate Gaines	11	at UTEP	10/3/15
2	Bennett Okotcha	14	at Southern Miss	10/17/15
2	Clayton Johnson	10	Rice	10/21/17

RUSHING

	Sincere McCormick	249	2020
2	Jarveon Williams	207	2016
	Jarveon Williams Sincere McCormick	177	2019
l	_ Jarveon Williams	173	2015
j	_ Jalen Rhodes	155	2016
	ing Yards		
1	_ Sincere McCormick	_ 1,467	2020
2	_ Jarveon Williams	_ 1,042	2015
3. —	_ Sincere McCormick	983	2019
4. <u>—</u> 5. <u>—</u>	_ Jarveon Williams _ Jalen Rhodes	900 827	2016 2016
	ing Yards Per Attempt (min. 75 at		
1	Jarveon Williams	6.02	2015
2	Sincere McCormick	5.89	2020
3	_ Frank Harris	5.56	2020
4	Sincere McCormick Jalen Rhodes	_5.55	2019
J	_ Jalen knodes	5.54	2010
	ing Yards Per Game	100 4	2020
۱. —	Sincere McCormick Jarveon Williams	04.7	2020
۷. <u> </u>	Sincere McCormick	94./	2010
ی. <u>—</u> ۵		69.7	2019
* · — 5.	_ Jalen Rhodes	07.2 68.9	2016 2016
			2010
	iing Touchdowns Sincere McCormick	11	2020
·· —		9	2016
	Frank Harris	9	2020
4.	Jarveon Williams	8	2015
	Evans Okotcha		
	Jarveon Williams	88	2016
	Sincere McCormick	88	2019
Pass	SSING ing Attempts Eric Soza	377	2013
Pass 1 2 3	ing Attempts _ Eric Soza _ Eric Soza _ Dalton Sturm	307 299	2011 2016
Pass 1 2 3 4	ing Attempts _ Eric Soza Eric Soza	307 299 297	2011 2016 2017
Pass 1 2 3 4 5	ing Attempts Eric Soza Eric Soza Dalton Sturm Dalton Sturm Eric Soza	307 299 297	2011 2016 2017
Pass 1 2 3 4 5 Pass	ing Attempts Eric Soza Eric Soza Dalton Sturm Dalton Sturm Eric Soza ing Completions	307 299 297 282	2011 2016 2017 2012
Pass 1 2 3 4 5 Pass 1	ing Attempts Eric Soza Eric Soza Dalton Sturm Dalton Sturm Eric Soza ing Completions Eric Soza	307 299 297 282	2011 2016 2017 2012 2012
Pass 1 2 3 4 5 Pass 1 2	ing Attempts Eric Soza Eric Soza Dalton Sturm Dalton Sturm Eric Soza ing Completions Eric Soza Dalton Sturm	307 299 297 282 236 185	2011 2016 2017 2012 2013 2013
Pass 1 2 3 4 5 Pass 1 2 3 3	ing Attempts Eric Soza Eric Soza Dalton Sturm Dalton Sturm Eric Soza ing Completions Eric Soza Dalton Sturm Eric Soza Fric Soza Tolton Sturm Eric Soza	307	2011 2016 2017 2012 2012 2013 2017 2011
Pass 1 2 33 44 55 Pass 11 22 23 44 44	ing Attempts Eric Soza Eric Soza Dalton Sturm Dalton Sturm Eric Soza ing Completions Eric Soza Dalton Sturm	307	2011 2016 2017 2012 2013 2017 2011 2016
Pass 1 2 3 4 5 Pass 11 22 33 4 55	ing Attempts Eric Soza Eric Soza Dalton Sturm Dalton Sturm Eric Soza ing Completions Eric Soza Dalton Sturm Eric Soza Dalton Sturm Eric Soza Dalton Sturm Eric Soza Dalton Sturm Eric Soza	307	2011 2016 2017 2012 2013 2017 2011 2016
Pass 1 2 3 4 5 Pass 1 2 3 4 5 Pass 1 5	ing Attempts Eric Soza Dalton Sturm Eric Soza Eric Soza Dalton Sturm Eric Soza Eric Soza Eric Soza Eric Soza		2011 2016 2017 2012 2013 2017 2011 2016 2012
Pass 1 2 3 4 5 Pass 1 2 9 1 2 2 2 2 2 2 2 2	ing Attempts Eric Soza Eric Soza Dalton Sturm Dalton Sturm Eric Soza Ding Completions Eric Soza Dalton Sturm Eric Soza	307 299 297 282 236 185 172 169 166 2,719 2,185	2011 2016 2017 2012 2013 2017 2011 2016 2012 2013 2017
Pass 1 2 3 4 5 Pass 1 22 33 4 5 Pass 1 2 33 4 5	ing Attempts Eric Soza Eric Soza Dalton Sturm Dalton Sturm Eric Soza Ding Completions Eric Soza Dalton Sturm Dalton Sturm Dalton Sturm Eric Soza	307 299 297 282 236 185 172 169 166 2,719 2,185 2,170	2011 2016 2017 2012 2013 2017 2011 2016 2012 2012
Pass 1 2 3 4 5 Pass 1 22 3 4 5 Pass 4 5 4 5 4 4 4 4 4 4 4 4 4	ing Attempts Eric Soza Eric Soza Dalton Sturm Dolton Sturm Eric Soza Ing Completions Eric Soza Dalton Sturm Eric Soza Dalton Sturm Eric Soza Dolton Sturm Eric Soza	307 299 297 282 236 185 172 169 166 2,719 2,185 2,170 2,148	2011 2016 2017 2012 2013 2017 2011 2016 2012 2013 2017 2016 2016 2017
Pass 1 2 3 4 55 Pass 1 22 3 4 55 Pass 4 55 4 54 64	ing Attempts Eric Soza Eric Soza Dalton Sturm Dalton Sturm Eric Soza Ding Completions Eric Soza Dalton Sturm Eric Soza	307 299 297 282 236 185 172 169 166 2,719 2,185 2,170 2,148	2011 2016 2017 2012 2013 2017 2011 2016 2012 2013 2017 2016 2016 2017
Pass 1 2 3 4 5 Pass 1 2 3 4 5 Pass 4 5 Pass Pass Pass Pass	ing Attempts Eric Soza Eric Soza Dalton Sturm Dalton Sturm Eric Soza Dalton Sturm Dalton Sturm Dalton Sturm Dalton Sturm Dalton Sturm Eric Soza Dalton Sturm Dalton Sturm Eric Soza Eric Soza		2011 2016 2017 2012 2013 2013 2017 2011 2016 2012 2018 2017 2016 2011 2016 2011
Pass 1 2 3 4 5 Pass 1 2 3 4 5 Pass 1 2 5 Pass 1 2 3 4 5 Pass 1 2 3 4 5	ing Attempts Eric Soza Eric Soza Dalton Sturm Dalton Sturm Eric Soza Eric Soza Dalton Sturm Eric Soza Dalton Sturm Eric Soza		2011 2016 2017 2012 2013 2017 2017 2011 2016 2012 2018 2017 2016 2011 2016 2011 2012
Pass 1 2 3 4 55 Pass 1 2 33 44 55 Pass 1 2	ing Attempts Eric Soza Eric Soza Dalton Sturm Dalton Sturm Eric Soza ing Yards Dalton Sturm Dalton Sturm Eric Soza Dalton Sturm Eric Soza Dalton Sturm Dalton Sturm Dalton Sturm Dalton Sturm Dalton Sturm Dalton Sturm Eric Soza Eric Soza Eric Soza		2011 2016 2017 2012 2013 2017 2011 2016 2012 2013 2017 2011 2016 2012 2013 2017 2016 2011 2012
Pass 1 2 3 4 55 Pass 1 2 33 44 55 Pass 1 2	ing Attempts Eric Soza Eric Soza Dalton Sturm Dalton Sturm Eric Soza Dalton Sturm Dalton Sturm Dalton Sturm Dalton Sturm Dalton Sturm Eric Soza Dalton Sturm Dalton Sturm Eric Soza Eric Soza		2011 2016 2017 2012 2013 2017 2011 2016 2012 2013 2017 2011 2016 2012 2013 2017 2016 2011 2012
Pass 1 2 3 4 5 4 5 Pass 4 5 Pass 4 4 5 Pass 4 4 5 4 5 4 5 4 5 4 5 4 5 4 5 4 5 6	ing Attempts Eric Soza Dolton Sturm Eric Soza ing Yards Eric Soza Dolton Sturm Dolton Sturm Eric Soza		2011 2016 2017 2012 2013 2017 2011 2016 2012 2013 2017 2016 2011 2012 2012 2013 2017 2016 2011 2012
Pass 1 2 3 4 5 4 5 Pass 4 5 Pass 4 4 5 Pass 4 4 5 4 5 4 5 4 5 4 5 4 5 4 5 4 5 6	ing Attempts Eric Soza Eric Soza Dalton Sturm Dalton Sturm Eric Soza Eric Soza ing Yards Eric Soza Dalton Sturm Eric Soza Eric Soza Eric Soza Dalton Sturm Eric Soza Eric Soza Eric Soza Eric Soza Eric Soza		2011 2016 2017 2012 2013 2017 2011 2016 2012 2013 2017 2016 2011 2012 2012 2013 2017 2016 2011 2012
Pass 1 2 3 4 5 Pass 1 2 3 4 5 Pass 1 2 3 4 5 Pass 1 2 5 Com	ing Attempts Eric Soza Eric Soza Dalton Sturm Eric Soza Ding Completions Eric Soza Dalton Sturm Dalton Sturm Dalton Sturm Dalton Sturm Dalton Sturm Eric Soza Dalton Sturm Dalton Sturm Dalton Sturm Eric Soza Dalton Sturm Dalton Sturm Eric Soza Eric Soza Eric Soza Eric Soza Eric Soza Eric Soza Dalton Sturm Blake Bogenschutz		2011 2016 2017 2012 2013 2017 2011 2016 2012 2018 2017 2011 2016 2011 2012 2013 2017 2016 2011 2016 2017 2016
Pass 1 2 3 4 5 Pass 1 2 9	ing Attempts Eric Soza Eric Soza Dalton Sturm Ditton Sturm Eric Soza Dalton Sturm Dalton Sturm Dalton Sturm Eric Soza Dalton Sturm Dalton Sturm Eric Soza Dalton Sturm Dalton Sturm Eric Soza Dalton Sturm Blake Bogenschutz pletion Percentage (min. 100 atter Frank Harris		2011 2016 2017 2012 2013 2017 2011 2016 2012 2013 2017 2016 2011 2012 2012 2013 2017 2016 2011 2012 2017 2016 2017 2016 2017 2017 2018 2017 2018 2017 2018 2017 2018 2017 2018 2018 2019 2019 2019 2019 2019 2019 2019 2019
Pass 1 2 3 4 5 Pass 1 2 3 4 5 Pass 1 2 3 4 5 Com 1 2 1 2 3 4 5 Com	ing Attempts Eric Soza Eric Soza Dalton Sturm Dalton Sturm Eric Soza Dalton Sturm Dalton Sturm Eric Soza Dalton Sturm Dalton Sturm Eric Soza Dalton Sturm Blake Bogenschutz pletion Percentage (min. 100 attername to particular state pletion percentage (min. 100 attername to		2011 2016 2017 2012 2013 2017 2011 2016 2012 2013 2017 2016 2011 2016 2011 2012 2017 2016 2017 2016 2017 2017 2016 2017 2017 2018 2017 2018 2019 2019 2019 2019 2019 2019 2019 2019
Pass 1 2 33 44 55 Pass 11 2 33 44 55 11 2 33 44 55 11 2 33 44 55 11 2 33 44 55 11 23 33 44 55 11 23 33 44 55 55 56	ing Attempts Eric Soza Eric Soza Dolton Sturm Dolton Sturm Eric Soza Dolton Sturm Dolton Sturm Eric Soza Dolton Sturm Dolton Sturm Eric Soza Dolton Sturm Blake Bogenschutz pletion Percentage (min. 100 atter Frank Harris Eric Soza Dolton Sturm		2011 2016 2017 2012 2013 2017 2011 2016 2012 2013 2017 2016 2011 2012 2012 2017 2016 2011 2012 2017 2016 2011 2012 2017 2017 2018 2018 2018 2019 2019 2019 2019 2019 2019 2019 2019
Pass 1 2 33 4 55 Pass 11 22 33 4 55 Pass 11 23 34 55 Pass 34 55 Pass 34 55 65	ing Attempts Eric Soza Eric Soza Dalton Sturm Dation Sturm Eric Soza Dalton Sturm Dalton Sturm Dalton Sturm Eric Soza Dalton Sturm Dalton Sturm Balton Sturm Eric Soza Dalton Sturm Blake Bogenschutz Dalton Sturm Blake Bogenschutz	236	2011 2016 2017 2012 2013 2017 2011 2016 2012 2018 2017 2016 2011 2012 2017 2015 2020 2033 2017 2015
Pass 1 2 3 4 5 Pass 1 2 3 4 5 Pass 1 2 3 4 5 1 2 3 4 5 5 Pass 5 1 2 3 4 5 5 6	ing Attempts Eric Soza Eric Soza Dalton Sturm Eric Soza Eric Soza Dalton Sturm Dalton Sturm Eric Soza Dalton Sturm Dalton Sturm Eric Soza Eric Soza Eric Soza Eric Soza Dalton Sturm Blake Bogenschutz pletion Percentage (min. 100 atte Frank Harris Eric Soza Dalton Sturm Blake Bogenschutz Dalton Sturm Blake Bogenschutz		2011 2016 2017 2012 2013 2017 2011 2016 2012 2018 2017 2016 2011 2012 2017 2015 2020 2033 2017 2015
Pass 1 2 3 4 5 Pass Pass Pass Pass Pass Pass Pass Pa	ing Attempts Eric Soza Dolton Sturm Eric Soza Eric Soza Dolton Sturm Eric Soza Dolton Sturm Eric Soza Dolton Sturm Dolton Sturm Eric Soza Dolton Sturm Blake Bogenschutz Pletion Percentage (min. 100 atternost Sturm Blake Bogenschutz Dolton Sturm		2011 2016 2017 2012 2013 2017 2011 2016 2012 2013 2017 2016 2011 2012 2012 2017 2015 2020 2013 2017 2015
Pass 1 2 3 4 2 2 3 4 5 Pass 1 2 1 2 2 3 4 5 Pass 1 2 1 2 2 3 4 5	ing Attempts Eric Soza Dolton Sturm Dolton Sturm Dolton Sturm Eric Soza Dolton Sturm Dolton Sturm Dolton Sturm Eric Soza Dolton Sturm Blake Bogenschutz		2011 2016 2017 2012 2013 2017 2011 2016 2012 2013 2017 2016 2011 2016 2011 2017 2015 2020 2013 2017 2015 2016 2017 2017 2016 2017 2018 2019 2019 2019 2019 2019 2019 2019 2019
Pass 1 2 3 4 5 Pass 2 3 4 5 Pass 2 3 4 5 Pass 4 5 Pass 2 3 4 5 Pass 4 5 Pass 4 5 Pass 5	ing Attempts Eric Soza Eric Soza Dolton Sturm Dolton Sturm Eric Soza Dolton Sturm Dolton Sturm Dolton Sturm Eric Soza Dolton Sturm Blake Bogenschutz Dolton Sturm	307 299 297 282 236 185 172 169 166 2,719 2,185 2,170 2,148 2,085 214.8 208.5 198.6 179.4 208.5 179.4 208.5 179.4 208.5 179.4 208.5 179.4 208.5 179.4 208.5 179.4	2011 2016 2017 2012 2013 2017 2011 2016 2012 2018 2017 2016 2011 2012 2017 2015 2020 2013 2017 2015 2020 2013 2017 2015 2020 2013 2017 2015 2020 2020 2020 2020 2020 2020 2020
Pass 1 2 3 2 2 3 2 2 3 4 5 Pass 1 2 3 4 5 Pass 1 2 3 4 2 3 4 5 Pass 1 2 3 4 2 3 4 5 Pass 2 3 4 5 Pass 4 5 Pass 5 Pass 6 Pass 6 Pass 7	ing Attempts Eric Soza Dolton Sturm Dolton Sturm Dolton Sturm Eric Soza Dolton Sturm Dolton Sturm Dolton Sturm Eric Soza Dolton Sturm Blake Bogenschutz	307 299 297 282 236 185 172 169 166 2,719 2,185 2,170 2,148 2,085 2214.8 208.5 179.4 208.5 179.4 208.5 179.4 208.5 179.4 208.5 185 208.5 199.6 214.8 208.5 199.6 214.8 208.5 199.6 109.6	2011 2016 2017 2017 2017 2017 2017 2017 2017 2018 2018 2019 2018 2019 2019 2019 2019 2019 2019 2019 2019



Josh Stewart averaged a program-record 18.94 yards per reception in 2016.

Passin	g	To	oucl	ndo	wns	5
	_		•			

I Eric Soza	20	2012
Dalton Sturm	20	2016
3 Dalton Sturm	15	2017
4 Eric Soza	14	2011
5 Dalton Sturm	13	2015
3 Dallon Slottii	10	2013

RECEIVING

Receptions

1 Greg Campbell Jr	58	2018
Joshua Cephus	58	2020
3 Kerry Thomas Jr	52	2015
4 Zakhari Franklin	49	2020
5 David Morgan II	45	2015

Receiving Yards

 Zakhari Franklin 	694	2020
2 Josh Stewart	682	2016
3 Greg Campbell Jr	658	2018
4 Kam Jones	578	2011
5 David Morgan II	566	2015

Yards Per Reception (min. 20 receptions)

1 Josh Stewart	18.94	2016
2 JaBryce Taylor	16.28	2015
3 Kerry Thomas Jr	15.86	2016
4 Kam Jones	14.82	2011
5 Evans Okotcha	14.54	2012

Receiving Yards Per Game

 Zakhari Franklin 	69.4	2020
2 Kam Jones	57.8	2011
3 Zakhari Franklin	54.6	2019
4 Josh Stewart	52.5	2016
5 David Morgan II	47.2	2015

Receiving Touchdowns

1 Kerry Thomas Jr	8	2016
2 Zakhari Franklin	7	2020
3 David Morgan II	5	2015
Josh Stewart	5	2016
Joshua Cephus	5	2020

MISCELLANEOUS YARDS

Total Offense Yards

3,088 _	2013
2,730 _	2017
2,483 _	2016
2,449 _	2012
2,433 _	2011
	2,730 2,483 2,449

Total Offense Yards Per Game (min. 5 games)

I Eric Soza	25/.3	2013
2 Dalton Sturm	248.2	2017
3 Eric Soza	244.9	2012
4 Eric Soza	243.3	2011
5 Frank Harris	196.2	2020

All-Purpose Yards

Sincere McCormick	1,598	2020
2 Sincere McCormick	1,177	2019
3 Jarveon Williams	_ 1,121	2016
4 Jarveon Williams	1,109	2015
5 Kam Jones	1,079	2013

All-Purpose Yards Per Game (min. 5 games)

 Sincere McCormick 	145.3	2020
2 Jarveon Williams	100.8	2015
3 Kam Jones	98.1	2013
Sincere McCormick	98.1	2019
5 Jarveon Williams	95.6	2014

SCORING

Points

1 Evans Okotcha	66	2012
Sincere McCormick	66	2020
3 Jalen Rhodes	60	2016
4 Sincere McCormick	54	2019
Frank Harris	54	2020

Points by a Kicker

1 Hunter Duplessis	91	2020
2 Jared Sackett	80	2017
3 Victor Falcon	79	2016
4 Sean lanno	71	2013
5. Sean lanno	70	2014

Touchdowns

 Evans Okotcha 	11	2012
Sincere McCormick	11	2020
3 Jalen Rhodes	10	2016
4 Sincere McCormick	9	2019
Frank Harris	9	2020

Touchdowns Responsible For

1 Eric 3020	20	2012
2 Dalton Sturm	24	2016
3 Frank Harris	21	2020
4 Eric Soza	19	2013
5 Eric Soza	17	2011
Dalton Sturm	17	2017

Extra Points

I Victor Falcon	43	2016
2 Hunter Duplessis	40	2020
3 Sean lanno	38	2013
4 Sean lanno	31	2011
5 Daniel Portillo	27	2015

Field Goals

I Jared Sackett	19	2017
2 Sean lanno	17	2014
Hunter Duplessis	17	2020
4 Jared Sackett	14	2018
5 Victor Falcon	12	2010

«SINGLE-SEASON LISTS»

SPECIAL TEAMS

Kickoffs 1 Daniel Portillo	68	2016
2 Sean lanno	60	2013
3 Daniel Portillo	52	2017
4 Matthew Cluck	51	2019
5 Hunter Duplessis	46	2020
Touchbacks		
1 Daniel Portillo	27	2016
2 Sean lanno	21	2013
3 Matthew Cluck	20	2019
4 Sean lanno	16	2014
Daniel Portillo	16	2015
Daniel Portillo	16	2017
Kickoff Returns		
1 Brett Winnegan		
2 Derrick Dick	26	2015
3 Kam Jones	21	2013
Matt Guidry	21	2018
Brennon Dingle	21	2020
Kickoff Return Yards		
1 Brett Winnegan	747	2015
2 Derrick Dick	592	2015
3 Kenny Harrison		
4 Matt Guidry	495	2018
5 Matt Guidry	434	2016
Kickoff Return Average (min. 5	<u>attempts)</u>	
1 Kam Jones		
2 Kenny Harrison	26.84	2011
3 Brett Winnegan	25.83	2019
4 Kam Jones	24.43	2011
5 Brett Winnegan	23.92	2018
Punts		
1 Kristian Stern	83	2014
2 Yannis Routsas	75	2018
3 Yannis Routsas	69	2018
4 Lucas Dean 5 Yannis Routsas	65	2019
		2013
Punting Average (min. 20 atte 1 Lucas Dean		2020
2 Yannis Routsas	42.93	2018
3 Yannis Routsas	42 00	2016
4 Yannis Routsas	41.55	2017
5 Kristian Stern		
Punt Returns		
1 Kenny Harrison	24	2014
2 Sheldon Jones	21	2020
3 JaBryce Taylor	19	2016
3 JaBryce Taylor 4 Sheldon Jones	17	2019
5 Derrick Dick	16	2015
Punt Return Yards		
1 Kenny Harrison	208	2012
2 Kenny Harrison	118	2014
3 JaBryce Taylor	86	2016
4 Erik Brown	75	2011
Derrick Dick	75	2015
Punt Return Average (min. 5 a	ttempts)	
1 Kenny Harrison	17.33	2012
 Greg Campbell Jr	9.29	2018
3 Kenny Harrison	7.29	2013
4 Erik Brown	6.82	2011
5 Kenny Harrison	4.92	2014
Blocked Kicks		
1 Charles Wort	22	2012
Kevin Strong Jr	2	2016
3 14 players	1	_
o 14 players		

DEFENSE

1 Josiah Tauaefa	115	201
2 Josiah Tauaefa	113	201
3 Brandon Reeves	95	201:
Rashad Wisdom	95	202
5 Triston Wade		
C.J. Levine	94	201
Solo Tackles	47	001
1 C.J. Levine	6/	201
2 Duke Wheeler	02	201
Josiah Tauaefa 4 Rashad Wisdom	60	201
5 Andrew Martel		
Assisted Tackles		
1 Josiah Tauaefa	65	201
2 Brandon Reeves	62	201
3 La'Kel Bass		
4 Jens Jeters	51	201
Josiah Tauaefa	51	201
Tackles For Loss	17.5	001
1 Marcus Davenport	12.5	201
Jaylon Haynes Josiah Tauaefa	11.5	201
4 Jason Neill		
La'Kel Bass	11.0	201
Sacks		
1 Jason Neill	8.5	201
Marcus Davenport	8.5	201
3 Marlon Smith		
4 Marcus Davenport 5 Brandon Reeves		
Quarterback Hurries 1 Marcus Davenport	8	201
Marcus Davenport		
3 Jason Neill		201
Josiah Tauaefa Lorenzo Dantzler	/	2010
Trevor Harmanson		202
Clarence Hicks		
Forced Fumbles		
1 Nic Johnston	4	201
Triston Wade		
	4	201
Robert Singletary		
4 Marcus Davenport	3	201
4 Marcus Davenport	33	201
4 Marcus Davenport Eric Banks Triston Wade	33	201
4 Marcus Davenport Eric Banks Triston Wade Fumble Recoveries 1 Nic Johnston	33 33	201
4Marcus Davenport Eric Banks Triston Wade Fumble Recoveries 1 Nic Johnston 2 Triston Wade	33 33 33 23	201 201 201 201 201
4. Marcus Davenport Eric Banks Triston Wade Fumble Recoveries 1. Nic Johnston 2. Triston Wade Brandon Reeves	3 3 3 3	201 201 201 201 201 201
4Marcus Davenport Eric Banks Triston Wade Fumble Recoveries 1Nic Johnston 2Triston Wade Brandon Reeves Triston Wade	3 3 3 3 2 2 2	201 201 201 201 201 201
4Marcus Davenport	3 3 3 3 3 2 2 2 2 2 2	201 201 201 201 201 201 201 201
4Marcus Davenport	3 3 3 3 3 2 2 2 2 2 2 2	201 201 201 201 201 201 201 201
4Marcus Davenport Eric Banks Triston Wade Fumble Recoveries 1Nic Johnston 2Triston Wade Brandon Reeves Triston Wade Crosby Adams III Jens Jeters Triston Wade	3 3 3 3 3 2 2 2 2 2 2 2 2 2	201 201 201 201 201 201 201 201 201
4Marcus Davenport Eric Banks Triston Wade Fumble Recoveries 1Nic Johnston 2Triston Wade Brandon Reeves Triston Wade	3 3 3 3 3 2 2 2 2 2 2 2 2 2 2 2	201 201 201 201 201 201 201 201 201 201
4. Marcus Davenport Eric Banks Triston Wade Fumble Recoveries 1. Nic Johnston 2. Triston Wade Brandon Reeves Triston Wade Crosby Adams III Jens Jeters Triston Wade Duke Wheeler La'Kel Bass	3 3 3 3 2 2 2 2 2 2 2 2 2 2 2 2	201 201 201 201 201 201 201 201 201 201
4. Marcus Davenport Eric Banks Triston Wade Fumble Recoveries 1. Nic Johnston 2. Triston Wade Brandon Reeves Triston Wade Crosby Adams III Jens Jeters Triston Wade Duke Wheeler La'Kel Bass Andrew Martel	3 3 3 3 3 3 3 3 3 3 3 3 3 3 3 3 3 3 3	201 201 201 201 201 201 201 201 201 201
4. Marcus Davenport Eric Banks Triston Wade Fumble Recoveries 1. Nic Johnston 2. Triston Wade Brandon Reeves Triston Wade Crosby Adams III Jens Jeters Triston Wade Duke Wheeler La'Kel Bass Andrew Martel Baylen Baker La'Kel Bass	3 3 3 3 3 2 2 2 2 2 2 2 2 2 2 2 2 2 2 2	201 201 201 201 201 201 201 201 201 201
4. Marcus Davenport Eric Banks Triston Wade Fumble Recoveries 1. Nic Johnston 2. Triston Wade Brandon Reeves Triston Wade Crosby Adams III Jens Jeters Triston Wade Duke Wheeler La'Kel Bass Andrew Martel Baylen Baker La'Kel Bass Brenndan Johnson	3 3 3 3 2 2 2 2 2 2 2 2 2 2 2 2 2 2 2 2	201 201 201 201 201 201 201 201 201 201
4. Marcus Davenport Eric Banks Triston Wade Fumble Recoveries 1. Nic Johnston 2. Triston Wade Brandon Reeves Triston Wade Crosby Adams III Jens Jeters Triston Wade Duke Wheeler La'Kel Bass Andrew Martel Baylen Baker La'Kel Bass Brenndan Johnson Andrew Martel	3 3 3 3 2 2 2 2 2 2 2 2 2 2 2 2 2 2 2 2	201 201 201 201 201 201 201 201 201 201
4. Marcus Davenport Eric Banks Triston Wade Fumble Recoveries 1. Nic Johnston 2. Triston Wade Brandon Reeves Triston Wade Crosby Adams III Jens Jeters Triston Wade Duke Wheeler La'Kel Bass Andrew Martel Baylen Baker La'Kel Bass Brenndan Johnson	3 3 3 3 2 2 2 2 2 2 2 2 2 2 2 2 2 2 2 2	201 201 201 201 201 201 201 201 201 201



Josiah Tauaefa set UTSA's single-season tackles mark with 115 in 2016 en route to being named Conference USA Freshman of the Year and a Freshman All-American.

Interceptions

Interceptions 1 Erik Brown	4	2012
Triston Wade		
Triston Wade		
Bennett Okotcha	4	2015
Nate Gaines		
Cassius Grady	4	2018
Rashad Wisdom	4	2020
Interception Return Yards		
1 Rashad Wisdom	107	2020
2 Triston Wade	93	2013
3 Trevor Baker	85	2015
4 Michael Egwuagu	83	2015
5 Jason Neill		
Interception Return Touchdown 1 Michael Egwuagu		
2 Steven Kurfehs	1	2011
Steven Kurfehs Jason Neill	1 1	2011 2011
Steven Kurfehs Jason Neill Triston Wade	1 11	2011 2011 2012
2. Steven Kurfehs Jason Neill Triston Wade Triston Wade	11 1 1	2011 2011 2012 2013
2. Steven Kurfehs Jason Neill	11 1 1	2011 2012 2012 2013 2017
2. Steven Kurfehs Jason Neill Triston Wade Triston Wade Deveron Davis C.J. Levine C.J. Levine	11111111111111	2011 2011 2012 2013 2017 2018
2. Steven Kurfehs Jason Neill Triston Wade Triston Wade Deveron Davis C.J. Levine Rashad Wisdom	1	2011 2012 2012 2013 2017 2018 2019
2. Steven Kurfehs Jason Neill Triston Wade Triston Wade Deveron Davis C.J. Levine Rashad Wisdom Dadrian Taylor Dadrian Taylor	1 1 1 1 1 1	2011 2012 2013 2013 2017 2018 2019 2019
2. Steven Kurfehs Jason Neill Triston Wade Triston Wade Deveron Davis C.J. Levine Rashad Wisdom Dadrian Taylor Rashad Wisdom	1 1 1 1 1 1	2011 2012 2013 2013 2017 2018 2019 2019
2. Steven Kurfehs Jason Neill Triston Wade Triston Wade Deveron Davis C.J. Levine Rashad Wisdom Dadrian Taylor Rashad Wisdom Passes Defended	1 1 1 1 1 1 1 1 1 1 1 1 1 1 1 1 1 1 1 1	2011 2011 2012 2013 2017 2018 2019 2019 2020
2. Steven Kurfehs Jason Neill Triston Wade Triston Wade Deveron Davis C.J. Levine Rashad Wisdom Dadrian Taylor Rashad Wisdom Passes Defended 1. Erik Brown 2.	1 1 1 1 1 1 1 1 1 1 1 1 1 1 1 1 1 1 1	2011 2012 2013 2017 2018 2019 2019 2020
2. Steven Kurfehs Jason Neill Triston Wade Triston Wade Deveron Davis C.J. Levine Rashad Wisdom Dadrian Taylor Rashad Wisdom Passes Defended 1. 1. Erik Brown 2. Triston Wade	1 1 1 1 1 1 1 1 1 1 1 1 1 1 1 1 1 1 1	2011 2012 2013 2017 2018 2019 2019 2020 2012 2012
2. Steven Kurfehs Jason Neill Triston Wade Triston Wade Deveron Davis C.J. Levine Rashad Wisdom Dadrian Taylor Rashad Wisdom Passes Defended 1. Erik Brown 2.	1 1 1 1 1 1 1 1 1 1 1 1 1 1 1 1 1 1 1	2011 2011 2012 2013 2017 2018 2019 2020 2020 2012 2014 2014

_ Bennett Okotcha_

_ 11 _

2013

RUSHING

	_ Jarveon Williams	4/4	2013-1
2	Sincere McCormick	426	2019-2
3	_ Jalen Rhodes	421	2015-1
4. <u>—</u> 5	David Glasco II Dalton Sturm	400 360	2011-1 2014-1
J	Dallott didtill		2014 1
Rush	ing Yards	2.450	2010.2
۱. —	Sincere McCormick Jarveon Williams	2,450	2019-2
2. — 3		2,393 1 996	2015-1
4. —	David Glasco II	1,752	2011-1
5	David Glasco II Dalton Sturm	1,227	2014-1
Rush	ing Yards Per Attempt (mir	150 attempts)	
1	Sincere McCormick	5.75	2019-2
2	_ Jarveon Williams	5.05	2013-1
3.	Jalen Rhodes	4.74	2015-1
4	Evans Okotcha Brenden Brady	4.67	2011-1
J	_ brenden brady	4.40	2016-2
Rush	ing Yards Per Game (min.	10 games)	
1	_ Sincere McCormick _ Jarveon Williams	106.5	2019-2
2	_ Frank Harris	33./	2013-1
J ⊿	Jalen Rhodes	43.4	2015-1
5	Lowell Narcisse	41.2	2019-2
n. '	to a Tourish I		
Rush	<u>ing Touchdowns</u> _ David Glasco II	20	2011
·· — 2.	_ Jarveon Williams	20 19	2013-1
	Sincere McCormick	19	2019-2
4	Jalen Rhodes	18	2015-1
5	Eric Soza	16	2011-1
1	ing Attempts _ Eric Soza	966	2011-1
1 2	Eric Soza Dalton Sturm	811	2014-1
1 2 3	Eric Soza Dalton Sturm Frank Harris	811 341	2014-1 2019-2
1 2 3 4	Eric Soza Dalton Sturm Frank Harris Lowell Narcisse	811 341 257	2014-1 2019-2 2019-2
1 2 3 4 5	Eric Soza Dalton Sturm Frank Harris Lowell Narcisse Cordale Grundy	811 341 257	2014-1 2019-2 2019-2
1 2 3 4 5	Eric Soza Dalton Sturm Frank Harris Lowell Narcisse Cordale Grundy	811 341 257 225	2014-1 2019-2 2019-2 2018-1
1 2 3 4 5 Passi	Eric Soza Dalton Sturm Frank Harris Lowell Narcisse Cordale Grundy ing Completions Eric Soza	811 341 257 225 574	2014-1 2019-2 2019-2 2018-1
1 2 3 4 5 Passi 1 2	Eric Soza Dalton Sturm Frank Harris Lowell Narcisse Cordale Grundy ing Completions Eric Soza Dalton Sturm	811	2014-1 2019-2 2019-2 2018-1 2011-1 2014-1
1 2 3 4 5 Passi 1 2 3	Eric Soza Dalton Sturm Frank Harris Lowell Narcisse Cordale Grundy ing Completions Eric Soza Dalton Sturm Frank Harris	811	2014-1 2019-2 2019-2 2018-1 2011- 2014-1 2019-2
1 2 3 4 5 Passi 1 2 3 4	Eric Soza Dalton Sturm Frank Harris Lowell Narcisse Cordale Grundy ing Completions Eric Soza Dalton Sturm	811 341 257 225 574 482 225 142	2014-1 2019-2 2019-2 2018-1 2011-1 2014-1 2019-2 2019-2
1 2 3 4 5 Passi 1 2 3 4 5	Eric Soza Dalton Sturm Frank Harris Lowell Narcisse Cordale Grundy ing Completions Eric Soza Dalton Sturm Frank Harris Lowell Narcisse Tucker Carter	811 341 257 225 574 482 225 142	2014-1 2019-2 2019-2 2018-1 2011-1 2014-1 2019-2 2019-2
1	Eric Soza Dalton Sturm Frank Harris Lowell Narcisse Cordale Grundy ing Completions Eric Soza Dalton Sturm Frank Harris Lowell Narcisse Tucker Carter ing Yards Eric Soza Eric Soza	811 341 257 225 574 482 225 142 119	2014-1 2019-2 2019-2 2018-1 2011-1 2019-2 2019-2 2012-1
1	Eric Soza Dalton Sturm Frank Harris Lowell Narcisse Cordale Grundy ing Completions Eric Soza Dalton Sturm Frank Harris Lowell Narcisse Tucker Carter ing Yards Eric Soza Dalton Sturm	811 341 257 225 574 482 225 142 119 6,952 5,768	2014-1 2019-2 2019-2 2018-1 2011-1 2019-2 2019-2 2019-2 2012-1 2011-1 2014-1 2014-1 2011-1 2014-1
1	Eric Soza Dalton Sturm Frank Harris Lowell Narcisse Cordale Grundy ing Completions Eric Soza Dalton Sturm Frank Harris Lowell Narcisse Tucker Carter Eric Soza Dalton Sturm Frank Harris	811 341 257 225 574 482 225 142 119 6,952 5,768 2,116	2014-1 2019-2 2019-2 2018-1 2011- 2014- 2019-2 2019-2 2019-2 2019-2 2019-2 2019-2 2014- 2014- 2014- 2019-2 2019-2
1	Eric Soza Dalton Sturm Frank Harris Lowell Narcisse Cordale Grundy ing Completions Eric Soza Dalton Sturm Frank Harris Lowell Narcisse Tucker Carter ing Yards Eric Soza Dalton Sturm Frank Harris Lowell Narcisse	811 341 257 225 574 482 225 142 119 6,952 5,768 2,116 1,643	2014-1 2019-2 2019-2 2018-1 2011- 2014- 2019-2 2019-2 2019-2 2012-1 2011- 2014- 2019-2 2019-2 2019-2 2019-2 2019-2 2019-2
1	Eric Soza Dalton Sturm Frank Harris Lowell Narcisse Cordale Grundy ing Completions Eric Soza Dalton Sturm Frank Harris Lowell Narcisse Tucker Carter ing Yards Eric Soza Dalton Sturm Frank Harris Lowell Narcisse Tucker Carter	811 341 257 225 574 482 225 142 119 6,952 5,768 2,116 1,643	2014-1 2019-2 2019-2 2018-1 2011- 2014- 2019-2 2019-2 2019-2 2012-1 2011- 2014- 2019-2 2019-2 2019-2 2019-2 2019-2 2019-2
1	Eric Soza Dalton Sturm Frank Harris Lowell Narcisse Cordale Grundy ing Completions Eric Soza Dalton Sturm Frank Harris Lowell Narcisse Tucker Carter Eric Soza Dalton Sturm Frank Harris Lowell Narcisse Tucker Carter	811 341 257 225 574 482 225 142 119 6,952 5,768 2,116 1,643 1,273	2014-1 2019-2 2019-2 2018-1 2011- 2014- 2019-2 2012- 2011- 2014- 2019-2 2019-2 2019-2 2019-2 2019-2
1	Eric Soza Dalton Sturm Frank Harris Lowell Narcisse Cordale Grundy ing Completions Eric Soza Dalton Sturm Frank Harris Lowell Narcisse Tucker Carter Eric Soza Dalton Sturm Frank Harris Lowell Narcisse Tucker Carter	811 341 257 225 574 482 225 142 119 6,952 5,768 2,116 1,643 1,273	2014-1 2019-2 2019-2 2018-1 2011- 2014- 2019-2 2012- 2011- 2014- 2019-2 2019-2 2019-2 2019-2 2019-2
1	Eric Soza Dalton Sturm Frank Harris Lowell Narcisse Cordale Grundy ing Completions Eric Soza Dalton Sturm Frank Harris Lowell Narcisse Tucker Carter ing Yards Lowell Narcisse Tucker Carter ing Yards Per Game Eric Soza Dalton Sturm Frank Harris	811 341 257 225 574 482 225 142 119 6,952 5,768 2,116 1,643 1,273	2014-1 2019-2 2019-2 2018-1 2014-1 2019-2 2019-2 2019-2 2012-1 2014-1 2019-2 2019-2 2019-2 2019-2 2019-2 2019-2 2019-2 2019-2 2019-2 2019-2 2019-2 2019-2 2019-2 2019-2
1	Eric Soza Dalton Sturm Frank Harris Lowell Narcisse Cordale Grundy ing Completions Eric Soza Dalton Sturm Frank Harris Lowell Narcisse Tucker Carter ing Yards Per Game Eric Soza Dalton Sturm Frank Harris Lowell Narcisse Tucker Carter	811 341 257 225 574 482 225 142 119 6,952 5,768 2,116 1,643 1,273	2014-1 2019-2 2019-2 2018-1 2014-1 2019-2 2019-2 2012-1 2011-1 2014-1 2019-2 2019-2 2019-2 2019-2 2019-2 2019-2 2019-2 2019-2 2019-2 2019-2 2019-2 2019-2
1	Eric Soza Dalton Sturm Frank Harris Lowell Narcisse Cordale Grundy ing Completions Eric Soza Dalton Sturm Frank Harris Lowell Narcisse Tucker Carter ing Yards Lowell Narcisse Tucker Carter ing Yards Per Game Eric Soza Dalton Sturm Frank Harris	811 341 257 225 574 482 225 142 119 6,952 5,768 2,116 1,643 1,273	2014-1 2019-2 2019-2 2018-1 2014-1 2019-2 2019-2 2012-1 2011-1 2014-1 2019-2 2019-2 2019-2 2019-2 2019-2 2019-2 2019-2 2019-2 2019-2 2019-2 2019-2 2019-2
1	Eric Soza Dalton Sturm Frank Harris Lowell Narcisse Cordale Grundy ing Completions Eric Soza Dalton Sturm Frank Harris Lowell Narcisse Tucker Carter ing Yards Eric Soza Dalton Sturm Frank Harris Lowell Narcisse Tucker Carter ing Yards Eric Soza Dalton Sturm Frank Harris Lowell Narcisse Tucker Carter ing Yards Per Game Eric Soza Dalton Sturm Blake Bogenschutz Frank Harris Ryan Polite	811 341 257 225 574 482 225 142 119 6,952 5,768 2,116 1,643 1,273 217.2 164.8 147.4 141.1 120.8	2014-1 2019-2 2018-1 2011-1 2014-1 2019-2 2019-2 2019-2 2019-2 2019-2 2012-1 2014-1 2019-2 2014-1 2014-1 2014-1 2014-1 2014-1 2014-1 2014-1 2014-1 2014-1 2014-1 2014-1 2014-1 2014-1 2018-2 2018-2 2018-2 2018-2 2018-2 2018-2 2018-2 2018-2 2018-2 2018-2 2018-2 2018-2
1	Eric Soza Dalton Sturm Frank Harris Lowell Narcisse Cordale Grundy ing Completions Eric Soza Dalton Sturm Frank Harris Lowell Narcisse Tucker Carter ing Yards Eric Soza Dalton Sturm Frank Harris Lowell Narcisse Tucker Carter ing Yards Eric Soza Dalton Sturm Frank Harris Lowell Narcisse Tucker Carter ing Yards Per Game Eric Soza Dalton Sturm Frank Harris Lowell Narcisse Tucker Carter	811 341 257 225 574 482 225 142 119 6,952 5,768 2,116 1,643 1,273 217.2 164.8 147.4 141.1 120.8 00 attempts) 66.0	2014-1 2019-2 2018-1 2014-1 2014-1 2019-2
1	Eric Soza Dalton Sturm Frank Harris Lowell Narcisse Cordale Grundy ing Completions Eric Soza Dalton Sturm Frank Harris Lowell Narcisse Tucker Carter ing Yards Eric Soza Dalton Sturm Frank Harris Lowell Narcisse Tucker Carter ing Yards Eric Soza Dalton Sturm Frank Harris Lowell Narcisse Tucker Carter ing Yards Per Game Eric Soza Dalton Sturm Frank Harris Lowell Narcisse Tucker Carter ing Yards Per Game Eric Soza Dalton Sturm Blake Bogenschutz Frank Harris Ryan Polite pletion Percentage (min. 14 Frank Harris Tucker Carter	811 341 257 225 574 482 225 142 119 6,952 5,768 2,116 1,643 1,273 217.2 164.8 147.4 141.1 120.8 00 attempts] 66.0 59.5	2014-1 2019-2 2018-1 2014-1 2014-1 2019-2 2019-2 2019-2 2012-1 2014-1 2019-2 2019-2 2012-1 2014-1 2014-1 2014-1 2019-2 2019-2 2012-1
1	Eric Soza Dalton Sturm Frank Harris Lowell Narcisse Cordale Grundy ing Completions Eric Soza Dalton Sturm Frank Harris Lowell Narcisse Tucker Carter ing Yards Eric Soza Dalton Sturm Frank Harris Lowell Narcisse Tucker Carter ing Yards Eric Soza Dalton Sturm Frank Harris Lowell Narcisse Tucker Carter ing Yards Per Game Eric Soza Dalton Sturm Blake Bogenschutz Frank Harris Ryan Polite Pletion Percentage (min. 16 Frank Harris Tucker Carter pletion Percentage (min. 17 Frank Harris Tucker Carter Frank Harris Tucker Carter Eric Soza	811 341 257 225 574 482 225 142 119 6,952 5,768 2,116 1,643 1,273 217.2 164.8 147.4 141.1 120.8 00 attempts] 66.0 59.5 59.4	2014-1 2019-2 2018-1 2011-1 2014-1 2019-2 2019-2 2012-1 2011-1 2014-1 2019-2 2019-2 2019-2 2019-2 2011-1 2014-1 2014-1 2019-2 2019-2 2011-1 2014-1 2019-2 2019-2 2019-2 2019-2 2019-2 2019-2 2019-2 2019-2
1	Eric Soza Dalton Sturm Frank Harris Lowell Narcisse Cordale Grundy ing Completions Eric Soza Dalton Sturm Frank Harris Lowell Narcisse Tucker Carter ing Yards Eric Soza Dalton Sturm Frank Harris Lowell Narcisse Tucker Carter ing Yards Eric Soza Dalton Sturm Frank Harris Lowell Narcisse Tucker Carter ing Yards Per Game Eric Soza Dalton Sturm Blake Bogenschutz Frank Harris Ryan Polite pletion Percentage (min. 16 Frank Harris Tucker Carter Eric Soza Dalton Sturm	811 341 257 225 574 482 225 142 119 6,952 5,768 2,116 1,643 1,273 217.2 164.8 147.4 141.1 120.8 00 attempts 66.0 59.5 59.4 59.4	2014-1 2019-2 2018-1 2011-1 2014-1 2019-2 2019-2 2019-2 2011-2 2014-1 2014-1 2014-2 2019-2 2019-2 2011-2 2014-1
1	Eric Soza Dalton Sturm Frank Harris Lowell Narcisse Cordale Grundy ing Completions Eric Soza Dalton Sturm Frank Harris Lowell Narcisse Tucker Carter ing Yards Eric Soza Dalton Sturm Frank Harris Lowell Narcisse Tucker Carter ing Yards Eric Soza Dalton Sturm Frank Harris Lowell Narcisse Tucker Carter ing Yards Per Game Eric Soza Dalton Sturm Blake Bogenschutz Frank Harris Ryan Polite pletion Percentage (min. 16 Frank Harris Tucker Carter Eric Soza Dalton Sturm Blake Bogenschutz Frank Harris Tucker Carter Eric Soza Dalton Sturm Blake Bogenschutz	811 341 257 225 574 482 225 142 119 6,952 5,768 2,116 1,643 1,273 217.2 164.8 147.4 141.1 120.8 00 attempts) 66.0 59.5 59.4 59.4 58.5	2014-1 2019-2 2018-1 2011-1 2014-1 2019-2 2019-2 2019-2 2011-2 2014-1 2014-1 2014-2 2019-2 2019-2 2011-2 2014-1
1	Eric Soza Dalton Sturm Frank Harris Lowell Narcisse Cordale Grundy ing Completions Eric Soza Dalton Sturm Frank Harris Lowell Narcisse Tucker Carter ing Yards Eric Soza Dalton Sturm Frank Harris Lowell Narcisse Tucker Carter ing Yards Per Game Eric Soza Dalton Sturm Frank Harris Lowell Narcisse Tucker Carter ing Yards Per Game Eric Soza Dalton Sturm Blake Bogenschutz Frank Harris Ryan Polite pletion Percentage (min. 14 Frank Harris Tucker Carter Eric Soza Dalton Sturm Blake Bogenschutz Frank Harris Tucker Carter Eric Soza Dalton Sturm Blake Bogenschutz	811 341 257 225 574 482 225 142 119 6,952 5,768 2,116 1,643 1,273 217.2 164.8 147.4 141.1 120.8 00 attempts) 66.0 59.5 59.4 59.4 59.4 58.5	2014-1 2019-2 2018-1 2014-1 2014-1 2019-2 2019-2 2019-2 2012-1 2014-1 2014-1 2019-2 2019-2 2019-2 2011-1 2014-1 2014-1 2019-2 2012-1
1	Eric Soza Dalton Sturm Frank Harris Lowell Narcisse Cordale Grundy ing Completions Eric Soza Dalton Sturm Frank Harris Lowell Narcisse Tucker Carter ing Yards Eric Soza Dalton Sturm Frank Harris Lowell Narcisse Tucker Carter ing Yards Eric Soza Dalton Sturm Frank Harris Lowell Narcisse Tucker Carter ing Yards Per Game Eric Soza Dalton Sturm Blake Bogenschutz Frank Harris Ryan Polite pletion Percentage (min. 10 Frank Harris Tucker Carter Eric Soza Dalton Sturm Blake Bogenschutz Frank Harris Tucker Carter Eric Soza Dalton Sturm Blake Bogenschutz	811 341 257 225 574 482 225 142 119 6,952 5,768 2,116 1,643 1,273 217.2 164.8 147.4 141.1 120.8 00 attempts) 66.0 59.5 59.4 59.4 59.4 58.5	2014-1 2019-2 2018-1 2011-1 2014-1 2019-2 2019-2 2019-2 2019-2 2019-2 2019-2 2019-2 2014-1 2014-1 2014-1 2014-1 2014-1 2014-1 2014-1
1	Eric Soza Dalton Sturm Frank Harris Lowell Narcisse Cordale Grundy ing Completions Eric Soza Dalton Sturm Frank Harris Lowell Narcisse Tucker Carter ing Yards Eric Soza Dalton Sturm Frank Harris Lowell Narcisse Tucker Carter ing Yards Per Game Eric Soza Dalton Sturm Frank Harris Lowell Narcisse Tucker Carter ing Yards Per Game Eric Soza Dalton Sturm Blake Bogenschutz Frank Harris Ryan Polite pletion Percentage (min. 10 Frank Harris Tucker Carter Eric Soza Dalton Sturm Blake Bogenschutz Frank Harris Tucker Carter Eric Soza Dalton Sturm Blake Bogenschutz	811 341 257 225 574 482 225 142 119 6,952 5,768 2,116 1,643 1,273 217.2 164.8 147.4 141.1 120.8 00 attempts) 66.0 59.5 59.4 59.4 59.4 58.5 empts) 134.7 130.8 127.9	2014-1 2019-2 2018-1 2011-1 2014-1 2019-2 2019-2 2019-2 2019-2 2019-2 2019-2 2014-1 2014-1 2014-1 2014-1 2014-1 2014-1 2014-1 2014-1 2014-1 2014-1 2014-1
1	Eric Soza Dalton Sturm Frank Harris Lowell Narcisse Cordale Grundy ing Completions Eric Soza Dalton Sturm Frank Harris Lowell Narcisse Tucker Carter ing Yards Eric Soza Dalton Sturm Frank Harris Lowell Narcisse Tucker Carter ing Yards Eric Soza Dalton Sturm Frank Harris Lowell Narcisse Tucker Carter ing Yards Per Game Eric Soza Dalton Sturm Blake Bogenschutz Frank Harris Ryan Polite pletion Percentage (min. 10 Frank Harris Tucker Carter Eric Soza Dalton Sturm Blake Bogenschutz Frank Harris Ryan Polite pletion Percentage (min. 10 Frank Harris Tucker Carter Eric Soza Dalton Sturm Blake Bogenschutz	811 341 257 225 574 482 225 142 119 6,952 5,768 2,116 1,643 1,273 217.2 164.8 147.4 141.1 120.8 00 attempts) 66.0 59.5 59.4 59.4 59.4 58.5 empts) 134.7 130.8 127.9	2014-1 2019-2 2018-1 2011-1 2014-1 2019-2 2019-2 2019-2 2019-2 2019-2 2019-2 2014-1 2014-1 2014-1 2014-1 2014-1 2014-1 2014-1 2014-1 2014-1 2014-1 2014-1



Kerry Thomas Jr. owns career records for receiving yards (1,630) and receiving touchdowns (17).

Passing Touchdowns

49	2014-17
46	2011-13
15	2019-20
11	2019-20
5	2012-14
5	2018-19
	46

RECEIVING

Receptions		
1 Kam Jones	130	2011-14
2 Kerry Thomas Jr	127	2014-17
3 Aaron Grubb	94	2012-15
4 Greg Campbell Jr		
5 Kenny Harrison	88	2011-14
Receiving Yards		
1 Kerry Thomas Jr	1,630	2014-17
2 Kam Jones	1,478	2011-14
3 Josh Stewart	1,200	2016-17
4 Zakhari Franklin	1,185	2019-20
5 David Morgan II		
Yards Per Reception (min. 40 r	eceptions)	
1 Kenny Bias	18.25	2011-15
2. Cole Hubble		

2 Cole Hubble	16.34	2011-14
3 Josh Stewart	16.00	2016-17
4 Evans Okotcha	13.72	2011-13
5 Zakhari Franklin	13.62	2019-20
Receiving Yards Per Game		
1 Zakhari Franklin	62.4	2019-20
2 Josh Stewart	50.0	2016-17
3 Kerry Thomas Jr	35.4	2014-17
4 Greg Campbell Jr	34.3	2015-18
5 Kam Jones	32.8	2011-14
Receiving Touchdowns		
1 Kerry Thomas Jr	17	2014-17
2 Zakhari Franklin	10	2019-20
3 David Morgan II	8	2011-15
Josh Stewart	8	2016-17
5 Cole Hubble	6	2011-14

MISCELLANEOUS

MISCELLANEOUS		
Total Offense Yards		
1 Eric Soza		
2 Dalton Sturm		
3 Frank Harris	2,770	2019-20
Sincere McCormick Jarveon Williams		
J Jarveon williams	2,390	2013-10
Total Offense Yards Per Game (mi	n. 10 games)	2011 12
1 Eric Soza	249.1	2011-13
2 Dalton Sturm	199.9	2014-1/
3 Frank Harris		
4 Lowell Narcisse 5 Sincere McCormick	150./ 106.5	2019-20
o omedie Weedilliek	100.0	2017 20
All-Purpose Yards	0.440	0010 17
1 Jarveon Williams	3,463	2013-16
2 Kam Jones	3,144	2011-12
3 Sincere McCormick		
4 Jalen Rhodes 5 Kenny Harrison		
5 Kellily Hullison	2,1/ 7	2011-12
All-Purpose Yards Per Game	100.7	0010.00
1 Sincere McCormick		
2 Jarveon Williams		
3 Kam Jones		
4 Zakhari Franklin 5 Derrick Dick		
5 Derrick Dick	3/.2	2013
Games Played		
1 Eric Banks	48	2016-19
2 Carl Austin III	47	2015-19
Jarrod Carter-McLin		
Reed Darragh		
C.J. Levine	4/	2015-18
Andrew Martel		
Yannis Routsas	4/	2015-18
Games Started		
1 Nate Leonard		
2 Scott Inskeep	44	2011-14
3 Cody Harris	43	2011-14
4 David Glasco II	40	2011-14
SCORING		
<u>Points</u>		
1 David Glasco II		
2 Jarveon Williams	120	2013-16
Jalen Rhodes	120	2015-18
Sincere McCormick	120	2019-20
5 Evans Okotcha	114	2011-13
Points by a Kicker		
1 Sean lanno		
2 Hunter Duplessis		
3 Jared Sackett		
4 Victor Falcon 5 Daniel Portillo		
5 Daniel Fornilo	56	2014-17
Touchdowns		
1 David Glasco II	22	2011-14
2 Jarveon Williams	20	2013-16
Jalen Rhodes		
Sincere McCormick		
5 Evans Okotcha	19	2011-13
Touchdowns Responsible For		00:-
1 Eric Soza	62	2011-13
2 Dalton Sturm		
	24	2019-20
3 Frank Harris		2011-1/
4 David Glasco II	22	2017-12
Frank Harris David Glasco II Jarveon Williams	22	2013-16
4 David Glasco II 5 Jarveon Williams Extra Points	22 21	2013-16
4 David Glasco II	22 21	2013-16
4 David Glasco II	22 21 109 65	2013-16 2011-14 2017-20
4 David Glasco II 5 Jarveon Williams Extra Points 1 Sean lanno 2 Hunter Duplessis 3 Victor Falcon	22 21 109 65 47	2013-16 2011-14 2017-20 2015-17
4 David Glasco II	22 109 65 4741	2013-16 2011-14 2017-20 2015-17 2017-18

Kenny Bias Joshua Cephus _ _2011-15

2019-20

«CAREER LISTS»

I. Sean	lanno	49	2011-14
Jared	Sackett	33	2017-18
3. Hunte	r Duplessis	26	2017-20
4. Victor	Falcon	13	2015-17
	el Portillo		
SPECIA	LTEAMS		
<u>Kickoffs</u>			
1 Danie	el Portillo	179	2014-17
2 Sean	lanno	157	2011-14
3 Hunte	er Duplessis	76	2017-20
4. _{——} Matth 5. Josh \	new Cluck	51 38	2019 2011-14
		00	
Fouchbacks 1. Danie	i el Portillo	62	2014-17
	lanno		
3. Josh \	Ward	29	2011-14
4. Hunte	r Duplessis	23	2017-20
	new Cluck		
Kickoff Ret			
I Brett \	Winnegan (68-1,515)	68	2015-19
2 Matt	Guidry (44-1,034)	44	2016-18
	ones (43-989)		
	/ Harrison (39-969)		
D Derric	ck Dick (26-592)	26	2015
Kickoff Ret		1.515	0015 10
I Breff \	Winnegan	1,515	2015-19
2 Matt	Guidry	1,034	2016-18
3 Kam J	ones	989	2011-14
4 Kenny	/ Harrison ck Dick	909	2011-14
3 Kam J	Guidry lones ck Dick	23.00	2011-14
5 Brett \	Winnegan	22.28	2015-19
1 Yanni	s Routsas		
1 Yanni 2 Kristic	ın Stern	172	2011-14
1 Yanni 2 Kristic 3 Lucas	ın Stern Dean	172 122	2011-14 2019-20
1 Yanni 2 Kristic 3 Lucas 4 Josh \	ın Stern Dean Vard	172 122 61	2011-14 2019-20 2011-14
1 Yanni 2 Kristic 3 Lucas 4 Josh \	ın Stern Dean	172 122 61	2011-14 2019-20 2011-14
1 Yanni 2 Kristic 3 Lucas 4 Josh \ 5 Danie	in Stern Dean	172 122 61 4	2011-14 2019-20 2011-14 2014-17
1 Yanni 2 Kristic 3 Lucas 4 Josh \ 5 Danie Punting Ave 1 Lucas	nn Stern	172 122 61 4 1 1 43.21	2011-14 2019-20 2011-14 2014-17
1 Yanni 2 Kristic 3 Lucas 4 Josh \ 5 Danie Punting Ava 1 Lucas 2 Yanni	n Stern	172 122 61 4 1 1 43.21 41.48	2011-14 2019-20 2011-14 2014-17 2019-20 2015-18
IYanni 2Kristic 3Lucas 4Josh \ 5Danie Punting Ava 1Lucas 2Yanni 3Kristic	nn Stern	172 122 61 4 1 1 43.21 41.48 40.77	2011-14 2019-20 2011-14 2014-17 2019-20 2015-18 2011-14
1Yanni 2 Kristic 3 Lucas 4 Josh \ 5 Danie Punting Avo 1 Lucas 2 Yanni 3 Kristic 4 Josh \	nn Stern Dean Ward Il Portillo erage (min 40 attempts Dean s Routsas un Stern Ward	172 122 61 4 1 1 43.21 41.48 40.77	2011-14 2019-20 2011-14 2014-17 2019-20 2015-18 2011-14
1Yanni 2 Kristic 3 Lucas 4 Josh \ 5 Danie Punting Av. 1 Lucas 2 Yanni 3 Kristic 4 Josh \ Punt Return 1 Kenny	nn Stern Dean Ward Je Portillo erage (min 40 attempts Dean s Routsas un Stern Ward t Harrison	172 122 61 4 4 4 4 4 4 4 4 4 4 4 4 4 4 4 4 4 4	2011-14 2019-20 2011-14 2014-17 2019-20 2015-18 2011-14 2011-14
1. Yanni 2. Kristic 3. Lucas 4. Josh \ 5. Danie Punting Av. 1. Lucas 2. Yanni 3. Kristic 4. Josh \ 1. Sosh \ 1. Sos	nn Stern Dean Ward Il Portillo Perage (min 40 attempts Dean s Routsas un Stern Ward 15 y Harrison on Jones	172 122 61 4 4.21 12 43.21 41.48 40.77 34.13 43 43 43	2011-14 2019-20 2011-14 2014-17 2019-20 2015-18 2011-14 2011-14
1. Yanni 2. Kristic 3. Lucas 4. Josh \ 5. Danie Punting Av. 1. Lucas 2. Kristic 4. Josh \ 6. Josh \ 7. Lucas 6. Lucas 7. Kristic 7. Kenny 7. Kenny 7. Sheld 7. JoBry 8. JaBry	nn Stern Dean Ward Il Portillo erage (min 40 attempts Dean s Routsas un Stern Ward / Harrison on Jones ce Taylor	172 122 61 4 43.21 41.48 40.77 34.13 43 43 21	2011-14 2019-20 2011-14 2014-17 2015-18 2011-14 2011-14 2011-14 2018-20 2015-16
1. Yanni 2. Kristic 3. Lucas 4. Josh \ 5. Danie Punting Avi 1. Lucas 2. Yanni 3. Kristic 4. Josh \ Punt Returr 1. Kenny Sheld 3. JaBry 4. Derric	nn Stern Dean Ward Il Portillo erage (min 40 attempts Dean s Routsas un Stern Ward Is V Harrison on Jones ce Taylor ck Dick	172	2011-14 2019-20 2011-14 2014-17 2019-20 2015-18 2011-14 2011-14 2018-20 2015-16 2015-16
1. Yanni 2. Kristic 3. Lucas 4. Josh \ 5. Danie Punting Avi 1. Lucas 2. Yanni 3. Kristic 4. Josh \ Punt Returr 1. Kenny Sheld 3. JaBry 4. Derric	nn Stern Dean Ward Il Portillo Perage (min 40 attempts Dean s Routsas un Stern Ward 15 y Harrison on Jones	172	2011-14 2019-20 2011-14 2014-17 2019-20 2015-18 2011-14 2011-14 2011-14 2015-16 2015-16
1. Yanni 2. Kristic 3. Lucas 4. Josh \ 5. Danie Punting Av. 1. Lucas 2. Yanni 3. Kristic 4. Josh \ 4. Josh \ 6. Danie Punt Returr 1. Kenny Sheld 3. JaBry 4. Derric 5. Brady	an Stern Dean Ward Jernillo Perage (min 40 attempts Dean s Routsas an Stern Ward V Harrison on Jones ce Taylor sk Dick V Jones A Average (min. 10 atte	172	2011-14 2019-20 2011-14 2014-17 2019-20 2015-18 2011-14 2011-14 2011-14 2011-16 2015-16 2015-17
1. Yanni 2. Kristic 3. Lucas 4. Josh \ 5. Danie Punting Av. 1. Lucas 2. Yanni 3. Kristic 4. Josh \ 7. Yanni 3. Josh \ 7. Sheld 3. JaBry 4. Derric 5. Brady	nn Stern Dean Ward Jel Portillo erage (min 40 attempts Dean s Routsas un Stern Ward / Harrison Jones ce Taylor ck Dick / Jones A Average (min. 10 atter / Harrison	172	2011-14 2019-20 2011-14 2014-17 2015-18 2011-14 2011-14 2018-20 2015-16 2015-17 2011-14
1. Yanni 2. Kristic 3. Lucas 4. Josh \ 5. Danie Punting Av. 1. Lucas 2. Yanni 3. Kristic 4. Josh \ 1. Sheld 3. JaBry 4. Derric 5. Brady Punt Returr 1. Kenny 5. Held 3. JaBry 4. Derric 5. Aaror	nn Stern Dean Ward Jel Portillo erage (min 40 attempts Dean s Routsas un Stern Ward Is V Harrison on Jones ce Taylor ck Dick V Jones A Average (min. 10 atter V Harrison on Grubb	172	2011-14 2019-20 2011-14 2019-20 2011-14 2011-14 2011-14 2011-14 2015-16 2015-16 2015-17
1. Yanni 2. Kristic 3. Lucas 4. Josh \ 5. Danie Punting Avi 1. Lucas 2. Yanni 3. Kristic 4. Josh \ Heart Punt Returr 1. Kenny 5. Brady 4. Derrit 5. Brady Punt Returr 1. Kenny 3. JaBry 4. Derrit 5. Brady Punt Returr 1. Kenny 3. JaBry 4. Derrit 5. Brady	nn Stern Dean Ward Stern Ward Stern Portillo Perage (min 40 attempts Dean S Routsas In Stern Ward Stern Ward Stern Stern Stern Ward Is	172	2011-14 2019-20 2011-14 2014-17 2019-20 2015-16 2011-14 2011-14 2018-20 2015-16 2015-17 2015-17
1. Yanni 2. Kristic 3. Lucas 3. Lucas 4. Josh \ 1. Lucas 2. Yanni 3. Kristic 4. Josh \ 1. Lucas 2. Yanni 3. Kristic 4. Josh \ 1. Josh \ 1. Kenny 5. Brady 4. Derric 5. Brady 6. Aaror 7. Aaror 7. Aaror 7. Aaror 7. Enny 8. Aaror 7. Aaror 7. Aaror 7. Aaror 7. Enny 8. Aaror 7.	an Stern Dean Ward Jean and Autempts Perage (min 40 attempts Dean S Routsas In Stern Ward Is Y Harrison On Jones Ce Taylor Sk Dick Jones In Average (min. 10 atter It Harrison In Grubb In Grub	172	2011-14 2019-20 2011-14 2014-17 2019-20 2015-18 2011-14 2011-14 2011-14 2015-15 2015-17 2011-12 2011-12 2011-12
1. Yanni 2. Kristic 3. Lucas 3. Lucas 4. Josh \ 1. Lucas 2. Yanni 3. Kristic 4. Josh \ 1. Lucas 2. Yanni 3. Kristic 4. Josh \ 1. Josh \ 1. Kenny 5. Brady 4. Derric 5. Brady 6. Aaror 7. Aaror 7. Aaror 7. Aaror 7. Enny 8. Aaror 7. Aaror 7. Aaror 7. Aaror 7. Enny 8. Aaror 7.	nn Stern Dean Ward Stern Ward Stern Portillo Perage (min 40 attempts Dean S Routsas In Stern Ward Stern Ward Stern Stern Stern Ward Is	172	2011-14 2019-20 2011-14 2014-17 2019-20 2015-18 2011-14 2011-14 2018-20 2015-17 2015-17 2011-14 2011-14
1. Yanni 2. Kristic 3. Lucas 4. Josh \ 5. Danie Punting Av. 1. Lucas 2. Yanni 3. Kristic 4. Josh \ Punt Returr 1. Kenny Sheld 3. JaBry 4. Derric 5. Brady Punt Returr 1. Kenny Sheld 4. Derric 5. Brady 4. Derric 5. Brady	nn Stern Dean Ward Jel Portillo Perage (min 40 attempts Dean s Routsas un Stern Ward Is Vard Is Vard	172	2011-14 2019-20 2011-14 2014-17 2019-20 2015-18 2011-14 2011-14 2011-14 2015-16 2015-17 2011-12 2015-16 2015-17
2. Kristic 3. Lucas 4. Josh \ 5. Danie Punting Avi 1. Lucas 2. Yanni 3. Kristic 4. Josh \ Mary Aristic 4. Josh \ Derric 5. Brady 4. Derric 5. Brady 4. Matt 5. Brady 4. Matt 6. Brady 8locked Kie 1. Kevin 8. Lucas 8. Locas 8. Loc	nn Stern Dean Ward Jean and Autempts Perage (min 40 attempts Dean s Routsas nn Stern Ward Is Harrison on Jones ce Taylor cet Taylor Jones Average (min. 10 atter / Harrison or Grubb rown Goudry Jones	172	2011-14 2019-20 2011-14 2019-20 2015-18 2011-14 2011-14 2011-14 2015-16 2015-17 2011-14 2011-14 2015-17

DEFENSE

DEFENSE		
Total Tackles		
1 Triston Wade	293	2011-14
1 Triston Wade 2 Josiah Tauaefa	257	2016-18
3 Drew Douglas	242	2012-15
4 Nic Johnston	220	2011-14
5 Steven Kurfehs	214	2011-13
Solo Tackles		
1 Triston Wade	169	2011-14
2 Josiah Tauaefa	121	2016-18
3 Nate Gaines	120	2014-1/
4 Steven Kurfehs Michael Egwuagu	II5	2011-13
Micrider Egwodgu	113	2013-10
Assisted Tackles	244	0010 15
1 Drew Douglas		
2 Josiah Tauaefa	136	2016-18
3 Triston Wade 4 Nic Johnston	124	2011-14
INIC Johnston Brandon Reeves	109	2011-14
J blandon keeves	104	2011-12
Tackles For Loss		
1 Marcus Davenport	38.0	2014-1/
2 Kevin Strong Jr	20.5	2015-18
3 Jason Neill 4 Josiah Tauaefa	23.5	2011-13
5 Jaylon Haynes	21.5	2010-10
J Jayloli Flayries	21.5	2017-20
Sacks		
1 Marcus Davenport	22.0	2014-17
2 Jason Neill	14.0	2011-15
3 Josiah Tauaefa	11.5	2016-18
4 DeQuarius Henry	10.0	2017-20
5 Cody Rogers Lorenzo Dantzler	9.0	2011-14
0 . 1 . 1		
Quarterback Hurries 1 Marcus Davenport	21	2014-17
2 Jason Neill		2011-15
3 Cody Rogers	14	2011-14
Lorenzo Dantzler	14	2018-20
5 Josiah Tauaefa		
Forced Fumbles		
1 Triston Wade	8	2011-14
2 Nic Johnston	7	2011-14
3 Robert Singletary	6	2013-14
Marcus Davenport		
5 Eric Banks	5	2016-19
Fumble Recoveries		
1 Triston Wade 2 Nic Johnston	6	2011-14
2 Nic Johnston	4	2011-14
La'Kel Bass	4	2015-17
Andrew Martel	4	2016-19
5 Crosby Adams III	3	2011-14
Brandon Reeves Marcellus Mack	33	2011-12
	v	
Interceptions	10	2011 14
1 Triston Wade		
2 Nate Gaines	8	2014-1/
3 Michael Egwuagu		
Cassins Grady	A .	
Cassius Grady Bennett Okotcha	6	2010-19



2014 Jim Thorpe Award semifinalist Triston Wade is the program's career leader in eight categories, including interceptions (12), passes defended (35) and tackles (293).

ntercept	<u>ion Re</u>	eturn \	<u> Yards</u>
1 Tris	ton W	ade	

I Iriston Wade	195	2011-14
2 Rashad Wisdom	141	2019-20
3 Michael Egwuagu	98	2013-16
4 Trevor Baker	85	2014-15
5 Jason Neill	67	2011-15
Bennett Okotcha	67	2013-15

Interception Return Touchdowns

1 Triston Wade	2	2011-14
Michael Egwuagu	22	2013-16
Rashad Wisdom	22	2019-20
4 Devron Davis	1	2016-17
Steven Kurfehs	1	2011-13
C.J. Levine	11	2015-18
Jason Neill		
Dadrian Taylor		

Passes Defended

1 Triston Wade	35	2011-14
2 Bennett Okotcha	30	2013-1
3 Nate Gaines	21	2014-12
4 Michael Egwuagu	20	2013-10
5 Erik Brown	18	2011 - 1:
Cassius Grady	18	2018-19

«OPPONENT SINGLE-GAME RECORDS»

TEAM

Points: 69, Oklahoma State, 9/19/15

Touchdowns: 9, Oklahoma State, 9/19/15; Louisiana Tech, 11/12/16; Baylor, 9/7/19

First Downs: 33, Louisiana Tech, 11/3/12 **Rushing Attempts:** 60, Army, 10/17/20 **Rushing Yards:** 419, UAB, 11/3/18

Rushing Touchdowns: 5, Baylor, 9/7/19; Texas A&M, 11/2/19 **Passing Completions:** 35, Oklahoma State, 9/7/13

Passing Attempts: 50, UTEP, 10/3/15; Southern Miss, 10/8/16

Passing Yards: 518, Oklahoma State, 9/7/13 Passing Touchdowns: 6, Oklahoma State, 9/7/13

Total Plays: 89, Southern Miss, 10/8/16; Middle Tennessee, 9/25/20

Total Offense: 668, UAB, 11/3/18

Third-Down Conversions: 12 (of 20), Rice, 11/8/14
Fourth-Down Conversions: 4 (of 5), Charlotte, 11/14/15

Turnovers: 6, Houston, 8/29/14

Tackles For Loss: 15, Arizona State, 9/1/18

Sacks: 9, Arizona State, 9/1/18

Forced Fumbles: 4, San Jose State, 10/20/12; Oklahoma State, 9/19/15 Fumble Recoveries: 5, San Jose State, 10/20/12; Oklahoma State, 9/19/15

Interceptions: 4, Houston, 9/28/13; FIU, 11/10/18

Passes Defended: 10, Marshall, 10/5/13

Safeties: 1, Sam Houston State, 10/1/11; Colorado State, 9/26/15

Extra Points: 9 (of 9), Oklahoma State, 9/19/15; 9 (of 9), Louisiana Tech, 11/12/16; 9 (of 9), Baylor, 9/7/19

Field Goals: 4, Arizona, 9/4/14; North Texas, 11/29/14; Southern Miss, 10/17/15; Arizona State, 9/16/16; UAB, 10/12/19; Louisiana Tech, 10/24/20

Kickoffs: 12, Oklahoma State, 9/19/15 **Touchbacks:** 8, Baylor, 9/7/19

Kickoff Returns: 8 (4x), last, Southern Miss, 10/8/16 **Kickoff Return Yards:** 185, UTEP, 11/14/20

Punts: 10 (2x), last, Northwestern Oklahoma State, 9/22/12

Punt Returns: 6, Sam Houston State, 10/1/11 Punt Return Yards: 149, Texas State, 9/12/20 Blocked Kicks: 2, McMurry, 9/10/11 Penalties: 15 (for 157), Louisiana Tech, 11/3/12

INDIVIDUAL

Points: 18, (5x), last, Isaiah Spiller, Texas A&M, 11/2/19 **Touchdowns:** 3, (5x), last, Isaiah Spiller, Texas A&M, 11/2/19

Rushing Attempts: 30, Nick Wilson, Arizona, 9/4/14; Jasen Oden, Colorado State, 9/26/15

Rushing Yards: 217, Isaiah Spiller, Texas A&M, 11/2/19 **Longest Rush:** 89 (TD), Ito Smith, Southern Miss, 10/7/17

Rushing Touchdowns: 3, Kenneth Dixon, Louisiana Tech, 11/3/12; Isaiah Spiller, Texas A&M, 11/2/19

Passing Completions: 34, Cody Stroud, McNeese State, 11/10/12

Passing Attempts: 49, Ryan Metz, UTEP, 10/3/15 Passing Yards: 387, Isiah Brady, Charlotte, 11/17/18

Longest Passing Completion: 85 (TD), Anu Solomon to Cayleb Jones, Arizona, 9/4/14

Passing Touchdowns: 5, Brandon Doughty, WKU, 11/22/14 Total Offense: 447, David Washington, Old Dominion, 11/7/15

Receptions: 13, Darnell Smith, North Texas, 11/23/13; Trent Tayor, Louisiana Tech, 10/10/15

Receiving Yards: 182, Jaylon Guyton, North Texas, 10/14/17); Harrison Bryant, Florida Atlantic, 11/23/19

Receiving Touchdowns: 2, Denzel Mims, Baylor, 9/7/19; Marcell Barbee, Texas State, 9/12/20; Gerrit Prince, UAB, 10/3/20

Tackles: 18, Trey Baldwin, Louisiana Tech, 10/24/20

Tackles For Loss: 4.5, Larry Ogunjobi, Charlotte, 11/14/15; Myles Garrett, Texas A&M, 11/19/16

Sacks: 4.5, Myles Garrett, Texas A&M, 11/19/16

Forced Fumbles: 2, (3x), last Nick Gathrite, UTEP, 10/25/14

Fumble Recoveries: 2, Bene Benwikere, San Jose State, 10/20/12; Deric Robertson, Oklahoma State, 9/19/15 **Interceptions:** 2, Kenneth Jenkins, Sam Houston State, 10/1/11; Terrell Pinson, Louisiana Tech, 10/18/14

Longest Interception Return: 96 (TD), William Jackson, Houston, 9/28/13 Interception Touchdowns: 1, (11x), last, Ezekiel Barnett, Louisiana Tech, 10/24/20

Extra Points: 8 (of 8), Ben Grogan, Oklahoma State, 9/7/13 & 9/19/15; Jonathan Barnes, Louisiana Tech, 11/12/16

Field Goals: 4, (6x), last, Jacob Barnes, Louisiana Tech, 10/24/20 **Longest Field Goal:** 54, Zane Gonzalez, Arizona State, 9/16/16

Kickoffs: 10, Ben Grogan, Oklahoma State, 9/19/15; Jonathan Barnes, Louisiana Tech, 11/12/16

Touchbacks: 9, Nick Vogel, UAB, 11/3/18

Kickoff Returns: 7, Stanley Johnson, Bacone, 9/24/11
Kickoff Return Yards: 167, Walter Dawn, UTEP, 11/14/20
Longest Kickoff Return: 100 (TD), Autrey Golden, UTEP, 9/21/13
Punts: 9 (3x), last, Trevor Vincent, Alabama State, 9/3/16
Longest Punt: 74, Marcus Ripley, Texas State, 9/23/17

Punt Returns: 5, Brandon Closner, Sam Houston State, 10/1/11
Punt Return Yards: 149, Jeremiah Haydel, Texas State, 9/12/20
Longest Punt Return: 91, Jeremiah Haydel, Texas State, 9/12/20
Blocked Kicks: 1, (11x), last, Deshon Hall, Louisiana Tech, 10/24/20

«ALAMODOME SINGLE-GAME RECORDS»

TEAM NOTE: UTSA games only

Points: 59, Houston, 9/28/13

Touchdowns: 8, UTSA vs. Bacone, 9/24/11; Oklahoma State, 9/7/13; Houston, 9/28/13

First Downs: 31, UTSA vs. Oklahoma State, 9/7/13; Florida Atlantic, 11/23/19

Rushing Attempts: 60, Army, 10/17/20

Rushing Yards: 443, UTSA vs. North Texas, 11/28/20

Rushing Touchdowns: 6, UTSA vs. Northwestern Oklahoma State, 9/22/12; UTSA vs. Southern Miss, 10/8/16

Passing Completions: 36, UTSA vs. Houston, 9/28/13

Passing Attempts: 50, UTSA vs. Oklahoma State, 9/7/13; Southern Miss, 10/8/16

Passing Yards: 518, Oklahoma State, 9/7/13
Passing Touchdowns: 6. Oklahoma State, 9/7/13

Total Plays: 89, Southern Miss, 10/8/16; UTSA vs. UTEP, 10/22/16; Middle Tennessee, 9/25/20

Total Offense: 624, UTSA vs. North Texas, 11/28/20

Turnovers: 6, UTSA vs. Houston, 9/28/13 Sacks: 6, UTSA vs. Alabama State, 9/3/16 Interceptions: 4, FIU, 11/10/18

Forced Fumbles: 6, UTSA vs. FIU, 10/11/14

Fumble Recoveries: 5, San Jose State, 10/20/12 Extra Points: 8, UTSA vs. Bacone, 9/24/11; Oklahoma State, 9/7/13; Houston, 9/28/13

Field Goals: 4, UTSA vs. Bacone, 9/24/11; Arizona, 9/4/14; UTSA vs. Southern Miss, 11/13/14; Arizona State, 9/16/16; UAB, 10/12/19; Louisiana Tech, 10/24/20

Kickoffs: 11, UTSA vs. Bacone, 9/24/11 Touchbacks: 6, Arizona State, 9/16/16 Punts: 11, UTSA vs. UTEP, 10/25/14 Blocked Kicks: 2, McMurry, 9/10/11

Penalties: 15, UTSA vs. Northwestern Oklahoma State, 9/22/12

Penalty Yards: 145, UTSA vs. UIW, 8/31/19

INDIVIDUAL

Touchdowns: 3, Kenny Bias, UTSA vs. Oklahoma State, 9/7/13; Jalen Rhodes, UTSA vs. Southern Miss, 10/8/16; Walter Dawn, UTEP, 10/22/16; Sincere McCormick, UTSA vs. Louisiana Tech, 10/24/20

Rushing Attempts: 37, Sincere McCormick, UTSA vs. Louisiana Tech, 10/24/20 Rushing Yards: 251, Sincere McCormick, UTSA vs. North Texas, 11/28/20 Longest Rush: 92, Jarveon Williams, UTSA vs. Southern Miss, 10/8/16 Rushing Touchdowns: 3, Jalen Rhodes, UTSA vs. Southern Miss, 10/8/16 Passing Completions: 34, Cody Stroud, McNeese State, 11/10/12 Passing Attempts: 48, David Washington, Old Dominion, 11/7/15 Passing Yards: 378, David Washington, Old Dominion, 11/7/15

Longest Passing Completion: 85 (TD), Anu Solomon to Cayleb Jones, Arizona, 9/4/14

Passing Touchdowns: 4 (4x), last, Dalton Sturm, UTSA vs. Southern, 9/16/17

Receptions: 13, Trent Taylor, Louisiana Tech, 10/10/15

Receiving Yards: 182, Harrison Bryant, Florida Atlantic, 11/23/19 Longest Reception: 85 (TD), Cayleb Jones, Arizona, 9/4/14

Receiving Touchdowns: 2 (50x), last Zakhari Franklin, UTSA vs. Army, 10/17/20

Tackles: 19, Jamal Ligon, UTSA vs. Middle Tennessee, 9/25/20 **Tackles For Loss:** 4.5, Robert Singletary, UTSA vs. FIU, 10/11/14

Sacks: 4, Marlon Smith, UTSA vs. McMurry, 9/10/11

Longest Fumble Return: 59, Michael Egwuagu, UTSA vs. North Texas, 10/29/16

Interceptions: 2, Clayton Johnson, UTSA vs. Rice, 10/21/17

Longest Interception Return: 96 (TD), William Jackson, Houston, 9/28/13
Interception Touchdowns: 1 (12x), last, Ezekiel Barnett, Louisiana Tech, 10/24/20

Extra Points: 8 (of 8), Ben Grogan, Oklahoma State, 9/7/13

Field Goals: 4, Sean Ianno, UTSA vs. Bacone, 9/24/11; Casey Skowron, Arizona, 9/4/14; Sean Ianno, UTSA vs. Southern Miss, 11/13/14; Zane Gonzalez, Arizona State,

9/16/16; Nick Vogel, UAB, 10/12/19; Jonathan Barnes, Louisiana Tech, 10/24/20

Longest Field Goal: 54, Zane Gonzalez, Arizona State, 9/16/16

Kickoffs: 10, Sean Ianno, UTSA vs. Bacone, 9/24/11 **Touchbacks:** 6, Zane Gonzalez, Arizona State, 9/16/16

Kickoff Returns: 8, Kam Jones, UTSA vs. Oklahoma State, 9/7/13; Tez Parks, Southern Miss, 10/8/16

Longest Kickoff Return: 95, Walter Dawn, UTEP, 11/14/20

Punts: 11, Kristian Stern, UTSA vs. UTEP, 10/25/14
Longest Punt: 66, Chris Barnes, Rice, 10/19/19
Punting Average: 58.0, Chris Barnes, Rice, 10/19/19

Punt Returns: 7, JaBryce Taylor, UTSA vs. Alabama State, 9/3/16

Longest Punt Return: 79 (TD), Kenny Harrison, UTSA vs. Texas State, 11/24/12

«YEAR-BY-YEAR RESULTS»



Larry Coker 2011-15 (5 Seasons) Overall: 26-32 (.448) Conference: 15-15 (.500)

2011 — 4-6 (FCS Independent)

9/3	_Northeastern State	W, 31-3
9/10	_McMurry	L, 21-24
	_at Southern Utah	
9/24	_Bacone~	W, 54-7
10/1	_at #16 Sam Houston State _	L, 7-22
10/8	_ South Alabama	L, 27-30 (2OT)
10/15	_ at UC Davis	L, 17-38
10/29	_Georgia State	W, 17-14 (OT)
11/12	_at McNeese State	L, 21-24

2012 — 8-4 (3-3 Western Athletic Conference)

9/1	at South Alabama	W, 33-31
9/8	Texas A&M-Commerce	W, 27-16
9/15	at Georgia State	W, 38-14
9/22	Northwestern Oklahoma State	W, 56-3
9/29	at New Mexico State*	W, 35-14
10/13	at Rice	L, 14-34
10/20	San Jose State * ~	L, 24-52
10/27	Utah State*	L, 17-48
11/3	at #22 Louisiana Tech*	L, 27-51
11/10 _	McNeese State	W, 31-24
11/17 _	at Idaho*	W, 34-27
11/24	Texas State*	W, 38-31

2013 — 7-5 (6-2 Conference USA)

8/31	at New Mexico	W, 21-13
9/7	#13 Oklahoma State	L, 35-56
9/14	at Arizona	L, 13-38
9/21	at UTEP*	W, 32-13
9/28	Houston	L, 28-59
10/5	at Marshall*	L, 10-34
10/12	Rice*	L, 21-27
10/26	UAB*~	W, 52-31
11/2	at Tulsa *	W, 34-15
11/9	Tulane*	W, 10-7
11/23	at North Texas*	W, 21-13
11/30	Louisiana Tech*	W, 30-10

2014 — 4-8 (3-5 Conference USA)

8/29	at Houston	W, 2/-/
9/4	Arizona	L, 23-26
9/13	at Oklahoma State	L, 13-43
9/27	at Florida Atlantic*	L, 37-41
10/4	New Mexico	L, 9-21
10/11	FIU*~	W, 16-13
10/18	at Louisiana Tech*	L, 20-27
10/25	UTEP*	L, 0-34
11/8	at Rice*	L, 7-17
11/13	Southern Miss*	
11/22	at WKU*	L, 7-45
11/29	North Texas*	W, 34-27

2015 — 3-9 (3-5 Conference USA)

9/3	at #22 Arizona	L, 32-42
9/12	Kansas State	L, 3-30
9/19	at #25 Oklahoma State	L, 14-69
9/26	Colorado State	L, 31-33
10/3	at UTEP*	W, 25-6
10/10	Louisiana Tech*	L, 31-34
10/17	at Southern Miss*	L, 10-32
10/31	at North Texas*	L, 23-30
11/7	Old Dominion *~	L, 31-36
11/14	at Charlotte*	_W, 30-27 (OT)
11/21	Rice*	W, 34-24
11/28	Middle Tennessee*	L, 7-42



Frank Wilson
2016-19 (4 Seasons)
Overall: 19-29 (.396)
Conference: 13-19 (.406)

2016 — 6-7 (5-3 Conference USA)

9/3	_Alabama State	W, 26-13
9/10	_at Colorado State	L, 14-23
9/16	_Arizona State	L, 28-32
9/24	_at Old Dominion*	L, 19-33
10/8	_Southern Miss*	W, 55-32
10/15	_at Rice*	W, 14-13
10/22	_UTEP*~	L, 49-52 (5OT)
10/29	_North Texas*	W, 31-17
11/5	_at Middle Tennessee*	W, 45-25
11/12	_at Louisiana Tech*	L, 35-63
11/19	_at #22 Texas A&M	L, 10-23
11/26	_Charlotte*	W, 33-14
12/17	_at New Mexico^	L, 20-23
^ Gildan N	lew Mexico Bowl (Albuquer	que, N.M.)

2017 — 6-5 (3-5 Conference USA)

	(
9/9	_at Baylor	W, 17-10
	Southern	
9/23	_at Texas State	W, 44-14
10/7	Southern Miss*	L, 29-31
10/14 _	_at North Texas*	L, 26-29
10/21 _	Rice * ~	W, 20-7
10/28 _	at UTEP*	W, 31-14
11/4	at FIU*	L, <i>7</i> -14
11/11	UAB*	L, 19-24
11/18 _	Marshall *	W, 9-7
11/25 _	_Louisiana Tech*	L, 6-20

2018 — 3-9 (2-6 Conference USA)

9/1	_at Arizona State	L, 7-49
9/8	Baylor	L, 20-37
9/15	_at Kansas State	L, 1 <i>7-</i> 41
9/22	Texas State	W, 25-21
9/29	UTEP*	W, 30-21
10/6	at Rice*	W, 20-3
10/13 _	Louisiana Tech*~	L, 3-31
10/20_	_at Southern Miss*	L, 17-27
11/3	_at UAB*	L, 3-52
11/10 _	FIU*	L, 7-45
11/17 _	_at Marshall*	L, 0-23
11/24 _	_North Texas*	L, 21-24

2019 — 4-8 (3-5 Conference USA)

8/31	_UIW	W, 35-7
9/7	_at Baylor	L, 14-63
9/14	_Army	L, 13-31
9/21	_at North Texas*	L, 3-45
10/5	_at UTEP*	W, 26-16
10/12	_UAB*	L, 14-33
10/19	_Rice*~	W, 31-27
11/2	_at Texas A&M	L, 14-45
11/9	_at Old Dominion* .	W, 24-23
11/16	_Southern Miss*	L, 17-36
11/23	_Florida Atlantic*	L, 26-40
11/30	_at Louisiana Tech* .	L, 24-41



Jeff Traylor 2020 (1 Season) Overall: 7-5 (.583) Conference: 5-2 (.714)

2020 — 7-5 (5-2 Conference USA)

9/12at Texas State	_ W, 51-48 (2OT)
9/19Stephen F. Austin	W, 24-10
9/25Middle Tennessee*	W, 37-35
10/3at UAB*	L, 13-21
10/10at #15 BYU	L, 20-27
10/17Army	L, 16-28
10/24Louisiana Tech*	W, 27-26
10/31at Florida Atlantic*	L, 3-24
11/14UTEP*~	W, 52-21
11/21at Southern Miss*	W, 23-20
11/28North Texas*	
12/26vs. #16 Louisiana%	L, 24-31
% SERVPRO First Responder Bowl II	Dallas Texas)

* conference game

~ Homecoming

ALL-TIME RECORD

Overall: 52-66 • Home: 31-28 • Road: 21-37 • Neutral: 0-1

«ALL-TIME SERIES RESULTS»

Alabama State (1-0)			Marshall (1-2)			Southern (1-0)		
H: 1-0 A: 0-0			H: 1-0 A: 0-2			H: 1-0 A: 0-0		
9/3/16	San Antonio, Texas	W, 26-13	10/5/13	Huntington, W.Va	L, 10-34	9/16/17	San Antonio, Texas	W, 51-17
			11/18/17	San Antonio, Texas	W, 9-7			
Arizona (0-3)			11/17/18	Huntington, W.Va	L, 0-23	Southern Miss (3-4))	
H: 0-1 A: 0-2						H: 2-2 A: 1-2		
	Tucson, Ariz		McMurry (0-1)				San Antonio, Texas	
	San Antonio, Texas		H: 0-1 A: 0-0	C 4	1.01.04		Hattiesburg, Miss	
9/3/15	Tucson, Ariz	L, 32-42	9/10/11	San Antonio, Texas	L, 21-24		San Antonio, Texas	
Arizona State (0-2)			McNeese State (1-1)				San Antonio, Texas Hattiesburg, Miss	
H: 0-1 A: 0-1			H: 1-0 A: 0-1				San Antonio, Texas	
	San Antonio, Texas	1 28-32		Lake Charles, La	1 21-24		Hattiesburg, Miss	
	Tempe, Ariz.			San Antonio, Texas		11/21/20	Halliesburg, Miss	
,, ,, ,,	10111p0, 71112.		11/ 10/ 12	oun / unonio, icxus	11, 01-24	Southern Utah (0-1)	
Army (0-2)			Middle Tennessee (2	-1)		H: 0-0 A: 0-1	•	
H: 0-2 A: 0-0			H: 1-1 A: 1-0	•			Cedar City, Utah	L, 22-45
	San Antonio, Texas	L, 13-31		San Antonio, Texas	L, 7-42			,
10/17/20	San Antonio, Texas	L, 16-28		_ Murfreesboro, Tenn		Stephen F. Austin		
			9/25/20	San Antonio, Texas	W, 37-35	H: 1-0		
Bacone (1-0)						9/19/20	San Antonio, Texas	W, 24-10
H: 1-0 A: 0-0			Minot State (1-0)					
9/24/11	San Antonio, Texas	W, 54-7	H: 1-0 A: 0-0			Texas A&M (0-2)		
			11/19/11	San Antonio, Texas	W, 49-7	H: 0-0 A: 0-2		
Baylor (1-2)						11/19/16	College Station, Texas	L, 10-23
H: 0-1 A: 1-1			New Mexico (1-2)			11/2/19	College Station, Texas	L, 14-45
	Waco, Texas		H: 0-1 A: 1-1					
	San Antonio, Texas			Albuquerque, N.M		Texas A&M-Comme	rce (1-0)	
9/7/19	Waco, Texas	L, 14-63		San Antonio, Texas		H: 1-0 A: 0-0		
			12/17/16	Albuquerque, N.M	L, 20-23	9/8/12	San Antonio, Texas	W, 27-16
BYU (0-1)			l			l		
A: 0-1	D 11: 2		New Mexico State (1	-0)		Texas State (4-0)		
10/10/20	Provo, Utah	L, 20-27	H: 0-0 A: 1-0		*** == = -	H: 2-0 A: 2-0		
Charlotte (2-0)			9/29/12	Las Cruces, N.M	W, 35-14		San Antonio, Texas	
							San Marcos, Texas	
H: 1-0 A: 1-0	Charlotte, N.C	W 20 27 (OT)	North Texas (4-4)				San Antonio, Texas	
	San Antonio, Texas		H: 3-1 A: 1-3	Destau Tours	W/ 01 12	9/12/20	San Marcos, Texas	W, 31-48 (201)
11/ 20/ 10		٧٧, 55-14		Denton, Texas San Antonio, Texas		Tulane (1-0)		
Colorado State (0-2)				Denton, Texas		H: 1-0 A: 0-0		
H: 0-1 A: 0-1				San Antonio, Texas			San Antonio, Texas	W/ 10 7
	San Antonio, Texas	1 31-33		Denton, Texas		11/ // 13	Sull Alliolilo, lexus	**, 10-7
	Fort Collins, Colo.			San Antonio, Texas		Tulsa (1-0)		
,, .0, .0		5, 11 20		Denton, Texas		H: 0-0 A: 1-0		
FIU (1-2)				San Antonio, Texas			Tulsa, Okla.	W 34-15
H: 1-1 A: 0-1			, 20, 20			, 2, 10	10104, 01114.	
	San Antonio, Texas	W. 16-13	Northeastern State (1-0)		UAB (1-4)		
	Miami, Fla		H: 1-0 A: 0-0	,		H: 1-2 A: 0-2		
	San Antonio, Texas			San Antonio, Texas	W, 31-3		San Antonio, Texas	W. 52-31
			, ,		·		San Antonio, Texas	
Florida Atlantic (0-3)			Northwestern Okla. Sta	te (1-0)			Birmingham, Ala.	
H: 0-1 A: 0-2			H: 1-0 A: 0-0			10/12/19	San Antonio, Texas	L, 14-33
9/27/13	Boca Raton, Fla	L, 37-41	9/22/12	San Antonio, Texas	W, 56-3	10/3/20	Birmingham, Ala	L, 13-21
	San Antonio, Texas							
10/31/20	Boca Raton, Fla	L, 3-24	Oklahoma State (0-3	3)		UC Davis (0-1)		
			H: 0-1 A: 0-2			H: 0-0 A: 0-1		
Georgia State (2-0)				San Antonio, Texas		10/15/11	Davis, Calif	L, 17-38
H: 1-0 A: 1-0				Stillwater, Okla				
	San Antonio, Texas		9/19/15	Stillwater, Okla	L, 14-69	UIW (1-0)		
9/ 15/ 12	Atlanta, Ga	W, 38-14	l			H: 1-0 A: 0-0		
			Old Dominion (1-2)			8/31/19	San Antonio, Texas	W,35-7
Houston (1-1)			H: 0-1 A: 1-1					
H: 0-1 A: 1-0	C A-1 : T	1 00 50		San Antonio, Texas		Utah State (0-1)		
	San Antonio, Texas Houston, Texas			Norfolk, Va		H: 0-1 A: 0-0	Can Antan' T	1 17 10
U/ £7/ 14	i iousion, lexas	vv, ∠/-/	11/9/19	Norfolk, Va	W, 24-23	10/2//12	San Antonio, Texas	L, 1/-48
			Pico /F 2\			LITED /4 O		
Idaho (1-0)			Rice (5-3) H: 3-1 A: 2-2			UTEP (6-2) H: 2-2 A: 4-0		
Idaho (1-0) H: 0-0 A: 1-0				0 × ×	L, 14-34		El Paso, Texas	W 22 12
H: 0-0 A: 1-0	Mascaw Idaha	W 3/1-27	10713712	Houston lever		// 41/ IU		
H: 0-0 A: 1-0	Moscow, Idaho	W, 34-27				10/25/14	San Antonio Toyar	
H: 0-0 A: 1-0	Moscow, Idaho	W, 34-27	10/12/13	San Antonio, Texas	L, 21-27		San Antonio, Texas El Paso, Texas	
H: 0-0 A: 1-0 11/17/12	Moscow, Idaho	W, 34-27	10/12/13 11/8/14		L, 21-27 L, 7-17	10/3/15	San Antonio, Texas El Paso, Texas San Antonio, Texas	W, 25-6
H: 0-0 A: 1-0 11/17/12 Kansas State (0-2) H: 0-1 A: 0-1	Moscow, Idaho		10/12/13 11/8/14 11/21/15	San Antonio, Texas Houston, Texas San Antonio, Texas	L, 21-27 L, 7-17 W, 34-24	10/3/15 10/22/16	El Paso, Texas San Antonio, Texas	W, 25-6 L, 49-52 (5OT)
H: 0-0 A: 1-0 11/17/12 Kansas State (0-2) H: 0-1 A: 0-1 9/12/15		L, 3-30	10/12/13 11/8/14 11/21/15 10/15/16	San Antonio, Texas Houston, Texas	L, 21-27 L, 7-17 W, 34-24 W, 14-13	10/3/15 10/22/16 10/28/17	El Paso, Texas	W, 25-6 L, 49-52 (5OT) W, 31-14
H: 0-0 A: 1-0 11/17/12 Kansas State (0-2) H: 0-1 A: 0-1 9/12/15	San Antonio, Texas	L, 3-30	10/12/13 11/8/14 11/21/15 10/15/16 10/21/17	San Antonio, Texas Houston, Texas San Antonio, Texas Houston, Texas	L, 21-27 L, 7-17 W, 34-24 W, 14-13 W, 20-7	10/3/15 10/22/16 10/28/17 9/29/18	El Paso, Texas San Antonio, Texas El Paso, Texas	
H: 0-0 A: 1-0 11/17/12 Kansas State (0-2) H: 0-1 A: 0-1 9/12/15	San Antonio, Texas	L, 3-30	10/12/13 11/8/14 11/21/15 10/15/16 10/21/17 10/6/18	San Antonio, Texas Houston, Texas San Antonio, Texas Houston, Texas San Antonio, Texas	L, 21-27 L, 7-17 W, 34-24 W, 14-13 W, 20-7 W, 20-3	10/3/15 10/22/16 10/28/17 9/29/18 10/5/19	El Paso, Texas San Antonio, Texas El Paso, Texas San Antonio, Texas	W, 25-6 l, 49-52 (5OT) W, 31-14 W, 30-21 W, 26-16
H: 0-0 A: 1-0 11/17/12	_San Antonio, Texas _Manhattan, Kan	L, 3-30 L, 17-41	10/12/13 11/8/14 11/21/15 10/15/16 10/21/17 10/6/18	San Antonio, Texas Houston, Texas San Antonio, Texas Houston, Texas San Antonio, Texas Houston, Texas Houston, Texas	L, 21-27 L, 7-17 W, 34-24 W, 14-13 W, 20-7 W, 20-3	10/3/15 10/22/16 10/28/17 9/29/18 10/5/19	El Paso, Texas San Antonio, Texas El Paso, Texas San Antonio, Texas El Paso, Texas	W, 25-6 l, 49-52 (5OT) W, 31-14 W, 30-21 W, 26-16
H: 0-0 A: 1-0 11/17/12	San Antonio, Texas	L, 3-30 L, 17-41	10/12/13 11/8/14 11/21/15 10/15/16 10/21/17 10/6/18	San Antonio, Texas Houston, Texas San Antonio, Texas Houston, Texas San Antonio, Texas Houston, Texas San Antonio, Texas San Antonio, Texas	L, 21-27 L, 7-17 W, 34-24 W, 14-13 W, 20-7 W, 20-3	10/3/15 10/22/16 10/28/17 9/29/18 10/5/19	El Paso, Texas San Antonio, Texas El Paso, Texas San Antonio, Texas El Paso, Texas	W, 25-6 l, 49-52 (5OT) W, 31-14 W, 30-21 W, 26-16
H: 0-0 A: 1-0 11/17/12	_San Antonio, Texas _Manhattan, Kan	L, 3-30 L, 17-41	10/12/13 11/8/14 11/21/15 10/15/16 10/21/17 10/6/18 10/19/19 Sam Houston State (I	San Antonio, Texas Houston, Texas San Antonio, Texas Houston, Texas Houston, Texas San Antonio, Texas Houston, Texas San Antonio, Texas	L, 21-27 L, 7-17 W, 34-24 W, 14-13 W, 20-7 W, 20-3 W, 31-27	10/3/15 10/22/16 10/28/17 9/29/18 10/5/19 11/14/20 WKU (0-1) H: 0-0 A: 0-1	El Paso, Texas San Antonio, Texas El Paso, Texas San Antonio, Texas El Paso, Texas San Antonio, Texas San Antonio, Texas	
H: 0-0 A: 1-0 11/17/12	_San Antonio, Texas _Manhattan, Kan	L, 3-30 L, 17-41	10/12/13 11/8/14 11/21/15 10/15/16 10/21/17 10/6/18 10/19/19 Sam Houston State (I	San Antonio, Texas Houston, Texas San Antonio, Texas Houston, Texas San Antonio, Texas Houston, Texas San Antonio, Texas San Antonio, Texas	L, 21-27 L, 7-17 W, 34-24 W, 14-13 W, 20-7 W, 20-3 W, 31-27	10/3/15 10/22/16 10/28/17 9/29/18 10/5/19 11/14/20 WKU (0-1) H: 0-0 A: 0-1	El Paso, Texas San Antonio, Texas El Paso, Texas San Antonio, Texas El Paso, Texas	
H: 0-0 A: 1-0 11/17/12	San Antonio, Texas Manhattan, Kan Dallas, Texas	L, 3-30 L, 17-41 L, 24-31	10/12/13 11/8/14 11/21/15 10/15/16 10/21/17 10/6/18 10/19/19 Sam Houston State (I	San Antonio, Texas Houston, Texas San Antonio, Texas Houston, Texas Houston, Texas San Antonio, Texas Houston, Texas San Antonio, Texas	L, 21-27 L, 7-17 W, 34-24 W, 14-13 W, 20-7 W, 20-3 W, 31-27	10/3/15 10/22/16 10/28/17 9/29/18 10/5/19 11/14/20 WKU (0-1) H: 0-0 A: 0-1	El Paso, Texas San Antonio, Texas El Paso, Texas San Antonio, Texas El Paso, Texas San Antonio, Texas San Antonio, Texas	
H: 0-0 A: 1-0 11/17/12	_San Antonio, Texas _Manhattan, Kan Dallas, Texas Ruston, La	L, 3-30 L, 17-41 L, 24-31 L, 27-51	10/12/13 11/8/14 11/21/15 10/15/16 10/21/17 10/6/18 10/19/19 Sam Houston State (In H: 0-0 A: 0-1 10/1/11 San Jose State (0-1)	San Antonio, Texas Houston, Texas San Antonio, Texas Houston, Texas Houston, Texas San Antonio, Texas Houston, Texas San Antonio, Texas	L, 21-27 L, 7-17 W, 34-24 W, 14-13 W, 20-7 W, 20-3 W, 31-27	10/3/15 10/22/16 10/28/17 9/29/18 10/5/19 11/14/20 WKU (0-1) H: 0-0 A: 0-1	El Paso, Texas San Antonio, Texas El Paso, Texas San Antonio, Texas El Paso, Texas San Antonio, Texas San Antonio, Texas	
H: 0-0 A: 1-0 11/17/12	San Antonio, Texas Manhattan, Kan Dallas, Texas Ruston, La San Antonio, Texas		10/12/13 11/8/14 11/21/15 10/15/16 10/21/17 10/6/18 10/19/19 Sam Houston State (I H: 0-0 A: 0-1 10/1/11 San Jose State (0-1) H: 0-1 A: 0-0	San Antonio, Texas Houston, Texas San Antonio, Texas Houston, Texas San Antonio, Texas Houston, Texas San Antonio, Texas San Antonio, Texas San Antonio, Texas Houston, Texas San Antonio, Texas	L, 21-27 L, 7-17 W, 34-24 W, 14-13 W, 20-7 W, 20-3 W, 31-27	10/3/15 10/22/16 10/28/17 9/29/18 10/5/19 11/14/20 WKU (0-1) H: 0-0 A: 0-1	El Paso, Texas San Antonio, Texas El Paso, Texas San Antonio, Texas El Paso, Texas San Antonio, Texas San Antonio, Texas	
H: 0-0 A: 1-0 11/17/12	San Antonio, Texas Manhattan, Kan Dallas, Texas Ruston, La. San Antonio, Texas Ruston, La.		10/12/13 11/8/14 11/21/15 10/15/16 10/21/17 10/6/18 10/19/19 Sam Houston State (I H: 0-0 A: 0-1 10/1/11 San Jose State (0-1) H: 0-1 A: 0-0	San Antonio, Texas Houston, Texas San Antonio, Texas Houston, Texas Houston, Texas San Antonio, Texas Houston, Texas San Antonio, Texas	L, 21-27 L, 7-17 W, 34-24 W, 14-13 W, 20-7 W, 20-3 W, 31-27	10/3/15 10/22/16 10/28/17 9/29/18 10/5/19 11/14/20 WKU (0-1) H: 0-0 A: 0-1	El Paso, Texas San Antonio, Texas El Paso, Texas San Antonio, Texas El Paso, Texas San Antonio, Texas San Antonio, Texas	
H: 0-0 A: 1-0 11/17/12	San Antonio, Texas Manhattan, Kan Dallas, Texas Ruston, La San Antonio, Texas Ruston, La San Antonio, Texas		10/12/13 11/8/14 11/21/15 10/15/16 10/21/17 10/6/18 10/19/19 Sam Houston State (I H: 0-0 A: 0-1 10/1/11 San Jose State (0-1) H: 0-1 A: 0-0 10/20/12	San Antonio, Texas Houston, Texas San Antonio, Texas San Antonio, Texas San Antonio, Texas O-1)	L, 21-27 L, 7-17 W, 34-24 W, 14-13 W, 20-7 W, 20-3 W, 31-27	10/3/15 10/22/16 10/28/17 9/29/18 10/5/19 11/14/20 WKU (0-1) H: 0-0 A: 0-1	El Paso, Texas San Antonio, Texas El Paso, Texas San Antonio, Texas El Paso, Texas San Antonio, Texas San Antonio, Texas	
H: 0-0 A: 1-0 11/17/12	San Antonio, Texas Manhattan, Kan 		10/12/13 11/8/14 11/21/15 10/15/16 10/21/17 10/6/18 10/19/19 Sam Houston State (In the Control of Contr	San Antonio, Texas Houston, Texas San Antonio, Texas San Antonio, Texas San Antonio, Texas O-1)	L, 21-27 L, 7-17 W, 34-24 W, 14-13 W, 20-7 W, 20-3 W, 31-27	10/3/15 10/22/16 10/28/17 9/29/18 10/5/19 11/14/20 WKU (0-1) H: 0-0 A: 0-1	El Paso, Texas San Antonio, Texas El Paso, Texas San Antonio, Texas El Paso, Texas San Antonio, Texas San Antonio, Texas	
H: 0-0 A: 1-0 11/17/12 Kansas State (0-2) H: 0-1 A: 0-1 9/12/15 9/15/18 Louisiana (0-1) N: 0-1 12/26/20 Louisiana Tech (2-7) H: 2-2 A: 0-5 11/3/12 11/30/13 10/18/14 10/10/15 11/12/16 11/12/16	San Antonio, Texas Manhattan, Kan Dallas, Texas Ruston, La San Antonio, Texas Ruston, La San Antonio, Texas Ruston, La Ruston, La		10/12/13 11/8/14 11/21/15 10/15/16 10/21/17 10/6/18 10/19/19 Sam Houston State (Indicated in the control of the control	San Antonio, Texas Houston, Texas San Antonio, Texas Houston, Texas San Antonio, Texas Houston, Texas San Antonio, Texas	L, 21-27 L, 7-17 W, 34-24 W, 14-13 W, 20-7 W, 20-3 W, 31-27 L, 7-22	10/3/15 10/22/16 10/28/17 9/29/18 10/5/19 11/14/20 WKU (0-1) H: 0-0 A: 0-1	El Paso, Texas San Antonio, Texas El Paso, Texas San Antonio, Texas El Paso, Texas San Antonio, Texas San Antonio, Texas	
H: 0-0 A: 1-0 11/17/12 Kansas State (0-2) H: 0-1 A: 0-1 9/12/15 9/15/18 Louisiana (0-1) N: 0-1 12/26/20 Louisiana Tech (2-7) H: 2-2 A: 0-5 11/3/12 11/30/13 10/18/14 10/10/15 11/12/16 11/25/17 10/13/18	San Antonio, Texas Manhattan, Kan 		10/12/13 11/8/14 11/21/15 10/15/16 10/21/17 10/6/18 10/19/19 Sam Houston State (Indicated in the control of the control	San Antonio, Texas Houston, Texas San Antonio, Texas San Antonio, Texas San Antonio, Texas O-1)	L, 21-27 L, 7-17 W, 34-24 W, 14-13 W, 20-7 W, 20-3 W, 31-27 L, 7-22 L, 24-52	10/3/15 10/22/16 10/28/17 9/29/18 10/5/19 11/14/20 WKU (0-1) H: 0-0 A: 0-1	El Paso, Texas San Antonio, Texas El Paso, Texas San Antonio, Texas El Paso, Texas San Antonio, Texas San Antonio, Texas	

ALL-TIME TV APPEARANCES (46-63)

	2011 (3-3)
9/10_	McMurry (LN) L, 21-2 at Southern Utah (MUT) L, 22-4 Bacone (LN) W, 54- South Alabama (LN) L, 27-30 (20)
9/17	at Southern Utah (MUT)L, 22-4
9/24	Bacone (LN)W, 54-
10/8	South Alabama (LN)L, 27-30 (201
10/29_	Georgia State (LN) W, 17-14 (O
11/19 _	Minot State (LN)W, 49-
0./00	2012 (3-4) _ at South Alabama (ESPN3)
8/30	at South Alabama (ESPN3)
9/29	at New Mexico State (ESPN3)W, 35-1
10/13 _	at Rice (FCS)
10/20_	
10/2/ -	Utah State (ESPN3) L, 17-4 _ at #22 Louisiana Tech (ESPNR) L, 27-5
11/17_	at Idaho (KCWX)
	2013 (7-5)
8/31	at New Mexico (KMYS) W, 21-1
9/7	#13 Oklahoma State (FS1)L, 35-5
9/14	at Arizona (Pac-12) L, 13-3
9/21	at UTEP (FCS) W, 32-1
9/28	Houston (FSN)L, 28-5
10/5	at Marshall (TWC) L, 10-3
10/12 _	Rice (TWC) L, 21-2
10/26_	UAB (TWC) W, 52-3 at Tulsa (CSS) W, 34-1 Tulane (WOAI) W, 10-
11/2 _	at Tulsa (CSS) W, 34-1
11/9 _	Tulane (WOAI) W, 10-
$11/23$ _	at North Texas (TWC) W, 21-1
	Louisiana Tech (CSS) W, 34-1
	2014 (4-8) _ at Houston (ESPNU) W, 27 Arizona (FS1) L, 23-2
8/29	at Houston (ESPNU) W, 27-
9/4	Arizona (FS1) L, 23-2
9/13	at Oklahoma State (FSN) L, 13-4
9/27	at Oklahoma State (FSN) L, 13-4 at Florida Atlantic (KMYS) L, 37-4 New Mexico (ASN) L, 9-2
10/4	New Mexico (ASN) L, 9-2
10/11 _	FIU (FCS) W, 16-1
10/18_	at Louisiana Tech (FSN) L, 20-2
10/25_	UTEP (ASN)L, 0-3
11/8	at Rice (FSN) L, /-1
11/13	at Rice (FSN)
11/22 _	at Western Kentucky (F5N) L, /-4 North Texas (FSN) W, 34-2
, _, _	
9/3	2015 (3-9) at #22 Arizona (Pac-12)
9/12	at #22 Arizona (Pac-12) L, 32-4 Kansas State (FS1) L, 3-3
9/19	at #25 Oklahoma State (FS1) L, 14-6
	Colorado State (CBSSN) L, 31-3
10/3	at UTEP (KMYS) W. 25-
10/10	at UTEP (KMYS) W, 25- Louisiana Tech (ASN) L, 31-3
10/17	_ at Southern Miss (ASN) L, 10-3
10/31	at North Texas (ASN) L, 23-3
11/7 _	Old Dominion (ASN) L, 31-3
11/14	at North Texas (ASN)
11/21	Rice (ASN)
11/28 _	Middle Tennessee (FCS) L, 7-4
	2016 (6-7)
9/3	Alabama State (KMYS) W, 26-1
9/10	at Colorado State (CI) L, 14-2
9/10	Arizona State (ESPN2) L, 28-3 at Old Dominion (KMYS) L, 19-3
10/8	
10/0	
10/13 _	at Rice (beIN) W, 14-1 UTEP (KMYS) L, 49-52 (50)
10/22 _	North Toyas (KMVS) W/ 31 1
10/27 _	North Texas (KMYS) W, 31-1 Middle Tennessee (ESPN3) W, 45-2
11/12	at Louisiana Tech (KMYS)L, 35-6
11 / 12	at #22 Texas A&M (ESPNU)L, 10-2
11/26	
12/17 _	Charlotte (CI) W, 33-1 at New Mexico (ESPN) L, 20-2
	2017 (6-5)
9/9	_ at Baylor (FSN) W, 17-1
9/16_	at Baylor (FSN) W, 17-1 Southern (KCWX) W, 51-1
9/23	at Texas State (KMYS/KEYE/ESPN3) W. 44-1
10/7	Southern Miss (KMYS/STAD FB) L, 29-3
10/14	at North Texas (KCWX/ESPN3) L, 26-2
10/21	Rice (KMYS/STAD FB) W, 20-
10/28_	at UTEP (KMYS) W, 31-1
22 / /	at FIU (STAD) L, 7-1
11/4	UAB (KCWX)

	2018 (3-9)	
9/1		L, 7-49
9/8		L, 20-37
9/15	_ at Kansas State (FSN)	Ĺ, 17-41
9/22	Texas State (ESPN+)	W, 25-21
9/29	UTEP (ESPN+)	W, 30-21
10/6	at Rice (ESPN3)	W, 20-3
10/13 _	Louisiana Tech (ESPN+)	L, 3-31
10/20_	at Southern Miss (ESPN+)	L, 17-27
11/3	at UAB (beIN)	L, 3-52
11/10 _	FIU (ESPN+)	L, 7-45
11/17 _	at Marshall (STAD FB)	L, 0-23
	North Texas (ESPN+)	
	2019 (4-8)	
8/31	UIW (ESPN3)	W, 35-7
9/7	at Baylor (FSN)	L, 14-63
9/14	Army West Point (NFLN)	L, 13-31
9/21	at North Texas (STAD FB)	L, 3-45
10 / 5	LUTED /ECDLIL	14/ 0/ 1/

9/7	_ at Baylor (FSN)	L, 14-63
9/14	Army West Point (NFLN)	L, 13-31
9/21	_ at North Texas (STAD FB)	L, 3-45
10/5	at UTEP (ESPN+)	W, 26-16
10/12 _	UAB (ESPN+)	L, 14-33
10/19 _	Rice (ESPN3)	W, 31-27
11/2	at Texas A&M (SECN)	L, 14-45
11/9	at Old Dominion (ESPN3)	W, 24-23
11/16 _	Southern Miss (ESPN+)	L, 17-36
11/23 _	Florida Atlantic (ESPN+)	L, 26-40
11/30 _	at Louisiana Tech (ESPN+)	L, 27-41
	2020 (7-5)	
9/12	at Texas State (ESPN2)	W. 51-48 (2OT)

2020 (7-3	, ,
9/12 at Texas State (ESPN2)	W, 51-48 (2OT
9/19 Stephen F. Austin (ESPN2) _	W, 24-10
9/25 Middle Tennessee (CBSSN)	W, 37-35
10/3 at UAB (STAD)	L, 13-21
10/10 at #15 BYU (ESPN2)	L, 20-27
10/17 Army (CBSSN)	L, 16-28
10/24 Louisiana Tech (ESPNU)	W, 27-26
10/31 at Florida Atlantic (STAD)	L, 3-24
11/14 UTEP (ESPN+)	W, 52-21
11/21 at Southern Miss (ESPN+) _	W, 23-20
11/28 North Texas (STAD)	W, 49-17
12/26 vs. #16 Louisiana (ABC)	L, 24-31

Key: (ASN) American Sports Network; (CBSSN) CBS Sports Network; (CBSSN FB) CBS Sports Network on Facebook; (CI) Campus Insiders; (CSS) Comcast Sports Southeast; (ESPNR) ESPN Regional; (FCS) FOX College Sports; (FS1) FOX Sports 1; (FSN) FOX Sports Networks; (KCWX) KCWX-TV San Antonio; (KEYE) KEYE-TV CBS Austin; (KMYS) KMYS-CW 35 San Antonio; (LN) Longhorn Network; (MUT) My Utah TV; (NFLN) NFL Network; (Pac-12) Pac-12 Networks; (SECN) SEC Network; (STAD) Stadium; (STAD FB) Stadium on Facebook; (TWC) Time Warner Cable SportsChannel; (WOAI) WOAI-NBC 4 San Antonio

RECORDS BY UNIFORM COMBINATION

Blue Helmets (34-44)	Record
Blue Jerseys/Blue Pants	9-6
Blue Jerseys/Orange Pants	2-0
Blue Jerseys/White Pants	8-7
Orange Jerseys/Blue Pants	2-3
Orange Jerseys/Orange Pants	2-3
Orange Jerseys/White Pants	1-0
White Jerseys/Blue Pants	3-9
White Jerseys/Orange Pants	2-4
White Jerseys/White Pants	5-12
White Helmets (17-22)	Record
Blue Jerseys/Blue Pants	2-1
Blue Jerseys/Orange Pants	1-0
Blue Jerseys/White Pants	4-5
Orange Jerseys/Orange Pants	1-1
Orange Jerseys/White Pants	1-3
White Jerseys/Blue Pants	2-2
White Jerseys/Orange Pants	0-4
White Jerseys/White Pants	6-5
Lead Jerseys/White Pants	0-1
Black Helmets (1-0)	
Black Jerseys/Black Pants	1-0

OVERTIME GAMES (3-2)

10/8/11	_ South Alabama	L, 27-30 (2OT)
10/29/11	_ Georgia State	W, 17-14 (OT)
11/14/15	_ at Charlotte	W, 30-27 (OT)
10/22/16	_ UTEP	L, 49-52 (5OT)
9/12/20	_ at Texas State	W, 51-48 (2OT)

SEASON OPENERS (8-2)

9/3/11	Northeastern State	W, 31-3
8/30/12	at South Alabama	W, 33-31
8/31/13		
8/29/14	at Houston	W, 27-7
9/3/15	at #22 Arizona	L, 32-42
9/3/16	Alabama State	W, 26-13
9/9/17	at Baylor	W, 17-10
9/1/18	at Arizona State	L, 9-47
8/31/19	UIW	W, 35-7
9/12/20	at Texas State	W, 51-48 (2OT)

HOME OPENERS (6-4)

9/3/11	Northeastern State	W. 31-3
	Texas A&M-Commerce	
	#13 Oklahoma State	
9/4/14	_ Arizona	L, 23-26
9/12/15	_ Kansas State	L, 3-30
9/3/16	Alabama State	W, 26-13
9/16/17	Southern	W, 51-17
9/8/18	_ Baylor	L, 20-37
8/31/19	_ UIW	W, 35-7
9/19/20	_ Stephen F. Austin	W, 24-10

ROAD OPENERS (5-5)

9/17/11	at Southern Utah	L, 22-45
8/30/12	at South Alabama	W, 33-31
8/31/13	at New Mexico	W, 21-13
8/29/14	at Houston	W, 27-7
9/3/15	at #22 Arizona	L, 32-42
9/10/16	at Colorado State	L, 14-23
9/9/17	at Baylor	W, 17-10
9/1/18	at Arizona State	L, 9-47
9/7/19	at Baylor	L, 14-63
9/12/20	at Texas State	W, 51-48 (2OT)

CONFERENCE OPENERS (5-4)

9/29/12	at New Mexico State	W, 35-14
9/21/13	at UTEP	W, 32-13
9/27/14	at Florida Atlantic	L, 37-41
10/3/15	at UTEP	W, 25-6
9/24/16	at Old Dominion	L, 19-33
10/7/17	Southern Miss	L, 29-31
9/29/18	UTEP	W, 30-21
9/21/19	at North Texas	L, 3-45
9/25/20	Middle Tennessee	W, 37-35

HOMECOMING GAMES (6-4)

9/2	4/11	Bacone	W, 54-7
10/	20/12	San Jose State	L, 24-52
10/	26/13	UAB	W, 52-31
10/	11/14	FIU	W, 16-13
11/3	7/15	Old Dominion_	L, 31-36
10/	22/16	UTEP	L, 49-52 (5OT)
10/	21/17	Rice	W, 20-7
10/	13/18	Louisiana Tech	L, 3-31
10/	19/19	Rice	W, 31-27
11/	14/20	UTEP	W, 52-21

BOWL GAMES (0-2)

12/17/16	_ at New Mexico	L, 20-23
12/26/20	vs. #16 Louisiana	L, 24-31

W. 9-7

_L, 6-20

11/18____ Marshall (KMYS/STAD FB)_

11/25 ___ at Louisiana Tech (ESPNU)__

«ALAMODOME ATTENDANCE»



UTSA established an NCAA startup program record with 56,743 fans in the Alamodome for the Roadrunners' inaugural game against Northeastern State on Sept. 3, 2011.

AVERAGE HOME ATTENDANCE

Avg.	<u>Total</u>	<u>Year</u>
35,521*	213,126	2011
29,226	1 <i>75</i> ,355	2012
29,214	175,282	2013
27,576	165,458	2014
24,710	148,257	2018
23,038	138,226	2016
23,008	138,048	2015
22,821^	114,104	2017
24,710	148,257	2018
19,904	119,424	2019
6,496~	38,973	2020

^{*} NCAA startup program record

TOP 10 HOME CROWDS

56,743*	Northeastern State	9/3/11
42,071 _	Baylor	9/8/18
40,977 _	#13 Oklahoma State	9/7/13
39,032 _	Texas State	_11/24/12
33,517 _	Bacone	9/24/11
33,472 _	Arizona	9/4/14
32,886 _	South Alabama	10/8/11
32,487 _	Houston	9/28/13
32,369 _	Minot State	_11/19/11
31,956 _	UTEP	_10/25/14

^{*} NCAA startup program record



[^] five home games (game vs. Houston canceled due to Hurricane Harvey)

^{~ 17%} capacity due to COVID-19 restrictions

«PROGRAM FIRSTS»

FROM INAUGURAL GAME VS. NORTHEASTERN STATE (SEPT. 3, 2011 • ALAMODOME • SAN ANTONIO, TEXAS)

UTSA team captains — Senior S Mark Waters, sophomores LB Steven Kurfehs and QB Eric Soza, freshman WR Kam Jones

Kickoff - Northeastern State's Dylan Beers for 62 yards

Kickoff return — UTSA's Kam Jones for 37 yards to UTSA's 45-yard line

Play from scrimmage — UTSA's Brandon Armstrong rush for 4-yard loss

First down & play of 10-or-more yards — UTSA's Eric Soza rush for 19 yards (opening possession)

Pass completion, pass play for 10-or-more yards & passing first down — Eric

Soza to CheRod Simpson for 13 yards on team's opening possession

Touchdown — Eric Soza rush for 14 yards at 11:35 mark of first quarter

Point after touchdown (PAT) — UTSA's Sean lanno

First drive — 7 plays, 55 yards, 3:25 time of possession, which resulted in a touchdown

Sack — UTSA's Ferrington Macon for 6-yard loss on Northeastern State's second possession

Three-and-out — UTSA's first defensive possession

Penalty — Defensive offsides by Northeastern State on UTSA's second possession **Passing TD** — Eric Soza to Jake Wanamaker for six yards at 6:34 mark of first quarter

Penalty against UTSA — Josh Ward kick out-of-bounds following Roadrunners' second touchdown

Timeout called by UTSA — 3:59 mark in first quarter

Punt by UTSA — Josh Ward for 37 yards on UTSA's fourth possession (returned for seven yards by Nate Robinson)

Field-goal attempt — Sean lanno for 21 yards, which was good with no time remaining in first half on UTSA's sixth possession

Points allowed by UTSA — Dylan Beers 22-yard field goal at 10:41 mark of third auarter

Punt return — Brandon Armstrong for 12 yards after a 32-yard punt by Cody Lenz at 6:38 mark of third quarter

Play of more than 50 yards — Eric Soza pass to David Morgan II for 63 yards at 5:56 mark of third quarter

Turnover — Mauricio Sanchez forced fumble on first play of fourth quarter, recovered by Crosby Adams

Fumble recovery — Mauricio Sanchez forced fumble on first play of fourth quarter, recovered by Crosby Adams

Win $\stackrel{\checkmark}{-}$ 31-3 vs. Northeastern State (9/3/11) at Alamodome



Eric Soza scored the first touchdown in program history in the first quarter of UTSA's 31-3 victory against Northeastern State on Sept. 3, 2011.

FROM INAUGURAL SEASON (2011)

First loss and home loss — 24-21 vs. McMurry (9/10/11) at Alamodome

Televised game - vs. McMurry (9/10/11) on Longhorn Network

TD allowed by UTSA — Jake Mullin 1-yard run at 13:14 mark of second quarter vs. McMurry (9/10/11)

Blocked FG — Franky Anaya with 2:02 left in second quarter vs. McMurry (9/10/11)

Interception — Darrien Starling with 3:36 left in third quarter vs. McMurry (9/10/11)

Road game, night game and road loss - 45-22 at Southern Utah (9/17/11) in Cedar City, Utah

Defensive TD — Steven Kurfehs 45-yard interception return with 10:26 left in second quarter vs. Bacone (9/24/11)

Blocked punt — Joseph Lizcano with 4:25 left in second quarter vs. Bacone (9/24/11)

Homecoming game and homecoming win -54-7 vs. Bacone (9/24/11)

Safety allowed — Team safety at 2:14 mark of first quarter vs. Sam Houston State (10/1/11)

Blocked PAT — Marlon Smith with 1:53 left in the second quarter vs. Sam Houston State (10/1/11)

Overtime game and overtime loss — 30-27 vs. South Alabama (10/8/11) at Alamodome

Fake punt — John Roper 2-yard rush for first down in first quarter vs. South Alabama (10/8/11) at Alamodome

Overtime win — 17-14 vs. Georgia State (10/29/11) at Alamodome

OTHER FIRSTS

Road and FBS win — 33-31 at South Alabama (8/30/12) in Mobile, Ala.

Road game and road win in domed stadium — 38-14 vs. Georgia State (9/15/12) at Georgia Dome in Atlanta, Ga.

Conference and conference road win — 35-14 at New Mexico State (9/29/12) in Las Cruces, N.M.

Game against ranked opponent — 51-27 loss at No. 22 Louisiana Tech (11/3/12) in Ruston, La.

Win against bowl-qualifying team - 10-7 vs. Tulane (11/9/13) at Alamodome

Safety — Team safety at 4:43 mark of second quarter vs. Arizona (9/4/14) at Alamodome

Fake field goal — Yannis Routsas 30-yard pass to Jarrod McLin vs. UTEP (10/22/16) at Alamodome

Bowl game — Gildan New Mexico Bowl (12/17/16) in Albuquerque, N.M.

Win against team from Power 5 conference — 17-10 at Baylor (9/9/17) in Waco, Texas

Received votes in national poll — 2 votes in AP Top 25 on 9/20/20

«ROADRUNNERS IN THE NFL»



Marcus Davenport became UTSA's first-ever NFL first-round pick when he was selected 14th overall by the New Orleans Saints on April 26, 2018 at the NFL Draft at AT&T Stadium.





David Morgan II became UTSA's first-ever NFL Draft pick in 2016 when the Minnesota Vikings selected the tight end with the 13th pick in the sixth round (No. 188 overall).

Eric Banks — Rams (undrafted free agent)

Marcus Davenport — Saints (1st round / 14th overall)

Devron Davis — Ravens (rookie mini-camp invite)

Josh Dunlop — Chargers (undrafted free agent)

Michael Egwuagu — Bears (rookie mini-camp invite)

Andrew King — Bills (rookie mini-camp invite)

Ashaad Mabry — Saints (undrafted free agent), Panthers

Jeremiah Moeller — Bears (rookie mini-camp invite)

Jordan Moore - Falcons (undrafted free agent), Broncos

David Morgan II — Vikings (6th round / 188th overall)

Jason Neill — Cowboys (undrafted free agent), Browns

Bennett Okotcha — Titans (undrafted free agent)

Austin Pratt — Buccaneers (rookie mini-camp invite)

Brian Price — Packers (undrafted free agent), Cowboys, Raiders, Browns, Colts, Jaguars, Lions

Yannis Routsas — Redskins (rookie mini-camp invite)

Kevin Strong Jr. — Lions (undrafted free agent)

Dalton Sturm — Cowboys (undrafted free agent)

Josiah Tauaefa — Giants (undrafted free agent)

Josh Walker — Steelers (rookie mini-camp invite)

Triston Wade — Seahawks (undrafted free agent)

Jarveon Williams — Bengals (undrafted free agent)

*Teddy Williams — Cowboys (undrafted free agent), Colts, Cardinals, Bears, Jaguars, Panthers, Giants

^{*} did not play football at UTSA (track & field)

«NATIONAL HONOR ROLL»




Lucas Dean, P
2020 Sporting News Second-Team All-American
2020 Phil Steele Fourth-Team All-American



Hunter Duplessis, PK
2020 Phil Steele Honorable Mention All-American
2020 Lou Groza Award Semifinalist



Frank Harris, QB Davey O'Brien QB Class of 2020



Sincere McCormick, RB
2019 FWAA Freshman All-American
2020 FWAA Second-Team All-American
2020 Phil Steele Second-Team All-American
2020 Earl Campbell Tyler Rose Award Finalist
2020 Doak Walker Award Semifinalist



David Morgan II, TE 2015 USA Today Second-Team All-American 2015 SI.com Honorable Mention All-American



Yannis Routsas, P 2017 Ray Guy Award Semifinalist



Jared Sackett, PK 2017, '18 Lou Groza Award Semifinalist 2017 USA Today Freshman All-American



Josiah Tauaefa, LB 2016 FWAA Freshman All-American 2018 Butkus Award Semifinalist



Triston Wade, S 2014 Jim Thorpe Award Semifinalist

«CONFERENCE HONOR ROLL»

CONFERENCE SUPERLATIVES



Marcus Davenport, DL 2017 Conference USA Defensive Player of the Year



Lucas Dean, P 2020 Conference USA Special Teams Player of the Year



Sincere McCormick, RB 2019 Conference USA Freshman of the Year 2020 Conference USA Offensive Player of the Year



Josiah Tauaefa, LB 2016 Conference USA Freshman of the Year

FIRST TEAM ALL-CONFERENCE



Marcus Davenport, DI 2017, Conference USA



Lucas Dean, P 2020, Conference USA



Hunter Duplessis, PK 2020, Conference USA



Sincere McCormick, RB 2020, Conference USA



Josiah Tauaefa, LB 2016, Conference USA



Triston Wade, DB 2012, Western Athletic Conferen



Rashad Wisdom, DB 2020, Conference USA

SECOND TEAM ALL-CONFERENCE

WAC
Franky Anaya, DL (2012)
Scott Inskeep, OL (2012)
Steven Kurfehs, LB (2012)
Brandon Reeves, LB (2012)

C-USA
Matt Bayliss, LS (2017)
Spencer Burford, OL (2020
Marcus Davenport, DL (2016)
Michael Egwuagu, DB (2016)
Makai Hart, OL (2020)
Sean Ianno, PK (2014)
Scott Inskeep, OL (2013)
Ahofitu Maka, OL (2020)

Jesse Medrano, LS (2014) Grant Merka, LS (2018) David Morgan II, TE (2015) Jason Neill, DL (2015) Bennett Okotha, DB (2015) Robert Singletary, DL (2014) Kevin Strong Jr., DL (2017) Triston Wade, DB (2013, '14)

HONORABLE MENTION ALL-CONFERENCE

WAC
Cody Harris, OL (2012)
Kenny Harrison, ST (2012)
Cole Hubble, TE (2012)
Kam Jones, WR (2012)
Evans Okotcha, RB (2012)

Eric Banks, DL (2019) La'Kel Bass, LB (2017) Matt Bayliss, LS (2016) Codie Brooks, DL (2013) Spencer Burford, OL (2019) Caleb Cantrell, LS (2020) Jarrod Carter-McLin, DL (2019) Joshua Cephus, WR (2020) Lorenzo Dantzler, DL (2020) Marcus Davenport, DE (2015) Brennon Dingle, KR (2020) Jevonte Domond, OL (2016) Drew Douglas, LB (2015) Josh Dunlop, OL (2019) Michael Egwuagu, DB (2015) Zakhari Franklin, WR (2020)

Nate Gaines, DB (2017) Trevor Harmanson, LB (2020) Cody Harris, OL (2013) Frank Harris, QB (2020) Jaylon Haynes, DL (2019, '20) Cole Hubble, TE (2013) Scott Inskeep, OL (2014) Jens Jeters, LB (2014) Nic Johnston, DB (2013) Kam Jones, WR (2013, '14) Steven Kurfehs, LB (2013) C.J. Levine, DB (2018) Ashaad Mabry, DL (2013, '14) Brandon Matterson, DL (2020) Corey Mayfield Jr., DB (2020) Sincere McCormick, RB (2019) Jordan Moore, DB (2016)

David Morgan II, TE (2014) Bennett Okotcha, DB (2013) Cody Rogers, DL (2014) Yannis Routsas, P (2018) Jared Sackett, PK (2017, '18) Robert Singletary, DL (2013) Eric Soza, QB (2013) Kristian Stern, P (2013, '14) Josh Stewart, WR (2016) Carlos Strickland II, TE (2019) Kevin Strong Jr., DL (2018) Josiah Tauaefa, LB (2018) Kerry Thomas Jr., WR (2015) Leroy Watson, TE (2020) Charles Wiley, LB (2020) Jarveon Williams, RB (2015)

CONFERENCE USA ALL-FRESHMAN TEAM

Demetris Allen, OL (2020) Codie Brooks, DL (2013) Spencer Burford, OL (2018) Christian Clayton, DL (2020) Jaylon Haynes, DT (2017) Jamal Ligon, LB (2020) Sincere McCormick, RB (2019) Ken Robinson, DB (2020) Josiah Tauaefa, LB (2016) Rashad Wisdom, DB (2019) Jared Sackett, PK (2017)

«ACADEMIC HONOR ROLL»



Hunter Duplessis 2020 William V. Campbell Trophy Semifinalist 2020 Conference USA All-Academic Team



King Newton
National Football Foundation Hampshire Society



Brady Jones
National Football Foundation Hampshire Honor Society
2017 William V. Campbell Trophy Semifinalist
2017 Conference USA All-Academic Team



Daniel Portillo
National Football Foundation Hampshire Honor Society



Nate Leonard
2014 National Football Foundation Scholar-Athlete
2014 First-Team Academic All-American
2013 Second-Team Academic All-American
2012, '13, '14 First-Team Academic All-District VII
2013-14 Conference USA Football Scholar-Athlete of the Year
2013, '14 Conference USA All-Academic Team



Yannis Routsas
National Football Foundation Hampshire Honor Society
2018 William V. Campbell Trophy Semifinalist
2018 Conference USA All-Academic Team



Ahofitu Maka 2020 First-Team CoSIDA Academic All-District VII



Eric Soza
2013 National Football Foundation Scholar-Athlete
2013 First-Team Academic All-District VII
2013 Conference USA All-Academic Team



Andrew Martel
National Football Foundation Hampshire Honor Society 2019
William V. Campbell Trophy Semifinalist



Brett Winnegan National Football Foundation Hampshire Society

ACADEMIC ALL-CONFERENCE

WAC All-Academic

Aaron Grubb (2012) Jason Neill (2012) Seth Grubb (2012) Payton Rion (2012) Brandon Guerrero (2012) Will Ritter (2012) Zach Hester (2012) Austin Rushing (2012) Patrick Hoog (2012) Nate Shaw (2012) Eric Soza (2012) Nic Johnston (2012) Nate Leonard (2012) Josh Ward (2012) Terrance Wilburn (2012) Sean Luchnick (2012)

C-USA All-Academic

Hunter Duplessis (2020) Nate Leonard (2013-14) Eric Soza (2013) Brady Jones (2017) Yannis Routsas (2018)

«ALL-TIME LETTERWINNERS»

Andrew Acosta (41)	2020
Crosby Adams (4)	2011-14
Kevin Adams (2)	2013
Adefemi Adekeye (29) Josh Adkins (13)	2011 2020
Demetris Allen (73)	
Ernesto Almaraz (64)	
Franky Anaya (64)	
Darius Anderson (54) David Anzaldua (73)	2016-18
Brandon Armstrong (5) Carl Austin III (10, 25)	2015-17, '19
N'Keal Bailey (24)	
Baylen Baker (99) Trevor Baker (26)	2016-19
James Bakke (77)	
Eric Banks (90)	2016-19
La'Kel Bass (42, 31)	
Walker Baty (97) Matt Bayliss (49)	2020 2015-17
Stefan Beard (65)	
Trumane Bell II (49)	
Ronnie Benavidez (46)	2018
Myles Benning (37)	2019-20 2012-13
Cody Berry (3) Sean Berry (36)	
Kenny Bias (81)	
Blake Bogenschutz (4)	2015
Joshua Booker-Brown (41)	
Deven Boston (24) Brenden Brady (22, 5)	2019 2018-20
Codie Brooks (94)	
Tevin Broussard (23)	2013-14
Andre Brown (20)	
Brady Brown (75) Spencer Burford (74)	2011 2018-20
Richard Burge (61)	
JaColbie Butler (22, 26)	2015-16
Miguellino Byrd (33)	
Greg Campbell Jr. (10)	
Caleb Cantrell (53) Oscar Cardenas (84)	2019-20 2020
JayVeon Cardwell (16)	2020
Tucker Carter (6)	
Jarrod Carter-McLin (91)	2016-19
Gabriel Casillas (72) William Cavanaugh (63)	
Dannon Cavil (82)	2017
Joshua Cephus (80, 12)	
Justin Chavez (30)	
De'Corian Clark (83, 88) Tyrell Clay (31, 22)	2019-20
Christian Clayton (95)	2020
Gregory Clayton Jr. (83)	2020
Matthew Cluck (43)	2019
Kaedric Cobbs (17)	2020 2013
Cody Cole (71) Cade Collenback (52)	2013
Triston Crossland (23)	2015
Marcos Curry (9)	2014-17
Je'Vaun Dabon (28) Chase Dahlquist (33)	2020
B.J. Daniels (33)	2013-16
Lorenzo Dantzler (98)	2018-20
Reed Darragh (74)	2014-17
Marcus Davenport (93)	
Devron Davis (1)	2016-17
Isaiah Davis (32) Kevin Davis (61)	2018-20
Kevin Davis (61) Blake Dean (40)	
Lucas Dean (35)	2019-20
Derrick Dick (16)	2015

Brennon Dingle (6)	2020
Jevonte Domond (78)	2016
Drew Douglas (32)	2013-15 2017-19
Josh Dunlop (64) Hunter Duplessis (48)	2017-19
Stanley Dye Jr. (2, 30)	2015, 17
Michael Egwuagu (8)	2013-16
Victor Falcon (57)	2016
Ronnie Feist (22)	2016
Zakhari Franklin (18)	2019-20 2011-13
Brandon Freeman (84) Robert Fuentes (97)	2011-13
Nate Gaines (11)	2014-17
Jalyn Galmore (70)	2018, '20
Kevin Garcia (53)	2015
Layton Garnett (55)	2019
D.J Gillins (15) David Glasco II (11)	2018 2011-14
Darryl Godfrey (23)	2015-18
Cassius Grady (28)	2018-19
Jacob Graner (79)	2018
Jordan Gray (70) Peter Gray (57)	2013-15
Peter Gray (57)	2020
Dywan Griffin (5, 14)	2019-20
Aaron Grubb (88) Seth Grubb (86)	2012-15 2011-14
Cordale Grundy (14)	2018
Brandon Guerrero (54)	2012-13
DeMarco Guidry (41)	2018, '20
Matt Guidry (89)	2016-18
Gage Hadlock (48) Jeremy Hall (2)	2015 2011
Peyton Hall (18)	2016-18
Trevor Harmanson (46, 15)	2019-20
Cody Harris (68)	2011-14
Frank Harris (7, 0)	2020
Jarron Harris (90)	2012-13
SaVion Harris (6, 24) Kenny Harrison (18)	2019-20 2011-14
Makai Hart (77)	2011-14
Jaylon Haynes (95, 1)	2017-20
Lekenwic Haynes (37)	2011-12
Terrell Haynes (58)	2019-20
Aneas Henricks (6)	2015
DeQuarius Henry (45) Zach Hester (66)	2018-20 2012-13, '15
Anthony Hickey (32)	2016-17
Clarence Hicks (59, 9)	2019-20
Cole Hicks (80)	2011-12
Steve Holman (51)	2016
Earon Holmes (12)	2011-14 2012
Patrick Hoog (78) Allen Horace II (16)	2012
Cole Hubble (83)	2011-14
Sean lanno (92)	2011 /12 14
Scott Inskeep (79)	2011, 13-14
	2011, '13-14 2011-14
Avery Jackson (35)	2011-14 2017-18
Lawrence Jackson (40)	2011-14 2017-18 2018
Lawrence Jackson (40) Jens Jeters (42)	2011-14 2017-18 2018 2013-14
Lawrence Jackson (40) Jens Jeters (42) Brenndan Johnson (21)	2011-14 2017-18 2018 2013-14 2017-18
Lawrence Jackson (40) Jens Jeters (42)	2011-14 2017-18 2018 2013-14
Lawrence Jackson (40) Jens Jeters (42) Brenndan Johnson (21) Chris Johnson (21) Clayton Johnson (29) Drew Johnson (45, 57)	2011-14 2017-18 2018 2013-14 2017-18 2011 2017-19
Lawrence Jackson (40)	2011-14 2017-18 2018 2013-14 2017-18 2011 2017-19 2013 2016
Lawrence Jackson (40)	2011-14 2017-18 2018 2013-14 2017-18 2011 2017-19 2013 2016 2020
Lawrence Jackson (40) Jens Jeters (42) Brenndan Johnson (21) Chris Johnson (21) Clayton Johnson (29) Drew Johnson (45, 57) Jared Johnson (15) Kadari Johnson Jr. (16)	2011-14 2017-18 2013-14 2017-18 2011 2017-19 2013 2016 2020 2018-19
Lawrence Jackson (40)	2011-14 2017-18 2018 2013-14 2017-18 2011 2017-19 2013 2016 2020
Lawrence Jackson (40) Jens Jeters (42)	2011-14 2017-18 2018-18 2018-14 2017-18 2011 2017-19 2013 2016-10 2020 2018-19 2011-13 2015-17 2011-14
Lawrence Jackson (40) Jens Jeters (42) Brenndan Johnson (21) Chris Johnson (21) Clayton Johnson (29) Drew Johnson (45, 57) Jared Johnson (15) Kadari Johnson (31) Kirk Johnson Jr. (16) Nic Johnston (22) Brady Jones (85, 86) Kam Jones (1) Sheldon Jones (2)	2011-14 2017-18 2018 2013-14 2017-18 2011 2017-19 2013 2016 2020 2018-19 2011-13 2015-17 2011-14
Lawrence Jackson (40) Jens Jeters (42)	2011-14 2017-18 2018-18 2018-14 2017-18 2011 2017-19 2013 2016-10 2020 2018-19 2011-13 2015-17 2011-14

Andrew King (38)	201
Brian King (10)	2012-14
T.J. King (98)	2016-18
Vontrell King-Williams (97)	2015-16
Steven Kurfehs (44)	2011 - 13
Cade Laufer (46)	2015
Nate Leonard (55)	2011-14
Miles Lerch (89)	2014
CJ. Levine (14)	2015-18
Jamal Ligon (88)	2020
Joseph Lizcano (31)	2011-13
Jaylon Lott (39)	2020
Sean Luchnick (89, 34)	2011-12
Ashaad Mabry (97) Marcellus Mack (9)	2011-14
	2011-14 2011-14
Ferrington Macon (58) Tyler Mahnke (38)	2018-20
Ahofitu Maka (67, 55)	2019-20
Andrew Martel (12)	2016-19
Les Maruo (44)	2017-18
Brandon Matterson (50, 99)	2018-20
Corey Mayfield Jr. (26)	2018-20
Carter McCarthy (85)	2018
Sincere McCormick (23, 3)	2019-20
LaDarian McFarland (42)	2019
Teddrick McGhee (27)	2016, '18-19
Andrew McGowan (82)	2020
Kyle McKinney (67)	2015
Chance McLeod (83)	2017
Marquez McNair (4)	2016-18
Jesse Medrano (59, 95)	2011-14
Grant Merka (52)	2018-19
Ashton Merrett (54)	2020
Dalton Miller (56)	2012 '14-14
Jeremiah Moeller (85)	2011-13
Josiah Monroe (15)	2011-14
Jordan Moore (29)	2016
Blaze Moorhead (19)	2017-19
David Morgan II (82)	2011, ′13-15
Avery Morris (25)	2020
Javontavius Mosley (28)	2017
Dexter Myers (10)	2020
Romario Napoles (47)	2015-16
Lowell Narcisse (10)	2019-20
Jason Neill (96)	2011 - 12, ′ 14-15
Kevin Nelson (76, 94)	2019-20
King Newton (92)	2016-19
Orryn Nicholson (31)	2018
T.J. Nielsen (80) Kelechi Nwachuku (1, 11)	201 ²
Josh Oatis (78)	2018-20
	2018, '20
Tykee Ogle-Kellogg (11) Matthew Ojeda (62)	2010, 20
Bennett Okotcha (21)	2013-15
Evans Okotcha (36)	2011-13
Everett Ornstein (92)	2020
Bosah Osakwe (75)	2018, '20
Zach Pare (77)	2017
Antonio Parks (4)	2019-20
Dominic Pastucci (66)	2017-20
Juan Perez-Isidoro (60)	2014-10
Donovan Perkins (43)	2018
Jim Philistin (98)	2017-18
Drew Phillips (74)	201
Daniel Portillo (13)	2015-17
Austin Pratt (68)	2015-17
Jarrett Preston (47, 27)	2019-20
Brian Price (91)	2013-15
Brandon Reeves (53)	2013-15 2011-12
Jaylen Rhodes (28, 5)	2015 10
	2015-18
Payton Rion (51) Will Ritter (40)	2013-16 2011, '13-14

Austin Robinson (3)	201
Ken Robinson (21)	202
Justin Rodriguez (30)	2020
Cody Rogers (43)	2011 - 1-
Brandon Rolfe (60)	2020
John Roper (91)	201
Devin Rothrock (47) Yannis Routsas (39)	2015-1
Austin Rushing (89)	2013-17
Jared Sackett (42)	2017-1
Jahmal Sam (13)	201/-11
Mike Sanchez (56)	201
Mauricio Sanchez (20, 25)	2011-12, '14-1
Isaiah Santos (18)	201.
Treyvion Shannon (65)	2018-1
Gavin Sharp (87)	2018-20
Nate Shaw (27)	2011-1
Ryan Shockency (22)	202
Asyrus Simon (17)	202
CheRod Simpson (41)	2011 - 1
Robert Singletary (50)	2013-1-
Marlon Smith (45)	201
Eric Soza (8)	2011 - 1: 2020
Xavier Spencer (23) Darrien Starling (24)	2011-1
Larry Stephens (84)	2015-1
Kristian Stern (95, 38)	2012-1
Trevor Stevens (87)	2013-1
Halen Steward (34)	2015, '17-1
Josh Stewart (80)	2016-1
Cade Stoever (81)	202
Carlos Strickland II (85)	201
Kevin Strong Jr. (54)	2015-1
Dalton Sturm (2, 14)	2015-1
Josiah Tauaefa (55)	2016-1
Aron Taylor (17)	2014-1.
Dadrian Taylor (32, 7)	2018-20
Donyai Taylor (30)	2020
JaBryce Taylor (83)	2015-1
Blake Terry (52) Kerry Thomas Jr. (14, 7)	2011 - 1: 2014 - 1:
Jonathan Tuiolosega (75)	2014-1
Franklin Uesi (96)	2016-1
Vance Vallair (17)	2018-1
Triston Wade (14, 7)	2011-1
John Walker III (23)	201
Josh Walker (76)	2012-1
Jake Wanamaker (10)	201
Josh Ward (47)	2011-1:
Mark Waters (25)	201
Leroy Watson (89, 4)	2019-20
Jordan Weeks (15)	202
Duke Wheeler (37, 4)	2014-1
Mike Wilburn (83)	201
Terrance Wilburn (28)	201: 202
Charles Wiley (96) Cory Williams (93)	201
Jarveon Williams (20, 2)	2013-1
Julon Williams (19)	202
Monte Williams (69)	202
Shaq Williams (81)	2016-1
Tevin Williams (6)	201
Brett Winnegan (20)	2015-17, '1
Rashad Wisdom (39, 0)	2019-20
Solomon Wise (94, 8)	2016, '19-20
Clayton Woods (50)	201.
Tariq Woolen (3, 20)	2018-20
Charles Wort (21)	201
Jordan Wright (53)	2017-1
jersey numbers in parentheses	

2014

«ALL-TIME ASSISTANT COACHES»

Tony Ball (2019) Al Borges (2018) Kevin Brown (2011-15) Ricky Brumfield (2016-17) Travis Bush (2010-11) Charlie Camp (2018) Bo Davis (2017) Perry Eliano (2011-15) Darrell Funk (2018-19) Pete Golding (2016-17) Nick Graham (2020) Julian Griffin (2020) Polo Gutierrez (2009-15) Eric Henderson (2016) Gary Hyman (2018-19) Tony Jeffery (2010-13, '15) Rishaw Johnson (2019)

Nathaniel Jones (2011-12) Jeff Kastl (2016-19) Jess Loepp (2020) Barry Lunney Jr. (2020) Mike Markuson (2015) Jim Marshall (2010-14) Matt Mattox (2020) Marquis Mosely (2014) Mike Menefee (2009-10) Neal Neathery (2010-15) Tyrone Nix (2020) Tommy Perry (2020) Jeff Popovich (2013-15) Ryan Pugh (2016-17) Charlie Reeve (2012-15) Eric Roark (2009-15) Jason Rollins (2016-19)

David Ross (2009-10) Everette Sands (2016-18) Frank Scelfo (2016-17) Will Stein (2020) Will Thomas (2019) Patrick Toney (2016-17) Kurt Traylor (2020) David Turner (2018) Giovanni Vizza (2018-19) Deron Wilson (2018-19) Rod Wright (2019-20)

Analysts/Quality Control

Eddie Benavidez (2013-15) Zach Brown (2020) Justin Burke (2020) Sean Davis (2019-20)

Bennett Dettlinger (2016) Darren Drago (2019-20) Rishaw Johnson (2018) Drew Rhodes (2020) Chris Roberts (2020) Michael Spurlock (2017) Kevin Sutherland (2020) Will Thomas (2018) Giovanni Vizza (2016-17) Damon Williams (2020)

Graduate Assistants

Jeff Bowen (2011-13) Terrell Dallas (2018) Ty Gatson (2020) Rishaw Johnson (2016-17) Matthew Kraft (2012-13)

Jeremiah Moeller (2014-15) Benny Morrison (2012-14) Manny Ramirez (2019) Hunter Rittimann (2018-20) John Roper (2015) Anthony Scelfo (2016-17) Aaron Selby (2011) Nate Shaw (2015) Ryan Smith (2014) Will Thomas (2016-17) Giovanni Vizza (2014-15) Damon Williams (2018-19) Jarveon Williams (2020) Deron Wilson (2016-17)

«ALL-TIME NUMERICAL ROSTER»

o		8		15		22	
Frank Harris	2020	Samuel Barnes	2017	Isiah Cowan	2016	Jabari Aiken	2020
Rashad Wisdom		Liam Beard		DJ. Gillins		Brendan Bennett	2020
Kushuu YYISUOIII	2020	Michael Egwuagu		De'Marco Guidry		Brenden Brady	
1		Brady Lambert		Trevor Harmanson		JaColbie Butler	
		Eric Soza		Jared Johnson		Tyrell Clay	
Devron Davis	2016-17	Solomon Wise		Josiah Monroe		Ronnie Feist	
Manny Harris		Joiomon vvise	2020	Zach Velasquez			
Jaylon Haynes		9		Jordan Weeks		Nic Johnston Terence Shaw II	
Kam Jones				Joiddii vveeks	2020	Ryan Shockency	
Kelechi Nwachuku	2011-14	Dannon Cavil	2015	16		Richard Turner	
Keleciii i waciioko	2010-17	Marcos Curry		10		kichara lurner	2013
2		Clarence Hicks		JayVeon Cardwell	2020	23	
-		Marcellus Mack		Tyrell Clay		_	
Kevin Adams		Jordan Weeks		Rileigh Davis		D D:	
Zach Conque		Joiddii vveeks	2010-17	Derrick Dick		Patrick Bias	
Jeremy Hall		10		Dondre Dobbins			
Sheldon Jones				Allen Horace II		Triston Crossland	2014-15
		C 14 5 111	2015			Blake Dean	2013
Austin Jupe		Carl Austin III		Kirk Johnson Jr.		Jaylon Dukes	
Taylor Kelley		Greg Campbell Jr.		Clay Roberts		Darryl Godfrey	
Dalton Sturm		Rileigh Davis		John Simmons		Ja'Len James	
Jarveon Williams	2014-16	Dexter Myers	2019-20	Mitch Vickery	2015	Sincere McCormick	
_		Lowell Narcisse	2019-20			Xavier Spencer	
3		Jake Wanamaker	2011	17		John Walker III	2011
C- J. D	2012 12	11		Erik Brown	2011 12	2.4	
Cody Berry				1		24	
Stanley Dye Jr.		1: 0 1	0010	Kaedric Cobbs			0015.17
Sincere McCormick		Liam Beard		Asyrus Simon		N'Keal Bailey	
Austin Robinson		Nate Gaines	2014-17	Joseph Richardson		Deven Boston	
Alondre Thorn		David Glasco II		Bryce Rivers		SaVion Harris	
Tariq Woolen	2017-19	Matt Guidry		Aron Taylor		Ryan Shockency	
_		Brady Jones		Vance Vallair	2017-19	Darrien Starling	2011-14
4		Kelechi Nwachuku		40			
	0011 14	Tykee Ogle-Kellogg	2018-20	18		25	
Crosby Adams III		12		Zakhari Franklin	2010.20	C 14 " "	
Blake Bogenschutz						Carl Austin III	
Treston Coleman			2000	Kenny Harrison		Avery Morris	
Alin Edouard		Joshua Cephus		Cam Peters		Mauricio Sanchez	
Marquez McNair		Ron Cuffee Jr.		Isaiah Santos		Mark Waters	2011
Antonio Parks		Alin Edouard		Peyton Hall	2015-18		
Leroy Watson		Manny Harris	2016	10		26	
Duke Wheeler	2015	Earon Holmes		19			
_		Austin Jupe	2014			Trevor Baker	
5		Andrew Martel		Isaiah Clay		JaColbie Butler	2016
		Patrick Oyinatumba		Sean Hesler		Aaron Grubb	2012
Brandon Armstrong		Suddin Sapien		Miles Lerch	2012	Cole Hicks	2011
Brenden Brady		Josh Stewart	2015	Blaze Moorhead	2015-19	Corey Mayfield Jr.	
Dywan Griffin				Bennett Okotcha		Tay'lor Perry	2017
Jalen Rhodes		13		Zach Rangel			
Corbin White	2015-16			Darrick Watkins	2013	27	
		Josh Adkins	2020	Julon Williams	2020		
6		Brandon Garza	2016-19			Devin Allen	2015
		Andrew King	2014	20		Teddrick McGhee	
Tucker Carter	2012-14	Daniel Portillo				Jarrett Preston	
Brennon Dingle		Tre Rosser	2012	Andre Brown	2013-14	Nate Shaw	2011-14
Frank Harris		Jahmal Sam		Wesley Greene			
SaVion Harris		Brian Vaughn		Maurice Poullard		28	
Jaylon Henderson				Mauricio Sanchez			
Aneas Henricks		14		Larry Stephens		Je'Vaun Dabon	2020
Tevin Williams				David Uyong		Je vadil Daboli	2020
ionii ffilliuliis	2011	N'Keal Bailey		Brett Winnegan		Jacquil Evans Cassius Grady	2019 10
7		Dywan Griffin	2020	Tariq Woolen			
		Cordale Grundy	2018-19	larid Mooieu	2020	Javontavius Mosley	
				21		Jaren Randle	2020
Frank Harris		C.J. Levine		21	<u> </u>	Jalen Rhodes	
Kerry Thomas Jr.		Travis Menn		<u> </u>		Terrance Wilburn	2012-13
Ryan Polite		Suddin Sapien		Brenndan Johnson			
Dadrian Taylor		Dalton Sturm		Chris Johnson	2011		
Triston Wade	2013-14	Richard Turner		Bennett Okotcha			
		Triston Wade	2011 - 12	Ken Robinson			
				Reggie Ross			
				Charles Wort	2012		

«ALL-TIME NUMERICAL ROSTER»

29	36	44	52	
Adefemi Adekeye 2011	Samuel Barnes 2018	Treston Coleman2014	Cade Collenback 2020	
Fred Blow Jr2013	Sean Berry2019-20	Devin Crayton 2015	Zachary Didomenico2017-18	
Kyle Eaves	Isaiah Clay2016-17	Steven Kurfehs 2011-13	Grant Merka2018-19	
Ronald Gurley2020	Evans Okotcha2011-13	Les Maruo2016-18	Blake Terry	
Clayton Johnson 2017-19	Kyle Tyson 2015	Dominic Sheppard2019-20	Jacobi Watkins 2016	
Jordan Moore 2016	Jerod Vick2014	Richard Turner 2016	Kelby Wickline 2015	
Uche Njoku2012		Kyle Wakefield2020		
Ragan Robichaux 2014	37		<i>53</i>	
Matthew Watty 2019		45		
Jarveon Williams2013	Myles Benning2019-20		Caleb Cantrell2018-20	
Matthew Wylie2015-16	Nate Hawkins 2020	Ke'Chawn Compton 2020	Marcos Curry2013-14	
2010 10	Lekenwic Haynes 2011-12	Justyn Eddins2013-15	Kevin Garcia2015-16	
30	Austin Jupe 2015	DeQuarius Henry2016-20	Grant Merka 2017	
	Carrington Kearney2016-18	Drew Johnson2012	Brandon Reeves 2011-12	
Justin Chavez2013-16	Rayshun Spearman Jr 2016	Nigel Naulls 2014	Jordan Wright2017-18	
Jaylon Dukes 2019	Duke Wheeler 2014	Marlon Smith2011	•	
Stanley Dye Jr2017-18			54	
Chris Hight2012	38	46		
Justin Rodriguez 2020			Darius Anderson2011	
Chaez Spurlock 2019	Andrew King2015-16	Devin Allen 2016	Brandon Guerrero 2012-13	
Donyai Taylor	Tyler Mahnke2017-20	Ronnie Benavidez2016-18	Ashton Merrett2019-20	
Christian Wood-Dvorak2012	Kristian Stern2012-14	Parker Cundiff2012	Kevin Strong Jr2014-18	
	Mitch Vickery2016-17	Seth Damrow2016-17		
31		Cade Edwards 2020	55	
	39	Trevor Harmanson 2019		
La'Kel Bass 2017		Cade Laufer 2012-15	Nate Leonard 2011-14	
Tyrell Clay2015-16	Jerry Bynum2012-13		Ahofitu Maka 2020	
Kadari Johnson2019-20	Sean Evans2012	47	Layton Garnett 2019	
Joshua Jones 2018	Jaylon Lott 2020		Josiah Tauaefa2015-18	
Joseph Lizcano2011-14	Yannis Routsas2014-18	Steven Dadzie 2019		
Orryn Nicholson2017-18	Rashad Wisdom 2019	KJ Elder 2020	<i>56</i>	
Cade Stanley2019-20		Romario Napoles2015-16		
	40	Jarrett Preston2018-19	Zachary Gilson2018-20	
32		Devin Rothrock 2017	Dalton Miller2012-16	
	Blake Dean2014-16	Josh Ward 2011-14	Mike Sanchez2011	
Isaiah Davis 2020	Nolan Heitmeier 2019	Dedrick Wilson 2020	Jacob Vasquez 2017	
Drew Douglas2012-15	Lawrence Jackson2017-19			
Anthony Hickey2016-17	Will Ritter 2011-13	48	57	
Terence Shaw II2017-19				
Dadrian Taylor 2018-19	41	Hunter Duplessis2016-20	Victor Falcon2015-17	
		Jack Giblin 2016	Andy Flores2012	
33	Andrew Acosta2017-20	Gage Hadlock 2012-15	Peter Gray2018-20	
	Austin Blake-Smith 2016	Wiliam Turner 2020	Drew Johnson2013-14	
Miguellino Byrd 2011 - 12	Joshua Booker-Brown 2017	4.0	5.0	
Chase Dahlquist2013-16	De'Marco Guidry2018-20	49	58	
B.J. Daniels2017-20	Cedric Haley 2014	14 P	T	
2.4	Austin Jupe 2016	Matt Bayliss2013-17	Terrell Haynes2018-20	
34	CheRod Simpson 2011-13	Trumane Bell II2018-20	Ferrington Macon2011-14	
	4.2	Dominique Henderson2012	Alex Snow2015-16	
Sustin Irvin II 2020	42	Karimu Osman2012	Davontrae Walker 2017	
Keyshawn Johnson 2019	L /// LD	50	59	
Sean Luchnick2012	La'Kel Bass2015-16			
Colby McBerty2020	Jake Brandt2020		C D 001/	
Tank O'Neal2013-14	Dorien Hawkins 2018	Jaden Jones 2020	Gabe Duran	
Halen Steward 2015-19	Jens Jeters 2013-14 Sal Martinez 2012	Michael Maldonado 2017 Brandon Matterson 2018-19	Clarence Hicks 2019 Morris Joseph Jr. 2017	
Alfred Wande2017-18				
3.5	LaDarian McFarland 2019 Jared Sackett 2017-18	Robert Singletary2012-14	Jesse Medrano 2011-12	
35	Jared Sackett2017-18	Clayton Woods2015-16	T.J. Talashek2014-15	
V	4.2	E 1	60	
Xaviar Archangel2012	43	51	60	
Dontae Caine 2012	Matthew Clink	Steven Helman 2015 17	luan Perez laide 2010 17	
Edward Chavez 2015	Matthew Cluck 2019	Steven Holman 2015-16	Juan Perez-Isidoro2013-17	
Lucas Dean2019-20	Ben Kane2015-16	Magnus Kirby 2020	Manuel Ramirez 2018	
Nathan Guyton 2019	Donovan Perkins 2017-20	Nick Locken 2019	Brandon Rolfe2019-20	
Avery Jackson2016-18	Cody Rogers 2011-14	Jeremiah Meyers 2018		
Boo McKnight 2016		Payton Rion 2011-14		
Ragan Robichaux2013				
Jordan Smith 2020				
Justin Todd 2014				
		1		

«ALL-TIME NUMERICAL ROSTER»

61		72		81		90	
Matthew Alkonis	2017	Kevin Canizales	2014	Kenny Bias	2012-15	Eric Banks_	2016-19
Richard Burge		Anastacio Carino		Cole Hubble		Jarron Harris	
Kevin Davis		Gabriel Casillas		Cade Stoever		Kennedy Ubabuike	
Coleman Dennis		Cedric Claiborne		Shaq Williams		Refilledy Obdbolke	2014
Coleman Dennis	2013-16	Kris Salinas		Snaq Williams	2010-17	91	
62		Ricky Villarreal		82			
		•				Jarrod Carter-McLin	
amie Bernal		73		Dannon Cavil	2016-17	Shaquan Flagg	
Shane Block				Andrew McGowan		Brian Price	2013-15
Ryan Cavazos	2016	Demetris Allen	2019-20	David Morgan II	2011-15	John Roper	2011-12
Matthew Ojeda		David Anzaldua				·	
Breyun Owens		John Paul Davila		83		92	
63		74		De'Corian Clark	2019	Sean lanno	2011-14
				Gregory Clayton Jr.		King Newton	
ssac Branson	2019	Spencer Burford	2018-20	Cole Hubble	2012-14	Everett Ornstein	2020
ordan Brown		Reed Darragh		Chance McLeod	2017		
William Cavanaugh		Drew Phillips		JaBryce Taylor		93	
esse Rivas			2011	Mike Wilburn			
Michael Wilson		75				Brendon Brinkmann	2012
HONGE TYNSUN	2010			84		Marcus Davenport	
64		DI - D	0011				
04		Brady Brown				Cory Williams	2011
		Anthony Lee Jr.			2019-20		
rnesto Almaraz		Bosah Osakwe		Brandon Freeman		94	
Franky Anaya		Jonathan Tuiolosega	2015-16	Brady Jones			
ustin Barlow				Larry Stephens	2015-18	Codie Brooks	2012-14
osh Dunlop	2017-19	76				John Paul Davila	
uan Rodriguez				85		Kevin Nelson	
		Alec Gonzales	2016-17			Solomon Wise	
65		Kevin Nelson	2018-10	Michael Goff	2017		
		Josh Walker		Jordan Jones		95	
i f n l	2016-17	Josh Wdiker	2012-14				
Stefan Beard		7.7		Carter McCarthy			2015
Michael Roberson		77		Jeremiah Moeller		Joseph Brooks	
Treyvion Shannon	2018-19			Carlos Strickland II		Christian Clayton	
		James Bakke		Kerry Thomas Jr		Jaylon Haynes	
66		Christian Clayton		Shaq Williams	2015	Jesse Medrano	
		Jay Craft II	2013			Jacob Vasquez	2016
Zach Hester	2012-15	Alex Delgado	2012-13	8 <i>6</i>		Dan Winter	2012
osh Oatis	2016	Makai Hart	2020				
Dominic Pastucci	2017-20	Zach Pare	2016-17	Josh Davies-Balogun	2020	96	
				Seth Grubb	2012-14		
67		78			2015-17	Josh Croslen	2019
				TJ. King	2018	Jason Neill	2011-15
Ahofitu Maka	2019	Jevonte Domond	2016	Emmanuel Odetola		Jim Philistin	2018
Kyle McKinney	2013-17	Patrick Hoog				Franklin Uesi	2016-17
Aaron Taylor		Garrett Love		87		Charles Wiley	
•	2010	Josh Oatis				Silatios Triloy	2020
68		Kennedy Ubabuike		Gavin Sharp		97	
				Trevor Stevens			
	2010 10	79		Robert Ursua	2017	Walker Baty	2020
				1		Robert Fuentes	2017-19
							2015-16
Cody Harris	2011-14	Jacob Graner	2016-19	88		Vontrell King-Williams	
Cody Harris Abraham Olguin	2011-14 2020	Jacob Graner		88		Vontrell King-Williams Ashaad Mabry	2011-14
Cody Harris Abraham Olguin	2011-14 2020	Scott Inskeep	2011-14		2010	Vontrell King-Williams Ashaad Mabry	2011-14
Cody HarrisAbraham OlguinAustin Pratt	2011-14 2020		2011-14	Kareem Adeniyi		Ashaad Mabry	2011-14
Cody Harris Abraham Olguin	2011-14 2020	Scott Inskeep Daniel Santallana	2011-14	Kareem Adeniyi De'Corian Clark	2020	Vontrell King-Williams Ashaad Mabry	2011-14
Cody Harris Abraham Olguin Austin Pratt	2011-14 2020 2015-17	Scott Inskeep	2011-14	Kareem Adeniyi	2020 2016	Ashaad Mabry	2011-14
Cody Harris	2011-14 2020 2015-17	Scott Inskeep Daniel Santallana	2011-14	Kareem Adeniyi	2020 2016 2012	## Ashaad Mabry	2011-14
Cody Harris	2011-14 2020 2015-17 2018 2012-15	Scott Inskeep	2011-14 2020	Kareem Adeniyi	2020 2016 2012 2013-15	Ashaad Mabry	2011-14 2018-20 2013
Cody Harris	2011-14 2020 2015-17 2018 2012-15	Scott Inskeep	2011-14 2020 2019 2013	Kareem Adeniyi	2020 2016 2012 2013-15 2020	Ashaad Mabry	2011-14 2018-20 2013 2015-16
Abraham Olguin Austin Pratt 69 Imanuel Oluga Brent Swanson Aonte Williams	2011-14 2020 2015-17 2018 2012-15	Scott Inskeep	2011-14 2020 2019 2013 2020	Kareem Adeniyi	2020 2016 2012 2013-15 2020	Ashaad Mabry	2011-14 2018-20 2013 2015-16 2014
Cody Harris	2011-14 2020 2015-17 2018 2012-15	Scott Inskeep	2011-14 2020 2019 2013 2020 2012-13	Kareem Adeniyi	2020 2016 2012 2013-15 2020	Ashaad Mabry	2011-14 2018-20 2013 2015-16 2014
Abraham Olguin Austin Pratt 69 Emanuel Oluga Frent Swanson Aonte Williams	2011-14 2020 2015-17 2015-17 2018 2012-15 2020	Scott Inskeep	2011-14 2020 2019 2013 2020 2012-13 2011	Kareem Adeniyi	2020 2016 2012 2013-15 2020	Ashaad Mabry	2011-14 2018-20 2013 2015-16 2014
Austin Pratt Manuel Oluga Brent Swanson Monte Williams 70 Anastacio Carino	2011-14 2020 2015-17 2018 2012-15 2020	Scott Inskeep	2011-14 2020 2019 2013 2020 2012-13 2011 2014	Kareem Adeniyi	2020 2016 2012 2013-15 2020 2017	Ashaad Mabry	2011-14 2018-20 2013 2015-16 2014
Austin Pratt 69 Emanuel Oluga Brent Swanson Monte Williams 70 Anastacio Carino alyn Galmore	2011-14 2020 2015-17 2018 2012-15 2020 2017 2018-20	Scott Inskeep Daniel Santallana 80 Joshua Cephus Tyrell Clay Dan Dishman Cole Hicks TJ Neilsen Cameron Oliver Cal Spangler	2011-14 2020 2019 2013 2020 2012-13 2011 2014 2015	Kareem Adeniyi	2020 2016 2012 2013-15 2020 2017	Ashaad Mabry	2011-14 2018-20 2013 2015-16 2014 2017
Austin Pratt Manuel Oluga Brent Swanson Monte Williams 70 Anastacio Carino alyn Galmore	2011-14 2020 2015-17 2018 2012-15 2020 2017 2018-20	Scott Inskeep Daniel Santallana 80 Joshua Cephus Tyrell Clay Dan Dishman Cole Hicks TJ Neilsen Cameron Oliver Cal Spangler Josh Stewart	2011-14 2020 2019 2013 2020 2012-13 2011 2014 2015 2016-17	Kareem Adeniyi	2020 2016 2012 2013-15 2020 2017 2016-18 2013-15	Ashaad Mabry	2011-14 2018-20 2013 2015-16 2014 2017
Cody Harris	2011-14 2020 2015-17 2018 2012-15 2020 2017 2018-20	Scott Inskeep Daniel Santallana 80 Joshua Cephus Tyrell Clay Dan Dishman Cole Hicks TJ Neilsen Cameron Oliver Cal Spangler Josh Stewart	2011-14 2020 2019 2013 2020 2012-13 2011 2014 2015 2016-17	Kareem Adeniyi	2020 2016 2012 2013-15 2020 2017 2016-18 2013-15	Ashaad Mabry	2011-14 2018-20 2013 2015-16 2014 2017
Cody Harris	2011-14 2020 2015-17 2018 2012-15 2020 2017 2018-20	Scott Inskeep Daniel Santallana 80 Joshua Cephus Tyrell Clay Dan Dishman Cole Hicks TJ Neilsen Cameron Oliver Cal Spangler	2011-14 2020 2019 2013 2020 2012-13 2011 2014 2015 2016-17	Kareem Adeniyi	2020 2016 2012 2013-15 2020 2017 2016-18 2013-15 2011	Ashaad Mabry	2011-14 2018-20 2013 2015-16 2014 2017
Cody Harris	2011-14 2020 2015-17 2018 2012-15 2020 2017 2018-20	Scott Inskeep Daniel Santallana 80 Joshua Cephus Tyrell Clay Dan Dishman Cole Hicks TJ Neilsen Cameron Oliver Cal Spangler Josh Stewart	2011-14 2020 2019 2013 2020 2012-13 2011 2014 2015 2016-17	Kareem Adeniyi	202020162012 2013-1520202017 2016-18 2013-1520112012	Ashaad Mabry	2011-14 2018-20 2013 2015-16 2014 2015-19 2014 2020
Emanuel Oluga Brent Swanson Monte Williams 70 Anastacio Carino Jalyn Galmore Jordan Gray	2011-14 2020 2015-17 2018 2012-15 2020 2017 2018-20 2013-15	Scott Inskeep Daniel Santallana 80 Joshua Cephus Tyrell Clay Dan Dishman Cole Hicks TJ Neilsen Cameron Oliver Cal Spangler Josh Stewart	2011-14 2020 2019 2013 2020 2012-13 2011 2014 2015 2016-17	Kareem Adeniyi	202020162012 2013-1520202017 2016-18 2013-1520112012	Ashaad Mabry	2011-14 2018-20 2013 2015-16 2014 2015-19 2014 2020

SCHEDULE

2021 UTSA

VS LAMAR

SEPT 11

VS MIDDLE TENNESSEE

SEPT 18

AT MEMPHIS

SEPT 25

VS UNLV

0 C T 2

AT WKU

OCT 9

VS RICE

OCT 16

AT LA TECH

OCT 23

AT UTEP

NOV 6

VS SOUTHERN MISS

N O V 13

VS UAB

N O V 2 O

AT NORTH TEXAS

N D V 2 7

HOME GAMES | AWAY GAMES

RUNASONE &

