

# 2021 UTSA ROADRUNNERS FOOTBALL GAME NOTES

UTSA ATHLETICS COMMUNICATIONS · ONE UTSA CIRCLE · SAN ANTONIO, TEXAS 78249

Kyle Stephens • kyle.stephens@utsa.edu • (210) 887-3636 Brent Ingram • brent.ingram@utsa.edu • (210) 845-8651

## « WE ARE UTSA »

When referencing the University of Texas at San Antonio Athletics, PLEASE USE THE ACRONYM <u>UTSA</u> AND THE NICKNAME <u>ROADRUNNERS</u>. Please refrain from using UT-San Antonio, Texas-San Antonio, UT-SA, 'Runners or any other variation.



#### « SCHEDULE & RESULTS »

Overall 2-0 · Home 1-0 · Road 1-0 · C-USA 0-0 Date Opponent Time/Result 9.4 \_\_\_\_\_at Illinois (Big Ten Network) \_\_\_\_\_ W, 37-30 9.11 \_\_\_\_\_ Lamar (ESPN3) \_\_\_\_\_\_ 5 p.m. 9.18 \_\_\_\_\_Middle Tennessee\* (ESPN+) \_\_\_\_\_\_5 p.m. 9.25 \_\_\_\_at Memphis (ESPNU) \_\_\_\_\_ \_\_ 2:30 p..m. 10.2\_\_\_\_UNLV (ESPN Networks) \_\_\_\_ \_\_\_\_5 p.m. 10.9 \_\_\_\_at WKU\* (Stadium) \_\_\_\_\_ \_\_\_\_ 6 p.m. 10.16\_\_\_\_Rice\* (ESPN Networks)\_\_\_\_\_\_5 p.m. 10.23 \_\_\_\_at Louisiana Tech \* (Stadium) \_\_\_\_\_ 6 p.m. 11.6 \_\_\_\_at UTEP \* (ESPN Networks) \_\_\_ 11.13 \_\_\_\_Southern Miss \* (ESPN Networks) \_\_\_\_ 2:30 p.m. 11.20\_\_\_\_UAB\* (ESPN Networks) \_\_\_\_\_\_2:30 p.m. 11.27 \_\_\_\_at North Texas\* (ESPN Networks) \_\_\_\_\_ 1 p.m. all times Central  $\cdot$  \* Conference USA game  $\cdot$  (TV) denotes television network

## « CONFERENCE USA STANDINGS »

(AS OF SEPT. 11)

West Division	C-USA	Overall
UTSA	0-0	2-0
UTEP	0-0	2-1
Louisiana Tech		1-1
North Texas		1-1
Southern Miss		1-1
UAB		1-1
Rice	0-0	0-2

East Division	C-USA	Overall
Charlotte	0-0	2-0
Marshall		2-0
FIU		1-1
Florida Atlantic		1-1
Middle Tennessee		1-1
Old Dominion		1-1
WKU		1-1

## « C-USA SCHEDULE »

On page 4



## GAME #3 C-USA OPENER



# UTSA ROADRUNNERS (2-0, 0-0) vs.

## MIDDLE TENNESSEE BLUE RAIDERS (1-1, 0-0)

Saturday, Sept. 18 | 5 p.m. Alamodome | San Antonio, Texas

Television \_\_\_\_\_\_\_ ESPN+

Lincoln Rose (play-by-play), LaDarrin McLane (analyst)

Radio \_\_\_\_\_\_\_ Ticket 760 AM

Pregame show starts at 3 p.m.

Andy Everett (play-by-play), Jay Riley (analyst), Pat Evans (reporter)

Live Stats \_\_\_\_\_\_ goUTSA.com

Series History \_\_\_\_\_\_ UTSA leads, 2-1

Last Meeting \_\_\_\_\_\_ UTSA 37, MT 35 (9/25/20 | San Antonio)

## « OPENING DRIVE »

- + UTSA is off to its second straight and fourth overall 2-0 start.
- + The Roadrunners received one vote in this week's USA TODAY Sports AFCA Coaches Poll.
- + UTSA and Middle Tennessee will meet for the fourth time overall and second consecutive season in San Antonio.
- + The Roadrunners have won the last two meetings, including a 37-35 decision in last year's C-USA opener.
- + UTSA's 54-0 win over Lamar last Saturday marked the program's first shutout and largest margin of victory.
- + Of UTSA's 112-man roster, 87 (78%) are from the state of Texas.
- + Saturday's game will air on ESPN+, marking the 100th straight UTSA game selected for broadcast.

## **SETTING THE SCENE**

Off to its second straight and fourth overall 2-0 start, UTSA will open Conference USA action against Middle Tennessee (1-1) on Saturday, Sept. 18. Kickoff is slated for 5 p.m. at the Alamodome and the game will air on ESPN+ and Ticket 760 AM. The Roadrunners and Blue Raiders will meet for the fourth time overall and second straight season in San Antonio. UTSA held on for a 37-35 win over Middle Tennessee in last season's league opener on Sept. 25 at the Alamodome.







#### « UTSA FOOTBALL QUICK FACTS »

**General Information** 

Name	The University of Texas at San Antonio
Nickname	Roadrunners
Colors Orange	(PMS 1665), Navy Blue (289) and White
Founded	1969
Enrollment	34,742
President	Dr. Taylor Eighmy (Tufts '80)
Athletics Director	Dr. Lisa Campos (Colorado State)
Athletics Department Phone	(210) 458-8149
Ticket Office Phone	(210) 458-8149 (210) 458-8872 NCAA Division I Football Bowl Subdivision
Affiliationl	NCAA Division I Football Bowl Subdivision
Conference	Conference USA (vvesi Division)
Stadium (Capacity)	Alamodome (36,582)
Playing Surface	FusionH XP2 Synthetic Turf
Press Box Phone	(210) 704-6200
Coaching Staff	
	Jeff Traylor (Stephen F. Austin '90)
Career Record (Years)	9-5 (2)
Assistant Coaches	9-5 (2) Barry Lunney Jr. (Associate
Head Coach/Offensive Coa	ordinator/Quarterbacks), Jess Loepp (co-
	es), Rod Wright (co-Defensive Coordinator/
Defensive Line), Tommy Perry (	Special Teams Coordinator), Nick Graham
(Cornerbacks), Julian Griffin (	Running Backs), Matt Mattox (Run Game
Coordinator/Offensive Line),	Will Stein (Passing Game Coordinator/
Wide Receivers), Brad Sherroc	l (Linbebackers), Kurt Traylor (Tight Ends)
Analysts (Offense)	Justin Burke, Sean Davis, Pavit Patel
Analysts (Defense)	Justin Burke, Sean Davis, Pavit Patel Zach Brown, Drew Rhodes, Zak Sauve
Analyst (Special Teams)	Chris Roberts
Graduate Assistants	
Cutter Left	wich (Offense), Hunter Rittimann (Offense)
Head Strength & Conditioning	CoachRyan Filo
Director of Operations	CoachRyan FiloKevin BrownJoe Price
Director of Player Personnel _	Joe Price
Chief of Staff	Matt Turner
Player Development Coordina	tor Damon Williams
Head of Equipment Operation	s Tyler Renard
Video Coordinator	Alex Nicasio
Video Production Assistant	Joshua Guerra
Head Football Trainer	Nik Turner
Senior Administrative Assistant	James Gellido
Football Office Phone	(210) 458-5011
Team Information	
2020 Record	7-5 (.583)
2020 C-USA Record/Finish_	
Letterwinners Returning/Lost_	
Starters Returning (O/D/ST) _	24 (10/11/3)
Starters Lost (O/D/ST)	1 (1/0/0)
	Multiple
Detensive Formation	3-4
Program History	
First Year	2011
All-Time Record	
All-Time Home Record	32-28 (.525)
All-Time Away Record	22-37 (.373)
All-Time Neutral Record	0-1 (.000)
All-Time Conference Record_	0-1 (.000) 33-36 (.478)
	WAC: 3-3 (.500), 2012
	C-USA: 30-33 (.476), 2013-present
Athletics Communicatio	
Athletics Communication Associate AD (primary confi	
Email	
Phone	kyle.slephens@disd.edd (210) 887-3636
	ary contact) Brent Ingram
Email	
Phone	(210) 845-8451
Address	(210) 845-8651 e UTSA Circle, San Antonio, TX 78249
Website	goUTSA.com
	goors, acom

#### **TUNING IN**

Saturday's Conference USA opener will be broadcast on ESPN+ (subscription required). Lincoln Rose (play-by-play) and LaDarrin McLane (analyst) have the call. Fans can stream the broadcast at Watch ESPN or on the ESPN app. The contest will air live on Ticket 760 AM in the San Antonio area and on SiriusXM app channel 994. Andy Everett (play-by-play), Jay Riley (analyst) and Pat Evans (reporter) will call the action. The pregame show will begin at 3 p.m. and there will be a 45-minute postgame show. The radio broadcast also can be heard online at Ticket760.com and via the iHeartRadio and The Varsity Network apps.

## **ROADRUNNERS RECEIVING VOTES**

UTSA received one vote in this week's USA TODAY Sports AFCA Coaches Poll, marking the second time the program has received votes in a national poll. Last year, the Roadrunners received two votes in the Associated Press Top 25 Poll for the week of Sept. 20. UTSA is one of two Conference USA teams receiving votes in this week's coaches poll, joining Marshall.

#### **UTSA IN CONFERENCDE OPENERS**

The Roadrunners are 5-4 all-time in conference openers, including 4-4 as a member of Conference USA. UTSA has come out on top in two of its last three league lid-lifters, beating Middle Tennessee 37-35 last season and scoring a 30-21 triumph over UTEP in 2018. The Roadrunners are 4-3 in conference openers that have been played in the month of September. This will mark the fourth time UTSA has opened its league slate at home, carrying a 2-1 record in those contests into this weekend.

Date	Opponent	Result
9/29/12	at New Mexico State	W, 35-14
9/21/13	at UTEP	W, 32-13
9/27/14	at Florida Atlantic	L, 37-41
10/3/15	at UTEP	W, 25-6
9/24/16	at Old Dominion	L, 19-33
10/7/17	Southern Miss	L, 29-31
9/29/18	UTEP	W, 30-21
9/21/19	at North Texas	L, 3-45
9/25/20	Middle Tennessee	W, 37-35

## **ROADRUNNERS RACE PAST LAMAR**

Sheldon Jones returned a punt for a touchdown, Charles Wiley had a score on a fumble return and UTSA posted the first shutout and largest margin of victory in program history in a 54-0 rout of Lamar on Sept. 11 at the Alamodome. The Roadrunners racked up 427 yards of offense and held the Cardinals (1-1) to 122 yards — the fewest yards allowed in school history — in racing out to their second straight 2-0 start to a season. Jones registered the second punt return TD in school annals when he fielded the ball off one bounce and dashed 76 yards to paydirt to put UTSA on top just three minutes into the game. Meanwhile, Wiley scooped up a loose ball in the second quarter and rambled 44 yards to the end zone to help push the home team's lead to 27-0. Frank Harris completed 13 of 15 passes for 118 yards, while Josh Adkins came off the bench to throw for 134 yards and two TDs on 11-of-13 passing. Sincere McCormick was the leading rusher with 46 yards on just seven carries, and the All-American reached the end zone twice to add another record to his resumé, as he now has 21 career rushing touchdowns.

## **RECORDS FALL IN HOME OPENER**

Several program records fell in the 54-0 victory over Lamar in the home opener last Saturday. It marked the first shutout in school history, as the previous standard for fewest points allowed was three done three times, the last against Rice in 2018. UTSA also registered the largest margin of victory, nipping the previous mark of 53 set in the 56-3 win over Northwestern Oklahoma State in 2012. The Roadrunners limited Lamar to just 122 yards of offense, eclipsing the previous program record for fewest yards allowed of 149 established against Southern in 2017. UTSA's 54 points was the third-most scored in a game.

#### **HOME-OPENING SUCCESS**

Home-opening success

Following the 54-0 victory over Lamar on Sept. 11, the Roadrunners now have won their last three home openers and are 7-4 all time in such contests.

#### **UTSA in Home Openers**

Date	Opponent	Result
9/3/11	Northeastern State	W, 31-3
9/8/12	Texas A&M-Commerce	W, 27-16
9/7/13	#13 Oklahoma State	L, 35-56
9/4/14	Arizona	L, 23-26
9/12/15	Kansas State	L, 3-30
9/3/16	Alabama State	W, 26-13
9/16/17	Southern	W, 51-17
9/8/18	Baylor	L, 20-37
8/31/19	UIW	W, 35-7
9/19/20	Stephen F. Austin	W, 24-10
9/11/21	Lamar	W, 54-0

#### **HISTORIC WIN TO OPEN 2021**

UTSA's 37-30 road win over Illinois in the season opener marked the program's second win against a team from a Power Five conference and the first against a Big Ten Conference school. The Roadrunners' first win versus a Power Five program was a 17-10 triumph over Baylor on Sept. 9, 2017, in Waco. UTSA also improved to 9-2  $\,$ overall in season openers with that victory.

#### **TV BIRDS**

UTSA's Conference USA opener versus Middle Tennessee will air on ESPN+, marking 100 straight televised/streamed appearances for the Roadrunners. All 12 of UTSA's regular season games have been selected for broadcast, which will extend that streak to at least 109. The last UTSA game that was not broadcast was the 2012 season finale against Texas State.

## **CELEBRATING 10TH ANNIVERSARY**

This fall, UTSA is celebrating the 10th anniversary of its inaugural 2011 season. The Roadrunners started their football program from scratch and, following a practice year in 2010, played their first season as an FCS Independent in 2011 before joining the Western Athletic Conference for the 2012 campaign. UTSA moved into its current league home — Conference USA — in 2013 and became a full-fledged FBS member starting with the 2014 season. The Roadrunners set NCAA modern startup program records in 2011 by drawing 56,743 fans to their inaugural game against Northeastern State and by averaging 35,521 fans for their six home contests that season. UTSA made its first postseason appearance at the 2016 New Mexico Bowl in its sixth season of play and registered its first win against a team from a Power 5 conference the following season with a 17-10 victory over Baylor. UTSA has posted at least six wins in five of the 10 seasons in program history and it has reached the seven-win plateau three times, including in Jeff Traylor's debut campaign last fall. The 2012 team won a program-record eight games, while the Roadrunners notched seven victories in 2013 and again last year.

#### TRAYLOR AIMS TO BUILD ON FIRST-YEAR SUCCESS

Second-year UTSA head coach Jeff Traylor made history in several ways in his first season at the helm in 2020, and his second campaign is off to a resounding start with the 37-30 road win against Illinois, the program's second triumph over a team from a Power Five conference, and the 54-0 rout of Lamar, the program's first shutout and largest margin of victory. Last fall, he became the first head coach in program history to win his first three games, which also marked the third 3-0 start in program annals and the first since 2017. The Roadrunners pulled out a thrilling 51-48 doubleovertime victory over Texas State in Traylor's debut on Sept. 12, 2020, and then defeated his alma mater, Stephen F. Austin, 24-10 in the home opener the following Saturday before making history with the 37-35 victory over Middle Tennessee. With the 49-17 triumph over North Texas in the regular season finale, Traylor became the first UTSA coach to notch seven victories in his debut season and it also marked the third time the Roadrunners won at least seven games and the first since the

## « RADIO BROADCAST INFO »

All UTSA football games will be carried live in the San Antonio area on Ticket 760 AM, online at Ticket 760.com and via the free iHeartRadio app and The Varsity Network.

Andy Everett, the play-by-play voice of the Roadrunners, will be joined for football broadcasts by analyst Jay Riley along with sideline reporter Pat Evans. There will be twohour pregame and 45-minute postgame shows for each broadcast.

Everett also will host "The Jeff Traylor Radio Show", from 7-8 p.m. each Wednesday (subject to change) live from the Sand Box (7280 UTSA Blvd.) beginning on Sept. 1. The show will air live on Ticket 760 AM, online at Ticket 760.com and via the free iHeartRadio app and The Varsity Network.





2-0

.0-0 .0-0

2-0

-0

## UTSA BY THE NUMBERS Record Conference USA vs. West

Non-Conference

UTSA has 100-yard rusher

Opponent has 100-yard rusher UTSA has 100-yard receiver ....

Opponent has 100-yard receiver.

Home	1-0
Road	1-0
Day	0-0
Night	
UTSA scores on first possession	1-0
Opponent scores on first possession	0-0
UTSA scores first	
Opponent scores first	0-0
UTSA leads after 1st quarter	2-0
Opponent leads after 1st quarter	0-0
Teams are tied after 1st quarter	0-0
UTSA leads at halftime	2-0
Opponent leads at halftime	0-0
Teams are tied at halftime	0-0
UTSA leads after 3rd quarter	2-0
Opponent leads after 3rd quarter	0-0
Teams are tied after 3rd quarter	0-0
Game goes to overtime	0-0
Scores less than 20 pts	0-0
Scores 20+ points	2-0
Scores 30+ points	2-0
Allows less than 20 pts	1-0

3cores 30+ points	Z-U
Allows less than 20 pts	1-0
Allows 20+ points	
Allows 30+ points	
UTSA has more total yards	2-0
Opponent has more total yards	
UTSA has more rushing yards	
Opponent has more rushing yards	
UTSA has more passing yards	
Opponent has more passing yards	
Rushes for fewer than 100 yards	
Rushes for more than 100 yards	
Rushes for 200+ yards	
Passes for 200+ yards	2-0
Passes for 300+ yards	
•	

0-0 1-0

## THIS WEEK IN C-USA

#### Saturday, Sept. 18

SMU at LA Tech (CBSSN)	2:30 p.m.
Fordham at Florida Atlantic (ESPN3)	5 p.m.
East Carolina at Marshall (CBSSN/Facebook)	5 p.m.
Middle Tennessee at UTSA (ESPN+)	5 p.m.
Old Dominion at Liberty (ESPN3)	5 p.m.
Charlotte at Georgia State (ESPN+)	6 p.m.
FIU at Texas Tech (ESPN+)	6 p.m.
Troy at Southern Miss (ESPN+)	6 p.m.
UAB at North Texas (Stadium)	6:30 p.m.
Rice at Texas (LHN)	7 p.m.



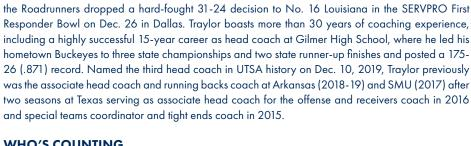
## RECORDS BY UNIFORM COMBO

Blue Helmets (35-44)	Record
Blue Jerseys/Blue Pants	9-6
Blue Jerseys/Orange Pants	2-0
Blue Jerseys/White Pants	8-7
Orange Jerseys/Blue Pants	2-3
Orange Jerseys/Orange Pants	2-3
Orange Jerseys/White Pants	1-0
White Jerseys/Blue Pants	3-9
White Jerseys/Orange Pants	2-4
White Jerseys/White Pants	5-12
Gray Jerseys/Gray Pants	1-0
White Helmets (18-22)	Record
Blue Jerseys/Blue Pants	2-1
Plus Israeva /Oranga Panta	1.0

White Helmets (18-22)	Record
Blue Jerseys/Blue Pants	2-1
Blue Jerseys/Orange Pants	1-0
Blue Jerseys/White Pants	4-5
Orange Jerseys/Orange Pants	1-1
Orange Jerseys/White Pants	1-3
White Jerseys/Blue Pants	2-2
White Jerseys/Orange Pants	0-4
White Jerseys/White Pants	7-5
Lead Jerseys/White Pants	0-1
Black Helmets (1-0)	Record



Black Jerseys/Black Pants



2013 team went 7-5. He also guided UTSA to the second bowl appearance in program history, as

## WHO'S COUNTING

Now in their 11th season of play, the Roadrunners will play the 121st game in program history on Saturday when they face Middle Tennessee in the Conference USA opener. UTSA is 54-66 all-time and 32-28 at the Alamodome.

#### **SCOUTING MIDDLE TENNESSEE**

The Blue Raiders fell to 1-1 on the year after a 35-14 road setback at Virginia Tech last Saturday after opening the season with a 50-15 rout of Monmouth on Sept. 4. Bailey Hockman has completed 36 of 54 passes for 422 yards and four touchdowns to lead the offense. Jimmy Marshall is the top receiver with 10 catches for 126 yards, while Amir Rasul paces the ground attack with 21 carries for 57 yards. DQ Thomas is the top tackler with 20 stops, including three behind the line of scrimmage. Head coach Rick Stockstill is 95-93 in his 16th season at the helm.

## **SERIES HISTORY**

Saturday will mark the fourth meeting between UTSA and Middle Tennessee and the second straight season the two teams will meet in their Conference USA in San Antonio. The Roadrunners held on for a 37-35 win in the last meeting on Sept. 25, 2020, at the Alamodome. UTSA won the only matchup played in Murfreesboro with a 45-25 decision on Nov. 5, 2016. Middle Tennessee scored a 42-7 victory in the inaugural meeting on Nov. 28, 2015, in San Antonio.

## **UTSA/Middle Tennessee Series History**

Date	Score	Location
11/28/15	MT 42, UTSA 7	San Antonio
11/5/16	UTSA 45, MT 25	Murfreesboro
9/25/20	UTSA 37, MT 35	San Antonio

## **LAST MEETING**

Josh Adkins came off the bench to throw for 233 yards, Zakhari Franklin registered his second career 100-yard receiving game and Jamal Ligon broke UTSA's single-game tackles record as UTSA outlasted Middle Tennessee, 37-35, in the 2020 Conference USA opener on Sept. 25 at the Alamodome. UTSA held on for the two-point win in the final minutes to run its record to 3-0 on the season. The Blue Raiders had a chance to tie it but failed on a two-point conversion attempt with 1:04 left to play. Ligon registered 19 tackles, including eight solo stops and 1.5 sacks, to go along with a pair of quarterback hurries in his record-setting night. Meanwhile, Adkins completed 16 of 28 passes for 233 yards and a touchdown in a little more than one half of football. The junior transfer from Smithson Valley High School entered the game on the final drive of the second quarter after Frank Harris left the game with an injury. Franklin hauled in six passes for 119 yards and a TD in his first action of the season.



TRACKING UTSA'S OPPONENTS				
Opponent	Result	Opp. Record	Opp. Last Game	Opp. Next Game
at Illinois	W, 37-30	1-2	L, 14-42 at Virginia	vs. Maryland (Sept. 17)
vs. Lamar	W. 54-0	1-1	L, 0-54 at UTSA	at Northern Colorado (Sept. 18)
vs. Middle Tennessee	_	1-1	L, 14-35 at Virginia Tech	at UTSA (Sept. 18)
at Memphis		2-0	W, 55-50 at Arkansas State	vs. Mississippi State (Sept. 18)
vs. UNLV		0-2	L, 10-37 at Arizona State	vs. Iowa State (Sept. 18)
at WKU		1-1	L, 35-38 at Army	vs. Indiana (Sept. 25)
vs. Rice		0-2	L, 7-44 at Houston	at Texas (Sept. 18)
at Louisiana Tech		1-1	W, 45-42 vs. Southeastern Louisiana	vs. SMU (Sept. 18)
at UTEP		2-1	L, 13-54 at Boise State	vs. New Mexico (Sept. 25)
vs. Southern Miss		1-1	W, 37-0 vs. Grambling State	vs. Troy (Sept. 11)
vs. UAB		1-1	L, 7-56 at Georgia	at North Texas (Sept. 18)
North Texas	_	1-1	L, 12-35 at SMU	vs. UAB (Sept. 18)

## **UTSA COLLECTS BACK-TO-BACK C-USA WEEKLY AWARDS**

For the second straight week, a Roadrunner has been named Conference USA Special Teams Player of the Week as Sheldon Jones was honored after returning a punt 76 yards for a touchdown in the 54-0 victory over Lamar. After the UTSA defense forced a punt on Lamar's opening possession, the New Orleans native fielded the ball off one bounce and dashed 76 yards to paydirt to hand the home team the lead just three minutes into the contest. His punt return was the second in UTSA's 11-year history, as he joins Kenny Harrison — who had a 79-yarder vs. Texas State in 2012 — as the only Roadrunners to return a punt for a score. He is one of 11 FBS players to return a punt for a TD this season. Last week, Hunter Duplessis was honored after going 3 for 3 on field goals and 4 of 4 on extra points in the season-opening victory over Illinois.

## **UTSA PAIR GARNERS PRESEASON ALL-AMERICA ACCOLADES**

Sincere McCormick and Lucas Dean both earned spots on preseason All-America squads. McCormick was named a preseason second-team All-America running back by Athlon Sports, Phil Steele, Sporting News, USA TODAY and Walter Camp, while Dean is a preseason second-team choice at punter by Sporting News.

#### **NINE ROADRUNNERS LAND ON WATCH LISTS**

The preseason honors have piled up for UTSA, as an unprecedented nine Roadrunners have landed on watch lists for national awards. Leading the way is All-America running back Sincere McCormick, who appears on four different watch lists, while Hunter Duplessis, Frank Harris and Rashad Wisdom each have made a pair of lists.

Watch List	Player
Chuck Bednarik Award	Rashad Wisdom
Biletnikoff Award	Zakhari Franklin
Davey O'Brien National Quarterback Award	Frank Harris
Doak Walker Award	Sincere McCormick
Earl Campbell Tyler Rose Award	Sincere McCormick
Jim Thorpe Award	Rashad Wisdom
John Mackey Award	Leroy Watson
Lou Groza Award	Hunter Duplessis
Manning Award	Frank Harris
Maxwell Award	Sincere McCormick
Outland Trophy	Spencer Burford
Polynesian Player of the Year Award	Ahofitu Maka
Ray Guy Award	Lucas Dean
Walter Camp Player of the Year Award	Sincere McCormick
Wuerffel Trophy	Hunter Duplessis

## **ROADRUNNERS PICKED SECOND IN C-USA WEST**

UTSA has been picked to finish second in Conference USA's West Division in a vote by media members who cover the league. The Roadrunners received nine first-place votes and have been projected second behind defending conference champion UAB, which collected 15 first-place votes. Louisiana Tech is predicted to finish third in the West Division, followed by Southern Miss, Rice, North Texas and UTEP.

# 2021 Conference USA Predicted Order of Finish WEST DIVISION

- 1. UAB (15)
- 2. UTSA (9)
- 3. Louisiana Tech
- 4. Southern Miss
- 5. Rice
- 6. North Texas
- 7. UTEP

#### **EAST DIVISION**

- 1. Marshall (17)
- 2. Florida Atlantic (6)
- 3. WKU (1)
- 4. Charlotte
- 5. Middle Tennessee
- 6. FIU
- 7. Old Dominion

(first place votes in parentheses)

## STAT LEADERS (2021)

#### PASSING

 PLAYER
 COMP - ATT - INT - YDS - TD

 Frank Harris
 33 - 47 - 0 - 398 - 1

 Josh Adkins
 11 - 13 - 0 - 134 - 2

 Eddie Lee Marburger
 2 - 4 - 0 - 69 - 0

#### RUSHING

PLAYER	ATT - YDS - TD
Sincere McCormick	38 - 163 - 2
Brenden Brady	14 - 79 - 2
Frank Harris	9 - 36 - 1
Kaedric Cobbs	3 - 19 - 0
B.J. Daniels	5 - 16 - 0
Jaylon Lott	4 - 12 - 0
Joshua Cephus	1 - 6 - 0
Justin Rodriguez	2 - 4 - 0

#### **RECEIVING**

PLAYER	REC - YDS - TD
Zakhari Franklin	14 - 232 - 2
Joshua Cephus	12 - 124 - 0
De'Corian Clark	5 - 81 - 1
Cade Stoever	2 - 84 - 0
Tykee Ogle-Kellogg	2 - 12 - 0
Tre'Von Bradley	2 - 10 - 0

#### TACKLES

PLAYER	TOT - TFL - SACK
Trevor Harmanson	12 - 0.0 - 0.0
Clifford Chattman	11 - 0.0 - 0.0
Jamal Ligon	10 - 0.0 - 0.0
Tariq Woolen	9 - 1.0 - 0.0
Dadrian Taylor	8 - 0.0 - 0.0
Denzel Feaster	7 - 0.0 - 0.0
Rashad Wisdom	7 - 0.0 - 0.0
Avery Morris	6 - 0.0 - 0.0

## **USA TODAY SPORTS AFCA COACHES POLL**

Wee	ek 3 (Sept. 12)	
Rk.	Team	Record
1.	Alabama (64)	2-0
2.	Georgia (1)	2-0
3.	Oklahoma	2-0
4.	Oregon	2-0
5.	Texas A&M	2-0
6.	Clemson	1-1
7.	lowa	2-0
8.	Cincinnati	2-0
9.	Florida	2-0
10.	Notre Dame	2-0
11.	Ohio State	1-1
12.	Penn State	2-0
13.	UCLA	2-0
14.	Iowa State	1-1
15.	Virginia Tech	2-0
16.	Mississippi	2-0
1 <i>7</i> .	Wisconsin	1-1
18.	Coastal Carolina	2-0
19.	North Carolina	1-1
20.	Auburn	2-0
21.	Arizona State	2-0
22.	Oklahoma State	2-0
23.	BYU	2-0
24.	Arkansas	2-0
25.	Michigan	2-0

Others Receiving Votes: Miami 137; USC 99; UCF 65; Michigan State 63; Liberty 63; TCU 57; Pitisburgh 52; Kentucky 50; Utah 41; Texas 36; Kansas State 28; Indiana 28; LSU 26; Boston College 22; Nevada 18; Fresno State 13; SMU 10; Rutgers 10; Louisiana 9; San Diego State 9; Mississippi State 9; Army 9; Tulane 6; Maryland 6; San Jose State 5; NC State 5; Virginia 4; Marshall 4; Stanford 3; Air Force 3; UTSA 1; Memphis 1; Boise State 1.

100-YARD RUSHERS			
Player	2021	Career	
Sincere McCormick	1	11	
Frank Harris	0	3	
Brenden Brady	0	1	
Lowell Narcisse	0	1	

100-YARD RECEIVERS			
Player	2021	Career	
Zakhari Franklin	1	6	
Sheldon Jones	0	1	

INTERCEPTIONS			
Player	2021	Career	
Rashad Wisdom	0	5	
Corey Mayfield Jr.	0	2	
Clarence Hicks	0	1	
SaVion Harris	0	1	
Antonio Parks	0	1	
Dadrian Taylor	0	1	
Donyai Taylor	0	1	
Tariq Woolen	0	1	

SACKS LEADERS			
Player	2021	Career	
DeQuarius Henry	0.0	10.0	
Lorenzo Dantzler	0.0	9.0	
Jaylon Haynes	0.0	7.0	
Trumane Bell II	0.0	4.5	
Jamal Ligon	0.0	4.0	
Christian Clayton	0.0	2.0	
Clarence Hicks	0.0	2.0	
Brandon Matterson	0.0	2.0	
Charles Wiley	0.0	2.0	
Rashad Wisdom	0.0	2.0	
Tariq Woolen	0.0	1.5	
Trevor Harmanson	0.0	1.0	
De'Marco Guidry	0.0	1.0	
Corey Mayfield Ĵr.	0.0	1.0	

DOUBLE-FIGURE TACKLERS			
Player	2021	Career	
Rashad Wisdom	0	5	
Jamal Ligon	0	1	
Kelechi Nwachuku	0	1	
Ken Robinson	0	1	
Trevor Harmanson	0	1	

## STAT SUPERLATIVES

## Most Games Played at UTSA (min. 35):

B.J. Daniels (47); Dominic Pastucci (44); DeQuarius Henry (41); Jaylon Haynes (39); Lorenzo Dantzler (38); Sheldon Jones (36); Tyler Mahnke (36); Spencer Burford (35); Corey Mayfield Jr. (35)

Most Games Played (min. 35):

Antonio Parks (49), B.J. Daniels (47), Charles Wiley (47); Dominic Pastucci (44), DeQuarius Henry (41); Jaylon Haynes (39); Lorenzo Dantzler (38); Sheldon Jones (36); Tyler Mahnke (36); Spencer Burford (35); Corey Mayfield Jr. (35)

Consecutive Games with a Tackle (min. 20):

Rashad Wisdom (25), Trevor Harmanson (22)

#### **UTSA DUO COLLECTS C-USA PRESEASON HONORS**

UTSA punter Lucas Dean has been named Conference USA Preseason Special Teams Player of the Year and running back Sincere McCormick has been chosen as C-USA Preseason Offensive Player of the Year in a vote by the league's head coaches. Both players won their respective conference superlative awards following their sophomore seasons in 2020, marking the first time UTSA picked up two such honors in the same year, while McCormick also was named C-USA Freshman of the Year in 2019.

## **BURFORD, WOOLEN PEGGED FOR PAIR OF PRE-DRAFT LISTS**

UTSA offensive lineman Spencer Burford and cornerback Tariq Woolen have been named to the 2021-22 NFL Players Association Collegiate Bowl Big Board, as well as the Reese's Senior Bowl Watch List. Burford, a San Antonio Wagner High School product, earned second-team all-conference honors last season after appearing in 11 games and drawing 10 starts at right or left tackle. He allowed just three hits on the quarterback and four sacks in 388 pass-blocking snaps, according to Pro Football Focus. Woolen, a Fort Worth native, appeared in 11 contests and made seven starts at cornerback last fall in his first full season on the defensive side of the ball. He registered 35 tackles, including 20 solo stops, 2.5 tackles for loss and 1.5 sacks, and also posted four pass breakups, two quarterback hurries and one interception

#### DOZEN ROADRUNNERS BACK FOR SUPER SENIOR SEASON

A dozen UTSA football seniors elected to return to the Roadrunners for an extra year of eligibility in 2021, taking advantage of an NCAA blanket waiver for all 2020 fall sports student-athletes due to the COVID-19 pandemic. The 12 Roadrunners who are back for their super senior season are:

Myles Benning, TE
B.J. Daniels, RB
Lorenzo Dantzler, DL
Hunter Duplessis, PK
Jalyn Galmore, OL
Jaylon Haynes, DL
DeQuarius Henry, OLB
Clarence Hicks, OLB
Antonio Parks, S
Dominic Pastucci, OL
Leroy Watson, TE
Charles Wiley, OLB

## **PLAYING IN A FIFTH YEAR**

UTSA boasts 10 players who now have played in a game for a fifth year, marking the fourth-highest total in the FBS. The Roadrunners are tied with Colorado State, Texas Tech and Toledo on the list that is paced by WKU's 14, followed by Louisiana Tech (13), Houston (11) and Pitt (11). Below is a list of Roadrunners who have appeared in a game for a fifth season:

B.J. Daniels (2017-20)
Hunter Duplessis (2017-20)
Denzel Feaster (2015-16, '18, '20)
Jaylon Haynes (2017-20)
DeQuarius Henry (2017-20)
Lamonte McDougle (2017-20)
Antonio Parks (2017-20)
Dominic Pastucci (2017-20)
Dru Prox (2017-20)
Charles Wiley (2017-20)

## **A BALANCED ATTACK**

Under the direction of second-year offensive coordinator Barry Lunney Jr., the Roadrunners have featured a balanced offensive attack. UTSA opened the 2021 season by piling up 497 yards of offense with 280 passing and 217 rushing in the 37-30 road win over Illinois. In the 54-0 rout of Lamar, the a trio of quarterbacks combined to attempt 32 passes, completing 26 for 321 yards, while the offense ran 29 times for 106 yards. A season ago, UTSA gained a program-record 2,585 yards on the ground, an average of 215.4 per game, and tallied 2,399 yards through the air (199.9/game) en route to a 7-5 record and an appearance in the SERVPRO First Responder Bowl. The offense surpassed the school record for total offense in each of the last two home games, registering 600 total yards — a season-best 312 passing and 288 rushing — in the 52-21 win over UTEP on Nov. 14, only to eclipse that with 624 yards, including a program-best 443 on the ground, in the 49-17 victory over North Texas two weeks

#### SINCERE SUCCESS

After enjoying one of the most heralded seasons in program history in 2020, UTSA running back Sincere McCormick is looking to continue that success in his third year. The Converse Judson High School product started 2021 off on the right foot by logging his fourth straight 100-yard rushing game, piling up 117 yards on 31 carries in the 37-30 road win over Illinois on Sept. 4. He followed that outing with a two-touchdown performance in the 54-0 rout of Lamar last Saturday, moving him atop the program's career rushing TD chart with 21. A preseason All-American by five national publications (Athlon Sports, Phil Steele, Sporting News, USA TODAY and Walter Camp), he has been pegged as the C-USA Preseason Offensive Player of the Year and the Best Running Back in the state of Texas by Dave Campbell's Texas Football. He also appears on preseason watch lists for the Doak Walker, Earl Campbell Tyler Rose, Maxwell and Walter Camp Player of the Year Awards. The honors are nothing new for McCormick, as he earned a long list of accolades in 2020 including being named a second-team All-American by both the Football Writers Association of America and Phil Steele. He also was one of five finalists for the Earl Campbell Tyler Rose Award and a semifinalist for the Doak Walker Award. After rushing for 1,467 yards and 11 touchdowns on 249 carries — all UTSA single-season records — McCormick was tabbed Dave Campbell's Texas Football Texas College Player of the Year and an All-Texas College First Team selection, as well as the Conference USA Offensive Player of the Year and a first-team all-conference performer. He led the league and ranked second nationally behind Iowa State's Breece Hall in rushing yards while logging a conference-best seven 100-yard rushing games. The 2019 C-USA Freshman of the Year and FWAA Freshman All-American registered the top two and five of the top 10 rushing games in the league last fall.

## **REWRITING THE RECORD BOOK**

With just 25 games as a Roadrunner to his name, Sincere McCormick has rewritten the program's record book. UTSA's career rushing leader with 2,613 yards, he currently owns the best averages for rushing yards per attempt (5.6) and game (104.5). His 11 career 100-yard rushing games and 117.5 all-purpose yards per outing also stand at the top of the program's career chart. McCormick eclipsed David Glasco's UTSA standard of 20 career rushing TDs with two scores in the 54-0 rout of Lamar on Sept. 11, giving him 21, while he needs just 11 carries to break Jarveon Williams' career mark of 474. Last fall, he smashed the school's single-season standards with 1,467 rushing yards, 11 rushing TDs and 249 carries. The 2020 Conference USA Offensive Player of the Year also set single-season marks with seven 100-yard rushing games and 133.4 rushing yards per contest, and he shattered his own single-season mark with 1,598 all-purpose yards. McCormick took down UTSA's single-game records for rushing yards with 251 against North Texas and rushing attempts with 37 while also matching the mark for rushing TDs with three versus Louisiana Tech.

## Sincere McCormick's UTSA Records Game

251 rushing yards (vs. North Texas, 11/28/20) 3 rushing TDs (vs. Louisiana Tech, 10/24/20) 37 rushes (vs. Louisiana Tech, 10/24/20)

## Season

1,467 rushing yards (2020)

11 rushing touchdowns (2020)

249 rushes (2020)

133.4 rushing yards/game (2020)

7 100-yard rushing games (2020)

1,598 all-purpose yards (2020)

145.3 all-purpose yards/game (2020)

#### **Career**

2,567 rushing yards
21 rushing touchdowns
5.6 yards/rush
107.0 rushing yards/game
11 100-yard rushing games
120.5 all-purpose yards/game

## UTSA NCAA/C-USA RANKING SUMMARY

#### (as of games played on Sept. 11)

3rd Down Conversion Pct         7         3         .594           3rd Down Conversion Pct Defense         69         6         .367           4th Down Conversion Pct Defense         60         8         .500           Blocked Kicks         -         -         -           Blocked Kicks Allowed         1         1         0           Blocked Punts Allowed         1         1         0           Completion Pct         13         2         .719           Defensive TDs         9         2         1           Fewest Penalties         3         1         5           Fewest Penalties / Gm         2         1         2.5           Fewest Penalty Yards / Gm         10         1         29.0           First Downs Offense         46         5         34           First Downs Offense         48         7         46           Fumbles Lost         43         7         1           Fumbles Recovered         20         5         2           Kickoff Return Defense         64         4         19.33           Kickoff Return Defense         64         4         19.33           Kickoff Return Defense         25	Category	NCAA Rank	C-USA Rank	Value
3rd Down Conversion Pct Defense         69         6         .367           4th Down Conversion Pct         1         1         1.000           4th Down Conversion Pct Defense         60         8         .500           Blocked Kicks         -         -         -           Blocked Kicks Allowed         1         1         0           Blocked Punts         -         -         -           Blocked Punts Allowed         1         1         0           Completion Pct         13         2         .719           Defensive TDs         9         2         1           Fewest Penalties Form         2         1         2.5           Fewest Penalties / Gm         2         1         2.5           Fewest Penalty Yards         10         1         28.0           Fewest Penalty Yards / Gm         10         1         29.0           First Downs Offense         46         5         34           First Downs Offense         46         5         34           First Downs Defense         48         7         46           Fumbles Recovered         20         5         2           Kickoff Return Defense         64		7	3	.594
4th Down Conversion Pct Defense         60         8         .500           Blocked Kicks         -         -         -           Blocked Kicks Allowed         1         1         0           Blocked Punts         -         -         -           Blocked Punts Allowed         1         1         0           Completion Pct         13         2         .719           Defensive TDs         9         2         1           Fewest Penalties         3         1         5           Fewest Penalties / Gm         2         1         2.5           Fewest Penalty Yards / Gm         10         1         29.0           First Downs Offense         46         5         3.4           First Downs Offense         46         5         3.4           First Downs Defense         48         7         46           Fumbles Lost         43         7         1           Fumbles Recovered         20         5         2           Kickoff Return Defense         64         4         19.33           Kickoff Return Defense         6         1         41.0           Passing Offense         25         4         300		69	6	.367
Blocked Kicks Allowed	4th Down Conversion Pct	1	1	1.000
Blocked Kicks Allowed         1         1         0           Blocked Punts         -         -         -           Blocked Punts Allowed         1         1         0           Completion Pct         13         2         .719           Defensive TDs         9         2         1           Fewest Penalties/Gm         9         2         1           Fewest Penalties/Gm         2         1         2.5           Fewest Penalty Yards/Gm         10         1         58           Fewest Penalty Yards/Gm         10         1         29.0           First Downs Offense         46         5         34           First Downs Offense         48         7         46           Fumbles Lost         43         7         1           Fumbles Recovered         20         5         2           Kickoff Return Defense         64         4         19.33           Kickoff Return Defense         64         4         19.33           Kickoff Return Defense         25         4         300.5           Passing Offense         25         4         300.5           Passing Yards Allowed         23         6	4th Down Conversion Pct Defense	60	8	.500
Blocked Punts Allowed	Blocked Kicks	_	_	
Blocked Punts Allowed         1         1         0           Completion Pct         13         2         .719           Defensive TDs         9         2         1           Fewest Penalties         3         1         5           Fewest Penalties/Gm         2         1         2.5           Fewest Penalty Yards/Gm         10         1         29.0           First Downs Offense         46         5         34           First Downs Defense         48         7         46           Fumbles Lost         43         7         1           Fumbles Recovered         20         5         2           Kickoff Return Defense         64         4         19.33           Kickoff Return Defense         64         4         19.33           Kickoff Return Defense         6         1         41.0           Net Punting         38         2         41.8           Passes Had Intercepted         1         1         0           Passes Had Intercepted         -         -         -           Passing Yards Allowed         23         6         149.5           Passing Yards Allowed         23         6	Blocked Kicks Allowed	1	1	0
Completion Pct         13         2         .719           Defensive TDs         9         2         1           Fewest Penalties         3         1         5           Fewest Penalties/Gm         2         1         2.5           Fewest Penalty Yards         10         1         58           Fewest Penalty Yards/Gm         10         1         29.0           First Downs Offense         46         5         34           First Downs Defense         48         7         46           Fumbles Recovered         20         5         2           Kickoff Return Defense         64         4         19.33           Kickoff Return Defense         64         4         19.33           Kickoff Return Defense         64         4         19.33           Kickoff Return Defense         6         1         41.0           Net Punting         38         2         41.8           Passes Intercepted         -         -         -           Passing Offense         25         4         300.5           Passing Yards Allowed         23         6         149.5           Passing Yards Allowed         23         4 <td>Blocked Punts</td> <td>_</td> <td>_</td> <td>_</td>	Blocked Punts	_	_	_
Defensive TDs         9         2         1           Fewest Penalties         3         1         5           Fewest Penalty Yards         10         1         58           Fewest Penalty Yards/Gm         10         1         29.0           First Downs Offense         46         5         34           First Downs Defense         48         7         46           Fumbles Lost         43         7         1           Fumbles Recovered         20         5         2           Kickoff Return Defense         64         4         19.33           Kickoff Return Defense         64         4         11.0           Net Punting         38         2         41.8           Passing Yards Allowed         23         6         149.5           Passing Yards Allowed         23         6         149.5           Passing Yards/Completion         45 </td <td>Blocked Punts Allowed</td> <td>1</td> <td>1</td> <td>0</td>	Blocked Punts Allowed	1	1	0
Defensive TDs         9         2         1           Fewest Penalties         3         1         5           Fewest Penalties/Gm         2         1         2.5           Fewest Penalty Yards         10         1         58           Fewest Penalty Yards/Gm         10         1         29.0           First Downs Offense         46         5         34           First Downs Defense         48         7         46           Fumbles Lost         43         7         1           Fumbles Recovered         20         5         2           Kickoff Return Defense         64         4         19.33           Kickoff Return Defense         64         4         19.33           Kickoff Returns         6         1         41.0           Net Punting         38         2         41.8           Passes Had Intercepted         -         -         -           Passing Offense         25         4         300.5           Passing Yards Allowed         23         6         149.5           Passing Yards Allowed         23         6         149.5           Passing Yards/Completion         45         8	Completion Pct	13	2	.719
Fewest Penalty Yards         2         1         2.5           Fewest Penalty Yards         10         1         58           Fewest Penalty Yards/Gm         10         1         29.0           First Downs Offense         46         5         34           First Downs Defense         48         7         46           Fumbles Lost         43         7         1           Fumbles Recovered         20         5         2           Kickoff Return Defense         64         4         19.33           Kickoff Return Defense         64         4         19.33           Kickoff Return Defense         6         1         41.0           Net Punting         38         2         41.8           Passes Had Intercepted         1         0         0           Passes Intercepted         -         -         -           Passing Yards Allowed         23         6         <		9	2	1
Fewest Penalty Yards 10 1 29.0 First Downs Offense 46 5 34 First Downs Defense 48 7 46 Fumbles Lost 43 7 1 Fumbles Recovered 20 5 2 Kickoff Return Defense 64 4 19.33 Kickoff Returns 6 1 41.0 Net Punting 38 2 41.8 Passes Had Intercepted 1 1 0 Passes Intercepted	Fewest Penalties	3	1	5
Fewest Penalty Yards         10         1         58           Fewest Penalty Yards/Gm         10         1         29.0           First Downs Offense         46         5         34           First Downs Defense         48         7         46           Fumbles Lost         43         7         1           Fumbles Recovered         20         5         2           Kickoff Return Defense         64         4         19.33           Kickoff Return Defense         6         1         41.0           Net Punting         38         2         41.8           Passing Yards Allowed         1         1         0           Passing Yards Allowed         23         6         149.5           Passing Yards/Completion         45         8         13.07           Punt Return Defense         82         9         6.0           Punt Return Defense	Fewest Penalties/Gm	2	1	2.5
Fewest Penalty Yards/Gm         10         1         29.0           First Downs Offense         46         5         34           First Downs Defense         48         7         46           Fumbles Lost         43         7         1           Fumbles Recovered         20         5         2           Kickoff Return Defense         64         4         19.33           Kickoff Returns         6         1         41.0           Net Punting         38         2         41.8           Passing Mards Allowed         1         1         0           Passes Intercepted         -         -         -         -           Passing Offense         25         4         300.5         2           Passing Yards Allowed         23         6         149.5         3           Passing Yards/Completion         45         8         13.07           Punt Return Defense         82         9         6.0           Punt Return Defense         41         5         .750           Red Zone Defense         1         1         1.000           Red Zone Offense         1         1         1.000           Rushing D	•	10	1	58
First Downs Offense         46         5         34           First Downs Defense         48         7         46           Fumbles Lost         43         7         1           Fumbles Recovered         20         5         2           Kickoff Return Defense         64         4         19.33           Kickoff Returns         6         1         41.0           Net Punting         38         2         41.8           Passing Method         38         2         41.8           Passes Had Intercepted         1         1         0           Passes Intercepted         -         -         -           Passing Offense         25         4         300.5           Passing Vards Allowed         23         6         149.5           Passing Yards Allowed         23         2         24.0           Punt Return Defense         41         5<	,		1	29.0
Fumbles Lost         43         7         1           Fumbles Recovered         20         5         2           Kickoff Return Defense         64         4         19.33           Kickoff Returns         6         1         41.0           Net Punting         38         2         41.8           Passes Had Intercepted         1         1         0           Passes Intercepted         -         -         -           Passing Offense         25         4         300.5           Passing Yards Allowed         23         6         149.5           Passing Yards/Completion         45         8         13.07           Punt Return Defense         82         9         6.0           Punt Return Defense         82         9         6.0           Punt Returns         5         2         24.0           Red Zone Defense         41         5         .750           Red Zone Offense         1         1         1.000           Rushing Defense         53         4         117.5           Rushing Offense         71         9         161.5           Sacks Allowed         18         3         1.0	, ,	46	5	34
Fumbles Recovered         20         5         2           Kickoff Return Defense         64         4         19.33           Kickoff Returns         6         1         41.0           Net Punting         38         2         41.8           Passes Had Intercepted         1         1         0           Passes Intercepted         -         -         -         -           Passing Offense         25         4         300.5           Passing Yards Allowed         23         6         149.5           Passing Yards/Completion         45         8         13.07           Punt Return Defense         82         9         6.0           Punt Return Defense         82         9         6.0           Punt Returns         5         2         24.0           Red Zone Defense         41         5         .750           Red Zone Offense         1         1         1.000           Rushing Defense         71         9         161.5           Sacks Allowed         18         3         1.0           Scoring Defense         34         2         15.0           Scoring Offense         16         3	First Downs Defense	48	7	46
Kickoff Return Defense       64       4       19.33         Kickoff Returns       6       1       41.0         Net Punting       38       2       41.8         Passes Had Intercepted       1       1       0         Passes Intercepted       -       -       -         Passing Offense       25       4       300.5         Passing Yards Allowed       23       6       149.5         Passing Yards/Completion       45       8       13.07         Punt Return Defense       82       9       6.0         Punt Returns       5       2       24.0         Red Zone Defense       41       5       .750         Red Zone Offense       1       1       1.000         Rushing Defense       53       4       117.5         Rushing Offense       71       9       161.5         Sacks Allowed       18       3       1.0         Scoring Defense       16       3       45.5         Tackles for Loss Allowed       49       6       5.0         Team Passing Efficiency       28       4       166.22         Team Passing Efficiency Defense       41       6       11	Fumbles Lost	43	7	1
Kickoff Returns         6         1         41.0           Net Punting         38         2         41.8           Passes Had Intercepted         1         1         0           Passes Intercepted         -         -         -           Passing Offense         25         4         300.5           Passing Yards Allowed         23         6         149.5           Passing Yards/Completion         45         8         13.07           Punt Return Defense         82         9         6.0           Punt Returns         5         2         24.0           Red Zone Defense         41         5         .750           Red Zone Offense         1         1         1.000           Rushing Defense         53         4         117.5           Rushing Offense         71         9         161.5           Sacks Allowed         18         3         1.0           Scoring Defense         16         3         45.5           Tackles for Loss Allowed         49         6         5.0           Team Passing Efficiency         28         4         166.22           Team Passing Efficiency Defense         41	Fumbles Recovered	20	5	2
Net Punting         38         2         41.8           Passes Had Intercepted         1         1         0           Passes Intercepted         -         -         -           Passing Offense         25         4         300.5           Passing Yards Allowed         23         6         149.5           Passing Yards/Completion         45         8         13.07           Punt Return Defense         82         9         6.0           Punt Returns         5         2         24.0           Red Zone Defense         41         5         .750           Red Zone Offense         1         1         1.000           Rushing Defense         53         4         117.5           Rushing Offense         71         9         161.5           Sacks Allowed         18         3         1.0           Scoring Defense         16         3         45.5           Tackles for Loss Allowed         49         6         5.0           Team Passing Efficiency         28         4         166.22           Team Passing Efficiency Defense         41         6         112.53           Team Sacks         -         - </td <td>Kickoff Return Defense</td> <td>64</td> <td>4</td> <td>19.33</td>	Kickoff Return Defense	64	4	19.33
Passes Had Intercepted         1         1         0           Passes Intercepted         -         -         -           Passing Offense         25         4         300.5           Passing Yards Allowed         23         6         149.5           Passing Yards/Completion         45         8         13.07           Punt Return Defense         82         9         6.0           Punt Returns         5         2         24.0           Red Zone Defense         41         5         .750           Red Zone Offense         1         1         1.000           Rushing Defense         53         4         117.5           Rushing Offense         71         9         161.5           Sacks Allowed         18         3         1.0           Scoring Offense         16         3         45.5           Tackles for Loss Allowed         49         6         5.0           Team Passing Efficiency         28         4         166.22           Team Passing Efficiency Defense         41         6         112.53           Team Sacks         -         -         -           Team Tackles for Loss         99	Kickoff Returns	6	1	41.0
Passes Had Intercepted         1         1         0           Passes Intercepted         -         -         -           Passing Offense         25         4         300.5           Passing Yards Allowed         23         6         149.5           Passing Yards/Completion         45         8         13.07           Punt Return Defense         82         9         6.0           Punt Returns         5         2         24.0           Red Zone Defense         41         5         .750           Red Zone Offense         1         1         1.000           Rushing Defense         53         4         117.5           Rushing Offense         71         9         161.5           Sacks Allowed         18         3         1.0           Scoring Offense         34         2         15.0           Scoring Offense         16         3         45.5           Tackles for Loss Allowed         49         6         5.0           Team Passing Efficiency         28         4         166.22           Team Passing Efficiency Defense         41         6         112.53           Team Sacks         - <td< td=""><td>Net Punting</td><td>38</td><td>2</td><td>41.8</td></td<>	Net Punting	38	2	41.8
Passes Intercepted         -         -         -           Passing Offense         25         4         300.5           Passing Yards Allowed         23         6         149.5           Passing Yards/Completion         45         8         13.07           Punt Return Defense         82         9         6.0           Punt Returns         5         2         24.0           Red Zone Defense         41         5         .750           Red Zone Offense         1         1         1.000           Rushing Defense         53         4         117.5           Rushing Offense         71         9         161.5           Sacks Allowed         18         3         1.0           Scoring Defense         34         2         15.0           Scoring Offense         16         3         45.5           Tackles for Loss Allowed         49         6         5.0           Team Passing Efficiency         28         4         166.22           Team Passing Efficiency Defense         41         6         112.53           Team Sacks         -         -         -           Team Tackles for Loss         99 <td< td=""><td>Passes Had Intercepted</td><td>1</td><td>1</td><td>0</td></td<>	Passes Had Intercepted	1	1	0
Passing Offense         25         4         300.5           Passing Yards Allowed         23         6         149.5           Passing Yards/Completion         45         8         13.07           Punt Return Defense         82         9         6.0           Punt Returns         5         2         24.0           Red Zone Defense         41         5         .750           Red Zone Offense         1         1         1.000           Rushing Defense         53         4         117.5           Rushing Offense         71         9         161.5           Sacks Allowed         18         3         1.0           Scoring Defense         34         2         15.0           Scoring Offense         16         3         45.5           Tackles for Loss Allowed         49         6         5.0           Team Passing Efficiency         28         4         166.22           Team Passing Efficiency Defense         41         6         112.53           Team Sacks         -         -         -           Team Tackles for Loss         99         9         4.5           Time of Possession         61	Passes Intercepted	_	-	-
Passing Yards/Completion       45       8       13.07         Punt Return Defense       82       9       6.0         Punt Returns       5       2       24.0         Red Zone Defense       41       5       .750         Red Zone Offense       1       1       1.000         Rushing Defense       53       4       117.5         Rushing Offense       71       9       161.5         Sacks Allowed       18       3       1.0         Scoring Defense       34       2       15.0         Scoring Offense       16       3       45.5         Tackles for Loss Allowed       49       6       5.0         Team Passing Efficiency       28       4       166.22         Team Passing Efficiency Defense       41       6       112.53         Team Sacks       -       -       -         Team Tackles for Loss       99       9       4.5         Time of Possession       61       9       30.08         Total Offense       39       7       462.0         Turnover Margin       43       5       0.5         Turnovers Gained       76       9       2 <td>Passing Offense</td> <td>25</td> <td>4</td> <td>300.5</td>	Passing Offense	25	4	300.5
Punt Return Defense         82         9         6.0           Punt Returns         5         2         24.0           Red Zone Defense         41         5         .750           Red Zone Offense         1         1         1.000           Rushing Defense         53         4         117.5           Rushing Offense         71         9         161.5           Sacks Allowed         18         3         1.0           Scoring Defense         34         2         15.0           Scoring Offense         16         3         45.5           Tackles for Loss Allowed         49         6         5.0           Team Passing Efficiency         28         4         166.22           Team Passing Efficiency Defense         41         6         112.53           Team Sacks         -         -         -           Team Tackles for Loss         99         9         4.5           Time of Possession         61         9         30.08           Total Defense         23         2         267.0           Total Offense         39         7         462.0           Turnover Margin         43         5	Passing Yards Allowed	23	6	149.5
Punt Returns         5         2         24.0           Red Zone Defense         41         5         .750           Red Zone Offense         1         1         1.000           Rushing Defense         53         4         117.5           Rushing Offense         71         9         161.5           Sacks Allowed         18         3         1.0           Scoring Defense         34         2         15.0           Scoring Offense         16         3         45.5           Tackles for Loss Allowed         49         6         5.0           Team Passing Efficiency         28         4         166.22           Team Passing Efficiency Defense         41         6         112.53           Team Sacks         -         -         -           Team Tackles for Loss         99         9         4.5           Time of Possession         61         9         30.08           Total Defense         23         2         267.0           Total Offense         39         7         462.0           Turnover Margin         43         5         0.5           Turnovers Gained         76         9 <td< td=""><td>Passing Yards/Completion</td><td>45</td><td>8</td><td>13.07</td></td<>	Passing Yards/Completion	45	8	13.07
Red Zone Defense         41         5         .750           Red Zone Offense         1         1         1.000           Rushing Defense         53         4         117.5           Rushing Offense         71         9         161.5           Sacks Allowed         18         3         1.0           Scoring Defense         34         2         15.0           Scoring Offense         16         3         45.5           Tackles for Loss Allowed         49         6         5.0           Team Passing Efficiency         28         4         166.22           Team Passing Efficiency Defense         41         6         112.53           Team Sacks         -         -         -           Team Tackles for Loss         99         9         4.5           Time of Possession         61         9         30:08           Total Defense         23         2         267.0           Total Offense         39         7         462.0           Turnover Margin         43         5         0.5           Turnovers Gained         76         9         2	Punt Return Defense	82	9	6.0
Red Zone Offense         1         1         1.000           Rushing Defense         53         4         117.5           Rushing Offense         71         9         161.5           Sacks Allowed         18         3         1.0           Scoring Defense         34         2         15.0           Scoring Offense         16         3         45.5           Tackles for Loss Allowed         49         6         5.0           Team Passing Efficiency         28         4         166.22           Team Passing Efficiency Defense         41         6         112.53           Team Sacks         -         -         -         -           Team Tackles for Loss         99         9         4.5           Time of Possession         61         9         30.08           Total Defense         23         2         267.0           Total Offense         39         7         462.0           Turnover Margin         43         5         0.5           Turnovers Gained         76         9         2	Punt Returns	5	2	24.0
Rushing Defense       53       4       117.5         Rushing Offense       71       9       161.5         Sacks Allowed       18       3       1.0         Scoring Defense       34       2       15.0         Scoring Offense       16       3       45.5         Tackles for Loss Allowed       49       6       5.0         Team Passing Efficiency       28       4       166.22         Team Passing Efficiency Defense       41       6       112.53         Team Sacks       -       -       -       -         Team Tackles for Loss       99       9       4.5         Time of Possession       61       9       30:08         Total Defense       23       2       267.0         Total Offense       39       7       462.0         Turnover Margin       43       5       0.5         Turnovers Gained       76       9       2	Red Zone Defense	41	5	. <i>7</i> 50
Rushing Offense       71       9       161.5         Sacks Allowed       18       3       1.0         Scoring Defense       34       2       15.0         Scoring Offense       16       3       45.5         Tackles for Loss Allowed       49       6       5.0         Team Passing Efficiency       28       4       166.22         Team Passing Efficiency Defense       41       6       112.53         Team Sacks       -       -       -       -         Team Tackles for Loss       99       4.5       -       -       -         Time of Possession       61       9       30.08       - <t< td=""><td>Red Zone Offense</td><td>1</td><td>1</td><td>1.000</td></t<>	Red Zone Offense	1	1	1.000
Sacks Allowed       18       3       1.0         Scoring Defense       34       2       15.0         Scoring Offense       16       3       45.5         Tackles for Loss Allowed       49       6       5.0         Team Passing Efficiency       28       4       166.22         Team Passing Efficiency Defense       41       6       112.53         Team Sacks       -       -       -         Team Tackles for Loss       99       9       4.5         Time of Possession       61       9       30:08         Total Defense       23       2       267.0         Total Offense       39       7       462.0         Turnover Margin       43       5       0.5         Turnovers Gained       76       9       2	Rushing Defense	53	4	11 <i>7</i> .5
Scoring Defense         34         2         15.0           Scoring Offense         16         3         45.5           Tackles for Loss Allowed         49         6         5.0           Team Passing Efficiency         28         4         166.22           Team Passing Efficiency Defense         41         6         112.53           Team Sacks         -         -         -           Team Tackles for Loss         99         9         4.5           Time of Possession         61         9         30:08           Total Defense         23         2         267.0           Total Offense         39         7         462.0           Turnover Margin         43         5         0.5           Turnovers Gained         76         9         2	Rushing Offense	<i>7</i> 1	9	161.5
Scoring Offense       16       3       45.5         Tackles for Loss Allowed       49       6       5.0         Team Passing Efficiency       28       4       166.22         Team Passing Efficiency Defense       41       6       112.53         Team Sacks       -       -       -         Team Tackles for Loss       99       9       4.5         Time of Possession       61       9       30:08         Total Defense       23       2       267.0         Total Offense       39       7       462.0         Turnover Margin       43       5       0.5         Turnovers Gained       76       9       2	Sacks Allowed	18	3	1.0
Tackles for Loss Allowed       49       6       5.0         Team Passing Efficiency       28       4       166.22         Team Passing Efficiency Defense       41       6       112.53         Team Sacks       -       -       -         Team Tackles for Loss       99       9       4.5         Time of Possession       61       9       30:08         Total Defense       23       2       267.0         Total Offense       39       7       462.0         Turnover Margin       43       5       0.5         Turnovers Gained       76       9       2	Scoring Defense	34	2	15.0
Team Passing Efficiency       28       4       166.22         Team Passing Efficiency Defense       41       6       112.53         Team Sacks       -       -       -         Team Tackles for Loss       99       9       4.5         Time of Possession       61       9       30:08         Total Defense       23       2       267.0         Total Offense       39       7       462.0         Turnover Margin       43       5       0.5         Turnovers Gained       76       9       2	Scoring Offense	16	3	45.5
Team Passing Efficiency Defense       41       6       112.53         Team Sacks       -       -       -         Team Tackles for Loss       99       9       4.5         Time of Possession       61       9       30:08         Total Defense       23       2       267.0         Total Offense       39       7       462.0         Turnover Margin       43       5       0.5         Turnovers Gained       76       9       2	Tackles for Loss Allowed	49	6	5.0
Team Sacks         -         -         -           Team Tackles for Loss         99         9         4.5           Time of Possession         61         9         30:08           Total Defense         23         2         267.0           Total Offense         39         7         462.0           Turnover Margin         43         5         0.5           Turnovers Gained         76         9         2	Team Passing Efficiency	28	4	166.22
Team Tackles for Loss         99         9         4.5           Time of Possession         61         9         30:08           Total Defense         23         2         267.0           Total Offense         39         7         462.0           Turnover Margin         43         5         0.5           Turnovers Gained         76         9         2	Team Passing Efficiency Defense	41	6	112.53
Time of Possession         61         9         30:08           Total Defense         23         2         267:0           Total Offense         39         7         462:0           Turnover Margin         43         5         0.5           Turnovers Gained         76         9         2	Team Sacks	-	-	-
Total Defense         23         2         267.0           Total Offense         39         7         462.0           Turnover Margin         43         5         0.5           Turnovers Gained         76         9         2	Team Tackles for Loss	99	9	4.5
Total Offense         39         7         462.0           Turnover Margin         43         5         0.5           Turnovers Gained         76         9         2	Time of Possession	61	9	30:08
Turnover Margin         43         5         0.5           Turnovers Gained         76         9         2	Total Defense	23	2	267.0
Turnovers Gained 76 9 2	Total Offense	39	7	462.0
	Turnover Margin	43	5	0.5
Turnovers Lost 10 1 1	Turnovers Gained	76	9	2
	Turnovers Lost	10	1	1

		NCAA	C-USA	
Player	Category	Rank	Rank	Value
Hunter Duplessis	Field Goal Pct	1	1	1.000
Sheldon Jones	Punt Return TDs	1	1	1
Hunter Duplessis	Field Goals/Gm	2	1	3.0
Sheldon Jones	Punt Returns	2	1	24.0
Lamonte McDougle	Fumbles Recovered	6	2	1
Charles Wiley	Fumbles Recovered	6	2	1
Hunter Duplessis	Scoring	12	2	14.0
Hunter Duplessis	Total Points Scored	12	2	28
Zakhari Franklin	Receiving Yards/Gm	13	3	116.0
Zakhari Frankin	Receptions/Gm	16	3	7.0
Zakhari Franklin	Receiving TDs	17	3	2
Zakhari Franklin	Receiving Yards	18	4	232
Clifford Chattman	Forced Fumbles/Gm	19	3	0.5
Rashad Wisdom	Forced Fumbles/Gm	19	3	0.5
Frank Harris	Completion Pct	20	2	.702
Sheldon Jones	Combined Kick Returns	30	1	96
* only top-30 NCAA re	ankings listed			

#### **QB ROOM LOADED WITH STARTING EXPERIENCE**

UTSA is in rare company when it comes to the experience found in the quarterback room. The Roadrunners are one of only 15 teams with three or more QBs who have started an FBS game. Frank Harris has started 16 games under center during his UTSA career, while Josh Adkins made 20 starts at New Mexico State before transferring to UTSA prior to a 2020 campaign that saw him make one start for the Roadrunners. Lowell Narcisse has earned the starting nod in eight contests over the last three seasons as a Roadrunner.

## **OVERCOMING ADVERSITY**

UTSA quarterback Frank Harris has overcome a series of challenging setbacks due to injury over the past half-decade to emerge as one of the top dual threats in the nation, as he has been named to preseason watch lists for the Davey O'Brien National Quarterback and Manning Awards. The lefthander has battled back from two knee injuries, including one that knocked him out for the entire 2018 season, and a shoulder injury that ended his 2019 campaign after four games to appear in 16 contests with 15 starts. He opened this season by throwing for 280 yards and a touchdown on 20of-32 passing, and he also ran for 33 yards and a score to help UTSA score a 37-30 road victory over Illinois. He followed that outing by completing 13 of 15 passes for 118 yards in the 54-0 rout of Lamar. The Schertz Clemens High School product has completed 258 of 388 passes for 2,514 yards and 16 touchdowns as a Roadrunner. He currently owns UTSA's career record for completion percentage (.667), while he ranks third all-time in passing yards, passing touchdowns and passing efficiency (130.4). An honorable mention all-conference selection a season ago, Harris played in 11 contests and drew 10 starts, setting the program's single-season standard by completing 63.6% (159-250) of his passes for 1,630 yards and 12 TDs while also rushing for 528 yards and nine scores on 95 carries.

#### **DYNAMIC DUO**

Joshua Cephus and Zakhari Franklin have paired up since 2019 to give UTSA a dynamic receiving duo, and they have made their presence known so far this season. Franklin racked up a career-best 155 receiving yards — the secondbest single-game total in school history — and a touchdown on a game-high 10 catches in the 37-30 season-opening victory over Illinois. He followed that with four receptions for 77 yards and his second TD of the year. Franklin has caught a pass in all 21 career games and now has 101 receptions for 1,417 yards and 12 TDs. Last fall, the Biletnikoff Award preseason watch list member missed the first two games but then exploded into one of the league's top receiving threats, breaking UTSA single-season marks with 694 receiving yards, four 100-yard receiving games and 69.4 receiving yards per outing while collecting honorable mention all-league laurels. The Cedar Hill High School product also set a single-game mark with 12 receptions that resulted in 138 yards and two touchdowns against Army. Meanwhile, Cephus caught six passes for 73 yards against the Fighting Illini and followed that with six catches for 51 yards in the 54-0 shutout of Lamar. He now has 78 receptions for 824 yards in 26 career games as a Roadrunner. He started all 12 contests last year and tied UTSA's single-season record with 58 receptions. The Houston native racked up 547 receiving yards and five touchdowns and he had four or more catches in 10 contests en route to earning honorable mention All-Conference USA accolades.

## **EXPERIENCE UP FRONT**

UTSA boasts one of the most experienced offensive lines in the country. Entering this season, nine Roadrunners owned at least two starts, the second-best total in the country behind Minnesota's 10. Leading the way is the senior trio of Spencer Burford, Kevin Davis and Ahofitu Maka, who now have combined for 92 starts during their UTSA careers. Burford, a San Antonio Wagner graduate and member of the Outland Trophy watch list, has made 33 starts at both guard and tackle. Maka, a Hawaiian who appears on the watch list for the Polynesian College Football Player of the Year, has drawn 25 starts with all but one at center. Those two Roadrunners earned second-

team All-Conference USA accolades last fall after helping UTSA set school records for rushing yards (2,585), rushing yards per game (215.4), yards per rush (5.21) and rushing touchdowns (24). Davis a native of Angleton, Texas, leads all UTSA offensive linemen with 34 career starts, including 14 at center.

## **UTSA's Offensive Line Starts**

2 2
2
_
6
8
9
11
25
33
34

## WISDOM IN THE SECONDARY

UTSA safety Rashad Wisdom has emerged as one of the team leaders during his two-plus years on campus. One of seven Roadrunners who starred at Converse Judson High School, he has played in 26 games and drawn 24 starts at safety during his UTSA career. He has landed on preseason watch lists for the Chuck Bednarik and Jim Thorpe Awards after a sensational sophomore season that saw him earn first-team all-conference and Dave Campbell's Texas Football All-Texas College honors. Wisdom led the Roadrunners and ranked second in C-USA with 95 tackles and he picked off a league-high four passes, which tied the program's single-season record. He also recorded a team-best 60 solo stops, 2.5 tackles for loss, a pair of forced fumbles and a pass breakup in 2020 and he returned an interception 81 yards for a touchdown for his second career pick-six, which is tied atop the program's all-time list, in the 51-48 double-overtime victory against Texas State last September. He started off his third year as a Roadrunner by registering three tackles, forced a fumble and broke up a pass in UTSA's 37-30 season-opening victory over Illinois. He added three more stops despite playing less than a half in the 54-0 shutout of Lamar in his last outing. Wisdom's family captured the hearts of the UTSA football program and the San Antonio community over the past two years by sharing the story of Rashad's younger brother, Bryce, who was diagnosed with cancer in 2019 and passed away at the age of 17 in July 2020.

#### **RIQ THE FREAK**

Tariq Woolen's development into one of UTSA's starting cornerbacks is unique. The Fort Worth native, whose nickname is Rig, started his career as a wide receiver, catching 24 passes for 263 yards and a touchdown over his first two seasons. Late in his sophomore campaign, Woolen made the switch to the defensive side of the ball and posted a pair of tackles as a cornerback in the season finale against Louisiana Tech. Prior to the 2020 campaign, Woolen decided to make the position change permanent. That decision paid off as he has emerged as one of the team's top defensive backs with 35 tackles, 2.5 tackles for loss, five pass breakups and an interception in 2020. Earlier this year, he made Bruce Feldman's annual Freaks List, landing at the No. 6 spot out of 101 college football players after turning in eye-opening numbers during summer strength and conditioning testing. He leaped 11 feet, five inches in the broad jump and clocked a time of 4.34 second in the 40yard dash, in which he hit 23.33 miles per hour. Woolen started off his senior season with a bang, recording a career-high nine tackles and a PBU in the 37-30 road triumph over Illinois. He added his second PBU of the year in the 54-0 shutout of Lamar last Saturday.

## **TACKLING MACHINE**

UTSA inside linebacker Trevor Harmanson has emerged as one of the team's top tacklers during his time as a Roadrunner. The Dickinson High School product transferred to UTSA in 2019 following one season at Blinn College, and he made an immediate impact with 48 tackles, including 8.5 behind

the line of scrimmage. He enjoyed a breakout season in 2020, earning honorable mention All-Conference USA accolades after ranking second on the team with 73 tackles, including nine TFL, to go along with seven quarterback hurries, three pass breakups, an interception, one forced fumble and a fumble recovery. Harmanson, a preseason all-league pick by Athlon Sports and Phil Steele, opened his 2021 campaign by tying for the team high with nine tackles, which included a team-best seven solo stops, in the 37-30 road win over Illinois. Despite playing less than a half in the 54-0 rout of Lamar, he tallied three stops in his last outing and now has 133 total tackles in 26 games as a Roadrunner.

## **EXPERIENCE ON THE EDGE**

UTSA boasts a ton of experience throughout its 2021 roster, especially at both outside linebacker positions. The defense made the switch to a 3-4 base alignment prior to the 2020 campaign and the dividends paid off, helping the Roadrunners lead the conference in sacks (25), tackles for loss (85), interceptions (11), takeaways (19) and turnover margin (+7) last fall. Most of that production returns this season. On one edge, a pair of super seniors are back at the "Will" spot in Charles Wiley and DeQuarius Henry. Wiley, a native of Stockbridge, Georgia, who transferred from Mississippi last year, earned honorable mention All-Conference USA accolades after posting 43 tackles, a team-high 10 tackles for loss, a pair of sacks and four quarterback hurries. Henry, a Houston native, owns 16.5 tackles for loss and 10 sacks in 41 career contests. On the other side at the "Sam" position, super senior Clarence Hicks and the Taylor brothers — senior Dadrian and sophomore Donyai — now boast a combined 18.5 stops behind the line of scrimmage and three interceptions during their careers.

#### **A WILY VETERAN**

UTSA outside linebacker Charles Wiley has emerged as one of the leaders on the defensive side of the ball. The super senior has registered five tackles including 1.5 tackles for loss through the first two contests. He also returned a fumble 44 yards for a touchdown in the second quarter of UTSA's 54-0 rout of Lamar, the program's first-ever shutout. Wiley's fumble return TD was the first in two seasons by a Roadrunner and it marked the third-longest fumble return in school annals. A native of Stockbridge, Wiley has piled up 105 tackles, including 23.5 behind the line of scrimmage, during his collegiate career with 48 stops and 11.5 TFL coming in his two seasons at UTSA.

## **D-LINE FACTORY**

In its short history, UTSA has made a name for itself by producing defensive linemen who have moved on to the professional ranks. Headlining that list is 2018 NFL first round draft pick Marcus Davenport, the 2017 Conference USA Defensive Player of the Year and a current member of the New Orleans Saints. Several current Roadrunners have their eyes on joining the likes of Davenport, Los Angeles Chargers defensive end Eric Banks, Ashaad Mabry, Jason Neill, Brian Price and Kevin Strong Jr., a third-year defensive lineman for the Detroit Lions. Leading the way is super senior Jaylon Haynes, a twotime honorable mention all-conference performer with 22.5 tackles for loss - tied for fourth on UTSA's career chart - and seven sacks in 39 career games. The Roadrunners' experienced line also includes super senior Lorenzo Dantzler, who earned honorable mention all-league recognition a year ago and boasts 20.5 TFL and nine sacks in 38 games as a Roadrunner. Brandon Matterson, a fourth-year player from San Antonio Brandeis High School, also made C-USA's honorable mention list in 2020 after recording 4.5 TFL and a pair of sacks.

## **DEPENDABLE DUPLESSIS**

UTSA place-kicker Hunter Duplessis has emerged as a dependable option with his right leg. A member of the Lou Groza Award preseason watch list, he started his super senior season by making all three field-goal attempts and going 4 for 4 on extra points in the 37-30 road win over Illinois and he was named Conference USA Special Teams Player of the Week. He turned in

his second straight and fourth overall three-field-goal game after connecting from 46 yards twice and again from 41 in the 54-0 shutout of Lamar last Saturday, extending his streak to seven straight makes dating back to the 2020 SERVPRO First Responder Bowl. Duplessis now has made 32 career field goals — third in UTSA history — and 75 extra points, the second-best total in program annals, and his 171 career points rank second all-time. The San Antonio Cole High School product was a Phil Steele honorable mention All-American, Lou Groza semifinalist and first-team all-conference selection in 2020 after he made 17 of 20 field goals and 40 of 41 PATs, marks that both rank second on the school's single-season chart. Duplessis ranked ninth nationally in field goals made, 21 st in field-goal percentage (.850) and 25th in field goals per game (1.42), and he scored a UTSA-record 91 points. Also an excellent student, he was the 2020-21 C-USA Football Scholar Athlete of the Year, a C-USA All-Academic Team selection, a semifinalist for the William V. Campbell Trophy and a first-team CoSIDA Academic All-District honoree. Duplessis earned his bachelor's degree as a double major in cyber security and information systems, graduating with a 3.78 GPA in August 2020, and he currently is studying technology management in postgraduate work.

#### **PUNTER FROM DOWN UNDER**

In its short history, UTSA has developed consistent success in the punting game with the likes of Kristian Stern and Yannis Routsas, a 2017 Ray Guy Award semifinalist. Lucas Dean has emerged as the next in that strong punting lineage. A product of Prokick Australia and the first Roadrunner from Down Under, Dean has used an Australian Rules Football background to help provide UTSA with a weapon in the kicking game since his arrival on campus in 2019. As a true freshman, he averaged 40.8 yards on 65 punts and booted 12 of 50-plus yards. He also pinned opponents inside the 20-yard line 16 times and induced 28 fair catches. Dean provided guite the encore in 2020, shattering UTSA's single-season punting average record with a 46.0 mark to lead Conference USA and rank sixth nationally. A semifinalist for the Ray Guy Award, he was named C-USA Special Teams Player of the Year and a second-team All-American by the Sporting News. Dean registered 27 punts that pinned opponents inside the 20-yard line, including 15 inside the 10 and seven inside the 5, and he recorded 21 punts of 50-plus yards, including a career-best 67-yarder against Florida Atlantic, during his sophomore season. Dean opened his third season by averaging 44.2 yards on five punts with one inside the 20 and a long of 55 in the 37-30 road victory over Illinois. He did not have to punt in the 54-0 shutout of Lamar last Saturday. He is on this year's watch list for the Ray Guy Award and has been tabbed a preseason second-team All-American by the Sporting News.

## **DOWN TO THE WIRE**

UTSA is no stranger to close contests dating back to last season, as 10 of its last 14 have been one-score ballgames in the fourth quarter. In the season opener, UTSA held off Illinois 37-30 in a game that saw the Illini have a chance to tie things up with two throws into the end zone in the final seconds. The Roadrunners opened the 2020 campaign with a double-overtime decision at Texas State that saw the Bobcats rally to tie the score with 1:16 left to play before UTSA escaped with a 51-48 win after Hunter Duplessis' field goal in the second extra frame. UTSA's home opener versus Stephen F. Austin saw the Roadrunners storm out to a 17-0 advantage only to have the Lumberjacks climb back to within 17-10 until a Frank Harris touchdown run with 7:08 left to play secured a 24-10 victory. UTSA held a 37-29 fourthquarter lead over Middle Tennessee on Sept. 25 before a Blue Raiders score with 1:04 left on the clock made it a two-point contest. The pass attempt on the two-point try fell incomplete, sending UTSA to its first 3-0 start since 2017. On Oct. 3, the Roadrunners trailed UAB by a 21-6 count early in the final stanza before a Sincere McCormick touchdown dash pulled UTSA to within 21-13 with 10:31 remaining. In a road matchup with No. 15 BYU the following Saturday, the Roadrunners cut a 21-6 deficit to one score after a 32-yard TD pass from Lowell Narcisse to Zakhari Franklin early in the fourth. After the Cougars pushed their lead to 27-13 with 2:18 left to play, Narcisse

found Brennon Dingle for a 34-yard scoring connection that helped make it 27-20 with 1:17 left, but BYU held on for the win after recovering an onside kick. Against Army West Point, Franklin hauled in an 11-yard touchdown pass from Harris with 14:06 left to play to cut the deficit to 21-16, but the Black Knights answered with a TD of their own less than two minutes later to help seal a 28-16 win. UTSA rallied from a 13-point deficit with a pair of fourth-quarter touchdowns to pull out a 27-26 triumph over Louisiana Tech on Oct. 24 and held off Southern Miss by a 23-20 count on Nov. 21 in Hattiesburg, while the SERVPRO First Responder Bowl saw the Roadrunners erase a 24-7 deficit to No. 16 Louisiana and knot the score at 24-all early in the fourth quarter before a late Ragin' Cajuns touchdown proved to be the difference.

## **BROTHERLY DUOS**

UTSA has two sets of brothers on the 2021 roster in offensive lineman Kevin Davis and wide receiver Isaiah Davis, along with outside linebackers Dadrian and Donyai Taylor.

## A FOCUS ON RECRUITING TEXAS

UTSA's 112-man roster features 87 players — 78% — who hail from the state of Texas. The next-closest state is Louisiana with seven, while there are five players from Mississippi. California and Florida are considered home for three players apiece and two are from Georgia. UTSA has one player each from Iowa, Hawai'i, Tennessee and Virginia, while Lucas Dean is the first Roadrunner from Australia.

#### **KEEPING THEM HOME**

UTSA head coach Jeff Traylor and his staff have placed an emphasis on recruiting the city of San Antonio and surrounding area. The current roster includes 29 players from Greater San Antonio with a team-high seven hailing from perennial power Converse Judson High School.

## Player (High School)

Josh Adkins (Smithson Valley)

Rudy Aleman Jr. (Warren)

Brenden Brady (Steele)

Spencer Burford (Wagner)

Oscar Cardenas (Brandeis)

JayVeon Cardwell (Steele)

Cade Collenback (O'Connor)

Hunter Duplessis (Cole)

Frank Harris (Clemens)

Caden Holt (New Braunfels Canyon)

Jaden Jones (East Central)

Ethan Laing (Boerne Champion)

Caleb Lewis (Steele)

De'Anthony Lewis (Judson)

Frankie Martinez (East Central)

Brandon Matterson (Brandeis)

Sincere McCormick (Judson)

Trey Moore (Smithson Valley)

Xavier Player (Steele)

Jalen Rainey (Brandeis)

Jaren Randle (Johnson)

Robert Rigsby (Judson)

Justin Rodriguez (Johnson)

Daniel Santallana (East Central)

Kamron Scott (Judson)

Xavier Spencer (Judson)

Dre Spriggs (Harlan)

Julon Williams (Judson)

Rashad Wisdom (Judson)

#### **UTSA'S 210 TRIANGLE OF TOUGHNESS**

UTSA head coach Jeff Traylor has installed many new ideas, including his Culture Pillars: Integrity, Passion, Mental & Physical Toughness, Selfless and Perfect Effort. As part of that new culture, the players voted after fall camp on who would earn single-digit jersey numbers, a reward for representing mental and physical toughness on and off the field. The numbers 2, 1 and 0 — San Antonio's area code — were chosen for the players voted to represent the 210 Brand, the UTSA Triangle of Toughness. Below are the single-digit jersey numbers as voted by their teammates:

- 0 Frank Harris, Rashad Wisdom
- 1 Jaylon Haynes, Leroy Watson
- 2 Joshua Cephus, Charles Wiley
- 3 Sincere McCormick, Tariq Woolen
- 4 Zakhari Franklin, Antonio Parks
- 5 Brenden Brady, Hunter Duplessis
- 6 Lorenzo Dantzler
- 7 Dadrian Taylor
- 8 Josh Adkins, Jamal Ligon
- 9 Clarence Hicks

Trevor Harmanson also was voted into the single-digit group but elected to stay in No 15, while offensive linemen Spencer Burford, Makai Hart and Ahofitu Maka also received the necessary votes but cannot change to a single-digit number due to their position.

## LEADERSHIP COUNCIL ELECTED

UTSA has elected a Leadership Council made up of representatives from each position group.

Quarterbacks — Josh Adkins, Frank Harris

Running Backs — Brenden Brady, Sincere McCormick

Wide Receivers — Joshua Cephus

Tight Ends — Leroy Watson

Offensive Line — Spencer Burford, Ahofitu Maka

Defensive Line — Lorenzo Dantzler, Jaylon Haynes

Inside Linebackers — Jamal Ligon

Outside Linebackers (S) — Dadrian Taylor

Outside Linebackers (W) — Charles Wiley

Safeties — Rashad Wisdom

Cornerbacks — Ken Robinson

Special Teams — Myles Benning, Kelechi Nwachuku

Specialists — Hunter Duplessis

#### **UP NEXT**

UTSA will hit the road to face Memphis on Saturday, Sept. 25. Kickoff has been set for 2:30 p.m. and the game will be televised nationally on ESPNU.

## TRIANGLE OF TOUGHNESS PLAYERS OF THE WEEK

#### Offense

**Week 1:** Brenden Brady, Spencer Burford, Kevin Davis, Zakhari Franklin, Frank Harris, Terrell Haynes, Sincere McCormick

Week 2: Josh Adkins, Demetris Allen, Spencer Burford, Ahofitu Maka, Leroy Watson

#### Defense

Week 1: Jaylon Haynes, Charles Wiley, Tariq Woolen

Week 2: Clifford Chattman, Denzel Feaster, DeQuarius Henry, Jamal Ligon, Brandon Matterson, Lamonte McDougle, Asyrus Simon

#### **Special Teams**

Week 1: Caleb Cantrell, Kelechi Nwachuku

Week 2: Hunter Duplessis, Sheldon Jones, Dadrian Taylor

## « ON THE SIDELINE »

« UTSA COACHING STAFF SPEED CHART »



Jeff Traylor Head Coach



Barry Lunney Jr.
Offensive Coordinator/
Quarterbacks



Jess Loepp Co-Defensive Coordinator/Safeties



Rod Wright
Co-Defensive Coordinator/
Defensive Line



Tommy Perry Special Teams Coordinator



Matt Mattox Run Game Coordinator/ Offensive Line



Will Stein
Passing Game Coordinator/
Wide Receivers



Julian Griffin Running Backs



Nick Graham Cornerbacks

#### « IN THE BOOTH »



Kurt Traylor Tight Ends



Brad Sherrod Linebackers

## SCOUT TEAM PLAYERS OF THE WEEK

**Week 1:** JaCorey Hyder (Offense), Caden Holt (Defense), Justin Rodriguez (Special Teams) **Week 2:** Robert Rigsby (Offense), Caleb Lewis (Defense), Nate Hawkins (Special Teams)

## « UTSA FOOTBALL MEDIA POLICY »

The UTSA Athletics Communications Office assists members of the media with their coverage of all 17 Roadrunners sports by coordinating interviews and providing feature ideas, notes, statistics and any other information needed to cover the athletics department. Media members may check the UTSA Athletic's official website — goUTSA.com — for the latest information on all Roadrunners sports.

## **INTERVIEW POLICY**

All interviews with UTSA student-athletes and coaches must be arranged at least 24 hours in advance by contacting the Athletics Communications Office. Telephone interviews are available to the media on a "call-back" basis ONLY and at a time that is convenient for the interviewee. Contact information (i.e., cell phone numbers) for student-athletes and coaches WILL NOT be provided to the media.

## **MEDIA AVAILABILITY**

During the season, UTSA head coach Jeff Traylor will be available during a Monday media roundtable session. Coach Traylor and student-athletes will be available post-practice on Tuesdays and Wednesdays. All interview requests for the week should be made by 3 p.m. on Mondays.

#### PRACTICE POLICIES

UTSA football practices take place at the RACE practice fields on the Main Campus. Practices are closed during the season. Questions pertaining to practice schedules and specific media information regarding coverage for all other sports may be directed to Kyle Stephens and/or Brent Ingram.

## **POSTGAME PROCEDURES**

Following a brief cooling-off period, UTSA head coach Jeff Traylor and requested student-athletes will be made available for interviews via Zoom or in a socially distanced setting.

## **CREDENTIALS**

Media members may request credentials to cover UTSA's six home football games by visiting goUTSA.com/fbcredentials.

#### **CONFERENCE USA**

Conference USA provides digital media guides, notes, league statistics and standings, logos and video content online at conferenceusa.com. The football media relations contact is Jordan Stepp and he can be reached at (805) 551-8648 or jstepp@c-usa.org.

#### « WHO TO CONTACT »

Associate AD/Athletics Communications Kyle Stephens

cell: (210) 887-3636 email: kyle.stephens@utsa.edu

**Associate Athletics Communications Director Brent Ingram** 

cell: (210) 845-8651 email: brent.ingram@utsa.edu

## « ON THE INTERNET »

## goUTSA.com

The official website of UTSA Athletics is the home for all the football information you need. Schedules, results, rosters, bios, stats, releases, game notes and the 2019 media guide and supplement can be found here.

#### ConferenceUSA.com

The official website of Conference USA contains updated standings, results, schedules, stats, releases, notes and much more.

#### goblueraiders.com

The official website of UTSA's opponent this week.

## « FOLLOW UTSA ON SOCIAL MEDIA »

#### **UTSA Athletics**

f / UTSAAthletics

(**y**)@UTSAAthletics

@@UTSAAthletics

## **UTSA Football**

f /UTSAFTBL

(**y**)@UTSAFTBL

(🔰)@CoachTraylor

(@)@UTSAFTBL

# collegepressbox

collegepressbox is the official media website for Division I football. Access and download game notes, quotes, statistics, media guides, headshots, logos and more for all FBS schools, conferences, postseason games, awards and the College Football Playoff. For access, please register for an account at collegepressbox.com/register.

#### « UTSA ROADRUNNERS FOOTBALL WEEKLY SCHEDULE (SUBJECT TO CHANGE) » MONDAY, TUESDAY. WEDNESDAY. THURSDAY. FRIDAY. SATURDAY, SUNDAY. SEPT. 13 **SEPT. 14 SEPT. 15 SEPT. 16 SEPT. 17 SEPT. 18 SEPT. 19** Off Day Practice (closed) Practice (closed) Practice (closed) Practice (closed) **Game Day** Practice (closed) vs. Middle Tennessee 9:30 a.m. 9:30 a.m. 9:30 a.m. « No Media Availability » « No Media Availability » 5 p.m.; ESPN+ « No Media Availability » Media Roundtable with Coach Traylor & player Coach Traylor & player Postagme Interviews Jeff Travlor via Zoom interviews after practice interviews after practice Locker room closed, Coach Traylor & players available **Jeff Traylor Radio Show** in press conference after 7-8 p.m. 10-minute cooling off Ticket 760 AM period Sand Box (7280 UTSA Blvd)



## JEFF Traylor



Head Coach
Second Season
(Stephen F. Austin, '90)
@CoachTraylor

Introduced as UTSA head coach on Dec. 9, 2019, Jeff Traylor has had an immediate and positive impact on the program in a short period of time

The third head coach in school history, Traylor guided the Roadrunners to a 7-5 overall record, a runner-up finish in Conference USA's West Division with a 5-2 mark and an appearance in the 2020 SERVPRO First Responder Bowl in his first season at the helm. The seven wins are the most by a first-year UTSA head coach, while the Roadrunners notched the best overall and conference win totals since the 2013 team went 7-5 and 6-2. UTSA received votes in a national poll, collecting two votes for the Associated Press Top 25 following the 3-0 start, for the first time in program history during Traylor's debut campaign.

The 2020 season also saw the Roadrunners recognized with an unprecedented number of individual awards on both the conference and national levels.

Lucas Dean, Hunter Duplessis and Sincere McCormick received All-America accolades, while McCormick also was a finalist for the Earl Campbell Tyler Rose Award. Additionally, Duplessis (Campbell Trophy, Lou Groza Award) and McCormick (Doak Walker Award) were national award semifinalists, while Frank Harris made the Davey O'Brien QB Class of 2020. Dean was tabbed C-USA Special Teams Player of the Year and McCormick was named C-USA Offensive Player of the Year, while a total of 23 Roadrunners were recognized by the league's head coaches, including 19 as all-conference and four on the all-freshman team. The Roadrunners collected a program-record 11 C-USA Player of the Week certificates — seven more than any previous year — and a trio of national player of the week accolades in McCormick (Earl Campbell Tyler Rose National Player of the Week), Dean (Ray Guy Award Punter of the Week) and Rashad Wisdom (Jim Thorpe Award Player of the Week).

Traylor has 30 years of coaching experience including a highly successful 15-year career as head coach at Gilmer High School, where he led teams to three state championships and two state runner-up finishes and won more than 87% of his games, a winning percentage that ranks 10th all-time in Texas high school history.

Prior to coming to the Alamo City, the Gilmer native served as associate head coach and running backs coach for two seasons at Arkansas, where he helped sign the school's first top-20 recruiting class. Prior to that, he served in the same role at SMU for the 2017 season. He began his collegiate coaching career as the special teams coordinator and tight ends coach at Texas in 2015 before becoming the Longhorns' associate head coach for offense and wide receivers coach the following year.

Traylor's impact on the offense was felt immediately in his first season at Arkansas, as his running backs corps racked up 1,721 yards and 11 touchdowns in 2018. The unit was led by Rakeem Boyd, who rushed for more than 100 yards in three different SEC games, including a season-best 113 against Vanderbilt. The Houston Stratford High School product took over the starting tailback role in the fifth game of the season came and his most impressive stretch of the season came during a four-game stretch against Alabama, Ole Miss, Tulsa and Vanderbilt, as he topped the century mark three times and totaled 423 yards. His 102 yards against Alabama made him the first Arkansas running back to eclipse 100 yards against the Crimson Tide since Darren McFadden in 2007.

In Traylor's second season coaching the Arkansas running backs, Boyd rushed for 1,133 yards and eight touchdowns on 184 carries (6.2 avg.) to spearhead a ground game that accumulated 1,766 yards. Boyd topped 100 yards in five contests, including a season-best 185 and two

scores on just eight attempts against Western Kentucky. He also rushed for 100-plus against Portland State (114), Colorado State (122), Kentucky (134) and Mississippi (114).

Prior to his time at Arkansas, Traylor spent the 2017 season as associate head coach and running backs coach at SMU under Chad Morris. He also served as the Mustangs' interim coach before joining Morris' staff at Arkansas.

During his one year at SMU, Traylor's running backs piled up 2,223 yards on the ground. Three players rushed for 500-plus yards, with Xavier Jones leading the group at 1,075. The Mustangs topped the 200-yard mark on the ground six times, including a season-best 311 in a win against Arkansas State. SMU ranked in the top 20 nationally in several offensive categories, including 12th in scoring offense and 15th in total offense.

Prior to his time in Dallas, Traylor spent two seasons at Texas. He was the tight ends coach and special teams coordinator in 2015 and then the associate head for offense and wide receivers coach in 2016, when the Longhorns boasted the nation's No. 16-ranked offense that averaged 491.3 yards per game. During his time as the lead recruiter, he helped the Longhorns sign the No. 7-ranked recruiting class in the country in backto-back years and was named Scout.com's Big 12 Recruiter of the Year. He recruited punter Michael Dickson, who went on to earn multiple All-America honors, win Big 12 Conference Special Teams Player of the Year in 2016 and 2017 as well as the 2017 Ray Guy Award, and currently punts for the Seattle Seahawks.

Traylor built his hometown program into a prep powerhouse during his 15-year tenure leading the Buckeyes.

A four-time Texas High School Coach of the Year, he posted a 175-26 record (.871 winning percentage) and led Gilmer to five state championship game appearances, three state titles (2004, '09, '14) and 12 district crowns. The Buckeyes turned in a pair of perfect 16-0 seasons, won 10-or-more games 11 times and registered seven 13-win seasons and three 15-win campaigns during his career.

In 2014, his undefeated Class 4A Division II state championship team boasted one of the most prolific offenses in Texas prep history. Gilmer scored 950 points, the second-most in state history, averaging 59.4 points and 536.1 yards over the 16-game season. The Buckeyes topped 60 points nine times, including two 80-point performances. Gilmer also averaged 536.1 total yards per game (8,577 yards) behind a balanced 293.9 passing yards and 242.1 rushing yards per contest. The defense was equally dominant, allowing only 276 points (17.3) with five single-digit efforts and two shutouts, while recording 23 interceptions and forcing 17 fumbles. Gilmer closed out the season with a win over West Orange-Stark and had eight different players earn 4A All-State honors from either the Associated Press or Texas Sports Writers Association.

Gilmer's two other state titles under Traylor both came in Class 3A in 2004 (Division II) and 2009 (Division I), before the change in class structure in Texas high school football moved the school into 4A. After 15 years on its sidelines, Gilmer renamed Buckeye Stadium to Jeff Traylor Stadium to honor his successful career.

Inducted into the East Texas Coaches Association Hall of Honor in 2019, Traylor has received numerous coaching honors, including being named Coach of the Decade (2000s) by the Tyler Morning Telegraph. He is a 12-time District Coach of the Year, four-time East Texas Coach of the Year and a four-time Ted Jeffries Award winner. He has received the Carl Padilla Coach of the Year, KYKX Coach of the Year and Old Coach Network Coach of the Year awards twice each.

Traylor began his coaching career as an assistant coach at Big Sandy High School in 1990-93 before a seven-year stint (1994-2000) at Jacksonville High School where he served as passing coordinator, defensive backs coach, receivers coach and special teams coordinator. There, he helped coach future NFL quarterbacks Josh McCown and Luke McCown and former Texas A&M standout signal-caller Randy McCown.

A 1986 graduate of Gilmer High School, Traylor earned both undergraduate (1990) and graduate (2002) degrees in education from Stephen F. Austin while playing football as a walk-on.

He and his wife, Cari, have three children: Jordan, Jacob and Jaci.

## «2021 UTSA ROSTER»

ALPHABETICAL	
Name	#
Josh Adkins	8
Rudy Aleman Jr.	<i>7</i> 1
Demetris Allen	<i>7</i> 3
Ernesto Almaraz	64
Kevorian Barnes	31
Walker Baty	97
Trumane Bell II	49
Myles Benning	37
Sean Berry	36
Tre'Von Bradley	81
Brenden Brady	5
Brandon Brown	90
Spencer Burford	74
Caleb Cantrell	53
Oscar Cardenas	84
JayVeon Cardwell	16
Joshua Cephus	2
Clifford Chattman	
	10
De'Corian Clark	88
Christian Clayton	95
Gregory Clayton Jr.	83
Kaedric Cobbs	17
Cade Collenback	52
Ke'Chawn Compton	45
<u>Je'Vaun Dabon</u>	28
B.J. Daniels	33
Lorenzo Dantzler	6
Isaiah Davis	14
Kevin Davis	61
Lucas Dean	35
Dan Dishman	80
Hunter Duplessis	5
Kyle Eaves	29
Denzel Feaster	20
Zakhari Franklin	4
Jalyn Galmore	<u> </u>
Karch Gardiner	32
Ronnie Garza	79
River Gordon	72
Peter Gray	86
Dywan Griffin	14
De'Marco Guidry	41
Ronald Gurley	35
Trevor Harmanson	15
Frank Harris	0
Makai Hart	77
Nate Hawkins	37
Jaylon Haynes	1
Terrell Haynes	58
DeQuarius Henry	45
Clarence Hicks	9
Caden Holt	32
Allen Horace II	16
JaCorey Hyder	34
Malik Jones	18

NUMERICAL	ROSTER

#	Name	Pos.	Ht.	Wt.	YrExp.	Hometown (High School/Previous School[s])
0	Frank Harris	QB	6-0	200	Sr2L	Schertz, Texas (Clemens HS)
0	Rashad Wisdom	S	5-9	205	Jr2L	Converse, Texas (Judson HS)
1	Jaylon Haynes	DL TE	6-2 6-5	300	Sr4L	Wharton, Texas (Wharton HS) Snellville, Ga. (Shiloh HS/Hutchinson [Kan.] CC)
1	Leroy Watson  Joshua Cephus	WR	6-3	275 190	Sr2L Jr2L	Houston, Texas (Dekaney HS)
2	Charles Wiley	OLB	6-3	255	Sr1L	Stockbridge, Ga. (Stockbridge HS/Mississippi)
3	Sincere McCormick	RB	5-9	205	Jr2L	Converse, Texas (Judson HS)
3	Taria Woolen	CB	6-4	205	Sr3L	Fort Worth, Texas (Arlington Heights HS)
4	Zakhari Franklin	WR	6-1	185	Jr2L	Cedar Hill, Texas (Cedar Hill HS)
4	Antonio Parks	S	5-8	190	Sr2L	Reserve, La. (East St. John HS/Arizona)
5	Brenden Brady	RB	5-11	215	Sr3L	Cibolo, Texas (Steele HS)
5	Hunter Duplessis	PK/P	5-9	190	Sr3L	San Antonio, Texas (Cole HS)
6	Lorenzo Dantzler	DL	6-1	260	Sr3L	Starkville, Miss. (Starkville HS/East Mississippi CC)
7	Dadrian Taylor	OLB	5-11	175	Sr3L	Shiner, Texas (Shiner HS)
8	Josh Adkins	QB	6-2	220	Sr1L	Bulverde, Texas (Smithson Valley HS/New Mexico State)
8	Jamal Ligon	ILB	6-2	220	So1L	Tyler, Texas (Lee HS)
9	Clarence Hicks	OLB	6-2	225	Sr2L	Pensacola, Fla. (Pine Forest HS/Hutchinson [Kan.] CC)
10	Clifford Chattman	S	6-5	190	SrTR	New Orleans, La. (McDonogh 35 HS/Texas A&M)
10	Lowell Narcisse	QB	6-2	255	Sr2L	Vacherie, La. (St. James HS/LSU/Mississippi Gulf Coast CC)
11	Kelechi Nwachuku	S	6-0	210	Jr2L	McAllen, Texas (Memorial HS)
11	Tykee Ogle-Kellogg	WR	6-5	200	Jr2L	Alcoa, Tenn. (Alcoa HS)
12	Eddie Lee Marburger	QB	6-1	205	FrHS	McAllen, Texas (Sharyland Pioneer HS)
12	Donyai Taylor	OLB	6-1	205	So1L	Shiner, Texas (Shiner HS)
13	Sheldon Jones	WR	5-9	160	Sr3L	New Orleans, La. (Warren Easton HS)
13	Jahmal Sam	S	5-9	185	So1L	New Orleans, La. (Warren Easton HS)
14	Isaiah Davis	WR	6-1	195	So1L	El Paso, Texas (Pebble Hills HS)
14	Dywan Griffin	СВ	5-11	180	Jr2L	New Orleans, La. (Landry-Walker HS)
15	Trevor Harmanson	ILB	6-3	225	Sr2L	Dickinson, Texas (Dickinson HS/Blinn CC)
15	Cade Stoever	WR	5-10	190	Jr1L	Wimberley, Texas (Wimberley HS)
16	JayVeon Cardwell	CB	5-11	195	Jr1L	Cibolo, Texas (Steele HS/Oklahoma State)
16	Allen Horace II	<u>TE</u>	6-4	250	So1L	Crockett, Texas (Crockett HS)
16	Dru Prox	ILB	6-2	225	SrTR	Kaufman, Texas (Kaufman HS/Kansas)
17	Kaedric Cobbs	RB	5-10	210	So1L	Denton, Texas (Guyer HS)
17	Asyrus Simon	DL	6-4	265	So1L	Humble, Texas (Atascocita HS)
18	Malik Jones	OLB	6-2	190	SoTR	Grenada, Miss. (Grenada HS/Mississippi Gulf Coast CC)
18 19	Cam Peters Julon Williams	QB WR	6-4 5-9	205 190	FrSQ Jr1L	Stafford, Texas (Stafford HS)  Converse, Texas (Judson HS/Houston)
20	Denzel Feaster	ILB	6-3	225	SrTR	Austin, Texas (Manor HS/Kansas)
20	Cameron Wilkins	ILB	6-2	230	SrTR	Del Valle, Texas (Del Valle HS/Missouri)
21	Ken Robinson	CB	5-11	175	So1L	Grand Prairie, Texas (South Grand Prairie HS)
21	Justin Rodriguez	RB	5-7	180	FrSQ	San Antonio, Texas (Johnson HS)
22	Ryan Shockency	S	6-0	185	Jr1L	Rosenberg, Texas (Lamar Consolidated HS/Mary Hardin-Baylor)
23	Xavier Spencer	СВ	6-1	185	So1L	Converse, Texas (Judson HS)
24	Jalen Rainey	СВ	6-4	200	FrHS	San Antonio, Texas (Brandeis HS)
24	Dre Spriggs	WR	6-3	170	FrHS	San Antonio, Texas (Harlan HS)
25	Avery Morris	ILB	6-2	225	So1L	Humble, Texas (Atascocita HS)
26	Corey Mayfield Jr.	СВ	5-11	190	Sr3L	Forney, Texas (North Forney HS)
27	Jarrett Preston	S	6-0	190	Jr2L	Missouri City, Texas (Ridge Point HS)
28	Je'Vaun Dabon	S	6-1	180	So1L	Houston, Texas (Cypress Ridge HS)
28	Jaylon Lott	RB	6-0	215	So1L	Carrollton, Texas (Hebron HS)
29	Kyle Eaves	WR	5-9	145	FrSQ	Austin, Texas (Lake Travis HS)
29	Xavier Player	СВ	6-0	175	FrTR	Cibolo, Texas (Steele HS/Oklahoma State/Blinn JC)
30	De'Anthony Lewis	RB	6-1	195	FrHS	Converse, Texas (Judson HS)
31	Kevorian Barnes	RB	5-10	195	FrHS	San Augustine, Texas (San Augustine HS)
32	Karch Gardiner	WR	5-9	180	SoTR	El Paso, Texas (Del Valle HS/Arkansas)
32	Caden Holt	ILB	6-1	215	FrHS	New Braunfels, Texas (Canyon HS)
33	B.J. Daniels	RB	6-1	210	Sr4L	Melbourne, Fla. (Palm Bay HS)
33	Lamonte McDougle	DL	6-0	290	JrTR	Pompano Beach, Fla. (Deerfield Beach HS/Washington State)
34	JaCorey Hyder	TE	6-3	245	FrHS	Woodville, Texas (Woodville HS)
35	Lucas Dean	P	6-2	205	Jr2L	Dunsborough, Australia (St Mary MacKillop College)
35	Ronald Gurley	<u>S</u>	6-2	210	FrSQ	Killeen, Texas (Harker Heights HS)
36	Sean Berry	<u>CB</u>	5-10	175	So1L	Dallas, Texas (Wilson HS)
37	Myles Benning	TE	6-0	250	Sr2L	The Colony, Texas (The Colony HS/Navy)
37	Nate Hawkins	ILB	6-0	220	FrSQ	Katy, Texas (Seven Lakes HS)
38	Tyler Mahnke	ILB	6-3	235	Sr3L	San Jose, Calif. (Round Rock [Texas] HS)
39	Kyle Wakefield	ILB	6-0	210	JrSQ	Austin, Texas (Lake Travis HS/Trinity Valley CC)

## «2021 UTSA ROSTER»

## **ALPHABETICAL**

ALPHABETICAL	
Name	#
Jaden Jones	50
Sheldon Jones	13
Ethan Laing	91
Luke Lapeze	76
Caleb Lewis	54
De'Anthony Lewis	30
Kennedy Lewis	85
Jamal Ligon	8
Jaylon Lott	28
Tyler Mahnke	38
Ahofitu Maka	55
Eddie Lee Marburger	12
Frankie Martinez	68
Brandon Matterson	99
	26
Corey Mayfield Jr. Sincere McCormick	
	3
Lamonte McDougle	33
Trey Moore	56
Avery Morris	25
Lowell Narcisse	<u>10</u>
Kelechi Nwachuku	11
Tykee Ogle-Kellogg	11
Everett Ornstein	92
Antonio Parks	4
Dominic Pastucci	66
Cam Peters	18
Xavier Player	29
Jarrett Preston	27
Dru Prox	16
Jalen Rainey	24
Jaren Randle	82
Robert Rigsby	62
Jimmori Robinson	40
Ken Robinson	21
Justin Rodriguez	21
Brandon Rolfe	75
Jahmal Sam	13
Daniel Santallana	78
Kamron Scott	65
Gavin Sharp	87
Ryan Shockency	22
Asyrus Simon	17
Xavier Spencer	23
Dre Spriggs	24
Cade Stoever	15
	7
Dadrian Taylor	12
Donyai Taylor	44
Ronald Triplette	39
Kyle Wakefield	
Leroy Watson	_1
Charles Wiley	2
Cameron Wilkins	20
Julon Williams	19
Monte Williams	69
Rashad Wisdom	0
Tariq Woolen	3
Alex Wyant	56

## **NUMERICAL ROSTER**

#	Name	Pos.	Ht.	Wt.	YrExp.	Hometown (High School/Previous School[s])
40	Jimmori Robinson	OLB	6-6	235	SoTR	Alexandria, Va. (Hayfield Secondary HS/Monroe [N.Y.] College)
41	De'Marco Guidry	ILB	6-0	220	Sr2L	La Marque, Texas (La Marque HS)
44	Ronald Triplette	DL	6-2	260	FrTR	Houston, Texas (Shadow Creek HS/Kansas State)
45	Ke'Chawn Compton	TE	6-2	240	JrSQ	Beaumont, Texas (Central HS)
45	DeQuarius Henry	OLB	6-3	240	Sr4L	Houston, Texas (Sharpstown HS)
49	Trumane Bell II	DL	6-2	255	Jr2L	Dallas, Texas (Lake Highlands HS)
50	Jaden Jones	DL	6-2	300	FrSQ	San Antonio, Texas (East Central HS)
52	Cade Collenback	LS	6-2	240	Jr1L	San Antonio, Texas (O'Connor HS/Tyler JC)
53	Caleb Cantrell	LS	5-11	215	Sr2L	Hurst, Texas (Birdville HS/Wyoming)
54	Caleb Lewis	OLB	6-3	225	FrHS	Cibolo, Texas (Steele HS)
55	Ahofitu Maka	OL	6-3	335	Sr2L	Honolulu, Hawai'i (Punahou HS/Independence [Kan.] CC)
56	Trey Moore	OLB	6-2	250	FrHS	Spring Branch, Texas (Smithson Valley HS)
56	Alex Wyant	OL	6-5	310	JrTR	Santa Ana, Calif. (Foothill HS/Orange Coast College/UConn)
58	Terrell Haynes	OL	6-3	340	Jr2L	Arlington, Texas (Seguin HS)
51	Kevin Davis	OL	6-3	335	Sr3L	Angleton, Texas (Angleton HS)
52	Robert Rigsby	OL	6-4	330	FrHS	Converse, Texas (Judson HS)
54	Ernesto Almaraz	OL	6-2	295	Jr1L	Los Angeles, Calif. (Salesian HS/East Los Angeles College)
35	Kamron Scott	OL	6-4	340	FrHS	Converse, Texas (Judson HS)
56	Dominic Pastucci	OL	6-5	315	Sr4L	Pflugerville, Texas (Hendrickson HS)
58	Frankie Martinez	OL	6-3	295	FrHS	San Antonio, Texas (East Central HS)
59	Monte Williams	OL	6-2	310	So1L	Mesquite, Texas (Horn HS)
70	Jalyn Galmore	OL	6-5	295	Sr2L	Batesville, Miss. (South Panola HS/Itawamba [Miss.] CC)
71	Rudy Aleman Jr.	OL	6-1	315	JrSQ	San Antonio, Texas (Warren HS)
72	River Gordon	OL	6-4	305	FrHS	Mansfield, Texas (Mansfield HS)
73	Demetris Allen	OL	6-3	285	So1L	Hattiesburg, Miss. (Hattiesburg HS)
74	Spencer Burford	OL	6-5	295	Sr3L	San Antonio, Texas (Wagner HS)
75	Brandon Rolfe	OL	6-3	310	Sr1L	Dallas, Texas (Commerce HS/Ellsworth [Iowa] CC)
76	Luke Lapeze	OL	6-5	305	FrHS	Humble, Texas (Summer Creek HS)
77	Makai Hart	OL	6-4	300	Sr1L	Clinton, Iowa (Clinton HS/Trinity Valley [Texas] CC)
78	Daniel Santallana	OL	6-3	295	FrSQ	San Antonio, Texas (East Central HS)
79	Ronnie Garza	OL	6-6	295	FrHS	Edinburg, Texas (Vela HS)
30	Dan Dishman	TE	6-5	235	FrSQ	Seabrook, Texas (Clear Falls HS)
31	Tre'Von Bradley	WR	6-1	185	JrTR	Cleburne, Texas (Cleburne HS/Houston)
32	Jaren Randle	WR	6-2	185	FrSQ	San Antonio, Texas (Johnson HS)
33	Gregory Clayton Jr.	WR	5-10	180	Sr1L	Convent, La. (Lutcher HS/Trinity Valley [Texas] CC)
34	Oscar Cardenas	TE	6-4	275	So1L	San Antonio, Texas (Brandeis HS)
35	Kennedy Lewis	WR	6-3	190	FrTR	Melissa, Texas (Melissa HS/Texas)
36	Peter Gray	TE	6-4	250	Jr1L	Tupelo, Miss. (Tupelo HS)
37	Gavin Sharp	TE	6-5	235	Sr3L	Leander, Texas (Rouse HS)
38	De'Corian Clark	WR	6-2	210	Jr2L	Fort Worth, Texas (Wyatt HS)
90	Brandon Brown	DL	6-2	305	FrTR	Katy, Texas (Morton Ranch HS/Tulane)
91	Ethan Laing	<u>DL</u> P	5-11	190	FrHS	Boerne, Texas (Champion HS)
91 92	Everett Ornstein	PK	6-0	175	So1L	Houston, Texas (Langham Creek HS)
9 <u>5</u>	Christian Clayton	DL DL	6-2	275	So1L	Fort Worth, Texas (South Hills HS)
	Walker Baty	DL	6-3	290	So1L	
97 00	•					Liberty Hill, Texas (Liberty Hill HS)
99	Brandon Matterson	DL	6-2	290	Sr3L	San Antonio, Texas (Brandeis HS)

## PRONOUNCIATION GUIDE

Rudy Aleman Jr. ALL-eh-mahn Ernesto Almaraz all-mah-RAHS key-VORE-ee-ahn **Kevorian** Barnes Walker Baty BÁE-tee Tre'Von Bradley TRAY-vahn BUR-ferd Spencer Burford Caleb Cantrell CAN-trell CAR-den-ahs Oscar Cardenas Joshua Cephus SEE-fuss Kaedric Cobbs KAY-drick Ke'Chawn Compton KEY-shawn Je′Vaun Dabon jah-VAHN day-BAHN Hunter **Duplessis** due-PLESS-iss **Zakhari** Franklin zah-CAR-ee dah-WAHN Dywan Griffin Makai Hart mah-KYE **DeQuarius** Henry deh-QUARE-ee-us

LIGG-in

Jamal **Ligon** 

Ahofitu Maka Lamonte McDougle Lowell Narcisse Kelechi Nwachuku Everett Ornstein Dominic Pastucci **Xavier** Player Jimmori Robinson Brandon Rolfe Daniel Santallana **Jahmal** Sam Asyrus Simon Xavier Spencer Cade **Stoever Dadrian** Taylor **Donyai** Taylor Julon Williams Tariq Woolen

Tyler Mahnke

MAHN-key ah-ho-FEE-too MAH-kah lah-MONT mc-DOO-gull low-ELL NAR-cease keh-LETCH-ee wah-CHOO-koo ORN-steen pass-TOO-chee EX-ave-yer jih-MORE-ee (rhymes with golf) san-tah-YAHN-ah jah-MALL ah-CY-russ EX-ave-yer STOW-ver DAY-dree-uhn DON-yay jue-LAHN tah-REEK

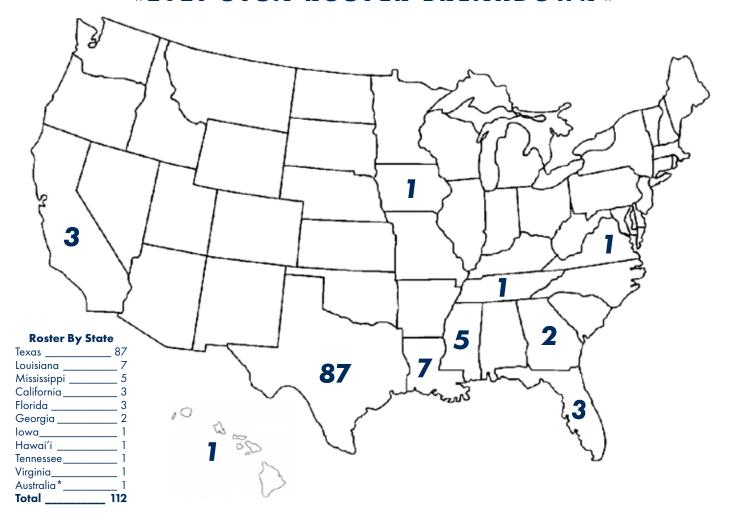
**Coaching Staff** Barry **Lunney** Jr. LUNN-ee Jess **Loepp** Brad Sherrod Will Stein

LEPP shah-ROD STINE FIE-low Ryan Filo

#### Hometowns Beaumont

**BO-mont** Boerne BURN-ee Bulverde bull-VUR-dee Cibolo CIB-oh-lo La Marque lah-MARK Pflugerville FLEW-ger-vill SHIRTS Schertz Vacherie VACH-uh-ree

## **«2021 UTSA ROSTER BREAKDOWN»**



## Super Seniors (12)

Myles Benning
B.J. Daniels
Lorenzo Dantzler
Hunter Duplessis
Jalyn Galmore
Jaylon Haynes
DeQuarius Henry
Clarence Hicks
Antonio Parks
Dominic Pastucci
Leroy Watson
Charles Wiley

#### Seniors (24)

Josh Adkins
Brenden Brady
Spencer Burford
Caleb Cantrell
Clifford Chattman
Gregory Clayton Jr.
Kevin Davis
Denzel Feaster
De'Marco Guidry
Trevor Harmanson
Frank Harris
Makai Hart
Sheldon Jones
Tyler Mahnke
Ahofitu Maka

Brandon Matterson
Corey Mayfield Jr.
Lowell Narcisse
Dru Prox
Brandon Rolfe
Gavin Sharp
Dadrian Taylor
Cameron Wilkins
Tariq Woolen

## Juniors (25)

Rudy Aleman Jr. Ernesto Almaraz Trumane Bell II Tre'Von Bradley JayVeon Cardwell Joshua Cephus De'Corian Clark Cade Collenback Ke'Chawn Compton Lucas Dean Zakhari Franklin Peter Gray Dywan Griffin Terrell Haynes Sincere McCormick Lamonte McDougle Kelechi Nwachuku Tykee Ogle-Kellogg Jarrett Preston

Ryan Shockency Cade Stoever Kyle Wakefield Julon Williams Rashad Wisdom Alex Wyant

## Sophomores (22)

Demetris Allen Walker Baty Sean Berry Oscar Cardenas Christian Clayton Kaedric Cobbs Je'Vaun Dabon Isaiah Davis Karch Gardiner Allen Horace II Malik Jones Jamal Ligon Jaylon Lott Avery Morris Everett Ornstein Jimmori Robinson Ken Robinson Jahmal Sam Asyrus Simon **Xavier Spencer** Donyai Taylor Monte Williams

## Freshmen (29)

Kevorian Barnes Brandon Brown Dan Dishman **Kyle Eaves** Ronnie Garza River Gordon Ronald Gurley Nate Hawkins Caden Holt JaCorey Hyder Jaden Jones Ethan Laing Luke Lapeze Caleb Lewis De'Anthony Lewis Kennedy Lewis Eddie Lee Marburger Frankie Martinez Trey Moore Cam Peters Xavier Player Jalen Rainey Jaren Randle Robert Rigsby Justin Rodriguez Daniel Santallana Kamron Scott **Dre Spriggs** Ronald Triplette

## «2021 UTSA STARTERS BREAKDOWN»

## **STARTERS RETURNING (24)**

## OFFENSE (10)

Pos.	#	Name (2020 games/starts)	Height	Weight	Year-Exp.	Hometown (High School/Previous School)
QB	0	Frank Harris (11/10)	6-0	200	Sr2L	Schertz, Texas (Clemens HS)
RB	3	Sincere McCormick (11/11)	5-9	200	Jr2L	Converse, Texas (Judson HS)
WR	12	Joshua Cephus (12/12)	6-3	185	Jr2L	Spring, Texas (Dekaney HS)
WR	18	Zakhari Franklin (10/9)	6-1	185	Jr2L	Cedar Hill, Texas (Cedar Hill HS)
TE	4	Leroy Watson (12/11)	6-5	260	Sr2L	Snellville, Ga. (Shiloh HS/Hutchinson [Kan.] CC)
OL	74	Spencer Burford (11/10)	6-4	300	Sr3L	San Antonio, Texas (Wagner HS)
_OL	61	Kevin Davis (10/10)	6-3	315	Sr3L	Angleton, Texas (Angleton HS)
OL	77	Makai Hart (9/8)	6-4	295	Sr1L	Clinton, Iowa (Clinton HS/Trinity Valley [Texas] CC)
OL	58	Terrell Haynes (11/6)	6-3	305	Jr2L	Arlington, Texas (Seguin HS)
С	55	Ahofitu Maka (11/11)	6-3	320	Sr2L	Honolulu, Hawai'i (Punahou HS/Independence [Kan.] CC)

## **DEFENSE (11)**

Pos.	#	Name (2020 games/starts)	Height	Weight	Year-Exp.	Hometown (High School/Previous School)
DL	98	Lorenzo Dantzler (12/9)	6-2	245	Sr3L	Starkville, Miss. (Starkville HS/East Mississippi CC)
DL	1	Jaylon Haynes (9/8)	6-2	290	Sr4L	Wharton, Texas (Wharton HS)
DL	99	Brandon Matterson (10/10)	6-2	300	Sr3L	San Antonio, Texas (Brandeis HS)
LB	15	Trevor Harmanson (12/8)	6-3	230	Sr2L	Dickinson, Texas (Dickinson HS/Blinn CC)
LB	9	Clarence Hicks (12/8)	6-2	225	Sr2L	Pensacola, Fla. (Pine Forest HS/Hutchinson [Kan.] CC)
LB	88	Jamal Ligon (11/9)	6-3	245	So1L	Tyler, Texas (Lee HS)
LB	96	Charles Wiley (12/11)	6-2	245	Sr1L	Stockbridge, Ga. (Stockbridge HS/Mississippi)
S	4	Antonio Parks (12/10)	5-9	190	Sr2L	Reserve, La. (East St. John HS/Arizona)
S	0	Rashad Wisdom (12/10)	5-10	205	Jr2L	Converse, Texas (Judson HS)
СВ	26	Corey Mayfield Jr. (12/12)	5-11	195	Sr3L	Forney, Texas (North Forney HS)
СВ	20	Taria Woolen (11/7)	6-5	210	Sr3L	Fort Worth, Texas (Arlington Heights HS)

## **SPECIAL TEAMS (3)**

Pos.	#	Name (2020 games)	Height	Weight	Year-Exp.	Hometown (High School/Previous School)
PK	48	Hunter Duplessis (12)	5-8	200	Sr3L	San Antonio, Texas (Cole HS)
P	35	Lucas Dean (12)	6-2	195	Jr2L	Dunsborough, Australia (St Mary MacKillop College)
DS	53	Caleb Cantrell (11)	5-11	205	Sr2L	Hurst, Texas (Birdville HS/Wyoming)

## **STARTERS LOST (1)**

## OFFENSE (1)

Pos.	#	Name (2020 games/starts)	Height	Weight	Hometown (High School/Previous School)
WR	6	Brennon Dingle (12/7)	5-10	180	Baltimore, Md. (Perry Hall HS/UMass)

## **DEFENSE (0)**

## **SPECIAL TEAMS (0)**

<sup>\* 2020</sup> roster numbers used

## « 2021 UTSA DEPTH CHART »

(as of Sept. 13, 2021)

	OFFENSE \\ M	ULTIPLE		DEFENSE //	3-4
LEFT	TACKLE	NOTES	DEFE	ENSIVE END	NOTES
74 73	Spencer Burford, 6-5, 295, Sr3L [35/33] Demetris Allen, 6-3, 285, So1L [7/2]	Outland Trophy watch list '20 C-USA All-Freshman Team	6 49 <b>or</b> 17	Lorenzo Dantzler, 6-1, 260, *Sr2L [38/20] Trumane Bell II, 6-2, 255, Jr2L [26/0] Asyrus Simon, 6-4, 265, So1L [4/0]	HM all-conf in '20 2 TOT, TFL vs. Lamar 4 TOT vs. Lamar
	GUARD	NOTES	NOS	SEGUARD	NOTES
58 75 <b>CENT</b>	Terrell Haynes, 6-3, 340, Jr2L [25/8] Brandon Rolfe, 6-3, 310, Sr1L [10/2]	has started last 8 games at LG earned 2 starts on OL last season	1 90 or 33	Jaylon Haynes, 6-2, 300, *Sr4L [39/22] Brandon Brown, 6-2, 305, FrTR [2/0] Lamonte McDougle, 6-0, 290, JrTR [2/0]	22.5 TFL, 7 SACK in UTSA career transfer from Tulane fumble recovery vs. Lamar
55	Ahofitu Maka, 6-3, 335, Sr2L [25/25]	2nd-team all-conf in '20			,
73 <b>or</b> 61	Demetris Allen, 6-3, 285, So1L [7/2] Kevin Davis, 6-3, 335, Sr3L [34/34]	'20 C-USA All-Freshman Team 14 career starts at C	99 97	Brandon Matterson, 6-2, 290, Sr3L [31/12] Walker Baty, 6-3, 290, So1L [9/0]	NOTES  3 TOT vs. Lamar All-CenTex selection in HS
RIGH	IT GUARD	NOTES	or 95	Christian Clayton, 6-2, 275, So1L [17/0]	'20 C-USA All-Freshman Team
61 66	Kevin Davis, 6-3, 335, Sr3L [34/34] Dominic Pastucci, 6-5, 315, *Sr4L [44/11]	has started every game of his career earned starts on OL in 3 of last 4 years		SIDE LINEBACKER (WILL)	NOTES
	IT TACKLE	NOTES	2 45 <b>or</b> 40	Charles Wiley, 6-3, 255, *SrTR [14/13] DeQuarius Henry, 6-3, 240, *Sr2L [41/1] Jimmori Robinson, 6-6, 235, SoTR [1/0]	3 TOT, 44-yd fumble return TD vs. Lamar 16.5 TFL, 10 SACK in UTSA career all-state prepster w/ 14 SACK in '18
<i>77</i> <i>7</i> 0	Makai Hart, 6-4, 300, Sr1L [10/9] Jalyn Galmore, 6-5, 295, *Sr2L [9/6]	2nd-team all-conf in '20 made 1st start since '18 vs. Lamar	INSI	DE LINEBACKER	NOTES
QUA	RTERBACK	NOTES	15 38	Trevor Harmanson, 6-3, 225, Sr2L [26/22] Tyler Mahnke, 6-3, 235, Sr3L [36/3]	9 TOT (7 UA) vs. Illinois 34 TOT, 2 TFL, 2 PBU last year
0 8 10	Frank Harris, 6-0, 200, Sr2L [17/16] Josh Adkins, 6-2, 220, Sr1L [6/1] Lowell Narcisse, 6-2, 255, Sr2L [15/8]	280 pass yds, 33 rush yds, 2 TD vs. Illinois 11-13, 134, 2 TD vs. Lama 17-20, 230 vd. 2 TD vs. RYLLia (20	<b>or</b> 16	Dru Prox, 6-2, 225, SrTR [2/0]	3 TOT, 0.5 TFL vs. Illinois
10	Lowell Narcisse, 0-2, 233, 3r2L [13/6]	17-20, 229 yds, 2 TD vs. BYU in '20		DE LINEBACKER	NOTES
TAILE	BACK	NOTES	8 20	Jamal Ligon, 6-2, 220, So1L [13/11] Denzel Feaster, 6-2, 225, SrTR [2/0]	10 TOT, 5 UA this season 4 TOT vs. Illinois
3 5	Sincere McCormick, 5-9, 205, Jr2L [25/24] Brenden Brady, 5-11, 215, Sr3L [32/3]	preseason All-American, on 4 watch lists 67 rush yds, 2 TD vs. Illinois		Avery Morris, 6-2, 225, So1L [7/0]	All-District 22-6A in HS
WIDI	E RECEIVER (X)	NOTES	$\frac{\mathbf{OUT}}{9}$	Clarence Hicks, 6-2, 225, *Sr2L [26/9]	NOTES 3 TOT, TFL vs. Illinois
81	Tre'Von Bradley, 6-1, 185, JrTR [2/0] De'Corian Clark, 6-2, 210, Jr2L [21/0]	37 rec, 613 yds in 31 gms at Houston 4 rec, 38 yds, TD vs. Lamar	or 7 12	Dadrian Taylor, 5-11, 175, Sr2L [26/9] Donyai Taylor, 6-1, 205, So1L [14/0]	6 TOT (5 UA) vs. Illinois 10 TOT, 28-yd INT return in '20
WIDI	E RECEIVER (F)	NOTES	SAFE	ETY	NOTES
2 15	Joshua Cephus, 6-3, 190, Jr2L [26/19] Cade Stoever, 5-10, 190, Jr1L [2/0]	6 rec, 51 yds vs. Lamar 2 rec, 84 yds, long of 60 vs. Lamar	4 11	Antonio Parks, 5-8, 190, Sr2L [25/12] Kelechi Nwachuku, 6-0, 210, Jr2L [29/8]	5 TOT vs. Illinois 2 TOT vs. Lamar
WIDI	E RECEIVER (Z)	NOTES	SAFE	ETY	NOTES
4 13 <b>or</b> 11	Zakhari Franklin, 6-1, 185, Jr2L [21/15] Sheldon Jones, 5-9, 160, Sr3L [36/18] Tykee Ogle-Kellogg, 6-5, 200, Jr2L [22/6]	14 rec, 232 yds, 2 TD this year 52 rec, 467 yds in UTSA career 2 rec, 24 yds vs. Lamar	0 10	Rashad Wisdom, 5-9, 205, So1L [26/24] Clifford Chattman, 6-5, 190, SrTR [2/0]	3 TOT, FF, PBU vs. Illinois 11 TOT, 2 PBU, FF this season
TIOL	TEND (V)	NOTES		NERBACK	NOTES
1 1 84	T END (Y)  Leroy Watson, 6-5, 275, *Sr2L [26/23]  Oscar Cardenas, 6-4, 275, So1L [18/2]	Mackey Award watch list 3 rec, 46 yds in last 4 games in '20	3 23	Tariq Woolen, 6-4, 205, Sr3L [34/15, 9-CB] Xavier Spencer, 6-1, 185, So1L [12/0]	9 TOT (6 UA), TFL, PBU vs. Illinois 7 TOT (6 UA) last season
or 87	Gavin Sharp, 6-5, 235, Sr3L [33/14]	33 rec, 255 yds, TD in UTSA career	COR	NERBACK	NOTES
80	Dan Dishman, 6-5, 235, FrSQ [2/0]	51 rec, 983 yds, 11 TD as Sr in HS	26 or 21 29	Corey Mayfield Jr., 5-11, 190, Sr3L [35/23] Ken Robinson, 5-11, 175, So1L [15/6] Xavier Player, 6-0, 175, FrTR [1/0] ed in alphabetical order by last name * * - deno	HM all-conf last season '20 C-USA All-Freshman Team Super Team pick in HS

[#/#] denotes number of UTSA career games played/starts • or - players are listed in alphabetical order by last name • \* - denotes super senior

		SPECIA	L TEA	MS		
PLA	CE-KICKER	NOTES	PUI	NT RETURN	NOTES	
5 92	Hunter Duplessis, 5-9, 190, *Sr3L [36] Everett Ornstein, 6-0, 175, So1L [7]	Lou Groza Award watch list 1 st career FG (23 yds) vs. Lamar	13 4	Sheldon Jones, 5-9, 160, Sr3L [36] Zakhari Franklin, 6-1, 185, Jr2L [21]	76-yd punt return TD vs. Lamar UTSA-record 694 rec yds in '20	
но	LDER	NOTES	кіс	KOFF	NOTES	
35 2	Lucas Dean, 6-2, 205, Jr2L [26] Joshua Cephus, 6-3, 190, Jr2L [26]	'20 C-USA Special Teams POY UTSA-record 58 rec in '20	92 5	Everett Ornstein, 6-0, 175, So1L [7] Hunter Duplessis, 5-9, 190, *Sr3L [36]	25 KO, 11 TB in career 90 career KO, 28 TB	
LON	IG SNAPPER	NOTES		K RETURN	NOTES	
53 52	Caleb Cantrell, 5-11, 215, Sr2L [23] Cade Collenback, 6-2, 240, Jr1L [5]	22 clean snaps this season PAT/FG snapper in last 5 games in '20	7 33	Dadrian Taylor, 5-11, 175, Sr3L [34] B.J. Daniels, 6-1, 210, *Sr4L [47]	41-yd KO return vs. Lamar 25.7 KOR avg, long of 44 in '19	
PUN	NTER	NOTES				
35 5	Lucas Dean, 6-2, 205, Jr2L [26] Hunter Duplessis, 5-9, 190, *Sr3L [36]	44.2 avg, long of 55 vs. Illinois 1 st-team all-conf PK in '20				

## « 2021 UTSA STATISTICS »



2021-22 UTSA Football Game Results All games

Page 1/1 as of Sep 13, 2021

## as of Sep 13, 20

#### **Team Results**

Г	Date	Opponent		Score	Overall	Conf	Time	Attend
Г	09/04/2021	at Illinois	W	37-30	1-0	0-0	3:33	33906
	09/11/2021	Lamar University	W	54-0	2-0	0-0	2:55	16229

#### **Team Statistics**

	UTSA	OPP
Scoring	91	30
Points per game	45.5	15.0
Points Off Turnovers	14	3
First Downs	46	34
Rushing	15	16
Passing	29	14
Penalty	2	4
Rushing Yardage	323	235
Yards gained rushing	361	272
Yards lost rushing	38	37
Rushing attempts	79	71
Average per rush	4.1	3.3
Average per game	161.5	117.5
TDs Rushing	5	0
Passing Yardage	601	299
Comp-Att-Int	46-64-0	28-56-0
Average per pass	9.4	5.3
Average per catch	13.1	10.7
Average per game	300.5	149.5
TDs Passing	3	3
Total offense	924	534
Total plays	143	127
Average per play	6.5	4.2
Average per game	462.0	267.0
Kick returns: #-Yards	1-41	6-116
Punt returns: #-Yards	4-96	2-12
Int returns: #-Yards	0-0	0-0
Kick return average	41.0	19.3
Punt return average	24.0	6.0
Int return average	0.0	0.0
Fumbles-Lost	2-1	5-2
Penalties-Yards	5-58	13-106
Average per game	29.0	53.0
Punts-Yards	5-221	13-544
Average per punt	44.2	41.8
Net punt average	41.8	34.5
Kickoffs-Yards	19-1197	8-519
Average per kick	63.0	64.9
Net kick average	39.4	37.9
Time of possession / game	30:08	29:52
3rd-down conversion	19/32	11/30
3rd-down pct	59%	37%
4rd-down conversion	1/1	1/2

## **RECORD BREAKDOWN**

Overall	2-0
Conference USA	0-0
Non-conference	2-0
Home	1-0
Away	1-0
Neutral	0-0
Day	0-0
Night	2-0
Indoor	1-0
Outdoor	1-0
Artificial surface	2-0
Natural grass	0-0
Win coin toss	0-0
Lose coin toss	2-0
Televised	2-0
Score first	2-0
Opponent scores first	0-0
Leading after 1st quarter	2-0
Trailing after 1st quarter	0-0
Tied after 1st quarter	0-0
Leading at half	2-0
Trailing at half	0-0
Tied at half	
Leading after 3rd quarter	2-0
Trailing after 3rd quarter	
Tied after 3rd quarter	

## **SCORE BY QUARTERS**

	<u>1 st</u>	<u>2nd</u>	<u>3rd</u>	<u>4th</u>	OT	<u>Total</u>
UTSA	20	28	13	24	0	85
Oppone	nts 0	14	3	13	0	30

## « 2021 UTSA INDIVIDUAL STATISTICS »

Rushing

Rusillig									
Player	gp	att	gain	loss	net	avg	td	lg	avg/g
Sincere McCormick	2	38	173	10	163	4.3	2	18	81.5
Brenden Brady	2	14	80	1	79	5.6	2	33	39.5
Frank Harris	2	9	46	10	36	4.0	1	17	18.0
Kaedric Cobbs	2	3	19	0	19	6.3	0	9	9.5
B.J. Daniels	2	5	21	5	16	3.2	0	6	8.0
Jaylon Lott	1	4	12	0	12	3.0	0	4	12.0
Joshua Cephus	2	1	6	0	6	6.0	0	6	3.0
Justin Rodriguez	1	2	4	0	4	2.0	0	3	4.0
Josh Adkins	1	1	0	4	-4	-4.0	0	0	-4.0
Team	2	2	0	8	-8	-4.0	0	0	-4.0
Total	2	79	361	38	323	4.1	5	33	161.5
Opponents	2	71	272	37	235	3.3	0	18	117.5

**Passing** 

Player	gp	effic	comp-att-int	pct	yds	td	lg	avg/g
Frank Harris	2	148.4	33-47-0	70.2	398	1	43	199.0
Josh Adkins	1	222.0	11-13-0	84.6	134	2	32	134.0
Eddie Lee Marburger	1	194.9	2-4-0	50.0	69	0	60	69.0
Total	2	166.2	46-64-0	71.9	601	3	60	300.5
Opponents	2	112.5	28-56-0	50.0	299	3	31	149.5

Receiving

Player	gp	no.	yds	avg	td	lg	avg/g
Zakhari Franklin	2	14	232	16.6	2	32	116.0
Joshua Cephus	2	12	124	10.3	0	37	62.0
De'Corian Clark	2	5	81	16.2	1	43	40.5
Tykee Ogle-Kellogg	2	2	24	12.0	0	20	12.0
Cade Stoever	1	2	84	42.0	0	60	84.0
Tre'Von Bradley	2	2	10	5.0	0	8	5.0
B.J. Daniels	2	1	-4	-4.0	0	0	-2.0
Brenden Brady	2	1	5	5.0	0	5	2.5
Sheldon Jones	2	1	7	7.0	0	7	3.5
Oscar Cardenas	2	1	19	19.0	0	19	9.5
Sincere McCormick	2	1	-1	-1.0	0	0	-0.5
Leroy Watson	2	1	13	13.0	0	13	6.5
Julon Williams	2	1	0	0.0	0	0	0.0
Kaedric Cobbs	2	1	-2	-2.0	0	0	-1.0
Justin Rodriguez	1	1	9	9.0	0	9	9.0
Total	2	46	601	13.1	3	60	300.5
Opponents	2	28	299	10.7	3	31	149.5

## **Punt Returns**

Player	no.	yds	avg	td	lg
Sheldon Jones	4	96	24.0	0	76
Total	4	96	24.0	0	76
Opponents	2	12	6.0	0	14

## Interceptions

Player	no.	yds	avg	td	lg
Total	0	0	0.0	0	0
Opponents	0	0	0.0	0	0

## **Kick Returns**

Player	no.	yds	avg	td	lg
Dadrian Taylor	1	41	41.0	0	41
Total	1	41	41.0	0	41
Opponents	6	116	19.3	0	23

## **Fumble Returns**

Player	no.	yds	avg	td	lg
Total	0	0	0.0	1	0
Opponents	0	0	0.0	0	0

## « 2021 UTSA INDIVIDUAL STATISTICS »

## Scoring

-				PAT	•				
Player	td	fg	kick			pass	dxp	saf	pts
Hunter Duplessis	-	6-6	10-10	-	-	-	-	-	28
Brenden Brady	2	-	-	-	-	-	-	-	12
Zakhari Franklin	2	-	-	-	-	-	-	-	12
Sincere McCormick	2	-	-	-	-	-	-	-	12
Frank Harris	1	-	-	-	-	-	-	-	6
Sheldon Jones	1	-	-	-	-	-	-	-	6
De'Corian Clark	1	-	-	-	-	-	-	-	6
Charles Wiley	1	-	-	-	-	-	-	-	6
Everett Ornstein	-	1-1	-	-	-	-	-	-	3
Total	10	7-7	10-10	0	0	0	0	0	91
Opponents	3	3-3	3-3	0	0	0	0	0	30

## **Field Goals**

Player	fg	pct.	01-19	20-29	30-39	40-49	50-99	lg	blk
Hunter Duplessis	6-6	100.0	0-0	2-2	1-1	3-3	0-0	46	0
Everett Ornstein	1-1	100.0	0-0	1-1	0-0	0-0	0-0	23	0
Opponents	3-3	100.0	0-0	0-0	1-1	0-0	2-2	53	0

## **FG Sequence**

Team Name	UTSA	Opponents
Illinois	(32),(28),(27)	(52),(53),(32)
Lamar University	(46),(46),(41),(23)	

Numbers in (parentheses) indicate field goal was made

## **Total Offense**

TOTAL OTTERISE						
Player	g	plays	rush	pass	total	avg/g
Frank Harris	2	56	36	398	434	217.0
Sincere McCormick	2	38	163	0	163	81.5
Josh Adkins	1	14	-4	134	130	130.0
Brenden Brady	2	14	79	0	79	39.5
Eddie Lee Marburger	1	4	0	69	69	69.0
Kaedric Cobbs	2	3	19	0	19	9.5
B.J. Daniels	2	5	16	0	16	8.0
Jaylon Lott	1	4	12	0	12	12.0
Joshua Cephus	2	1	6	0	6	3.0
Justin Rodriguez	1	2	4	0	4	4.0
Team	2	0	-8	0	-8	-4.0
Total	2	143	323	601	924	462.0
Opponents	2	127	235	299	534	267.0

## **Punting**

Player	no.	yds	avg	lg	tb	fc	i20	50+	blk
Lucas Dean	5	221	44.2	55	0	2	1	1	0
Total	5	221	44.2	55	0	2	1	1	0
Opponents	13	544	41.8	56	0	4	5	2	0

## **Kickoffs**

KICKOIIS								
Player	no.	yds	avg	tb	ob	retn	net	ydln
Hunter Duplessis	14	884	63.1	5	1			
Everett Ornstein	5	313	62.6	2	2			
Total	19	1197	63.0	7	3	6	39.4	25
Opponents	8	519	64.9	7	0	1	37.9	27

## **«2021 UTSA DEFENSIVE STATISTICS»**

			Tackle	s		Sacks	Pass Def	ense		Fumbles		Blkd	
## Player	GP-GS_	Solo	_Ast	Total _	TFL-Yds	No-Yds	Int-Yds _	_ BU	Qbh	_ Rcv-Yds	_ FF	Kick	_ Saf
15 Trevor Harmanson	2-2	7 _	5	12		·	·						
10 Clifford Chattman	2-0	8	3	11	·	·	·	2	·	·	1 _		
8Jamal Ligon	2-2	5				·				·			
3 Tariq Woolen	2-2	6	3 _	9	1.0-1	·		2_		·			
7 Dadrian Taylor	2-1	6	2 _	8						·			
20 Denzel Feaster	2-0	2	5	7						·			
0 Rashad Wisdom	2-2	3	3 _	7				1		·	1 _		
25 Avery Morris	2-0		5 _	6	·	·	·		1	·		·_	
99 Brandon Matterson	2-2		5 _	5	·	·	·		·_				
17 Asyrus Simon	2-0	1	4 _	5									
4 Antonio Parks	2-2	1 _	4 _	5	·	·				·			
1Jaylon Haynes	2-2	1 _	4 _	5	1.0-2	·	·			·			
2 Charles Wiley	2-2	3	2 _	5	1.5-4	·	·		·	1-0			
16 Dru Prox	2-0	1	3	4	0.5-1	·	·			·			
49 Trumane Bell II	2-0	1 _	2	3	1.0-9	·	·		·	·	·		
11 Kelechi Nwachuku	2-0		3	3	·	•	·		·	·			
26 Corey Mayfield Jr	2-1	2	1_	3	·					·			
9 Clarence Hicks	2-1	2	1_	3	1.0-1		·			·			
21 Ken Robinson	2-1	1 _	2 _	3	1.0-1		·	1_		·			
22 Ryan Shockency	2-0	3		3	·		·			·			
27Jarrett Preson	2-0	2		2	1.0-4		·			·			
45 DeQuarius Henry	2-0	1 _	1_	2	·				1_	·			
38 Tyler Mahnke	2-0		2 _	2	0.5-0				·_	·	·	·_	
12 Donyai Taylor	2-0	1 _	1_	2					1_	·	·	·_	
18 Malik Jones	2-0		2 _	2									
95 Christian Clayon	2-0	1 _	1_	2					·_	·	·	·_	·
84 Oscar Cardenas	2-1	1 _	·_	1				·	·_	·	·		
30 De'Anthony Lewis	1-0	1 _	·_	1	·		·	·	·_	·	·		·
40 Jimmori Robinson	1-0	·	1_	1	·	·	·	1_	·	·	·		
33 Lamonte McDougle	2-0	·	1_	1	0.5-1	·	·		·	1-0	·		
97 Walker Baty	2-0	·	1 _	1					·_	·	·	·_	
32 Caden Holt	1-0	·_	1_	1	·	·	·		·	·			
14 Dywan Griffin	2-0	·_	<u> </u>	·	·	·	·	1_	·	·			·
6Lorenzo Dantzler	2-2	<u>.</u>		<u> </u>					1				
Total	2-0					0-0	·	8	4	2-0	2	·_	·
Opponents	2-0	78	76 _	154	10.0-31	2-10	·-	4	6	·	1	·	·

## **«2021 UTSA MISCELLANEOUS STATISTICS»**

				St	arters Summ	ary					
Offense	QB	ТВ	WR	WR	TE/WR	TE	LT	LG	С	RG	RT
at Illinois	Harris	McCormick	Franklin	Cephus	Cardenas	Watson	Burford	Haynes	Maka	Davis	Hart
vs. Lamar	Harris	McCormick	Franklin	Cephus	Clark	Watson	Burford	Haynes	Maka	Davis	Galmore
Defense	DL	NG	DL	OLB	LB	LB	OLB	S	S	СВ	СВ
at Illinois	Dantzler	Haynes	Matterson	Wiley	Harmanson	Ligon	Hicks	Parks	Wisdom	Woolen	Mayfield J
rs. Lamar	Danzler	Haynes	Matterson	Wiley	Harmanson	Ligon	Da. Taylor	Parks	Wisdom	Woolen	Robinson

## **Team Game Captains**

at Illinois — Jaylon Haynes, Charles Wiley, Rashad Wisdom

**vs. Lamar** — Joshua Cephus, Frank Harris, Leroy Watson, Rashad Wisdom

## « 2021 UTSA GAME-BY-GAME STATISTICS »

						R	ecei	ving	g	Pass	ing		K	ick R	etur	ns	Pur	ıt Re	eturns	tot
Date	Opponent	no.	yds	td	lg	no.	yds	td	lg	cmp-att-int	yds	td	gno	. yd	s td	lg	no.	yds	td lg	off
09/04/2021	at Illinois	50	217	3	33	20	280	1	43	20-32-0	280	1 4	3 (	) (	0	0	2	16	0 16	497
09/11/2021	Lamar University	29	106	2	18	26	321	2	60	26-32-0	321	2 6	0 1	L 41	. 0	41	2	80	1 76	427
UTSA		79	323	5	33	46	601	3	60	46-64-0	601	3 6	0 1	L 41	. 0	41	4	96	1 76	924
Opponents		71	235	0	18	28	299	3	31	28-56-0	299	3 3	1 6	116	0	23	2	12	0 14	534

## **UTSA Averages**

Games	Avg/ rush	Avg/ catch	Pass effic	KR avg	PR avg	All purpose avg/game	Total offense avg/game
2	4.1	13.1	166.2	41.0	24.0	530.5	462.0

			•	Tackle	es	Sacks	Fu	mble	Pass I	Defe	nse	blkd	PAT a	ttempts		off	
Date	Opponent	ua	a	total	tfl-yds	no-yds	ff f	r-yds	int-yds	qbh	brup	kick	kick	rush rcv	saf	t/o	pts
09/04/2021	at Illinois	37	34	71	5.0-9	0-0	1	0-0	0-0	2	5	0	4-4	0 0	0	0	37
09/11/2021	Lamar University	24	40	64	4.0-15	0-0	1	2-0	0-0	2	3	0	6-6	0 0	0	14	54
UTSA		61	74	135	9.0-24	0-0	2	2-0	0-0	4	8	0	10-10	0 0	0	14	91
Opponents	5	78	76	154	10.0-31	2-10	1	1-0	0-0	6	4	0	3-3	0 0	0	3	30

					Punti	ing	Field	d Goa	ils		Kicl	koffs					
Date 0	Opponent	no.	yds	avg	long	blkd tb f	c 50	0+	i20	md-att	long	blkd	no.	yds	avg	tb	ob
09/04/2021	at Illinois	5	221	44.2	55	0 0 2	2	1	1	3-3	32	0	8	498	62.3	3	3
09/11/2021 I	Lamar University	0	0	0.0	0	0 0 (	)	0	0	4-4	46	0	11	699	63.5	4	0
UTSA		5	221	44.2	55	0 0 2	2	1	1	7-7	46	0	19	1197	63.0	7	3
Opponents		13	544	41.8	56	0 0 4	ŀ	2	5	3-3	53	0	8	519	64.9	7	0

## « 2021 OPPONENTS GAME-BY-GAME STATISTICS »

			Rushi	ing		R	eceiv	ving	g	Pass	sing			Kic	k Re	tur	ns	Pur	ıt Re	turns	tot
Date	Opponent	no.	yds	td	lg	no.	yds	td	lg	cmp-att-int	yds	td	lg	no.	yds	td	lg	no.	yds	td Ig	off
09/04/2021	at Illinois	35	146	0	18	22	266	3	31	22-43-0	266	3	31	1	18	0	18	2	12	0 14	412
09/11/2021	Lamar University	36	89	0	11	6	33	0	14	6-13-0	33	0	14	5	98	0	23	0	0	0 0	122
Opponents	3	71	235	0	18	28	299	3	31	28-56-0	299	3	31	6	116	0	23	2	12	0 14	534
UTSA		79	323	5	33	46	601	3	60	46-64-0	601	3	60	1	41	0	41	4	96	1 76	924

**Opponents Averages** 

Games Avg/ rush		Avg/ catch	g/ catch Pass effic KR avg		PR avg	All purpose avg/game	Total offense avg/game	
2	3.3	10.7	112.5	19.3	6.0	331.0	267.0	

		Tackles		Sacks Fumble		Pass Defense		blkd PAT attempts		off							
Date	Opponent	ua	a	total	tfl-yds	no-yds	ff	fr-yds	int-yds	qbh	brup	kick	kick	rush rcv	saf	t/o p	pts
09/04/2021	at Illinois	44	44	88	6.0-19	1-6	0	1-0	0-0	3	4	0	3-3	0 0	0	3	30
09/11/2021	Lamar University	34	32	66	4.0-12	1-4	1	0-0	0-0	3	0	0	0-0	0 0	0	0	0
Opponents	5	78	76	154	10.0-31	2-10	1	1-0	0-0	6	4	0	3-3	0 0	0	3 :	30
UTSA		61	74	135	9.0-24	0-0	2	2-0	0-0	4	8	0	10-10	0 0	0	14 9	91

		Punting				Field Goals			Kickoffs					
Date Opponent	no. y	ds avg	long	blkd tb fo	50+	i20	md-att	long b	lkd r	O. '	yds	avg	tb	ob
09/04/2021 at Illinois	5 24	45 49.0	56	0 0 2	2	4	3-3	53	0	7 4	155	65.0	7	0
09/11/2021 Lamar Uni	versity 8 29	99 37.4	46	0 0 2	0	1	0-0	0	0	1	64	64.0	0	0
Opponents	13 54	44 41.8	56	0 0 4	2	5	3-3	53	0	8 5	19	64.9	7	0
UTSA	5 22	21 44.2	55	0 0 2	1	1	7-7	46	0 :	L9 11	.97	63.0	7	3

## « 2021 SUPERLATIVES »

## **INDIVIDUAL**

Rushes	31	Sincere McCormick at Illinois (Sept. 4)
Yards Rushing	117	Sincere McCormick at Illinois (Sept. 4)
TD Rushes	2	Brenden Brady at Illinois (Sept. 4)
·		Sincere McCormick vs Lamar (Sept. 11)
Long Rush	33	Brenden Brady at Illinois (Sept. 4)
Pass attempts		Frank Harris at Illinois (Sept. 4)
		Frank Harris at Illinois (Sept. 4)
		Frank Harris at Illinois (Sept. 4)
TD Passes	2	Josh Adkins vs Lamar (Sept. 11)
Long Pass	60	Eddie Lee Marburger vs Lamar (Sept. 11)
Receptions		
Yards Receiving	155	Zakhari Franklin at Illinois (Sept. 4)
		Zakhari Franklin at Illinois (Sept. 4)
		Zakhari Franklin vs Lamar (Sept. 11)
		De'Corian Clark vs Lamar (Sept. 11)
Long Reception	43	De'Corian Clark at Illinois (Sept. 4)
Field Goals	3	Hunter Duplessis at Illinois (Sept. 4)
		Hunter Duplessis vs Lamar (Sept. 11)
Long Field Goal	46	Hunter Duplessis vs Lamar (Sept. 11)
Punts	5	Lucas Dean at Illinois (Sept. 4)
Punting Avg	44.2	Lucas Dean at Illinois (Sept. 4)
Long Punt	55	Lucas Dean at Illinois (Sept. 4)
Punts inside 20	1	Lucas Dean at Illinois (Sept. 4)
Long Punt Return	76	Sheldon Jones vs Lamar (Sept. 11)
Long Kickoff Return	41	Dadrian Taylor vs. Lamar (Sept. 11)
Tackles	9	Tariq Woolen at Illinois (Sept. 4)
		Trevor Harmanson at Illinois (Sept. 4)
Sacks	0.0	
Tackles For Loss	1.5	Charles Wiley at Illinois (Sept. 4)
Interceptions	_	

## **TEAM**

Rushes	50	at Illinois (Sept. 4)
		at Illinois (Sept. 4)
-		at Illinois (Sept. 4)
		at Illinois (Sept. 4)
Pass attempts	32	at Illinois (Sept. 4)
Pass completions		vs Lamar (Sept. 11)
Yards Passing	295	vs Lamar (Sept. 11)
Yards Per Pass	10.2	
TD Passes	2	vs Lamar (Sept. 11)
Total Plays	82	at Illinois (Sept. 4)
Total Offense	497	at Illinois (Sept. 4)
Yards Per Play	6.9	vs Lamar (Sept. 11)
Points	54	vs Lamar (Sept. 11)
Sacks By	11	at Illinois (Sept. 4)
First Downs	26	at Illinois (Sept. 4)
Penalties	33	at Illinois (Sept. 4)
Penalty Yards	43	at Illinois (Sept. 4)
Turnovers	11	at Illinois (Sept. 4)
Interceptions By	==	
Punts	5	at Illinois (Sept. 4)
Punting Avg	44.2	at Illinois (Sept. 4)
Long Punt	55	at Illinois (Sept. 4)
Punts inside 20	11	at Illinois (Sept. 4)
Long Punt Return	76	vs Lamar (Sept. 11)

## **OPPONENT INDIVIDUAL**

Rushes 13		James Jones, vs Lamar (Sept. 11)					
Yards Rushing	50	James Jones, vs Lamar (Sept. 11)					
TD Rushes							
Long Rush	18	Reggie Love III, Illinois (Sept. 4)					
		Jakari Norwood, Illinois (Sept. 4)					
Pass attempts	42	Artur Sitkowski, Illinois (Sept. 4)					
Pass completions	22	Artur Sitkowski, Illinois (Sept. 4)					
Yards Passing	266	Artur Sitkowski, Illinois (Sept. 4)					
TD Passes	3	Artur Sitkowski, Illinois (Sept. 4)					
Long Pass	31	Artur Sitkowski, Illinois (Sept. 4)					
Receptions	8	Isaiah Williams, Illinois (Sept. 4)					
Yards Receiving	101	Isaiah Williams, Illinois (Sept. 4)					
TD Receptions	2	Daniel Barker, Illinois (Sept. 4)					
Long Reception	31	Deuce Spann, Illinois (Sept. 4)					
Field Goals	3	James McCourt, Illinois (Sept. 4)					
Long Field Goal	53	James McCourt, Illinois (Sept. 4)					
Punts	8	Bailey Giffen, vs Lamar (Sept. 11)					
Punting Avg	49.0	Blake Hayes, Illinois (Sept. 4)					
Long Punt	56	Blake Hayes, Illinois (Sept. 4)					
Punts inside 20	4	Blake Hayes, Illinois (Sept. 4)					
Long Punt Return	14	Donny Navarro, Illinois (Sept. 4)					
Long Kickoff Return	23	DeMarco Roberts, vs Lamar (Sept. 11)					
Tackles	11	Tarique Barnes, Illinois (Sept. 4)					
Sacks	1.0	Keith Randolph Jr., Illinois (Sept. 4)					
		Tylo Phillips, vs Lamar (Sept. 11)					
Tackles For Loss	2.0						
Interceptions	-						

## **OPPONENT TEAM**

Rushes	36	Lamar (Sept. 11)
Yards Rushing	146	Illinois (Sept. 4)
		Illinois (Sept. 4)
TD Rushes		
		Illinois (Sept. 4)
Pass completions	22	Illinois (Sept. 4)
Yards Passing	266	Illinois (Sept. 4)
Yards Per Pass	6.2	Illinois (Sept. 4)
TD Passes	3	Illinois (Sept. 4)
Total Plays	78	Illinois (Sept. 4)
Total Offense	412	Illinois (Sept. 4)
Yards Per Play	5.3	Illinois (Sept. 4)
Points	30	Illinois (Sept. 4)
Sacks By	1	Illinois (Sept. 4)
		Lamar (Sept. 11)
First Downs	24	Illinois (Sept. 4)
Penalties	7	Illinois (Sept. 4)
Penalty Yards	61	Illinois (Sept. 4)
Turnovers	2	Lamar (Sept. 11)
Interceptions By		
Punts	8	Lamar (Sept. 11)
Punting Avg	49.0	Illinois (Sept. 4)
Long Punt	56	Illinois (Sept. 4)
Punts inside 20	4	Illinois (Sept. 4)
Long Punt Return	14	

## « 2021 UTSA LONG PLAYS »

## LONG PLAY CHART

Yards	Play Type	Player	Opponent
76*	PR	Sheldon Jones	Lamar
60	Pass	Code Stoever from Eddie Lee Marburger	Lamar
44	FR	Charles Wiley	Lamar
43	Pass	De'Corian Clark from Frank Harris	Illinois
37	Pass	Joshua Cephus from Frank Harris	Illinois
33*	Rush	Brenden Brady	Illinois
32*	Pass	Zakhari Franklin from Josh Adkins	Lamar
31	Pass	Zakhari Franklin from Frank Harris	Lamar
27	Pass	Joshua Cephus from Frank Harris	Lamar
25	Pass	Zakhari Franklin from Frank Harris	Illinois
24	Pass	Cade Stoever from Josh Adkins	Lamar
20	Pass	Tykee Ogle-Kellogg from Frank Harris	Lamar
20	Pass	Zakhari Franklin from Frank Harris	Illinois

<sup>\*</sup> touchdown scored on play

#### LONG PLAYS BY THE NUMBERS

Long Plays By Yards	No.	TD
90-99	0	0
80-89	0	0
70-79	1	1
60-69	1	0
50-59	0	0
40-49	2	0
30-39	4	2
20-29	5	0
Long Plays By Type	No.	TD
Rushing	1	1
Passing	10	1
Punt returns	1	1
Kick returns	0	0

#### LONG PLAYS BY PLAYER

0

0

1

Interceptions

Fumble returns

TOTAL

Player	No.	TD	R	Р	KR	PR	IR	FR
Zakhari Franklin	4	1	0	4	0	0	0	0
Cade Stoever	2	0	0	2	0	0	0	0
Joshua Cephus	2	0	0	2	0	0	0	0
Brenden Brady	1	1	1	0	0	0	0	0
Charles Wiley	1	0	0	0	0	0	0	1
Sheldon Jones	1	1	0	0	0	1	0	0
De'Corian Clark	1	0	0	1	0	0	0	0
Tykee Ogle-Kellogg	1	0	0	1	0	0	0	0
TOTAL	13	3	1	10	0	1	0	1

## LONGEST PLAYS

## <u>Rushing</u>

Brenden Brady vs. Illinois (9/4/21) 33

#### **Rushing Touchdown**

Brenden Brady vs. Illinois (9/4/21)

Cade Stoever from Eddie Lee Marburger vs. Lamar (9/11/21)

## Passing Touchdown

32 Zakhari Franklin from Josh Adkins vs. Lamar (9/11/21)

#### Punt Return

Sheldon Jones vs. Lamar (9/11/21)

## Kick Return

#### Interception Return

Fumble Return

## <u>Punt</u>

Lucas Dean vs. Illinois (9/4/21)

## Field Goal

Hunter Duplessis, twice vs. Lamar (9/11/21)

## « 2021 UTSA GAME RECAPS »



# SATURDAY, SEPT. 4 UTSA 37, ILLINOIS 30 CHAMPAIGN, ILL. (MEMORIAL STADIUM)

CHAMPAIGN, Ill. — Frank Harris passed for 280 yards and Zakhari Franklin had a career-best 155 receiving yards to help lead UTSA to a 37-30 victory over Illinois on Saturday night at Memorial Stadium.

The Roadrunners led throughout in logging the program's second victory against a team from a Power Five conference, improving to 9-2 all-time in season openers in the process. UTSA's other triumph

over a P5 program was a 17-10 decision over Baylor in the 2017 lid-lifter.

Harris and Franklin led an offense that piled up 497 yards in the Roadrunners' first meeting with a Big Ten Conference school, as Sincere McCormick registered his fourth straight 100-yard game on the ground with 117 yards on 31 carries. Brenden Brady added 67 yards and a pair of scores on 11 totes. Harris completed 20 of 32 passes and tossed one touchdown pass to Franklin, who had a game-high 10 receptions. Joshua Cephus pitched in with six catches for 73 yards.

Defensively, Trevor Harmanson and Tariq Woolen posted nine tackles apiece, while Jamal Ligon and Dadrian Taylor each made six stops.

Attendance: 33,906	1	2	3	4	Final
UTSA (1-0)	7	13	3	14	37
Illinois (1-1)	0	1/	3	13	30

UTSA (1-0) Illinois (1-1)			7	13	3	14	37
			0	14	3	13	30
SCOI 1 st	1:32	JMMAR UTSA	Harris, Frank 9 yd			kick)	
			13 playe Q4 years	TOP: A:A	Λ.		

1 st	1:32	UTSA	Harris, Frank 9 yd run (Hunter Duplessis kick)	
			13 plays, 94 yards, TOP: 4:40	7-0
2nd	11:31	UTSA	Brady, Brenden 7 yd run (Hunter Duplessis kick)	
			9 plays, 61 yards, TOP: 3:43	14-0
	9:21	ILL	Deuce Spann 31 yd pass from (James McCort kick)	
			5 plays, 65 yards, TOP: 2:10	14-7
	6:24	UTSA	Hunter Duplessis 32 yd field goal	
			9 plays, 60 yards, TOP: 2:57	17-7
	2:46	ILL	Daniel Barker 14 yd pass from (James McCort kick)	
			8 plays, 75 yards, TOP: 3:38	17-14
	0:47	UTSA	Hunter Duplessis 28 yd field goal	
			5 plays, 15 yards, TOP: 1:01	20-14
3rd	9:22	ILL	James McCort 52 yd field goal	
			4 plays, -2 yards, TOP: 1:26	20-17
	3:19	UTSA	Hunter Duplessis 27 yd field goal	
			10 plays, 75 yards, TOP: 3:39	23-17
4th	14:15	ILL	McCourt,James 53 yd field goal	
			8 plays, 30 yards, TOP: 4:04	23-20
	12:37	UTSA	Zakhari Franklin 19 yd pass from (Hunter Duplessis kick)	
			5 plays, 75 yards, TOP: 1:38	30-20
	9:56	ILL	Daniel Barker 15 yd pass from (James McCort kick)	
			6 plays, 75 yards, TOP: 2:41	30-27
	4:57	UTSA	Brenden Brady 33 yd run (Hunter Duplessis kick)	
			10 plays, 75 yards, TOP: 4:59	37-27
	1:55	ILL	James McCort 32 yd field goal	
			14 plays, 60 yards, TOP: 2:56	37-30

	UTSA	Illinois
FIRST DOWNS	26	24
RUSHES-YARDS (NET)	50-217	35-146
PASSING YDS (NET)	280	266
PASSES ATT-COMP-INT	32-20-0	43-22-0
TOTAL OFFENSE PLAYS-YARDS	82-497	78-412
FUMBLE RETURNS-YARDS	0-0	0-0
PUNT RETURNS-YARDS	0-16	0-12
KICKOFF RETURNS-YARDS	0-0	1-18
INTERCEPTION RETURNS-YARDS	0-0	0-0
PUNTS (NUMBER-AVG)	5-44.2	5-49.0
FUMBLES-LOST	1-1	3-1
PENALTIES-YARDS	3-43	7-61
POSSESSION TIME	30:42	29:18
THIRD-DOWN CONVERSIONS	9 OF 17	8 OF 18
FOURTH-DOWN CONVERSIONS	0 OF 0	1 OF 2
RED-ZONE SCORES-CHANCES	6-6	3-4
SACKS BY: NUMBER-YARDS	0-0	1-0

RUSHING: UTSA-Sincere McCormick 31-117; Brenden Brady 11-67; Frank Harris 8-33. Illinois-Reggie Love III 11-39; Artur Sitkowski 6-33; Mike Epstein 9-32; Jakari Norwood 4-26; Josh McCray 5-16.

PASSING: UTSA-Frank Harris 20-32-0-280. Illinois-Artur Sitkowski 22-42-0-266; TEAM 0-1-0-0.

RECEIVING: UTSA-Zakhari Franklin 10-155; Joshua Cephus 6-73; Bradley, Tre'Von 2-10; De'Corian Clark 1-43; Sincere McCormick 1-minus 1. Illinois-Isaiah Williams 8-101; Daniel Barker 5-74; Donny Navarro 3-24; Case Washington 2-20; Deuce Spann 1-31; Reggie Love III 1-7; Luke Ford 1-5; Mike Epstein 1-4.



## SATURDAY, SEPT. 11 UTSA 54, LAMAR O SAN ANTONIO (ALAMODOME)

**SAN ANTONIO** — Sheldon Jones returned a punt for a touchdown, Charles Wiley had a score on a fumble return and UTSA posted the first shutout and largest margin of victory in program history in a 54-0 rout of Lamar on Saturday night at the Alamodome.

The Roadrunners racked up 427 yards of offense and held the Cardinals (1-1) to 122 yards — the fewest yards allowed in school

history — in racing out to their second straight 2-0 start to a season. UTSA's 54-point margin of victory bettered the previous standard of 53 set in the 56-3 triumph over Northwestern Oklahoma State in 2012.

Jones registered the second punt return TD in school annals when he fielded the ball off one bounce and dashed 76 yards to paydirt to put UTSA on top just three minutes into the game. The New Orleans native now joins Kenny Harrison, who had a 79-yard punt return in the 2012 win over Texas State, as the only two Roadrunners to return a punt for a score.

Meanwhile, Wiley scooped up a loose ball in the second quarter and rambled 44 yards to the end zone to help push the home team's lead to 27-0. The Stockbridge, Ga., native now owns the third longest fumble return in school history and the second longest that resulted in a score.

Attendance: 16,229	1	2	3	4	Final
Lamar (1-1)	0	0	0	0	0
UTSA (2-0)	13	21	10	10	54

SCORING	SUMMARY	

1 st	12:04	UTSA	Sheldon Jones 76 yd punt return (Hunter Duplessis kick)	0-7
l	8:18	UTSA	Hunter Duplessis 46 yd field goal	
l			5 plays, 29 yards TOP: 1:12	0-10
l	3:11	UTSA	Hunter Duplessis 46 yd field goal	
l			7 plays, 22 yards, TOP: 1:54	0-13
2nd	14:04	UTSA	Sincere McCormick 18 yd run (Hunter Duplessis kick)	
l			6 plays, 74 yards, TOP: 2:09	0-20
l	9:14	UTSA	Charles Wiley 44 yd fumble return (Hunter Duplessis kick)	0-27
l	0:55	UTSA	Sincere McCormick 6 yd run (Hunter Duplessis kick)	
l			11-65 5:08	0-34
3rd	13:42	UTSA	Zakhari Franklin 32 yd pass from Josh Adkins (Hunter Duplessis kick)	
l			1 play, 32 yards, TOP: 0:00	0-41
l	7:29	UTSA	Hunter Duplessis 41 yd field goal	
l			8 plays, 36 yards, TOP: 4:32	0-44
4th	14:06	UTSA	De'Corian Clark 16 yd pass from Josh Adkins (Hunter Duplessis kick)	
l			10 plays, 59 yards, TOP: 5:32	0-51
l	4:58	UTSA	Everett Ornstein 23 yd field goal	
l			9 plays, 79 yards, TOP: 4:45	0-54

	Lamar	UTSA
FIRST DOWNS	10	20
RUSHES-YARDS (NET)	36-89	29-106
PASSING YDS (NET)	30	321
PASSES ATT-COMP-INT	16-8-0	32-26-0
TOTAL OFFENSE PLAYS-YARDS	52-119	61-427
FUMBLE RETURNS-YARDS	0-0	1-44
PUNT RETURNS-YARDS	0-0	2-80
KICKOFF RETURNS-YARDS	5-98	1-41
INTERCEPTION RETURNS-YARDS	0-0	0-0
PUNTS (NUMBER-AVG)	8-37.4	0-0.0
FUMBLES-LOST	3-2	1-0
PENALTIES-YARDS	6-45	2-15
POSSESSION TIME	30:27	29:33
THIRD-DOWN CONVERSIONS	3 OF 13	10 OF 15
FOURTH-DOWN CONVERSIONS	0 OF 1	1 OF 1
RED-ZONE SCORES-CHANCES	0-0	5-5
SACKS BY: NUMBER-YARDS	1-4	0-0

RUSHING: Lamar University-James Jones 13-50; Jalen Dummett 8-17; Chaz Ward 6-15; ,Dawud Shorts 2-5; Hunter Batten 1-5; Kirkland Banks 1-5; Jaylon Jackson 2-3; Michael Chandler 1-minus 1; TEAM 2-minus 10. UTSA-Sincere McCormick 7-46; Kaedric Cobbs 3-19; B.J. Daniels 5-16; Jaylon Lott 4-12; Brenden Brady 3-12; Joshua Cephus 1-6; Justin Rodriguez 2-4; Frank Harris 1-3; Josh Adkins 1-minus 4; TEAM 2-minus 8.

PASSING: Lamar University-Jalen Dummett 6-11-0-33; Michael Chandler 0-2-0-0. UTSA-Frank Harris 13-15-0-118; Josh Adkins 11-13-0-134; Eddie Lee Marburger 2-4-0-69.

RECEIVING: Lamar University-Jeremy Davis 2-19; Marcell Johnson 2-minus 3; Dawud Shorts 1-14; Jaylon Jackson 1-3. UTSA-Joshua Cephus 6-51; Zakhari Franklin 4-77; De'Corian Clark 4-38; Cade Stoever 2-84; Tykee Ogle-Kellogg 2-24; Oscar Cardenas 1-19; Leroy Watson 1 - 13; Justin Rodriguez 1-9; Sheldon Jones 1-7; Brenden Brady 1-5; Julon Williams 1-0; Kaedric Cobbs 1-minus 2; B.J. Daniels 1-minus 1-0; Kaedric Cobbs 1-minus 2; B.J. Daniels 1-minus 4



# 8

## JOSH **ADKINS**

QUARTERBACK

## 6-2 • 220 • Senior - 1L Bulverde, Texas

GA	CAREER STATISTICS (2018-19 @ NMST)											
Year	G-GS	Rush	Yds	TD	Comp.	Att.	Int.	Pct.	Yds.	TD	Long	
2018	10-8	86	117	0	222	393	9	56.5	2,563	13	60	
2019	12-12	106	41	4	275	437	15	62.9	2,588	14	53	
2020	5-1	2	9	0	18	33	0	54.5	270	1	48	
2021	1-0	0	0	0	11	13	0	84.6	134	2	32	
Totals	28-21	194	67	4	526	876	24	60.0	5,555	30	60	

2021 GAME-BY-GAME										
Opponent	Comp AttInt.	Yds.	TD	Long	Rush	Yds.	TD	Long		
at Illnois		DNP								
vs. Lamar	11-13-0	134	2	0	0	0	0	0		
Totals	11-13-0	134	2	0	0	0	0	0		

2020 GAME	2020 GAME-BY-GAME										
Opponent	Comp AttInt.	Yds.	TD	Long	Rush	Yds.	TD	Long			
at Texas State		DNP									
vs. SFA		DNP									
vs. Middle Tennesse	16-28-0	233	1	48	1	1	0	1			
at UAB	0-1-0	0	0	0	0	0	0	0			
at #15 BYU		DNP									
vs. Army		DNP									
vs. LA Tech		DNP									
at FAU		DNP									
vs. UTEP	0-2-0	0	0	0	1	8	0	8			
at Southern Miss		DNP									
vs. North Texas	2-2-0	37	0	33	0	0	0	0			
vs. #16 Louisiana											
Totals	18-33-0	270	1	48	2	9	0	8			

2019 GAME-BY-GAME (@ NMST)										
Opponent	Comp AttInt.	Yds.	TD	Long	Rush	Yds.	TD	Long		
at #23 Washington St.	28-42-2	221	0	22	6	-8	1	10		
at #2 Alabama	19-30-1	145	1	44	6	-12	0	6		
vs. San Diego St.	26-41-2	299	1	35	13	-26	0	7		
at New Mexico	30-47-1	335	3	53	15	32	3	7		
vs. Fresno State	26-46-3	210	1	21	6	9	0	10		
vs. Liberty	20-30-2	265	0	41	13	24	0	12		
at Central Michigan	24-40-1	263	3	36	8	14	0	8		
at Georgia Southern	13-23-2	59	0	10	6	-11	0	3		
at Ole Miss	25-35-0	127	0	14	14	9	0	9		
vs. UIW	28-38-0	316	2	42	7	2	0	7		
vs. UTEP	18-30-0	175	0	33	4	7	0	5		
at Liberty	18-35-1	173	3	35	8	1	0	21		
Totals	275-437-15	2,588	14	53	106	41	4	21		

2018 GAME-BY-GAME (@ NMST)									
Opponent	Comp AttInt.	Yds.	TD	Long	Rush	Yds.	TD	Long	
vs. Wyoming		DNP							
at Minnesota		DNP							
at Utah State	2-3-0	10	0	9	1	1	0	1	
vs. New Mexico	12-21-2	168	1	58	9	20	0	6	
at UTEP	9-18-0	156	1	53	12	16	0	9	
vs. Liberty	34-51-0	402	4	41	6	21	0	21	
at Louisiana-Lafayette	25-44-1	284	1	51	6	-17	0	8	
vs. Georgia Southern	25-38-1	295	0	26	9	5	0	21	
at Texas State	29-59-2	275	0	35	13	40	0	17	
vs. Alcorn State	32-44-0	396	4	60	5	11	0	12	
at BYU	25-61-2	264	1	25	14	5	0	8	
at Liberty	29-54-1	313	1	24	11	15	0	14	
Totals	222-393-9	2,563	13	60	86	117	0	21	





WALKER BATY

**DEFENSIVE LINE** 

## 6-3 • 290 • Sophomore - 1L Liberty Hill, Texas

CAREER STATISTICS										
Year	Pos.	G-GS	Tackles	Sacks-Yds.	TFL-Yds.	FF	FR	PBU	QBH	
2020	DL	7-0	1	0-0	0-0	0	0	0	0	
2021	DL	1-0	1	0-0	0-0	0	0	0	0	
Totals		8-0	2	0-0	0-0	0	0	0	0	
2021 GAME-BY-GAME										
Oppo	nent		Tackle	s Sacks	TFL-Y FC	PBI	J	nt.	овн	

ZUZI URIIL-DI-URIIL												
Opponent	Tackles	Sacks	TFL-Y	FC	PBU	Int.	QBH					
at Illinois	1	0-0	0-0	0	0	0	0					
vs. Lamar	0	0-0	0-0	0	0	0	0					
Totals	1	0-0	0-0	0	0	0	0					
2020 GAM	E-BY-GAN	IE .										
Opponent	Tackles	Sacks	TFL-Y	FC	PBU	Int.	QBH					
at Texas State		DNP										

Opponent	Tackles	Sacks	TFL-Y	FC	PBU	Int.	QBH
at Texas State		DNP					
vs. SFA	0	0-0	0-0	0	0	0	0
vs. MT		DNP					
at UAB	0	0-0	0-0	0	0	0	0
at #15 BYU		DNP					
vs. Army		DNP					
vs. LA Tech	0	0-0	0-0	0	0	0	0
at FAU	1	0-0	0-0	0	0	0	0
vs. UTEP	0	0-0	0-0	0	0	0	0
at Southern Miss	0	0-0	0-0	0	0	0	0
vs. North Texas	0	0-0	0-0	0	0	0	0
vs. #16 Louisiana		DNP					
Totals	1	0-0	0-0	0	0	0	0



49

TRUMANE BELL II

**DEFENSIVE LINE** 

## 6-2 • 255 • Junior - 2L Dallas, Texas

CA	REEF	R STA	TISTIC	S					
Year	Pos.	G-GS	Tackles	Sacks-Yds.	TFL-Yds.	FF	FR	PBU	QBH
2019	DT	12-0	2	0-0	1.0-4	0	0	0	2
2020	DL	12-0	15	4.5-26	6.5-34	0	0	0	1
2021	DL	2-0	3	0-0	1.0-9	0	0	0	0
Totals		26-0	20	4.5-26	8.5-47	0	0	0	3

2021 GAME-BY-GAME											
Opponent	Tackles	Sacks	TFL-Y	FC	PBU	Int.	QBH				
at Illinois	1	0-0	0-0	0	0	0	0				
vs. Lamar	2	0-0	1.0-9	0	0	0	0				
Totals	2	0-0	1.0-9	0	0	0	0				

2020 GAME-BY-GAME												
Opponent	Tackles	Sacks	TFL-Y	FC	PBU	Int.	QBH					
at Texas State	2	1.0-7	1.0-7	0	0	0	0					
vs. SFA	0	0-0	0-0	0	0	0	0					
vs. MT	3	0.5-4	1.5-9	0	0	0	0					
at UAB	0	0-0	0-0	0	0	0	1					
at #15 BYU	1	0-0	0-0	0	0	0	0					
vs. Army	1	0-0	0-0	0	0	0	0					
vs. LA Tech	1	0-0	0.5-2	0	0	0	0					
at FAU	3	1.0-2	1.5-3	0	0	0	0					
vs. UTEP	1	1.0-12	1.0-12	0	0	0	0					
at Southern Miss	1	1.0-1	1.0-1	0	0	0	0					
vs. North Texas	1	0-0	0-0	0	0	0	0					
vs. #16 Louisiana	0	0-0	0-0	0	0	0	0					
Totals	15	4.5-26	6.5-34	0	0	0	1					

2019 GAME-BY-GAME												
Opponent	Tackles	Sacks	TFL-Y	FC	PBU	Int.	QBH					
vs. UIW	1	0-0	1.0-4	0	0	0	2					
at Baylor	0	0-0	0-0	0	0	0	0					
vs. Army	0	0-0	0-0	0	0	0	0					
at UNT	1	0-0	0-0	0	0	0	0					
at UTEP	0	0-0	0-0	0	0	0	0					
vs. UAB	0	0-0	0-0	0	0	0	0					
vs. Rice	0	0-0	0-0	0	0	0	0					
vs. Texas A&M	0	0-0	0-0	0	0	0	0					
at ODU	0	0-0	0-0	0	0	0	0					
vs. USM	0	0-0	0-0	0	0	0	0					
vs. FAU	0	0-0	0-0	0	0	0	0					
at LA Tech	0	0-0	0-0	0	0	0	0					
Totals	2	0-0	1.0-4	0	0	0	2					



# 81

# TRE'VON BRADLEY

**WIDE RECEIVER** 

## 6-1 • 185 • Junior - TR Cleburne, Texas

CAREER STATISTICS (2018-20 AT HOUSTON)											
Year	G-GS	Att.	Yds.	Avg.	TD	LG	Rec.	Yds.	Avg.	TD	LG
2018	12-0	0	0	0	0	0	3	59	19.7	0	26
2019	12-7	0	0	0	0	0	16	326	20.4	1	67
2020	6-4	0	0	0	0	0	18	228	12.7	0	39
2021	2-0	0	0	0	0	0	2	10	5.0	0	8
Totals	32-11	0	0	0	0	0	39	623	16.0	1	67

2021 G	AME-	BY-G	AME					
Opponent	Att.	Yds.	TD	Long	Rec.	Yds.	TD	Long
at Illinois	0	0	0	0	2	10	0	8
vs. Lamar	0	0	0	0	0	0	0	0
Totals	0	0	0	0	2	10	0	8



5

BRADY

**RUNNING BACK** 

## 5-11 • 215 • Senior - 3L Cibolo, Texas

CA	REER	STA	TIST	ICS							
Year	G-GS	Att.	Yds.	Avg.	TD	LG	Rec.	Yds.	Avg.	TD	LG
2018	12-1	49	221	4.5	1	27	8	44	5.5	0	15
2019	12-0	67	284	4.2	2	24	14	115	8.2	0	23
2020	6-1	50	239	4.8	1	36	7	48	6.9	0	18
2021	2-0	14	79	5.6	2	33	1	5	5.0	0	5
Totals	32-2	180	823	4.6	6	36	30	212	7.1	0	23

2021 G	AME-	BY-G	AME					
Opponent	Att.	Yds.	TD	Long	Rec.	Yds.	TD	Long
at Illinois	11	67	2	33	0	0	0	0
vs. Lamar	3	12	0	11	1	5	0	5
Totals	11	67	2	33	0	0	0	0

Opponent	Att.	Yds.	TD	Long	Rec.	Yds.	TD	Long
at Texas St.	8	47	0	13	2	6	0	9
vs. SFA	2	4	0	5	1	8	0	8
vs. MT		DNP						
at UAB		DNP						
at #15 BYU		DNP						
vs. Army		DNP						
vs. LA Tech		DNP						
at FAU	1	1	0	1	0	0	0	0
vs. UTEP	26	124	0	36	2	26	0	18
at S. Miss	7	35	0	11	0	0	0	0
vs. UNT	6	28	1	11	2	8	0	9
vs. #16 LA		DNP						
Totals	50	239	1	36	7	48	0	18

2019 G	AME-	BY-G	AME					
Opponent	Att.	Yds.	TD	Long	Rec.	Yds.	TD	Long
vs. UIW	7	28	1	10	5	47	0	22
at Baylor	5	26	0	13	0	0	0	0
vs. Army	2	4	0	4	1	7	0	7
at UNT	5	11	0	6	1	12	0	12
at UTEP	2	4	0	5	0	0	0	0
vs. UAB	0	0	0	0	0	0	0	0
vs. Rice	7	34	0	13	1	3	0	3
at TAMU	4	18	0	8	1	2	0	2
at ODU	7	26	0	11	3	42	0	23
vs. USM	3	22	0	11	0	0	0	0
vs. FAU	15	86	0	24	1	3	0	3
at LA Tech	8	22	1	8	1	-1	0	0
Totals	67	284	2	24	14	115	0	23

2018 G	AME-	BY-G	AME					
Opponent	Att.	Yds.	TD	Long	Rec.	Yds.	TD	Long
at Ariz. St.	2	6	0	3	1	7	0	7
vs. Baylor	0	0	0	0	0	0	0	0
at Kansas St.	1	2	0	2	0	0	0	0
vs. TXST	0	0	0	0	0	0	0	0
vs. UTEP	0	0	0	0	0	0	0	0
at Rice	0	0	0	0	0	0	0	0
vs. LA Tech	0	0	0	0	0	0	0	0
at USM	8	36	0	17	1	11	0	11
at UAB	8	42	0	21	1	1	0	1
vs. FIU	9	42	0	17	3	2	0	4
at Marshall	10	4	0	4	1	15	0	15
vs. UNT	11	89	1	27	1	8	0	8
Totals	49	221	1	27	8	44	0	15



90

BRANDON BROWN

**DEFENSIVE LINE** 

## 6-2 • 305 • Freshman - TR Katy, Texas

CA	REEF	R STA	TISTIC	S (2020	AT TUL	ANE	)		
Year	Pos.	G-GS	Tackles	Sacks-Yds.	TFL-Yds.	FF	FR	PBU	QBH
2020	DL	1-0	1	0-0	0-0	0	0	0	0
2021	DL	2-0	0	0-0	0-0	0	0	0	0
Totals		3-0	1	0-0	0-0	0	0	0	0

2021 GAME-BY-GAME											
Opponent	Tackles	Sacks	TFL-Y	FC	PBU	Int.	QBH				
at Illinois	0	0-0	0-0	0	0	0	0				
vs. Lamar	0	0-0	0-0	0	0	0	0				
Totals	0	0-0	0-0	0	0	0	0				



84

OSCAR CARDENAS

**TIGHT END** 

## 6-4 • 275 • Sophomore - 1L San Antonio, Texas

CA	REER	STA	TIST	ICS							
Year	G-GS	Att.	Yds.	Avg.	TD	LG	Rec.	Yds.	Avg.	TD	LG
2020	12-1	0	0	0	0	0	3	46	15.3	0	21
2021	2-1	0	0	0	0	0	1	19	19.0	0	19
Totals	14-2	0	0	0	0	0	4	65	15.3	0	21
20	21 G	AME-	BY-6	AME							

Opponent	Att.	Yds.	TD	Long	Rec.	Yds.	TD	Long
at Illinois	0	0	0	0	0	0	0	0
vs. Lamar	0	0	0	0	1	19	0	19
Totals	0	0	0	0	1	19	0	19

2020 G	AME-	BY-G	AME					
Opponent	Att.	Yds.	TD	Long	Rec.	Yds.	TD	Long
at Texas St.	0	0	0	0	0	0	0	0
vs. SFA	0	0	0	0	0	0	0	0
vs. MT	0	0	0	0	0	0	0	0
at UAB	0	0	0	0	0	0	0	0
at #15 BYU	0	0	0	0	0	0	0	0
vs. Army	0	0	0	0	0	0	0	0
vs. LA Tech	0	0	0	0	0	0	0	0
at FAU	0	0	0	0	0	0	0	0
vs. UTEP	0	0	0	0	1	18	0	18
at S. Miss	0	0	0	0	0	0	0	0
vs. UNT	0	0	0	0	1	7	0	7
vs. #16 LA	0	0	0	0	1	21	0	21
Totals	0	0	0	0	3	46	0	21



JOSHUA

**CEPHUS** 

WIDE RECEIVER

## 6-3 • 190 • Junior - 2L Houston, Texas

CA	\REER	STA	ITIST	ICS							
Year	G-GS	Att.	Yds.	Avg.	TD	LG	Rec.	Yds.	Avg.	TD	LG
2019	12-7	0	0	0	0	0	8	153	19.1	1	75
2020	12-12	2	-13	0	0	0	58	547	9.4	5	35
2021	2-2	1	6	6.0	0	6	12	124	10.3	0	37
Totals	26-21	3	-7	0	0	6	78	824	10.6	6	75

2021 GAME-BY-GAME											
Opponent	Att.	Yds.	TD	Long	Rec.	Yds.	TD	Long			
at Illinois	0	0	0	0	6	73	0	37			
vs. Lamar	1	6	0	6	6	51	0	27			
Totals	1	6	0	6	12	124	0	37			

2020 6	AME:	-BY-6	AME					
Opponent	Att.	Yds.	TD	Long	Rec.	Yds.	TD	Long
at Texas St.	1	-2	0	0	6	44	1	25
vs. SFA	0	0	0	0	8	89	1	35
vs. MT	0	0	0	0	5	30	1	14
at UAB	0	0	0	0	3	42	0	23
at #15 BYU	0	0	0	0	4	58	0	32
vs. Army	0	0	0	0	5	46	0	11
vs. LA Tech	0	0	0	0	4	14	0	7
at FAU	1	-11	0	0	5	63	0	18
vs. UTEP	0	0	0	0	5	58	0	19
at S. Miss	0	0	0	0	5	44	0	18
vs. UNT	0	0	0	0	5	33	1	8
vs.#16 LA	0	0	0	0	3	26	1	11
Totals	2	-13	0	0	58	547	5	35

2019 G	AME-	BY-G	AME					
Opponent	Att.	Yds.	TD	Long	Rec.	Yds.	TD	Long
vs. UIW	0	0	0	0	0	0	0	0
at Baylor	0	0	0	0	2	23	0	17
vs. Army	0	0	0	0	2	16	0	11
at UNT	0	0	0	0	0	0	0	0
at UTEP	0	0	0	0	0	0	0	0
vs. UAB	0	0	0	0	0	0	0	0
vs. Rice	0	0	0	0	0	0	0	0
at TAMU	0	0	0	0	0	0	0	0
at ODU	0	0	0	0	1	19	0	19
vs. USM	0	0	0	0	3	95	1	75
vs. FAU	0	0	0	0	0	0	0	0
at LA Tech	0	0	0	0	0	0	0	0
Totals	0	0	0	0	8	153	0	75



10

CLIFFORD

**CHATTMAN** 

**SAFETY** 

## 6-5 • 190 • Senior - TR New Orleans, La.

CA	CAREER STATISTICS (2016-20 AT TEXAS A&M)												
Year	Pos.	G-GS	Tackles	Sacks-Yds.	TFL-Yds.	FF	FR	PBU	QBH				
2016	S	12-0	7	0-0	0-0	0	1	1	0				
2019	S	13-3	28	0-0	0-0	0	0	4	0				
2021	S	2-0	11	0-0	0-0	1	0	2	0				
T-4-1-		27.2	46			_	_	-					

2021 GAME-BY-GAME												
Opponent	Tackles	Sacks	TFL-Y	FC	PBU	Int.	QBH					
at Illinois	5	0-0	0-0	0	2	0	0					
vs. Lamar	6	0-0	0-0	1	0	0	0					
Totals	11	0-0	0-0	1	2	0	0					



DE'CORIAN **CLARK** 

**WIDE RECEIVER** 

## 6-2 • 210 • Junior - 2L Fort Worth, Texas

CAREER STATISTICS													
Year	G-GS	Att.	Yds.	Avg.	TD	LG	Rec.	Yds.	Avg.	TD	LG		
2019	8-0	0	0	0	0	0	1	5	5.0	0	5		
2020	11-0	1	12	12.0	0	12	8	58	7.2	1	15		
2021	2-1	0	0	0	0	0	5	81	16.2	1	43		
Totals	21-1	1	12	12.0	0	12	14	144	10.3	2	43		

2021 GAME-BY-GAME												
Opponent	Att.	Yds.	TD	Long	Rec.	Yds.	TD	Long				
at Illinois	0	0	0	0	1	43	0	43				
vs. Lamar	0	0	0	0	4	38	1	16				
Totals	0	0	0	0	5	81	1	43				

2020 GAME-BY-GAME												
Opponent	Att.	Yds.	TD	Long	Rec.	Yds.	TD	Long				
at Texas St.	0	0	0	0	6	41	0	13				
vs. SFA	0	0	0	0	1	2	0	2				
vs. MT	0	0	0	0	0	0	0	0				
at UAB	0	0	0	0	0	0	0	0				
at #15 BYU	0	0	0	0	0	0	0	0				
vs. Army	0	0	0	0	0	0	0	0				
vs. LA Tech	0	0	0	0	0	0	0	0				
at FAU	0	0	0	0	0	0	0	0				
vs. UTEP	1	12	0	12	0	0	0	0				
at S. Miss	0	0	0	0	0	0	0	0				
vs. UNT	0	0	0	0	1	15	1	15				
vs. #16 LA		DNP										
Totals	1	12	0	12	8	48	1	15				

2019 GAME-BY-GAME												
Opponent	Att.	Yds.	TD	Long	Rec.	Yds.	TD	Long				
vs. UIW		DNP										
at Baylor	0	0	0	0	0	0	0	0				
vs. Army	0	0	0	0	0	0	0	0				
at UNT	0	0	0	0	0	0	0	0				
at UTEP		DNP										
vs. UAB		DNP										
vs. Rice	0	0	0	0	0	0	0	0				
at TAMU	0	0	0	0	0	0	0	0				
at ODU	0	0	0	0	0	0	0	0				
vs. USM	0	0	0	0	0	0	0	0				
vs. FAU		DNP										
at LA Tech	0	0	0	0	1	5	0	5				
Totals	0	0	0	0	1	5	0	5				



**95** 

**CHRISTIAN** CLAYTON

**DEFENSIVE LINE** 

## 6-2 • 275 • Sophomore - 1L Fort Worth, Texas

CA	CAREER STATISTICS													
Year	Pos.	G-GS	Tackles	Sacks-Yds.	TFL-Yds.	FF	FR	PBU	QBH					
2019	DT	3-0	0	0-0	0-0	0	0	0	0					
2020	DL	12-0	21	2.0-11	7.5-25	1	2	0	0					
2021	DL	2-0	2	0-0	0-0	0	0	0	0					
Totals		17-0	23	2.0-11	7.5-25	1	2	0	0					

2021 GAME-BY-GAME											
Opponent	Tackles	Sacks	TFL-Y	FC	PBU	Int.	QBH				
at Illinois	2	0-0	0-0	0	0	0	0				
vs. Lamar	0	0-0	0-0	0	0	0	0				
Totals	0	0									

2020 GAME-BY-GAME												
Opponent	Tackles	Sacks	TFL-Y	FC	PBU	Int.	QBH					
at Texas State	1	0-0	0-0	0	0	0	0					
vs. SFA	2	0-0	1.0-1	1	0	0	0					
vs. MT	1	0-0	1.0-3	0	0	0	0					
at UAB	4	0-0	2.0-6	0	0	0	0					
at #15 BYU	0	0-0	0-0	0	0	0	0					
vs. Army	2	1.0-3	2.0-6	0	0	0	0					
vs. LA Tech	2	0-0	0-0	0	0	0	0					
at FAU	3	0-0	0.5-1	0	0	0	0					
vs. UTEP	1	0-0	0-0	0	0	0	0					
at Southern Miss	0	0-0	0-0	0	0	0	0					
vs. North Texas	4	1.0-8	1.0-8	0	0	0	0					
vs. #16 Louisiana	1	0-0	0-0	0	0	0	0					
Totals	21	2.0-11	7.5-25	1	0	0	0					

2019 GAME-E	BY-GAM	E					
Opponent	Tackles	Sacks	TFL-Y	FC	PBU	Int.	QBH
vs. UIW		DNP					
at Baylor		DNP					
vs. Army		DNP					
at UNT		DNP					
at UTEP		DNP					
vs. UAB		DNP					
vs. Rice	0	0-0	0-0	0	0	0	0
at Texas A&M	0	0-0	0-0	0	0	0	0
at ODU	0	0-0	0-0	0	0	0	0
vs. USM		DNP					
vs. FAU		DNP					
at LA Tech		DNP					
Totals	0	0-0	0-0	0	0	0	0



**17** 

KAEDRIC COBBS

**RUNNING BACK** 

## 5-10 • 210 • Sophomore - 1L Denton, Texas

CAREER STATISTICS												
Year	G-GS	Att.	Yds.	Avg.	TD	LG	Rec.	Yds.	Avg.	TD	LG	
2020	11-0	11	56	5.1	1	24	0	0	0	0	0	
2021	2-0	3	19	6.3	0	9	1	-2	0	0	0	
Totals	13-0	14	75	5.8	1	24	1	-2	0	0	0	

2021 GAME-BY-GAME												
Opponent	Att.	Yds.	TD	Long	Rec.	Yds.	TD	Long				
at Illinois	0	0	0	0	0	0	0	0				
vs. Lamar	3	19	0	9	1	-2	0	0				
Totals	,	10			1	2	^	_				

2020 G	AME-	BY-G	AME					
Opponent	Att.	Yds.	TD	Long	Rec.	Yds.	TD	Long
at Texas St.	0	0	0	0	0	0	0	0
vs. SFA	0	0	0	0	0	0	0	0
vs. MT	0	0	0	0	0	0	0	0
at UAB		DNP						
at #15 BYU	0	0	0	0	0	0	0	0
vs. Army	0	0	0	0	0	0	0	0
vs. LA Tech	0	0	0	0	0	0	0	0
at FAU	1	2	0	2	0	0	0	0
vs. UTEP	4	34	1	24	0	0	0	0
at S. Miss	1	4	0	4	0	0	0	0
vs. UNT	2	6	0	5	0	0	0	0
vs. #16 LA	3	10	0	4	0	0	0	0
Totals	11	56	1	24	0	0	0	0



28

JE'VAUN DABON

**SAFETY** 

## 6-1 • 180 • Sophomore - 1L Houston, Texas

CA	CAREER STATISTICS													
Year	Pos.	G-GS	Tackles	Sacks-Yds.	TFL-Yds.	FF	FR	PBU	QBH					
2020	S	6-0	1	0-0	0-0	0	0	0	0					
2021	S	0-0	0	0-0	0-0	0	0	0	0					
Totals		6-0	1	0-0	0-0	0	0	0	0					

2021 GAM	2021 GAME-BY-GAME												
Opponent	Tackles	Sacks	TFL-Y	FC	PBU	Int.	QBH						
at Illinois		DNP											
vs. Lamar		DNP											
Totals	0	0-0	0-0	0	0	0	0						

2020 GAME-BY-GAME											
Opponent	Tackles	Sacks	TFL-Y	FC	PBU	Int.	QBH				
at Texas State		DNP									
vs. SFA		DNP									
vs. MT	0	0-0	0-0	0	0	0	0				
at UAB	0	0-0	0-0	0	0	0	0				
at #15 BYU	0	0-0	0-0	0	0	0	0				
vs. Army		DNP									
vs. LA Tech		DNP									
at FAU		DNP									
vs. UTEP	0	0-0	0-0	0	0	0	0				
at Southern Miss	0	0-0	0-0	0	0	0	0				
vs. North Texas	1	0-0	0-0	0	0	0	0				
vs. #16 Louisiana		DNP									
Totals	1	0-0	0-0	0	0	0	0				



*33* 

B.J. **DANIELS** 

**RUNNING BACK** 

## 6-1 • 210 • Senior - 4L Melbourne, Fla.

CA	REER	STA	TIST	ICS							
Year	G-GS	Att.	Yds.	Avg.	TD	LG	Rec.	Yds.	Avg.	TD	LG
2017	9-0	13	55	4.2	0	9	1	1	1.0	0	1
2018	12-1	87	322	3.7	3	36	4	27	6.8	0	9
2019	12-0	11	60	5.5	0	18	0	0	0	0	0
2020	12-0	23	129	5.6	2	52	1	0	0	0	0
2021	2-0	5	16	3.2	0	6	1	-4	0	0	0
Totals	47-1	139	582	4.2	5	52	7	24	3.4	0	9

2021 G	2021 GAME-BY-GAME											
Opponent	Att.	Yds.	TD	Long	Rec.	Yds.	TD	Long				
at Illinois	0	0	0	0	0	0	0	0				
vs. Lamar	5	16	0	6	1	-4	0	0				
Totals	5	16	0	6	1	-4	0	0				

2020 G	AME:	-BY-G	AME					
Opponent	Att.	Yds.	TD	Long	Rec.	Yds.	TD	Long
at Texas St.	0	0	0	0	0	0	0	0
vs. SFA	1	1	0	1	0	0	0	0
vs. MT	1	3	0	3	0	0	0	0
at UAB	2	3	0	3	0	0	0	0
at #15 BYU	4	7	0	3	1	0	0	0
vs. Army	0	0	0	0	0	0	0	0
vs. LA Tech	3	9	0	4	0	0	0	0
at FAU	1	6	0	6	0	0	0	0
vs. UTEP	8	81	1	52	0	0	0	0
at S. Miss	0	0	0	0	0	0	0	0
vs. UNT	3	19	1	9	0	0	0	0
vs. #16 LA	0	0	0	0	0	0	0	0
Totals	23	129	2	52	1	0	0	0

2019 G	A IVI E-	BY-G	AME					
Opponent	Att.	Yds.	TD	Long	Rec.	Yds.	TD	Long
vs. UIW	6	42	0	18	0	0	0	0
at Baylor	1	3	0	3	0	0	0	0
vs. Army	0	0	0	0	0	0	0	0
at UNT	0	0	0	0	0	0	0	0
at UTEP	4	15	0	6	0	0	0	0
vs. UAB	0	0	0	0	0	0	0	0
vs. Rice	0	0	0	0	0	0	0	0
at TAMU	0	0	0	0	0	0	0	0
at ODU	0	0	0	0	0	0	0	0
vs. USM	0	0	0	0	0	0	0	0
vs. FAU	0	0	0	0	0	0	0	0
at LA Tech	0	0	0	0	0	0	0	0
Totals	11	60	0	18	0	0	0	0

2018 G	AME-	BY-G	AME					
Opponent	Att.	Yds.	TD	Long	Rec.	Yds.	TD	Long
vs. Ariz. St.	9	24	1	5	0	0	0	0
vs. Baylor	16	90	1	36	1	9	0	9
at Kansas St.	16	47	0	8	1	6	0	6
vs. TXST	12	38	0	10	0	0	0	0
vs. UTEP	3	9	0	5	0	0	0	0
at Rice	13	61	1	18	0	0	0	0
vs. LA Tech	7	18	0	6	0	0	0	0
at USM	2	7	0	4	1	8	0	8
at UAB	3	2	0	3	0	0	0	0
vs. FIU	2	16	0	11	1	4	0	4
at Marshall	4	10	0	5	0	0	0	0
vs. UNT	0	0	0	0	0	0	0	0
Totals	71	442	5	75	8	82	1	31

2017 G	2017 GAME-BY-GAME												
Opponent	Att.	Yds.	TD	Long	Rec.	Yds.	TD	Long					
vs. Southern	11	48	0	9	1	1	0	1					
at TXST	2	7	0	5	0	0	0	0					
at UNT	0	0	0	0	0	0	0	0					
vs. Rice	0	0	0	0	0	0	0	0					
at UTEP	0	0	0	0	0	0	0	0					
at FIU	0	0	0	0	0	0	0	0					
vs. UAB	0	0	0	0	0	0	0	0					
vs. Marshall	0	0	0	0	0	0	0	0					
at LA Tech	0	0	0	0	0	0	0	0					
Totals	13	55	0	9	1	1	0	1					





LORENZO

DANTZLER

**DEFENSIVE LINE** 

## 6-1 • 260 • Senior - 3L Starkville, Miss.

CA	CAREER STATISTICS									
Year	Pos.	G-GS	Tackles	Sacks-Yds.	TFL-Yds.	FF	FR	PBU	QBH	
2018	DE	12-9	27	3.5-19	8.5-29	2	1	0	2	
2019	DE	12-0	22	4.5-34	6.5-37	0	0	1	5	
2020	DL	12-9	31	1.0-2	5.5-36	1	0	0	7	
2021	DL	2-2	0	0-0	0-0	0	0	0	1	
Totals		38-20	70	7.0-38	18.5-85	3	1	1	13	

2021 GAME-BY-GAME										
Opponent	Tackles	Sacks	TFL-Y	FC	PBU	Int.	QBH			
at Illinois	0	0-0	0-0	0	0	0	1			
vs. Lamar	0	0-0	0-0	0	0	0	0			
Totals	0	0-0	0-0	0	0	0	1			

2020 GAME-BY-GAME											
Opponent	Tackles	Sacks	TFL-Y	FC	PBU	Int.	QBH				
at Texas State	0	0-0	0-0	0	0	0	0				
vs. SFA	1	0-0	0-0	0	0	0	0				
vs. MT	5	0-0	0.5-1	0	0	0	2				
at UAB	4	0-0	2.0-11	0	0	0	2				
at #15 BYU	0	0-0	0-0	0	0	0	0				
vs. Army	2	0-0	0-0	0	0	0	0				
vs. LA Tech	4	0-0	0-0	0	0	0	2				
at FAU	2	0-0	0.5-2	0	0	0	0				
vs. UTEP	4	1.0-2	1.5-3	1	0	0	0				
at Southern Miss	3	0-0	1.0-19	0	0	0	0				
vs. North Texas	4	0-0	0-0	0	0	0	0				
vs. #16 Louisiana	2	0-0	0-0	0	1	0	1				
Totals	31	1.0-2	5.5-36	1	1	0	7				

2019 GAME-	BY-GAM	E					
Opponent	Tackles	Sacks	TFL-Y	FC	PBU	Int.	QBH
vs. UIW	4	2.0-14	2.0-14	0	0	0	0
at Baylor	0	0-0	1.0-2	0	0	0	1
vs. Army	1	0-0	0-0	0	0	0	0
at UNT	3	0-0	1.0-1	0	0	0	1
at UTEP	1	0-0	0-0	0	0	0	0
vs. UAB	1	0-0	0-0	0	0	0	1
vs. Rice	0	0-0	0-0	0	0	0	0
at Texas A&M	2	0-0	0-0	0	0	0	0
at ODU	2	0-0	0-0	0	0	0	1
vs. USM	1	0.5-6	0.5-6	0	0	0	0
vs. FAU	1	0.5-6	0.5-6	0	0	0	0
at LA Tech	4	1.0-5	1.0-5	0	1	0	1
Totals	22	6.5-37	4.5-34	0	0	0	1

2018 GAME-BY-GAME									
Opponent	Tackles	Sacks	TFL-Y	FC	PBU	Int.	QBH		
at Arizona State	1	0-0	0-0	0	0	0	0		
vs. Baylor	3	1.0-4	2.0-7	1	0	0	0		
at Kansas State	0	0-0	0-0	0	0	0	0		
vs. Texas State	1	0-0	0-0	0	0	0	1		
vs. UTEP	3	0-0	2.0-2	0	0	0	0		
at Rice	2	1.0-5	1.0-5	1	0	0	0		
vs. LA Tech	3	1.0-7	1.5-9	0	0	0	1		
at Southern Miss	0	0-0	0-0	0	0	0	0		
at UAB	1	0-0	0-0	0	0	0	0		
vs. FIU	4	0-0	0.5-1	0	0	0	0		
at Marshall	6	0.5-3	1.0-4	0	0	0	0		
vs. North Texas	3	0-0	0.5-1	0	0	0	0		
Totals	27	3.5-19	8.5-29	2	0	0	2		



**35** 

LUCAS **DEAN** 

**PUNTER** 

## 6-2 • 205 • Junior - 2L Dunsborough, Australia

Year	G	P	Yds	Long	Avg	120	50+
2019	12	65	2,651	56	40.8	16	12
2020	12	57	2,621	67	46.0	27	19
2021	2	5	221	55	44.2	1	1
Totals	26	127	5,493	67	43.3	44	32

2021 GAME-BY-GAME									
Opponent	Punts	Avg.	Long	Inside 20					
at Illinois	5	44.2	55	1					
vs. Lamar	0	0.0	0	0					
Totals	5	44.2	55	1					

2020 GAME-	2020 GAME-BY-GAME									
Opponent	Punts	Avg.	Long	Inside 20						
at Texas State	8	47.8	57	3						
vs. SFA	4	42.0	57	3						
vs. MT	6	49.2	57	3						
at UAB	6	45.0	55	5						
at #15 BYU	5	45.2	59	2						
vs. Army	4	43.0	50	1						
vs. LA Tech	4	46.5	53	1						
at FAU	8	47.9	67	2						
vs. UTEP	1	39.0	39	0						
at Southern Miss	6	47.7	55	5						
vs. North Texas	3	46.7	52	2						
vs. #16 Louisiana	2	37.0	38	0						
Totals	57	46.0	67	27						

2019 GAME-BY-GAME									
Opponent	Punts	Avg.	Long	Inside 20					
vs. UIW	3	36.7	48	2					
at Baylor	8	43.0	56	1					
vs. Army	5	42.6	53	0					
at UNT	3	39.0	48	0					
at UTEP	4	39.8	48	1					
vs. UAB	5	43.8	52	0					
vs. Rice	3	42.7	44	1					
at Texas A&M	8	39.0	50	3					
at ODU	4	36.8	45	1					
vs. USM	9	39.2	50	1					
vs. FAU	6	44.7	53	4					
at LA Tech	7	40.1	56	2					
Totals	12	40.8	56	16					



5

## HUNTER DUPLESSIS

PLACE-KICKER/ PUNTER

## 5-9 • 190 • Senior - 3L San Antonio, Texas

CAREER STATISTICS										
Year	G	FGM	FGA	Long	%	PAT	Points			
2017	1	0	0	0	0	0	0			
2018	9	0	0	0	0	0	0			
2019	12	9	11	43	81.8	25-25	52			
2020	12	17	20	50	85.0	40-41	91			
2021	2	6	6	46	100.0	10-10	28			
Totals	36	32	37	50	86.4	75-76	171			

2021 GAME-BY-GAME								
Opponent	FG	FGA	Long	PAT				
at Illinois	3	3	32	4-4				
vs. Lamar	3	3	46	6-6				
Totals	6	6	46	10-10				

2020 GAME-I	BY-GAME			
Opponent	FG	FGA	Long	PAT
at Texas State	3	3	42	6-6
vs. SFA	1	1	28	3-3
vs. MT	3	3	35	4-4
at UAB	2	2	48	1-1
at #15 BYU	2	2	39	2-2
vs. Army	1	1	50	1-2
vs. LA Tech	2	3	37	3-3
at FAU	1	1	49	0-0
vs. UTEP	1	1	49	7-7
at Southern Miss	0	0	-	3-3
vs. North Texas	0	1	-	7-7
vs. #16 Louisiana	1	2	20	3-3
Totals	17	20	50	40-41

2019 GAME-BY-GAME										
Opponent	FG	FGA	Long	PAT						
UIW	0	0	0	5-5						
at Baylor	0	0	0	2-2						
Army	0	1	0	1-1						
at UNT	1	2	25	0-0						
at UTEP	2	2	43	2-2						
vs. UAB	0	0	0	2-2						
vs. Rice	1	1	34	2-2						
at Texas A&M	0	0	0	2-2						
at ODU	1	1	22	3-3						
vs. USM	1	1	25	2-2						
vs. FAU	1	1	41	1-1						
at LA Tech	2	2	28	3-3						
Totals	9	11	43	25-25						



# 20

## DENZEL FEASTER

**INSIDE LINEBACKER** 

## 6-3 • 225 • Senior - TR Austin, Texas

CA	CAREER STATISTICS (2015-20 AT KANSAS)									
Year	Pos.	G-GS	Tackles	Sacks-Yds.	TFL-Yds.	FF	FR	PBU	QBH	
2015	LB	6-0	0	0-0	0-0	0	0	0	0	
2016	LB	7-0	8	0-0	0-0	1	1	0	0	
2018	LB	12-1	8	0-0	1.0-5	0	1	0	0	
2020	LB	5-5	20	0-0	1.5-1	1	0	0	0	
2021	LB	2-0	7	0-0	0-0	0	0	0	0	
Totals		32-6	43	0-0	2.5-6	2	2	0	0	

2021 GAME-BY-GAME									
Opponent Tackles Sacks TFL-Y FC PBU Int. QBH									
at Illinois	4	0-0	0-0	0	0	0	0		
vs. Lamar	3	0-0	0-0	0	0	0	0		
Totals	7	0-0	0-0	0	0	0	0		





## ZAKHARI **FRANKLIN**

**WIDE RECEIVER** 

## 6-1 • 185 • Junior - 2L Cedar Hill, Texas

CA	REER	STA	TIST	ICS							
Year	G-GS	Att.	Yds.	Avg.	TD	LG	Rec.	Yds.	Avg.	TD	LG
2019	9-4	0	0	0	0	0	38	491	12.9	3	65
2020	10-9	1	8	8.0	0	8	49	694	14.2	7	52
2021	2-2	0	0	0	0	0	14	232	16.6	2	32
Totals	21-15	1	8	8.0	0	8	101	1,417	14.0	12	65

2021 G	AME-	BY-G	AME					
Opponent	Att.	Yds.	TD	Long	Rec.	Yds.	TD	Long
at Illinois	0	0	0	0	10	155	1	25
vs. Lamar	0	0	0	0	4	77	1	32
Totals	0	0	0	0	14	232	2	32

2020 G	AME-	-BY-G	AME					
Opponent	Att.	Yds.	TD	Long	Rec.	Yds.	TD	Long
at Texas St.		DNP						
vs. SFA		DNP						
vs. MT	0	0	0	0	6	119	1	48
at UAB	0	0	0	0	2	10	0	11
at #15 BYU	1	8	0	8	7	79	1	32
vs. Army	0	0	0	0	12	138	2	24
vs. LA Tech	0	0	0	0	2	24	0	21
at FAU	0	0	0	0	3	20	0	13
vs. UTEP	0	0	0	0	6	118	1	45
at S. Miss	0	0	0	0	3	22	1	9
vs. UNT	0	0	0	0	3	49	0	23
vs. #16 LA	0	0	0	0	5	115	1	52
Totals	1	8	0	8	49	694	7	52

2019 G	AME-	BY-G	AME					
Opponent	Att.	Yds.	TD	Long	Rec.	Yds.	TD	Long
vs. UIW	0	0	0	0	1	7	0	7
at Baylor	0	0	0	0	1	6	0	6
vs. Army		DNP						
at UNT	0	0	0	0	3	17	0	8
at UTEP		DNP						
vs. UAB		DNP						
vs. Rice	0	0	0	0	4	26	2	10
at TAMU	0	0	0	0	4	46	0	20
at ODU	0	0	0	0	6	134	0	65
vs. USM	0	0	0	0	7	97	0	35
vs. FAU	0	0	0	0	7	98	1	40
at LA Tech	0	0	0	0	5	60	0	24
Totals	0	0	0	0	38	491	3	65





PETER GRAY

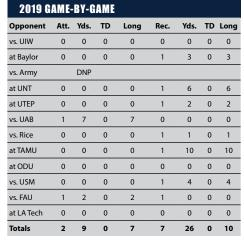
**TIGHT END** 

## 6-4 • 250 • Junior - 1L Tupelo, Miss.

CA	REE	R STA	TISTIC	S					
Year	Pos.	G-GS	Tackles	Sacks-Yds.	TFL-Yds.	FF	FR	PBU	QBH
2018	DL	3-0	3	0-0	0-0	0	0	0	0
2019	DL	0-0	0	0-0	0-0	0	0	0	0
2020	DL	9-1	3	0-0	0.5-2	0	0	0	0
Totals		12-1	6	0-0	0.5-2	0	0	0	0

2021 GAME-BY-GAME									
Opponent	Att.	Yds.	TD	Long	Rec.	Yds.	TD	Long	
at Illinois			DNP						
vs. Lamar			DNP						
Totals	0	0	0	0	0	0	0	0	

2020 GAME-BY-GAME										
Opponent	Tackles	Sacks	TFL-Y	FC	PBU	Int.	QBH			
at Texas State	1	0-0	0.5-2	0	0	0	0			
vs. SFA	0	0-0	0-0	0	0	0	0			
vs. MT	1	0-0	0-0	0	0	0	0			
at UAB	0	0-0	0-0	0	0	0	0			
at #15 BYU		DNP								
vs. Army		DNP								
vs. LA Tech		DNP								
at FAU	0	0-0	0-0	0	0	0	0			
vs. UTEP	0	0-0	0-0	0	0	0	0			
at Southern Miss	0	0-0	0-0	0	0	0	0			
vs. North Texas	1	0-0	0-0	0	0	0	0			
vs. #16 Louisiana	0	0-0	0-0	0	0	0	0			
Totals	3	0-0	0.5-2	0	0	0	0			



2019 GAME-E	BY-GAM	IE .					
Opponent	Tackles	Sacks	TFL-Y	FC	PBU	Int.	QBH
vs. UIW	2	0-0	0-0	0	0	0	0
at Baylor		DNP					
vs. Army	1	0-0	0-0	0	0	0	0
at UNT	3	0-0	0-0	0	0	0	1
at UTEP		DNP					
vs. UAB		DNP					
vs. Rice		DNP					
at Texas A&M		DNP					
at ODU		DNP					
vs. USM		DNP					
vs. FAU		DNP					
at LA Tech		DNP					
Totals	6	0-0	0-0	0	0	0	1

0-0

0-0

0-0

0-0 1.0-4

0-0 0-0 0

0-0

0-0

2

0

0



*14* 

DYWAN GRIFFIN

**CORNERBACK** 



41

DE'MARCO GUIDRY

**INSIDE LINEBACKER** 

## 6-0 • 220 • Senior - 3L La Marque, Texas

**CAREER STATISTICS** 



2018 GAME-BY-GAME

Opponent vs. UTEP

at Rice

at UAB

vs. FIU

Totals

at Marshall

vs. North Texas

vs. LA Tech

at Southern Miss

*15* 

Tackles Sacks TFL-Y FC PBU Int. QBH

0

0 0 0 0

0 0 0

0 0 0 0

0

0-0 0 0 0 0

0-0 0 0 0 0

1.0-4 0

0

0

0

0

0

TREVOR HARMANSON

**INSIDE LINEBACKER** 

## 5-11 • 180 • Junior - 2L New Orleans, La.

GA	MEER	9 II	11191	169							
Year	G-GS	Att.	Yds.	Avg.	TD	LG	Rec.	Yds.	Avg.	TD	LG
2019	11-1	2	9	4.5	0	7	7	26	3.7	0	10
2020	1-0	0	0	0	0	0	0	0	0	0	0
2021	1-0	0	0	0	0	0	0	0	0	0	0
Totals	13-1	2	9	4.5	0	7	7	26	3.7	0	10

ZUZI GAM	ZUZI GAME-BY-GAME										
Opponent	Tackles	Sacks	TFL-Y	FC	PBU	Int.	QBH				
at Illinois		DNP									
vs. Lamar	0	0-0	0-0	0	1	0	0				
Totals	0	0-0	0-0	0	1	0	0				

2020 GAME-BY-GAME									
Opponent	Tackles	Sacks	TFL-Y	FC	PBU	Int.	QBH		
at Texas State		DNP							
vs. SFA		DNP							
vs. MT		DNP							
at UAB		DNP							
at #15 BYU		DNP							
vs. Army		DNP							
vs. LA Tech		DNP							
at FAU		DNP							
vs. UTEP	0	0-0	0-0	0	0	0	0		
at Southern Miss		DNP							
vs. North Texas		DNP							
vs. #16 Louisiana		DNP							
Totals	0	0-0	0-0	0	0	0	0		

Year	Pos.	G-GS	Tackles	Sacks-Yds.	TFL-Yds.	FF	FR	PBU	QBH
2018	LB	8-0	8	0-0	1.0-4	0	0	0	0
2019	LB	3-0	6	0-0	0-0	0	1	0	1
2020	LB	10-0	27	1.0-7	2.0-9	1	0	0	0
2021	LB	0-0	0	0	0	0	0	0	0
Totals		21-0	41	1.0-7	3.0-13	1	1	0	1

2021 GAM	2021 GAME-BY-GAME									
Opponent	Tackles	Sacks	TFL-Y	FC	PBU	Int.	QBH			
at Illinois		DNP								
vs. Lamar		DNP								
Totals	0	0-0	0-0	0	0	0	0			

2020 GAME	-BY-GAN	IE.					
Opponent	Tackles	Sacks	TFL-Y	FC	PBU	Int.	QBH
at Texas State	4	0-0	0.5-0	0	0	0	0
vs. SFA	0	0-0	0-0	0	0	0	0
vs. MT	2	1.0-7	1.0-7	0	0	0	0
at UAB	1	0-0	0-0	0	0	0	0
at #15 BYU	2	0-0	0-0	0	0	0	0
vs. Army	2	0-0	0-0	0	0	0	0
vs. LA Tech	3	0-0	0-0	0	0	0	0
at FAU	5	0-0	0.5-2	0	0	0	0
vs. UTEP		DNP					
at Southern Miss		DNP					
vs. North Texas	3	0-0	0-0	0	0	0	0
#16 Louisiana	5	0-0	0-0	1	0	0	0
Totals	27	1 0-7	2 0-9	1		0	0

## 6-3 • 225 • Senior - 2L Dickinson, Texas

CA	REE	R STA	TISTIC	S					
Year	Pos.	G-GS	Tackles	Sacks-Yds.	TFL-Yds.	FF	FR	PBU	QBH
2019	LB	12-8	48	0-0	8.5-19	0	1	1	0
2020	LB	12-12	73	1.0-4	9.0-31	1	1	3	7
2021	LB	2-2	12	0-0	0-0	0	0	0	0
Totals		26-22	133	1.0-4	17.5-50	1	2	4	7

2021 GAME-BY-GAME										
Opponent	Tackles	Sacks	TFL-Y	FC	PBU	Int.	QBH			
at Illinois	9	0-0	0-0	0	0	0	0			
vs. Lamar	3	0-0	0-0	0	0	0	0			
Totals	12	0-0	0-0	0	0	0	0			

2020 GAME-	BY-GAM	E					
Opponent	Tackles	Sacks	TFL-Y	FC	PBU	Int.	QBH
at Texas State	5	0-0	0.5-0	0	0	0	0
vs. SFA	7	0.5-2	1.5-3	0	0	0	2
vs. MT	8	0-0	1.5-13	0	0	0	1
at UAB	4	0-0	1.0-3	0	0	1	0
at #15 BYU	5	0-0	1.0-1	0	0	0	0
vs. Army	5	0-0	0-0	0	0	0	0
vs. LA Tech	8	0.5-2	0.5-2	0	0	0	1
at FAU	7	0-0	2.0-4	0	0	0	1
vs. UTEP	2	0-0	0-0	0	0	0	0
at Southern Miss	8	0-0	0-0	0	1	0	0
vs. North Texas	9	0-0	0-0	1	1	0	2
vs. #16 Louisiana	5	0-0	0-0	0	1	0	0
Totals	73	1.0-4	9.0-31	1	3	1	7

2019 GAME-I	BY-GAM	E					
Opponent	Tackles	Sacks	TFL-Y	FC	PBU	Int.	QBH
vs. UIW	2	0-0	0-0	0	0	0	0
at Baylor	1	0-0	1.0-1	0	0	0	0
vs. Army	0	0-0	0-0	0	0	0	0
at UNT	1	0-0	0-0	0	0	0	0
at UTEP	7	0-0	3.0-6	0	0	0	0
vs. UAB	8	0-0	1.0-6	0	0	0	0
vs. Rice	4	0-0	0-0	0	0	0	0
at Texas A&M	1	0-0	0-0	0	0	0	0
at ODU	3	0-0	1.0-3	0	0	0	0
vs. USM	10	0-0	0-0	0	1	0	0
vs. FAU	7	0-0	1.0-1	0	0	0	0
at LA Tech	4	0-0	1.5-2	0	0	0	0
Totals	48	0-0	8.5-19	0	1	0	0



0

FRANK HARRIS

QUARTERBACK

6-0 • 200 • Senior - 2L Schertz, Texas

KEEK	9 I A	ПЭТ	Ш	•						
G-GS	Rush	Yds	TD	Comp.	Att.	Int.	Pct.	Yds.	TD	Long
4-4	39	126	0	66	91	2	72.5	486	3	37
11-10	95	528	9	159	250	6	63.6	1,630	12	54
2-2	9	36	1	33	47	0	70.2	398	1	43
17-16	143	690	10	258	388	8	66.5	2,514	16	54
	G-GS 4-4 11-10 2-2	G-GS Rush 4-4 39 11-10 95 2-2 9	G-GS         Rush         Yds           4-4         39         126           11-10         95         528           2-2         9         36	G-GS         Rush         Yds         TD           4-4         39         126         0           11-10         95         528         9           2-2         9         36         1	G-GS         Rush         Vds         TD         Comp.           4-4         39         126         0         66           11-10         95         528         9         159           2-2         9         36         1         33	G-GS         Rush         Yds         TD         Comp.         Att.           4-4         39         126         0         66         91           11-10         95         528         9         159         250           2-2         9         36         1         33         47	G-GS         Rush         Yds         TD         Comp.         Att.         Int.           4-4         39         126         0         66         91         2           11-10         95         528         9         159         250         6           2-2         9         36         1         33         47         0	G-GS         Rush         Vds         TD         Comp.         Att.         Int.         Pct.           4-4         39         126         0         66         91         2         72.5           11-10         95         528         9         159         250         6         63.6           2-2         9         36         11         33         47         0         70.2	4-4         39         126         0         66         91         2         72.5         486           11-10         95         528         9         159         250         6         63.6         1,630           2-2         9         36         1         33         47         0         70.2         398	G-GS         Rush         Yds         TD         Comp.         Att.         Int.         Ptc.         Yds.         TD           4-4         39         126         0         66         91         2         72.5         486         3           11-10         95         528         9         159         250         6         63.6         16.3         12           2-2         9         36         13         33         47         0         70.2         398         1

2021 GAN	IE-BY-GAM	E						
Opponent	Comp AttInt.	Yds.	TD	Long	Rush	Yds.	TD	Long
at Illinois	20-32-0	280	1	43	8	33	1	17
vs. Lamar	13-15-0	118	0	31	1	3	0	3
Totals	33-47-0	398	1	43	9	36	1	17

2020 GAM	E-BY-GAN	IE .						
Opponent	Comp AttInt.	Yds.	TD	Long	Rush	Yds.	TD	Long
at Texas State	23-31-0	169	1	44	11	51	3	23
vs. SFA	23-36-1	269	1	35	17	104	2	23
vs. MT	7-13-0	70	1	25	4	7	0	20
at UAB		DNP						
at #15 BYU	7-13-1	58	0	21	2	4	0	3
vs. Army	3-8-0	31	1	20	3	21	0	8
vs. LA Tech	18-33-2	189	0	54	10	5	0	10
at FAU	12-26-0	109	0	18	14	66	0	50
vs. UTEP	22-26-0	312	3	45	5	43	2	35
at Southern Miss	12-19-1	71	1	18	5	23	0	9
vs. North Texas	19-24-0	144	2	23	6	113	1	71
vs. #16 Louisiana	13-21-1	208	2	54	18	91	1	15
Totals	159-250-6	1,630	12	54	95	528	9	71

2019 GAN	NE-BY-GAM	E						
Opponent	Comp AttInt.	Yds.	TD	Long	Rush	Yds.	TD	Long
vs. UIW	28-36-1	206	3	36	15	123	0	24
at Baylor	15-24-0	93	0	17	9	3	0	8
vs. Army	23-31-1	187	0	37	14	1	0	7
at UNT	0-0-0	0	0	0	1	-1	0	-1
at UTEP		DNP						
vs. UAB		DNP						
vs. Rice		DNP						
at TAMU		DNP						
at ODU		DNP						
vs. USM		DNP						
vs. FAU		DNP						
at LA Tech		DNP						
Totals	66-91-2	486	3	37	39	126	0	24



1

JAYLON **HAYNES** 

DEFENSIVE LINEMAN

6-2 • 300 • Senior - 4L Wharton, Texas

GA	KEE	1 9 I A	119110	9					
Year	Pos.	G-GS	Tackles	Sacks-Yds.	TFL-Yds.	FF	FR	PBU	QBH
2017	DT	4-0	4	0-0	1.0-7	0	0	0	0
2018	DT	12-1	18	1.0-7	2.0-9	1	0	0	0
2019	DT	12-10	40	2.0-9	12.5-35	1	1	2	6
2020	DL	9-8	20	4.0-12	6.0-15	0	0	0	3
2021	DL	2-2	5	0-0	1-2	0	0	0	0
Totals		39-21	86	7.0-28	22.5-62	2	1	2	9

2021 GAME-BY-GAME											
Opponent	Tackles	Sacks	TFL-Y	FC	PBU	Int.	QBH				
at Illinois	4	0-0	1-2	0	0	0	0				
vs. Lamar	1	0-0	0-0	0	0	0	0				
Totals	5	0-0	1-2	0	0	0	0				

2020 GAME-	BY-GAN	IE.					
Opponent	Tackles	Sacks	TFL-Y	FC	PBU	Int.	QBH
at Texas State	4	1.0-2	2.0-4	0	0	0	0
vs. SFA	6	2.0-4	3.0-5	0	0	0	0
vs. MT	0	0-0	0-0	0	0	0	1
at UAB		DNP					
at #15 BYU		DNP					
vs. Army	3	0-0	0-0	0	0	0	0
vs. LA Tech	1	0-0	0-0	0	0	0	1
at FAU		DNP					
vs. UTEP	1	0-0	0-0	0	0	0	0
at Southern Miss	1	0-0	0-0	0	0	0	0
vs. North Texas	3	1.0-6	1.0-6	0	0	0	1
vs. #16 Louisiana	1	0-0	0-0	0	0	0	0
Totals	20	4.0-12	6.0-15	0	0	0	3

2019 GAME-BY-GAME											
Opponent	Tackles	Sacks	TFL-Y	FC	PBU	Int.	QBH				
vs. UIW	3	1.0-7	1.0-7	0	0	0	2				
at Baylor	0	0-0	0-0	0	0	0	0				
vs. Army	7	0-0	0-0	0	0	0	0				
at UNT	2	0-0	1.0-1	0	0	0	0				
at UTEP	2	0-0	0-0	0	0	0	1				
vs. UAB	2	0-0	0.5-2	0	0	0	0				
vs. Rice	5	0-0	3.0-5	0	1	0	0				
at Texas A&M	5	0-0	0.5-1	0	0	0	0				
at ODU	4	1.0-2	2.5-4	0	0	0	0				
vs. USM	3	0-0	3.0-9	1	0	0	0				
vs. FAU	4	0-0	1.0-6	0	1	0	3				
at LA Tech	3	0-0	00	0	0	0	0				
Totals	40	3.0-16	12.5-35	1	2	0	6				

2018 GAME-BY-GAME											
Opponent	Tackles	Sacks	TFL-Y	FC	PBU	Int.	QBH				
at Arizona State	3	0-0	0-0	0	0	0	0				
vs. Baylor	2	1.0-7	1.0-7	0	0	0	0				
at Kansas State	2	0-0	1.0-2	1	0	0	0				
vs. Texas State	0	0-0	0-0	0	0	0	0				
vs. UTEP	3	0-0	0-0	0	0	0	0				
at Rice	2	0-0	0-0	0	0	0	0				
vs. LA Tech	0	0-0	0-0	0	0	0	0				
at Southern Miss	1	0-0	0-0	0	0	0	0				
at UAB	3	0-0	0-0	0	0	0	0				
vs. FIU	0	0-0	0-0	0	0	0	0				
at Marshall	2	0-0	0-0	0	0	0	0				
vs. North Texas	0	0-0	0-0	0	0	0	0				
Totals	18	1.0-7	2.0-9	1	0	0	0				

2017 GAME-I	2017 GAME-BY-GAME										
Opponent	Tackles	Sacks	TFL-Y	FC	PBU	Int.	QBH				
vs. Houston		DNP									
at Baylor		DNP									
vs. Southern	1	0-0	1.0-1	0	0	0	0				
at Texas State	1	0-0	0-0	0	0	0	0				
vs. Southern Miss		DNP									
at North Texas		DNP									
vs. Rice		DNP									
at UTEP	1	0-0	0-0	0	0	0	0				
at FIU		DNP									
vs. UAB		DNP									
vs. Marshall	1	0-0	0-0	0	0	0	0				
at LA Tech		DNP									
Totals	4	0-0	1.0-1	0	0	0	0				



DEQUARIUS **HENRY** 

**OUTSIDE LINEBACKER** 

### 6-3 • 240 • Senior - 4L Houston, Texas

GA	11144	1 9 I A	119116	9					
Year	Pos.	G-GS	Tackles	Sacks-Yds.	TFL-Yds.	FF	FR	PBU	QBH
2017	DE	3-0	2	0-0	0.5-1	0	0	0	0
2018	DE	12-0	24	4.0-28	5.0-30	2	1	0	2
2019	DE	12-0	29	5.0-34	9.0-50	1	0	0	3
2020	LB	12-1	22	1.0-6	2.0-7	1	0	0	1
2021	LB	2-0	2	0-0	0-0	0	0	0	1
Totals		41-1	79	10.0-68	16.0-86	4	1	0	7

2021 GAME-BY-GAME									
Opponent	Tackles	Sacks	TFL-Y	FC	PBU	Int.	QBH		
at Illinois	0	0-0	0-0	0	0	0	1		
vs. Lamar	2	0-0	0-0	0	0	0	0		
Totals	2	0-0	0-0	0	0	0	1		

2020 GAME	-BY-GAN	IE .					
Opponent	Tackles	Sacks	TFL-Y	FC	PBU	Int.	QBH
at Texas State	4	0-0	0-0	0	0	0	1
vs. SFA	2	0-0	1.0-1	0	0	0	0
vs. MT	3	0-0	0-0	0	0	0	0
at UAB	3	0-0	0-0	0	0	0	0
at #15 BYU	1	0-0	0-0	0	0	0	0
vs. Army	1	0-0	0-0	0	0	0	0
vs. LA Tech	0	0-0	0-0	0	0	0	0
at FAU	1	0-0	0-0	0	0	0	0
vs. UTEP	1	1.0-6	1.0-6	1	0	0	0
at Southern Miss	0	0-0	0-0	0	0	0	0
vs. North Texas	4	0-0	0-0	0	0	0	0
vs. #16 Louisiana	2	0-0	0-0	0	0	0	0
Totals	22	1.0-6	2.0-7	1	0	0	1

2019 GAM	E-BY-GAN	E					
Opponent	Tackles	Sacks	TFL-Y	FC	PBU	Int.	QBH
vs. UIW	2	1.0-1	1.0-1	0	0	0	0
at Baylor	1	0-0	0-0	0	0	0	0
vs. Army	2	0-0	0-0	0	0	0	0
at UNT	0	0-0	0-0	0	0	0	0
at UTEP	3	1.0-8	2.0-13	0	0	0	0
vs. UAB	4	0-0	0-0	0	0	0	0
vs. Rice	6	1.5-17	3.5-24	1	0	0	0
at Texas A&M	3	0-0	0-0	0	0	0	1
at ODU	1	0-0	0-0	0	0	0	0
vs. USM	2	0.5-5	0.5-5	0	0	0	0
vs. FAU	1	0-0	0-0	0	0	0	2
at LA Tech	4	1.0-3	2.0-7	0	0	0	0
Totals	29	5.0-34	9.0-50	1	0	0	3

2018 GAME-	BY-GAN	E					
Opponent	Tackles	Sacks	TFL-Y	FC	PBU	Int.	QBH
at Arizona State	0	0-0	0-0	0	0	0	0
vs. Baylor	1	0-0	0-0	0	0	0	0
at Kansas State	2	0-0	0-0	0	0	0	0
vs. Texas State	1	1.0-8	1.0-8	0	0	0	0
vs. UTEP	6	1.0-3	2.0-5	1	0	0	0
at Rice	3	0-0	0-0	0	0	0	0
vs. LA Tech	3	1.0-8	1.0-8	1	0	0	0
at Southern Miss	2	0-0	0-0	0	0	0	0
at UAB	1	0-0	0-0	0	0	0	0
vs. FIU	3	1.0-9	1.0-9	0	0	0	1
at Marshall	1	0-0	0-0	0	0	0	1
vs. North Texas	1	0-0	0-0	0	0	0	0
Totals	24	4.0-28	5.0-30	2	0	0	2

2017 GAME-	BY-GAM	E					
Opponent	Tackles	Sacks	TFL-Y	FC	PBU	Int.	QBH
vs. Houston		DNP					
at Baylor	1	0-0	0-0	0	0	0	0
vs. Southern	0	0-0	0-0	0	0	0	0
at Texas State	1	0-0	0.5-1	0	0	0	0
vs. Southern Miss		DNP					
at North Texas		DNP					
vs. Rice		DNP					
at UTEP							
at FIU		DNP					
vs. UAB		DNP					
vs. Marshall							
at LA Tech		DNP					
Totals	4	0-0	1.0-1	0	0	0	0





CLARENCE **HICKS** 

**OUTSIDE LINEBACKER** 

## 6-2 • 225 • Senior - 2L Pensacola, Fla.

CA	REEF	R STA	TISTIC	S					
Year	Pos.	G-GS	Tackles	Sacks-Yds.	TFL-Yds.	FF	FR	PBU	QBH
2019	DE	12-0	25	2.0-3	10.0-18	1	0	1	3
2020	LB	12-8	46	0.0-0	4.5-11	1	0	2	7
2021	LB	2-1	3	0-0	1-1	0	0	0	0
Totals		26-9	74	2.0-3	15.5-30	2	0	3	10

2021 GAME-BY-GAME										
Opponent	Tackles	Sacks	TFL-Y	FC	PBU	Int.	QBH			
at Illinois	3	0-0	1-1	0	0	0	0			
vs. Lamar	0	0-0	0-0	0	0	0	0			
Totals	3	0-0	1-1	0	0	0	0			

ZUZU GAME-BY-GAME											
Opponent	Tackles	Sacks	TFL-Y	FC	PBU	Int.	QBH				
at Texas State	4	0-0	1.5-4	0	1	0	0				
vs. SFA	5	0-0	0.5-0	1	0	0	0				
vs. MT	6	0-0	0-0	0	0	0	1				
at UAB	2	0-0	0-0	0	0	0	0				
at #15 BYU	2	0-0	0-0	0	0	0	0				
vs. Army	4	0-0	0-0	0	0	0	0				
vs. LA Tech	4	0-0	0.5-2	0	0	0	1				
at FAU	5	0-0	0.5-2	0	0	0	0				
vs. UTEP	1	0-0	0-0	0	0	0	2				
at Southern Miss	3	0-0	1.0-1	0	1	0	2				
vs. North Texas	4	0-0	0-0	0	0	1	1				
vs. #16 Louisiana	6	0-0	1.0-2	0	0	0	0				
Totals	46	0-0	4.5-11	1	2	1	7				

2019 GAME-BY-GAME											
Opponent	Tackles	Sacks	TFL-Y	FC	PBU	Int.	QBH				
vs. UIW	1	0-0	0-0	0	0	0	1				
at Baylor	0	0-0	0-0	0	0	0	0				
vs. Army	0	0-0	0-0	0	0	0	0				
at UNT	2	0-0	1.0-2	0	0	0	0				
at UTEP	1	0-0	1.0-2	0	0	0	0				
vs. UAB	0	0-0	0-0	0	0	0	1				
vs. Rice	0	0-0	0-0	0	0	0	0				
at Texas A&M	3	0-0	1.0-1	0	0	0	0				
at ODU	5	1.0-0	1.0-2	0	0	0	0				
vs. USM	3	0-0	3.0-4	0	1	0	1				
vs. FAU	4	0-0	2.0-4	0	0	0	0				
at LA Tech	6	1.0-3	1.0-3	0	0	0	0				
Totals	25	2.0-3	10.0-18	1	1	0	3				



## MALIK JONES

**OUTSIDE LINEBACKER** 

#### 6-2 • 190 • Sophomore - TR Grenada, Miss.

CA	REEF	r sta	TISTIC	S					
Year	Pos.	G-GS	Tackles	Sacks-Yds.	TFL-Yds.	FF	FR	PBU	QBH
2021	LB	2-0	2	0-0	0-0	0	0	0	0
Totals		2-0	2	0-0	0-0	0	0	0	0

ZUZI GAME-BY-GAME											
Opponent	Tackles	Sacks	TFL-Y	FC	PBU	Int.	QBH				
at Illinois	0	0-0	0-0	0	0	0	0				
vs. Lamar	2	0-0	0-0	0	0	0	0				
Totals	2	0-0	0-0	0	0	0	0				



*13* 

SHELDON

WIDE RECEIVER

## 5-9 • 160 • Senior - 3L New Orleans, La.

CA	REER	STA	TIST	ICS							
Year	G-GS	Att.	Yds.	Avg.	TD	LG	Rec.	Yds.	Avg.	TD	LG
2018	10-2	1	3	3.0	0	3	10	74	7.4	0	18
2019	12-10	1	-4	-4.0	0	-4	31	259	8.4	0	36
2020	12-6	0	0	0.0	0	0	11	134	12.2	0	27
2021	2-0	0	0	0.0	0	0	1	7	7.0	0	7
Totals	36-18	2	-1	-0.5	0	3	53	474	8.9	0	36

2021 G	AME-	BY-G	AME					
Opponent	Att.	Yds.	TD	Long	Rec.	Yds.	TD	Long
at Illinois	0	0	0	0	0	0	0	0
vs. Lamar	0	0	0	0	1	7	0	7
Totals	0	0	0	0	1	7	0	7

2020 G	AME:	-BY-C	AME					
Opponent	Att.	Yds.	TD	Long	Rec.	Yds.	TD	Long
at Texas St.	0	0	0	0	2	14	0	9
vs. SFA	0	0	0	0	4	54	0	27
vs. MT	0	0	0	0	1	16	0	16
at UAB	0	0	0	0	1	16	0	16
at #15 BYU	0	0	0	0	1	21	0	21
vs. Army	0	0	0	0	0	0	0	0
vs. LA Tech	0	0	0	0	1	10	0	10
at FAU	0	0	0	0	0	0	0	0
vs. UTEP	0	0	0	0	0	0	0	0
at S. Miss	0	0	0	0	0	0	0	0
vs. UNT	0	0	0	0	1	3	0	3
vs. #16 LA	0	0	0	0	0	0	0	0
Totals	0	0	0	0	11	134	0	27

2019 G	AME-	BY-G	AME					
	Att.	Yds.	TD	Long	Rec.	Yds.	TD	Long
vs. UIW	0	0	0	0	2	8	0	5
at Baylor	0	0	0	0	2	10	0	5
vs. Army	0	0	0	0	3	13	0	14
at UNT	0	0	0	0	6	41	0	12
at UTEP	0	0	0	0	0	0	0	0
vs. UAB	0	0	0	0	0	0	0	0
vs. Rice	0	0	0	0	2	15	0	13
at TAMU	0	0	0	0	0	0	0	0
at ODU	0	0	0	0	3	8	0	4
vs. USM	0	0	0	0	2	31	0	18
vs. FAU	0	0	0	0	2	13	0	10
at LA Tech	0	0	0	0	8	115	0	36
Totals	0	0	0	0	31	259	0	36

2018 G	AME-	BY-G	AME					
	Att.	Yds.	TD	Long	Rec.	Yds.	TD	Long
at Ariz. St.	0	0	0	0	1	8	0	8
at Kansas St.	0	0	0	0	0	0	0	0
vs. TXST	1	3	0	3	0	0	0	0
vs. UTEP	0	0	0	0	1	8	0	8
at Rice	0	0	0	0	0	0	0	0
vs. LA Tech	0	0	0	0	2	10	0	6
at UAB	0	0	0	0	0	0	0	0
vs. FIU	0	0	0	0	0	0	0	0
at Marshall	0	0	0	0	3	18	0	11
vs. UNT	0	0	0	0	3	30	0	18
Totals	1	3	0	3	10	74	0	18



**85** 

KENNEDY **LEWIS** 

WIDE RECEIVER

### 6-3 • 190 • Freshman - TR Melissa, Texas

UA	GAREER STATISTICS (ZUZU AT TENAS)											
Year	G-GS	Att.	Yds.	Avg.	TD	LG	Rec.	Yds.	Avg.	TD	LG	
2020	2-0	0	0	0	0	0	1	37	37.0	0	37	
2021	1-0	0	0	0	0	0	0	0	0	0	0	
Totals	3-0	0	0	0	0	0	1	37	37.0	0	37	

2021 G	AME-	BY-G	AME					
Opponent	Att.	Yds.	TD	Long	Rec.	Yds.	TD	Long
at Illinois			DNP					
vs. Lamar	0	0	0	0	0	0	0	0
Totals	0	0	0	0	0	0	0	0



8

JAMAL LIGON

**INSIDE LINEBACKER** 

#### 6-2 • 220 • Sophomore - 1L Tyler, Texas

CA	REEF	R STA	TISTIC	S					
Year	Pos.	G-GS	Tackles	Sacks-Yds.	TFL-Yds.	FF	FR	PBU	QBH
2020	LB	11-9	72	4.0-26	7.5-42	2	2	1	4
2021	LB	2-2	10	0-0	0-0	0	0	0	0
Totals		13-11	82	4.0-26	7.5-42	2	2	1	4

2021 GAME-BY-GAME											
Opponent	Tackles	Sacks	TFL-Y	FC	PBU	Int.	QBH				
at Illinois	6	0-0	0-0	0	0	0	0				
vs. Lamar	5	0-0	0-0	0	0	0	0				
Totals	10	0-0	0-0	0	0	0	0				

2020 GAME-	BY-GAN	IE .					
Opponent	Tackles	Sacks	TFL-Y	FC	PBU	Int.	QBH
at Texas State	4	1.0-2	1.0-2	0	0	0	0
vs. SFA	2	0-0	1.0-13	0	0	0	0
vs. MT	19	1.5-10	1.5-10	0	0	0	2
at UAB	5	0-0	0-0	1	0	0	0
at #15 BYU	3	0-0	0-0	0	0	0	0
vs. Army	9	0-0	0-0	0	0	0	0
vs. LA Tech	7	0.5-2	1.5-4	0	1	0	0
at FAU	3	0-0	0.5-0	0	0	0	0
vs. UTEP	7	0-0	0.5-1	0	0	0	1
at Southern Miss	9	1.0-12	1.0-12	1	0	0	0
vs. North Texas	4	0-0	0-0	0	1	0	0
vs. #16 Louisana		DNP					
Totals	72	4.0-26	7.5-42	2	2	0	3



*38* 

TYLER MAHNKE

INSIDE LINEBACKER

## 6-3 • 235 • Senior - 3L San Jose, Calif.

CA	REE	R STA	TISTIC	S					
Year	Pos.	G-GS	Tackles	Sacks-Yds.	TFL-Yds.	FF	FR	PBU	QBH
2018	LB	12-0	6	0-0	0-0	0	0	0	0
2019	LB	12-0	5	0-0	0-0	0	0	0	0
2020	LB	10-3	34	0-0	2.0-3	1	0	2	0
2021	LB	2-0	2	0-0	0.5-0	0	0	0	0
Totals		36-3	47	0-0	2.5-3	1	0	2	0

2021 GAME-BY-GAME										
Opponent	Tackles	Sacks	TFL-Y	FC	PBU	Int.	QBH			
at Illinois	1	0-0	0-0	0	0	0	0			
vs. Lamar	1	0-0	0.5-0	0	0	0	0			
Totals	1	0-0	0.5-0	0	0	0	0			

2020 GAME	-BY-GAN	IE					
Opponent	Tackles	Sacks	TFL-Y	FC	PBU	Int.	QBH
at Texas State	7	0-0	0.5-1	0	0	0	0
vs. SFA		DNP					
vs. MT		DNP					
at UAB	1	0-0	0-0	0	0	0	0
at #15 BYU	1	0-0	0-0	0	1	0	0
vs. Army	3	0-0	0-0	0	0	0	0
vs. LA Tech	1	0-0	0-0	1	0	0	0
at FAU	4	0-0	0.5-1	0	1	0	0
vs. UTEP	2	0-0	0-0	0	0	0	0
at Southern Miss	2	0-0	0-0	0	0	0	0
vs. North Texas	5	0-0	1.0-1	0	0	0	0
vs. #16 Louisiana	8	0-0	0-0	0	0	0	0
Totals	34	0-0	2.0-3	1	2	0	0

2019 GAME-I	BY-GAM	E					
Opponent	Tackles	Sacks	TFL-Y	FC	PBU	Int.	QBH
vs. UIW	1	0-0	0-0	0	0	0	0
at Baylor	3	0-0	0-0	0	0	0	0
vs. Army	0	0-0	0-0	0	0	0	0
at UNT	0	0-0	0-0	0	0	0	0
at UTEP	0	0-0	0-0	0	0	0	0
vs. UAB	0	0-0	0-0	0	0	0	0
vs. Rice	0	0-0	0-0	0	0	0	0
at Texas A&M	0	0-0	0-0	0	0	0	0
at ODU	0	0-0	0-0	0	0	0	0
vs. USM	0	0-0	0-0	0	0	0	0
vs. FAU	0	0-0	0-0	0	0	0	0
at LA Tech	1	0-0	0-0	0	0	0	0
Totals	5	0-0	0-0	0	0	0	0

2018 GAME-	BY-GAM	E					
Opponent	Tackles	Sacks	TFL-Y	FC	PBU	Int.	QBH
at Arizona State	0	0-0	0-0	0	0	0	0
vs. Baylor	0	0-0	0-0	0	0	0	0
at Kansas State	1	0-0	0-0	0	0	0	0
vs. Texas State	0	0-0	0-0	0	0	0	0
vs. UTEP	2	0-0	0-0	0	0	0	0
at Rice	1	0-0	0-0	0	0	0	0
vs. LA Tech	0	0-0	0-0	0	0	0	0
at Southern Miss	0	0-0	0-0	0	0	0	0
at UAB	0	0-0	0-0	0	0	0	0
vs. FIU	2	0-0	0-0	0	0	0	0
at Marshall	0	0-0	0-0	0	0	0	0
vs. North Texas	0	0-0	0-0	0	0	0	0
Totals	6	0-0	0-0	0	0	0	0



BRANDON MATTERSON

**DEFENSIVE LINE** 



CA	REEI	R STA	TISTIC	S					
Year	Pos.	G-GS	Tackles	Sacks-Yds.	TFL-Yds.	FF	FR	PBU	QBH
2018	DT	10-0	10	0-0	1.5-5	0	0	0	0
2019	DT	9-0	13	0-0	2.0-6	1	1	0	0
2020	DL	10-10	30	2.0-19	4.5-23	0	0	0	4
2021	DL	2-2	5	0-0	0-0	0	0	0	0
Totals		31-12	55	2.0-19	8.0-34	1	1	0	4

2021 GAME-	BY-GAM	E					
Opponent	Tackles	Sacks	TFL-Y	FC	PBU	Int.	QBH
at Illinois	2	0-0	0-0	0	0	0	0
vs. Lamar	3	0-0	0-0	0	0	0	0
Totals	5	0-0	0-0	0	0	0	0

2020 GAME	-BY-GAN	IE .					
Opponent	Tackles	Sacks	TFL-Y	FC	PBU	Int.	QBH
at Texas State	1	0-0	0-0	0	0	0	0
vs. SFA	4	0-0	0.5-1	0	0	0	1
vs. MT	0	0-0	0-0	0	0	0	0
at UAB	3	0-0	0-0	0	0	0	0
at #15 BYU	4	0-0	1.0-2	0	0	0	0
vs. Army	4	0-0	0-0	0	0	0	0
vs. LA Tech	3	1.0-13	1.0-13	0	0	0	1
at FAU	5	1.0-6	2.0-7	0	0	0	1
vs. UTEP		DNP					
at Southern Miss		DNP					
vs. North Texas	2	0-0	0-0	0	0	0	1
vs. #16 Louisiana	4	0-0	0-0	0	0	0	0
Totals	30	2.0-19	4.5-23	0	0	0	4

2019 GAM	E-BY-GAM	E					
Opponent	Tackles	Sacks	TFL-Y	FC	PBU	Int.	QBH
vs. UIW	0	0-0	0-0	0	0	0	0
at Baylor	1	0-0	0-0	0	0	0	0
vs. Army	2	0-0	1-4	1	0	0	0
at UNT	3	0-0	0-0	0	0	0	0
at UTEP		DNP					
vs. UAB	2	0-0	1.0-2	0	0	0	0
vs. Rice		DNP					
at Texas A&M		DNP					
at ODU	2	0-0	0-0	0	0	0	0
vs. USM	2	0-0	0-0	0	0	0	0
vs. FAU	0	0-0	0-0	0	0	0	0
at LA Tech	1	0-0	0-0	0	0	0	0
Totals	12	0-0	2.0-6	1	0	0	0



<u>12</u>

EDDIE LEE MARBURGER

QUARTERBACK

## 6-1 • 205 • Freshman - HS McAllen, Texas

CA	REER	STAT	(IS)	TIC:	S						
<b>r</b> ear	G-GS	Rush	Yds	TD	Comp.	Att.	Int.	Pct.	Yds.	TD	Long
2021	1-0	0	0	0	2	4	0	50.0	69	0	60
Totals	1-0	0	0	0	2	4	0	50.0	69	0	60

2021 GAME-	BY-GAM	E						
Opponent	Comp AttInt.	Yds.	TD	Long	Rush	Yds.	TD	Long
at Illnois		DNP						
vs. Lamar	2-4-0	69	0	60	0	0	0	0
Totals	2-4-0	69	0	60	0	0	0	0



**26**COREY

**MAYFIELD JR.** 

**CORNERBACK** 

## 5-11 • 190 • Senior - 3L Forney, Texas

CA	REE	R STA	TISTIC	S					
Year	Pos.	G-GS	Tackles	Sacks-Yds.	TFL-Yds.	FF	FR	PBU	QBH
2018	СВ	10-2	10	0-0	0-0	0	0	0	0
2019	СВ	11-8	19	0-0	1.0-2	0	0	4	0
2020	СВ	12-12	37	1.0-9	3.0-11	1	0	6	1
2021	СВ	2-1	3	0-0	0-0	0	0	0	0
Totals		44-23	69	1.0-9	4.0-13	1	0	10	1

2021 GAME-BY-GAME											
Opponent	Tackles	Sacks	TFL-Y	FC	PBU	Int.	QBH				
at Illinois	2	0-0	0-0	0	0	0	0				
vs. Lamar	1	0-0	0-0	0	0	0	0				
Totals	3	0-0	0-0	0	0	0	0				

2020 GAME-BY-GAME										
Opponent	Tackles	Sacks	TFL-Y	FC	PBU	Int.	QBH			
at Texas State	4	0-0	1.0-1	0	0	1	0			
vs. SFA	2	0-0	0-0	0	0	0	0			
vs. MT	5	0-0	0-0	0	1	0	0			
at UAB	2	0-0	0	0	0	1	0			
at #15 BYU	6	0-0	0-0	1	1	0	0			
vs. Army	2	1.0-9	1.0-9	0	1	0	0			
vs. LA Tech	4	0-0	0-0	0	2	0	1			
at FAU	4	0-0	1.0-1	0	1	0	0			
vs. UTEP	3	0-0	0-0	0	0	0	0			
at Southern Miss	2	0-0	0-0	0	0	0	0			
vs. North Texas	1	0-0	0-0	0	0	0	0			
vs. #16 Louisiana	2	0-0	0-0	0	0	0	0			
Totals	37	0-0	3.0-11	1	5	2	1			

2019 GAME-BY-GAME										
Opponent	Tackles	Sacks	TFL-Y	FC	PBU	Int.	QBH			
vs. UIW	1	0-0	0-0	0	0	0	0			
at Baylor	4	0-0	1.0-2	0	2	0	0			
vs. Army	0	0-0	0-0	0	0	0	0			
at UNT	2	0-0	0-0	0	0	0	0			
at UTEP	3	0-0	0-0	0	1	0	0			
vs. UAB	4	0-0	0-0	0	1	0	0			
vs. Rice	0	0-0	0-0	0	0	0	0			
at Texas A&M	2	0-0	0-0	0	0	0	0			
at ODU	2	0-0	0-0	0	0	0	0			
vs. USM	0	0-0	0-0	0	0	0	0			
vs. FAU	1	0-0	0-0	0	0	0	0			
at LA Tech		DNP								
Totals	19	0-0	1.0-2	0	4	0	0			

2018 GAME-BY-GAME										
Opponent	Tackles	Sacks	TFL-Y	FC	PBU	Int.	QBH			
at Kansas State	0	0-0	0-0	0	0	0	0			
vs. Texas State	2	0-0	0-0	0	0	0	0			
vs. UTEP	0	0-0	0-0	0	0	0	0			
at Rice	0	0-0	0-0	0	0	0	0			
vs. LA Tech	1	0-0	0-0	0	0	0	0			
at Southern Miss	0	0-0	0-0	0	1	0	0			
at UAB	1	0-0	0-0	0	0	0	0			
vs. FIU	2	0-0	0-0	0	0	0	0			
at Marshall	3	0-0	0-0	0	0	0	0			
vs. North Texas	1	0-0	0-0	0	0	0	0			
Totals	10	0-0	00	0	1	0	0			



SINCERE McCORMICK

**RUNNING BACK** 

## 5-9 • 205 • Junior - 2L Converse, Texas

CAREER STATISTICS											
Year	G-GS	Att.	Yds.	Avg.	TD	LG	Rec.	Yds.	Avg.	TD	LG
2019	12-11	177	983	5.6	8	54	24	194	8.1	1	44
2020	11-11	249	1,467	5.9	11	69	20	131	6.6	0	30
2021	2-2	38	163	4.3	2	18	1	-1	0.0	0	0
Totals	25-24	464	2,613	5.6	21	69	45	324	7.2	1	44

2021 G	2021 GAME-BY-GAME												
Opponent	Att.	Yds.	TD	Long	Rec.	Yds.	TD	Long					
at Illinois	31	117	0	13	1	-1	0	0					
vs. Lamar	7	46	2	18	0	0	0	0					
Totals	38	163		13	1	-1	0	0					

2020 G	AME:	-BY-G	AME					
Opponent	Att.	Yds.	TD	Long	Rec.	Yds.	TD	Long
at Texas St.	29	197	1	58	2	8	0	6
vs. SFA	19	98	0	37	4	47	0	30
vs. MT	19	82	2	16	2	25	0	24
at UAB	22	150	1	27	0	0	0	0
at #15 BYU	11	42	0	23	2	0	0	23
vs. Army	18	133	0	26	1	0	0	0
vs. LA Tech	37	165	3	45	2	12	0	11
at FAU	16	54	0	8	2	17	0	9
vs. UTEP			DNP					
at S. Miss	32	173	2	69	2	10	0	7
vs. UNT	23	251	2	65	1	3	0	3
vs. Louisiana	23	122	0	29	0	0	0	0
Totals	249	1,467	11	69	18	122	0	30

2019 G	AME-	BY-G	AME					
Opponent	Att.	Yds.	TD	Long	Rec.	Yds.	TD	Long
vs. UIW	12	74	0	47	5	18	0	8
at Baylor	12	87	2	54	0	0	0	0
vs. Army	5	28	1	11	3	26	0	10
at UNT	16	62	0	20	1	1	0	1
at UTEP	22	189	1	51	1	7	0	7
vs. UAB	16	34	1	12	1	15	0	15
vs. Rice	14	94	1	32	2	39	0	33
at TAMU	12	43	0	18	2	43	0	44
at ODU	23	137	2	46	3	11	0	6
vs. USM	16	44	0	13	1	14	0	14
vs. FAU	12	76	0	28	1	8	0	8
at LA Tech	17	119	0	51	4	12	1	6
Totals	177	983	8	54	24	194	1	44



*33* 

LAMONTE **MCDOUGLE** 

**DEFENSIVE LINE** 

### 6-0 • 290 • Junior - TR Pompano Beach, Fla.

CAREER STATISTICS (2017 AT WVU, 2019 AT WSU)										
Year	Pos.	G-GS	Tackles	Sacks-Yds.	TFL-Yds.	FF	FR	PBU	QBH	
2017	DL	13-9	23	2.0-15	4.0-18	1	1	0	0	
2019	DL	13-1	14	0-0	2.5-4	0	1	0	0	
2021	DL	2-0	1	0-0	0.5-1	0	0	0	0	
Totals		28-10	38	2.0-15	7.0-23	1	2	0	0	

2021 GAME	2021 GAME-BY-GAME									
Opponent	Tackles	Sacks	TFL-Y	FC	PBU	Int.	QBH			
at Illinois	0	0-0	0-0	0	0	0	0			
vs. Lamar	1	0-0	0.5-1	0	0	0	0			
Totals	1	0-0	0.5-1	0	0	0	0			



**25** 

AVERY MORRIS

INSIDE LINEBACKER

## 6-2 • 225 • Sophomore - 1L Humble, Texas

CA	CAREER STATISTICS											
Year	Pos.	G-GS	Tackles	Sacks-Yds.	TFL-Yds.	FF	FR	PBU	QBH			
2020	LB	5-0	1	0-0	0-0	0	0	0	0			
2021	LB	2-0	6	0-0	0-0	0	0	0	1			
Totals		7-0	7	0-0	0-0	0	0	0	1			

2021 GAME-BY-GAME										
Opponent	Tackles	Sacks	TFL-Y	FC	PBU	Int.	QBH			
at Illinois	0	0-0	0-0	0	0	0	0			
vs. Lamar	5	0-0	0-0	0	0	0	1			
Totals 5 0-0 0-0 0 0 1										

2020 GAME-BY-GAME										
Opponent	Tackles	Sacks	TFL-Y	FC	PBU	Int.	QBH			
at Texas State		DNP								
vs. SFA	1	0-0	0-0	0	0	0	0			
vs. MT	0	0-0	0-0	0	0	0	0			
at UAB		DNP								
at #15 BYU		DNP								
vs. Army		DNP								
vs. LA Tech		DNP								
at FAU		DNP								
vs. UTEP	0	0-0	0-0	0	0	0	0			
at Southern Miss	0	0-0	0-0	0	0	0	0			
vs. North Texas	0	0-0	0-0	0	0	0	0			
#16 Louisiana		DNP								
Totals	1	0-0	0-0	0	0	0	0			



# LOWELL NARCISSE

QUARTERBACK



## 11

## KELECHI NWACHUKU

**SAFETY** 



## **11**

# TYKEE OGLE-KELLOGG

**WIDE RECEIVER** 

## 6-2 • 255 • Senior - 2L Vacherie, La.

CA	CAREER STATISTICS													
Year	G-GS	Rush	Yds	TD	Comp.	Att.	Int.	Pct.	Yds.	TD	Long			
2019	11-7	118	492	4	107	201	5	53.2	1,226	8	65			
2020	4-1	32	126	0	35	56	0	62.5	417	3	34			
2021	0-0	0	0	0	0	0	0	0.0	0	0	0			
Totals	16-8	150	618	4	142	257	5	55.3	1,643	11	65			

2021 GAME-BY-GAME												
Opponent	Comp AttInt.	Yds.	TD	Long	Rush	Yds.	TD	Long				
at Illinois		DNP										
vs. Lamar		DNP										
Totals	0-0-0	0	0	0	0	0	0	0				

2020 GAME-BY-GAME												
Opponent	Comp AttInt.	Yds.	TD	Long	Rush	Yds.	TD	Long				
at Texas State	DNP											
vs. SFA	0-0-0	0	0	0	6	24	0	7				
vs. MT	DNP											
at UAB	2-5-0	33	0	23	7	42	0	25				
at #15 BYU	17-20-0	229	2	34	9	13	0	14				
vs. Army	16-31-0	155	1	24	10	47	0	20				
vs. LA Tech	DNP											
at FAU	DNP											
vs. UTEP	DNP											
at S. Miss	DNP											
vs. UNT	DNP											
vs. #16 LA	DNP											
Totals	35-56-0	417	3	34	32	126	0	25				

2019 GAM	E-BY-GAM	E						
Opponent	Comp AttInt.	Yds.	TD	Long	Rush	Yds.	TD	Long
vs. UIW	0-0-0	0	0	0	2	8	0	4
at Baylor	2-6-0	9	0	6	3	12	0	5
vs. Army	0-1-0	0	0	0	2	7	1	5
at UNT	16-36-2	124	0	25	15	98	0	42
at UTEP	6-14-0	46	1	18	19	115	1	21
vs. UAB	8-19-0	94	0	35	17	89	1	25
vs. Rice	19-29-1	212	2	33	7	32	0	14
at Texas A&M	7-14-0	90	0	44	15	54	1	13
at ODU	18-23-0	240	1	65	12	29	0	8
vs. USM	21-40-1	325	2	75	18	31	0	13
vs. FAU	10-19-1	86	2	26	7	20	0	13
at LA Tech		DNP						
Totals	107-201-5	1,226	8	75	118	492	4	42

## 6-0 • 210 • Junior - 2L McAllen, Texas

CAREER STATISTICS												
Year	Pos.	G-GS	Tackles	Sacks-Yds.	TFL-Yds.	FF	FR	PBU	QBH			
2018	S	3-0	0	0-0	0-0	0	0	0	0			
2019	S	12-6	36	0-0	1.0-4	0	0	3	0			
2020	S	12-2	56	0-0	0-0	0	0	3	0			
2021	S	2-0	3	0-0	0-0	0	0	0	0			
Totals		30-8	95	0-0	1.0-4	0	0	6	0			

2021 GAME-BY-GAME											
Opponent	Tackles	Sacks	TFL-Y	FC	PBU	Int.	QBH				
at Illinois	1	0-0	0-0	0	0	0	0				
vs. Lamar	2	0-0	0-0	0	0	0	0				
Totals	3	0-0	0-0	0	0	0	0				

2020 GAME-BY-GAME												
Opponent	Tackles	Sacks	TFL-Y	FC	PBU	Int.	QBH					
at Texas State	2	0-0	0-0	0	0	0	0					
vs. SFA	4	0-0	0-0	0	0	0	0					
vs. MT	4	0-0	0-0	0	2	0	0					
at UAB	2	0-0	0-0	0	0	0	0					
at #15 BYU	7	0-0	0-0	0	0	0	0					
vs. Army	16	0-0	0-0	0	0	0	0					
vs. LA Tech	6	0-0	0-0	0	0	0	0					
at FAU	5	0-0	0-0	0	0	0	0					
vs. UTEP	0	0-0	0-0	0	0	0	0					
at Southern Miss	3	0-0	0-0	0	0	0	0					
vs. North Texas	6	0-0	0-0	0	1	0	0					
vs. #16 Louisiana	0	0-0	0-0	0	0	0	0					
Totals	56	0-0	0-0	0	3	0	0					

Opponent	Tackles	Sacks	TFL-Y	FC	PBU	Int.	QBH
vs. UIW	1	0-0	0-0	0	0	0	0
at Baylor	2	0-0	0-0	0	0	0	0
vs. Army	1	0-0	0-0	0	0	0	0
at UNT	0	0-0	0-0	0	1	0	0
at UTEP	1	0-0	0-0	0	0	0	0
vs. UAB	2	0-0	0-0	0	2	0	0
vs. Rice	3	0-0	0-0	0	0	0	0
at Texas A&M	6	0-0	0-0	0	0	0	0
at ODU	3	0-0	0-0	0	0	0	0
vs. USM	2	0-0	0-0	0	0	0	0
vs. FAU	6	0-0	1.0-4	0	0	0	0
at LA Tech	9	0-0	0-0	0	0	0	0
Totals	36	0-0	1.0-4	0	3	0	0

## 6-5 • 200 • Junior - 2L Alcoa, Tenn.

CA	REER	STA	TIST	ICS							
Year	G-GS	Att.	Yds.	Avg.	TD	LG	Rec.	Yds.	Avg.	TD	LG
2018	11-6	0	0	0	0	0	14	179	12.8	3	36
2019	3-0	0	0	0	0	0	6	57	9.5	1	36
2020	6-0	0	0	0	0	0	11	169	15.4	1	54
2021	2-0	0	0	0	0	0	2	24	12.0	0	20
Totals	22-6	0	0	0	0	0	33	429	13.0	5	54

2021 GAME-BY-GAME												
Opponent	Att.	Yds.	TD	Long	Rec.	Yds.	TD	Long				
at Illinois	0	0	0	0	0	0	0	0				
vs. Lamar	0	0	0	0	2	24	0	20				
Totals	0	0	0	0	2	24	0	20				

2020 GAME-BY-GAME												
Opponent	Att.	Yds.	TD	Long	Rec.	Yds.	TD	Long				
at Texas St.		DNP										
vs. SFA		DNP										
vs. MT		DNP										
at UAB		DNP										
at #15 BYU		DNP										
vs. Army	0	0	0	0	0	0	0	0				
vs. LA Tech	0	0	0	0	4	96	0	54				
at FAU	0	0	0	0	3	23	0	11				
vs. UTEP	0	0	0	0	2	32	1	17				
at S. Miss	0	0	0	0	0	0	0	0				
vs. UNT	0	0	0	0	2	18	0	10				
vs. #16 LA		DNP										
Totals	0	0	0	0	11	169	1	54				

2019 G	2019 GAME-BY-GAME											
	Att.	Yds.	TD	Long	Rec.	Yds.	TD	Long				
vs. UIW	0	0	0	0	1	36	1	36				
at Baylor	0	0	0	0	4	15	0	5				
vs. Army	0	0	0	0	1	6	0	6				
at UNT		DNP										
at UTEP		DNP										
vs. UAB		DNP										
vs. Rice		DNP										
at TAMU		DNP										
at ODU		DNP										
vs. USM		DNP										
vs. FAU		DNP										
at LA Tech		DNP										
Totals	0	0	0	0	6	56	1	36				

2018 G	AME-	BY-G	AME					
Opponent	Att.	Yds.	TD	Long	Rec.	Yds.	TD	Long
at Ariz. St.	0	0	0	0	2	18	0	9
vs. Baylor	0	0	0	0	2	18	0	11
at Kansas St.	0	0	0	0	3	38	0	24
vs. TXST	0	0	0	0	1	7	1	7
vs. UTEP	0	0	0	0	2	41	1	26
at Rice	0	0	0	0	0	0	0	0
vs. LA Tech	0	0	0	0	0	0	0	0
at USM	0	0	0	0	1	11	0	11
at UAB	0	0	0	0	0	0	0	0
vs. FIU	0	0	0	0	1	36	1	36
at Marshall	0	0	0	0	2	10	0	5
Totals	0	0	0	0	14	179	3	36



EVERETT ORNSTEIN

**PLACE-KICKER** 

#### 6-0 • 175 • Sophomore - 1L Houston, Texas

CA	REER	STAT	ISTICS			
Year	G	ко	YDS	AVG	ТВ	ОВ
2020	5	20	1,190	59.5	9	0
2021	1	3	184	61.3	1	2
Totals	6	23	1,374	59.7	10	2

2021 GAME-	BY-GAME			
Opponent	FG	FGA	Long	PAT
at Illinois	0	0	0	0-0
vs. Lamar	1	1	23	0-0
Totals	1	1	23	0-0

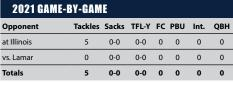


ANTONIO PARKS

SAFETY

### 5-8 • 190 • Senior - 2L Reserve, La.

CA	CAREER STATISTICS (2017-18 AT ARIZONA)										
Year	Pos.	G-GS	Tackles	Sacks-Yds.	TFL-Yds.	FF	FR	PBU	QBH		
2017	S	13-0	7	0-0	0-0	0	0	1	0		
2018	S	11-0	2	0-0	0-0	0	0	0	0		
2019	S	11-0	10	0-0	0-0	1	0	0	0		
2020	S	12-10	50	0-0	4.0-9	1	1	2	2		
2021	S	2-2	5	0-0	0-0	0	0	0	0		
Totals		49-12	74	0-0	4.0-9	2	1	3	2		



2020 GAME-	BY-GAN	1E					
Opponent	Tackles	Sacks	TFL-Y	FC	PBU	Int.	QBH
at Texas State	3	0-0	0-0	0	0	0	0
vs. SFA	3	0-0	0-0	0	0	0	0
vs. MT	5	0-0	1.0-2	0	0	0	0
at UAB	5	0-0	1.0-2	0	0	0	1
at #15 BYU	7	0-0	1.0-2	0	0	0	0
vs. Army	2	0-0	1.0-3	0	1	0	0
vs. LA Tech	6	0-0	0-0	1	0	1	0
at FAU	2	0-0	0-0	0	0	0	0
vs. UTEP	2	0-0	0-0	0	0	0	0
at Southern Miss	3	0-0	0-0	0	0	0	0
vs. North Texas	4	0-0	0-0	0	1	0	0
#16 Louisiana	8	0-0	0-0	0	0	0	1
Totals	50	0-0	4.0-9	1	2	1	2

2019 GAME-BY-GAME										
Opponent	Tackles	Sacks	TFL-Y	FC	PBU	Int.	QBH			
vs. UIW	DNP									
at Baylor	0	0-0	0-0	0	0	0	0			
vs. Army	0	0-0	0-0	0	0	0	0			
at UNT	0	0-0	0-0	0	0	0	0			
at UTEP	0	0-0	0-0	0	0	0	0			
vs. UAB	2	0-0	0-0	1	0	0	0			
vs. Rice	2	0-0	0-0	0	0	0	0			
at Texas A&M	0	0-0	0-0	0	0	0	0			
at ODU	0	0-0	0-0	0	0	0	0			
vs. USM	0	0-0	0-0	0	0	0	0			
vs. FAU	0	0-0	0-0	0	0	0	0			
at LA Tech	1	0-0	0-0	0	0	0	0			
Totals	10	0-0	0-0	1	0	0	0			



**27** 

JARRETT PRESTON

SAFETY

## 6-0 • 190 • Junior - 2L Missouri City, Texas

GA	11144	1 9 I A	119116	9					
Year	Pos.	G-GS	Tackles	Sacks-Yds.	TFL-Yds.	FF	FR	PBU	QBH
2018	LB	4-0	0	0-0	0-0	0	0	0	0
2019	LB	12-0	7	0-0	0-0	0	0	0	0
2020	S	8-0	3	0-0	0-0	0	0	0	0
2021	S	2-0	2	0-0	1.0-4	0	0	0	0
Totals		25-0	12	0-0	1.0-4	0	0	0	0

2U21 GAME-BY-GAME										
Opponent	Tackles	Sacks	TFL-Y	FC	PBU	Int.	QBH			
at Illinois	0	0-0	0-0	0	0	0	0			
vs. Lamar	2	0-0	1.0-4	0	0	0	0			
Totals	2	0-0	1.0-4	0	0	0	0			

2020 GAME-	2020 GAME-BY-GAME											
Opponent	Tackles		TFL-Y	FC	PBU	Int.	QBH					
at Texas State	2	0-0	0-0	0	0	0	0					
vs. SFA	0	0-0	0-0	0	0	0	0					
vs. MT	0	0-0	0-0	0	0	0	0					
at UAB	0	0-0	0-0	0	0	0	0					
at #15 BYU	0	0-0	0-0	0	0	0	0					
vs. Army	0	0-0	0-0	0	0	0	0					
vs. LA Tech	1	0-0	0-0	0	0	0	0					
at FAU		DNP										
vs. UTEP		DNP										
at Southern Miss		DNP										
vs. North Texas		DNP										
vs. #16 Louisiana	0	0-0	0-0	0	0	0	0					
Totals	3	0-0	0-0	0	0	0	0					
2019 GAME-I	BY-GAM	E										

ZU19 GAME	·BY-GAM	IE .					
Opponent	Tackles	Sacks	TFL-Y	FC	PBU	Int.	QBH
vs. UIW	0	0-0	0-0	0	0	0	0
at Baylor	1	0-0	0-0	0	0	0	0
vs. Army	0	0-0	0-0	0	0	0	0
at UNT	1	0-0	0-0	0	0	0	0
at UTEP	1	0-0	0-0	0	0	0	0
vs. UAB	0	0-0	0-0	0	0	0	0
vs. Rice	0	0-0	0-0	0	0	0	0
at Texas A&M	1	0-0	0-0	0	0	0	0
at ODU	0	0-0	0-0	0	0	0	0
vs. USM	0	0-0	0-0	0	0	0	0
vs. FAU	1	0-0	0-0	0	0	0	0
at LA Tech	0	0-0	0-0	0	0	0	0
Totals	7	0-0	0-0	0	0	0	0



17

DRU **Prox** 

INSIDE LINEBACKER

### 6-2 • 225 • Senior - TR Kaufman, Texas

CA	CAREER STATISTICS (2017-20 AT KANSAS)										
Year	Pos.	G-GS	Tackles	Sacks-Yds.	TFL-Yds.	FF	FR	PBU	QBH		
2017	LB	7-0	12	0-0	0.5-1	0	0	0	0		
2018	LB	12-0	4	0-0	0-0	0	0	0	0		
2019	LB	4-4	39	2.0-22	2.5-22	1	0	1	0		
2020	LB	3-3	23	0-0	3.5-17	0	0	0	0		
2021	LB	2-0	4	0-0	0.5-1	0	0	0	0		
Totals		28-7	81	2.0-22	7.0-41	1	0	1	0		

2021 GAME-BY-GAME										
Opponent	Tackles	Sacks	TFL-Y	FC	PBU	Int.	QBH			
at Illinois	3	0-0	0.5-1	0	0	0	0			
vs. Lamar	1	0-0	0-0	0	0	0	0			
Totals	4	0-0	0.5-1	0	0	0	0			



## JIMMORI ROBINSON

**OUTSIDE LINEBACKER** 

6-6 • 235 • Sophomore - TR Alexandria, Va.

CA	CAREER STATISTICS												
Year	Pos.	G-GS	Tackles	Sacks-Yds.	TFL-Yds.	FF	FR	PBU	QBH				
2021	LB	1-0	1	0-0	0-0	0	0	0	0				
Totals		1-0	1	0-0	0-0	0	0	0	0				

2021 GAME-BY-GAME											
Opponent	Tackles	Sacks	TFL-Y	FC	PBU	Int.	QBH				
at Illinois		DNP									
vs. Lamar	1	0-0	0-0	0	0	0	0				
Totals	1	0-0	0-0	0	0	0	0				



21

KEN Robinson

**CORNERBACK** 

5-11 • 175 • Sophomore - 1L Grand Prairie, Texas

CAREER STATISTICS												
Year	Pos.	G-GS	Tackles	Sacks-Yds.	TFL-Yds.	FF	FR	PBU	QBH			
2019	СВ	4-0	1	0-0	0-0	0	0	0	0			
2020	СВ	9-5	28	0-0	1.0-2	1	0	3	0			
2021	СВ	2-1	3	0-0	1.0-1	0	0	1	0			
Totals		15-6	32	0-0	1.0-2	1	0	4	0			

2021 GAME-BY-GAME											
Opponent	Tackles	Sacks	TFL-Y	FC	PBU	Int.	QBH				
at Illinois	0	0-0	0-0	0	1	0	0				
vs. Lamar	3	0-0	1.0-1	0	0	0	0				
Totals	3	0-0	1.0-1	0	1	0	0				

2020 GAME-	BY-GAN	IE .					
Opponent	Tackles	Sacks	TFL-Y	FC	PBU	Int.	QBH
at Texas State		DNP					
vs. SFA		DNP					
vs. MT		DNP					
at UAB	0	0-0	0-0	0	0	0	0
at #15 BYU	3	0-0	0-0	0	0	0	0
vs. Army	10	0-0	0-0	1	0	0	0
vs. LA Tech	2	0-0	1.0-2	0	0	0	0
at FAU	2	0-0	0-0	0	0	0	0
vs. UTEP	5	0-0	0-0	0	1	0	0
at Southern Miss	4	0-0	0-0	0	0	0	0
vs. North Texas	1	0-0	0-0	0	1	0	0
vs. #16 Louisiana	1	0-0	0-0	0	1	0	0
Totals	28	0-0	1.0-2	1	3	0	0

2019 GAME-	BY-GAM	IE .					
Opponent	Tackles	Sacks	TFL-Y	FC	PBU	Int.	QBH
vs. UIW	0	0-0	0-0	0	0	0	0
at Baylor	1	0-0	0-0	0	0	0	0
vs. Army		DNP					
at UNT	0	0-0	0-0	0	0	0	0
at UTEP		DNP					
vs. UAB		DNP					
vs. Rice		DNP					
at Texas A&M		DNP					
at ODU		DNP					
vs. USM		DNP					
vs. FAU		DNP					
at LA Tech	0	0-0	0-0	0	0	0	0
Totals	1	0-0	0-0	0	0	0	0



*13* 

JAMAL **SAM** 

**SAFETY** 

#### 5-9 • 185 • Sophomore - 1L New Orleans, La.

CA	CAREER STATISTICS												
Year	Pos.	G-GS	Tackles	Sacks-Yds.	TFL-Yds.	FF	FR	PBU	QBH				
2019	S	12-2	24	0-0	0.5-1	2	0	0	0				
2020	S	0-0	0	0-0	0-0	0	0	0	0				
2021	S	0-0	0	0-0	0-0	0	0	0	0				
Totals		12-2	24	0-0	0.5-1	2	0	0	0				

2021 GAME	2U21 GAME-BY-GAME											
Opponent	Tackles	Sacks	TFL-Y	FC	PBU	Int.	QBH					
at Illinois		DNP										
vs. Lamar		DNP										
Totals	0	0-0	0-0	0	0	0	0					

2019 GAME-BY-GAME												
Opponent	Tackles	Sacks	TFL-Y	FC	PBU	Int.	QBH					
vs. UIW	0	0-0	0-0	0	0	0	0					
at Baylor	5	0-0	0-0	1	0	0	0					
vs. Army	1	0-0	0-0	0	0	0	0					
at UNT	1	0-0	0-0	0	0	0	0					
at UTEP	1	0-0	0-0	0	0	0	0					
vs. UAB	0	0-0	0-0	0	0	0	0					
vs. Rice	2	0-0	0-0	0	0	0	0					
at Texas A&M	1	0-0	0-0	0	0	0	0					
at ODU	0	0-0	0-0	0	0	0	0					
vs. USM	5	0-0	0-0	1	0	0	0					
vs. FAU	5	0-0	0.5-1	0	0	0	0					
at LA Tech	3	0-0	0-0	0	0	0	0					
Totals	24	0-0	0.5-1	2	0	0	0					



**87** 

GAVIN SHARP

**TIGHT END** 

## 6-5 • 235 • Senior - 3L Leander, Texas

CA	REER	STA	TIST	ICS							
Year	G-GS	Att.	Yds.	Avg.	TD	LG	Rec.	Yds.	Avg.	TD	LG
2018	12-8	0	0	0	0	0	16	114	7.1	0	36
2019	11-4	0	0	0	0	0	11	74	6.7	1	15
2020	9-2	0	0	0	0	0	6	67	11.2	0	21
2021	1-0	0	0	0	0	0	0	0	0	0	0
Totals	33-14	0	0	0	0	0	33	255	7.7	1	36
<b>^</b>			V-I-				ъ.	_	V-1-	<b>T</b> D	

Opponent	Att.	Yds.	TD	Long	Rec.	Yds.	TD	Long
at Illinois			DNP					
vs. Lamar	0	0	0	0	0	0	0	0
Totals	0	0	0	0	0	0	0	0

2020 G	AME	-BY-G	AME					
Opponent	Att.	Yds.	TD	Long	Rec.	Yds.	TD	Long
at Texas St.	0	0	0	0	1	2	0	2
vs. SFA	0	0	0	0	1	8	0	8
vs. MT	0	0	0	0	1	17	0	17
at UAB	0	0	0	0	0	0	0	0
at #15 BYU	0	0	0	0	1	21	0	21
vs. Army		DNP						
vs. LA Tech	0	0	0	0	2	19	0	10
at FAU	0	0	0	0	0	0	0	0
vs. UTEP		DNP						
at S. Miss		DNP						
vs. UNT	0	0	0	0	0	0	0	0
vs. #16 LA	0	0	0	0	0	0	0	0
Totals	0	0	0	0	6	67	0	21

2019 G	AME-	BY-G	AME					
	Att.	Yds.	TD	Long	Rec.	Yds.	TD	Long
vs. UIW	0	0	0	0	3	18	1	10
at Baylor	0	0	0	0	0	0	0	0
vs. Army	0	0	0	0	3	23	0	12
at UNT	0	0	0	0	0	0	0	0
at UTEP	0	0	0	0	0	0	0	0
vs. UAB	0	0	0	0	0	0	0	0
vs. Rice	0	0	0	0	1	9	0	9
at TAMU	0	0	0	0	2	20	0	15
at ODU		DNP						
vs. USM	0	0	0	0	1	0	0	0
vs. FAU	0	0	0	0	0	0	0	0
at LA Tech	0	0	0	0	1	4	0	4
Totals	0	0	0	0	11	74	1	15

2018 G	2018 GAME-BY-GAME										
Opponent	Att.	Yds.	TD	Long	Rec.	Yds.	TD	Long			
at Ariz. St.	0	0	0	0	1	4	0	4			
vs. Baylor	0	0	0	0	1	5	0	5			
at Kansas St.	0	0	0	0	0	0	0	0			
vs. TXST	0	0	0	0	5	26	0	10			
vs. UTEP	0	0	0	0	1	4	0	4			
at Rice	0	0	0	0	1	0	0	0			
vs. LA Tech	0	0	0	0	1	0	0	0			
at USM	0	0	0	0	1	9	0	9			
at UAB	0	0	0	0	2	42	0	36			
vs. FIU	0	0	0	0	2	26	0	18			
at Marshall	0	0	0	0	1	-2	0	0			
vs. UNT	0	0	0	0	0	0	0	0			
Totals	0	0	0	0	16	114	0	36			



RYAN SHOCKENCY

**SAFETY** 

## 6-0 • 185 • Junior - 1L Rosenberg, Texas

UA	CAREER STATISTICS										
Year	Pos.	G-GS	Tackles	Sacks-Yds.	TFL-Yds.	FF	FR	PBU	QBH		
2020	S	9-0	3	0-0	0-0	0	0	0	0		
2021	S	2-0	3	0-0	0-0	0	0	0	0		
Totals		11-0	3	0-0	0-0	0	0	0	0		

2021 GAME-BY-GAME										
Opponent	Tackles	Sacks	TFL-Y	FC	PBU	Int.	QBH			
at Illinois	0	0-0	0-0	0	0	0	0			
vs. Lamar	3	0-0	0-0	0	0	0	0			
Totals	3	0-0	0-0	0	0	0	0			

2020 GAME	-BY-GAN	IE					
Opponent	Tackles	Sacks	TFL-Y	FC	PBU	Int.	QBH
at Texas State		DNP					
vs. SFA		DNP					
vs. MT	0	0-0	0-0	0	0	0	0
at UAB	0	0-0	0-0	0	0	0	0
at #15 BYU	1	0-0	0-0	0	0	0	0
vs. Army	0	0-0	0-0	0	0	0	0
vs. LA Tech	0	0-0	0-0	0	0	0	0
at FAU		DNP					
vs. UTEP	0	0-0	0-0	0	0	0	0
at Southern Miss	1	0-0	0-0	0	0	0	0
vs. North Texas	0	0-0	0-0	0	0	0	0
vs. #16 Louisiana	1	0-0	0-0	0	0	0	0
Totals	3	0-0	0-0	0	0	0	0



17

ASYRUS SIMON

**DEFENSIVE LINE** 

## 6-4 • 265 • Sophomore - 1L Humble, Texas

CA	CAREER STATISTICS										
Year	Pos.	G-GS	Tackles	Sacks-Yds.	TFL-Yds.	FF	FR	PBU	QBH		
2020	DL	2-0	3	0-0	0-0	0	0	0	0		
2021	DL	2-0	5	0-0	0-0	0	0	0	0		
Totals		4-0	8	0-0	0-0	0	0	0	0		

2021 GAME-BY-GAME										
Opponent	Tackles	Sacks	TFL-Y	FC	PBU	Int.	QBH			
at Illinois	1	0-0	0-0	0	0	0	0			
vs. Lamar	4	0-0	0-0	0	0	0	0			
Totals 5 0-0 0-0 0 0 0 0										

2020 GAME	-BY-GAN	AE.					
Opponent	Tackles	Sacks	TFL-Y	FC	PBU	Int.	QBH
at Texas State		DNP					
vs. SFA		DNP					
vs. MT		DNP					
at UAB		DNP					
at #15 BYU	2	0-0	0-0	0	0	0	0
vs. Army	1	0-0	0-0	0	0	0	0
vs. LA Tech		DNP					
at FAU		DNP					
vs. UTEP		DNP					
at Southern Miss		DNP					
vs. North Texas		DNP					
vs. #16 Louisiana		DNP					
Totals	3	0-0	0-0	0	0	0	0



**23** 

XAVIER SPENCER

**CORNERBACK** 

## 6-1 • 185 • Sophomore - 1L Converse, Texas

CA	REEF	R STA	TISTIC	S						
Year	Pos.	G-GS	Tackles	Sacks-Yds.	TFL-Yds.	FF	FR	PBU	QBH	
2020	СВ	10-0	7	0-0	0-0	0	0	0	0	
2021	СВ	2-0	0	0-0	0-0	0	0	0	0	
Totals		12-0	7	0-0	0-0	0	0	0	0	

2021 GAME-BY-GAME										
Opponent	Tackles	Sacks	TFL-Y	FC	PBU	Int.	QBH			
at Illinois	0	0-0	0-0	0	0	0	0			
vs. Lamar	0	0-0	0-0	0	0	0	0			
Totals	0	0-0	0-0	0	0	0	0			

2020 GAME	-BY-GAN	IE .					
Opponent	Tackles	Sacks	TFL-Y	FC	PBU	Int.	QBH
at Texas State	1	0-0	0-0	0	0	0	0
vs. SFA	1	0-0	0-0	0	0	0	0
vs. MT	2	0-0	0-0	0	0	0	0
at UAB	1	0-0	0-0	0	0	0	0
at #15 BYU	0	0-0	0-0	0	0	0	0
vs. Army	0	0-0	0-0	0	0	0	0
vs. LA Tech	2	0-0	0-0	0	0	0	0
at FAU		DNP					
vs. UTEP		DNP					
at Southern Miss	0	0-0	0-0	0	0	0	0
vs. North Texas	0	0-0	0-0	0	0	0	0
vs. #16 Louisiana	0	0-0	0-0	0	0	0	0
Totals	7	0-0	0-0	0	0	0	0



*15* 

CADE **STOEVER** 

WIDE RECEIVER

## 5-10 • 190 • Junior - 1L Wimberley, Texas

CA	REER	STA	ITIST	ICS							
Year	G-GS	Att.	Yds.	Avg.	TD	LG	Rec.	Yds.	Avg.	TD	LG
2020	1-0	0	0	0.0	0	0	0	0	0.0	0	0
2021	1-0	0	0	0.0	0	0	2	84	42.0	0	60
Totals	2-0	0	0	0.0	0	0	2	84	42.0	0	60

2021 G	AME-	BY-G	AME					
Opponent	Att.	Yds.	TD	Long	Rec.	Yds.	TD	Long
at Illinois			DNP					
vs. Lamar	0	0	0	0	2	84	0	60
Totals	0	0	0	0	2	84	0	60



DADRIAN TAYLOR

**OUTSIDE LINEBACKER** 

## 5-11 • 175 • Senior - 3L Shiner, Texas

CA	REEF	R STA	TISTIC	S					
Year	Pos.	G-GS	Tackles	Sacks-Yds.	TFL-Yds.	FF	FR	PBU	QBH
2018	S	12-0	12	0-0	0-0	0	0	2	0
2019	S	10-2	9	0-0	0-0	0	0	0	0
2020	OLB	10-4	17	0-0	3.0-3	0	1	2	1
2021	OLB	2-1	8	0-0	0-0	0	0	0	0
Totals		22-7	46	0-0	3.0-3	0	0	4	1

2U21 GAME-BY-GAME										
Opponent	Tackles	Sacks	TFL-Y	FC	PBU	Int.	QBH			
at Illinois	6	0-0	0-0	0	0	0	0			
vs. Lamar	2	0-0	0-0	0	0	0	0			
Totals	8	0-0	0-0	0	0	0	0			

2020 GAME-	BY-GAN	le .					
Opponent	Tackles	Sacks	TFL-Y	FC	PBU	Int.	QBH
at Texas State	1	0-0	0-0	0	0	0	0
vs. SFA	1	0-0	0-0	0	0	0	0
vs. MT		DNP					
at UAB	3	0-0	1.0-1	0	1	0	0
at #15 BYU	1	0-0	0-0	0	0	0	1
vs. Army	0	0-0	0-0	0	0	0	0
vs. LA Tech	4	0-0	0-0	0	1	0	0
at FAU	2	0-0	0-0	0	0	0	0
vs. UTEP	2	0-0	0-0	0	0	0	0
at Southern Miss	3	0-0	2.0-2	0	0	0	0
vs. North Texas		DNP					
vs. #16 Louisiana	0	0-0	0-0	0	0	0	0
Totals	17	0-0	3.0-3	0	2	0	1

2019 GAME-I	BY-GAN	IE .					
Opponent	Tackles	Sacks	TFL-Y	FC	PBU	Int.	QBH
vs. UIW	4	0-0	0-0	0	0	0	0
at Baylor	0	1.0-2	0-0	0	0	0	0
vs. Army		DNP					
at UNT	0	0-0	0-0	0	0	0	0
at UTEP	1	0-0	0-0	0	0	0	0
vs. UAB	0	0-0	0-0	0	0	0	0
vs. Rice	0	0-0	0-0	0	0	0	0
at Texas A&M	2	0-0	0-0	0	0	1	0
at ODU	0	0-0	0-0	0	0	0	0
vs. USM	2	0-0	0-0	0	0	0	0
vs. FAU	0	0-0	0-0	0	0	0	0
at LA Tech		DNP					
Totals	9	0-0	0-0	0	0	1	0

2018 GAME-	BY-GAM	E					
Opponent	Tackles	Sacks	TFL-Y	FC	PBU	Int.	QBH
at Arizona State	0	0-0	0-0	0	0	0	0
vs. Baylor	0	0-0	0-0	0	0	0	0
at Kansas State	0	0-0	0-0	0	0	0	0
vs. Texas State	0	0-0	0-0	0	0	0	0
vs. UTEP	1	0-0	0-0	0	0	0	0
at Rice	0	0-0	0-0	0	0	0	0
vs. LA Tech	1	0-0	0-0	0	0	0	0
at Southern Miss	2	0-0	0-0	0	1	0	0
at UAB	2	0-0	0-0	0	0	0	0
vs. FIU	3	0-0	0-0	0	1	0	0
at Marshall	1	0-0	0-0	0	1	0	0
vs. North Texas	2	0-0	0-0	0	0	0	0
Totals	12	0-0	00	0	2	0	0



**12** 

DONYAI TAYLOR

**OUTSIDE LINEBACKER** 

## 6-1 • 205 • Sophomore - 1L Shiner, Texas

CA	REEI	R STA	TISTIC	S					
Year	Pos.	G-GS	Tackles	Sacks-Yds.	TFL-Yds.	FF	FR	PBU	QBH
2020	S	12-0	10	0-0	0-0	0	0	0	0
2021	OLB	2-0	2	0-0	0-0	0	0	0	0
Totals		14-0	12	0-0	0-0	0	0	0	0
20	21 G	AME-	BY-GA	ME					

2021 GAME-BY-GAME										
Opponent	Tackles	Sacks	TFL-Y	FC	PBU	Int.	QBH			
at Illinois	0	0-0	0-0	0	0	0	0			
vs. Lamar	2	0-0	0-0	0	0	0	0			
Totals	2	0-0	0-0	0	0	0	0			
0000 011										

Opponent	Tackles	Sacks	TFL-Y	FC	PBU	Int.	QBH
at Texas State	1	0-0	0-0	0	0	0	0
vs. SFA	0	0-0	0-0	0	0	0	0
vs. MT	1	0-0	0-0	0	0	1	0
at UAB	0	0-0	0-0	0	0	0	0
at #15 BYU	0	0-0	0-0	0	0	0	0
vs. Army	1	0-0	0-0	0	0	0	0
vs. LA Tech	1	0-0	0-0	0	0	0	0
at FAU	0	0-0	0-0	0	0	0	0
vs. UTEP	2	0-0	0-0	0	0	0	0
at Southern Miss	1	0-0	0-0	0	0	0	0
vs. North Texas	2	0-0	0-0	0	0	0	0
vs. #16 Louisiana	1	0-0	0-0	0	0	0	0
Totals	10	0-0	0-0	0	0	1	0



1

LEROY WATSON

**TIGHT END** 

6-5 • 275 • Senior - 2L Snellville, Ga.

CA	REER	STA	TIST	ICS							
Year	G-GS	Att.	Yds.	Avg.	TD	LG	Rec.	Yds.	Avg.	TD	LG
2019	12-10	0	0	0	0	0	4	56	14.0	1	37
2020	12-11	0	0	0	0	0	14	176	12.6	0	26
2021	2-2	0	0	0	0	0	1	13	13.0	0	13
Totals	25-22	0	0	0	0	0	19	245	12.9	1	37

2021 G	2021 GAME-BY-GAME											
Opponent	Att.	Yds.	TD	Long	Rec.	Yds.	TD	Long				
at Illinois	0	0	0	0	0	0	0	0				
vs. Lamar	0	0	0	0	1	13	0	13				
Totals	0	0	0	0	1	13	0	13				

2020 6	AME	-BY-G	AME					
Opponent	Att.	Yds.	TD	Long	Rec.	Yds.	TD	Long
at Texas St.	0	0	0	0	0	0	0	0
vs. SFA	0	0	0	0	1	19	0	19
vs. MT	0	0	0	0	2	23	0	15
at UAB	0	0	0	0	1	-1	0	0
at #15 BYU	0	0	0	0	3	49	0	24
vs. Army	0	0	0	0	0	0	0	0
vs. LA Tech	0	0	0	0	0	0	0	0
at FAU		DNP						
vs. UTEP	0	0	0	0	4	46	0	26
at S. Miss	0	0	0	0	0	0	0	0
vs. UNT	0	0	0	0	1	3	0	3
vs. #16 LA	0	0	0	0	2	37	0	23
Totals	0	0	0	0	14	176	0	26

2019 G	AME-	BY-G	AME					
Opponent	Att.	Yds.	TD	Long	Rec.	Yds.	TD	Long
vs. UIW	0	0	0	0	1	12	0	12
at Baylor	0	0	0	0	0	0	0	0
vs. Army	0	0	0	0	1	37	0	37
at UNT	0	0	0	0	0	0	0	0
at UTEP	0	0	0	0	0	0	0	0
vs. UAB	0	0	0	0	0	0	0	0
vs. Rice	0	0	0	0	0	0	0	0
at TAMU	0	0	0	0	0	0	0	0
at ODU	0	0	0	0	0	0	0	0
vs. USM	0	0	0	0	1	5	0	5
vs. FAU	0	0	0	0	1	2	1	2
at LA Tech	0	0	0	0	0	0	0	0
Totals	0	0	0	0	4	56	1	37



# JULON WILLIAMS

**WIDE RECEIVER** 

5-9 • 190 • Junior - 1L Converse, Texas

GA	CAREER STATISTICS (2018 AT HOUSTON)										
Year	G-GS	Att.	Yds.	Avg.	TD	LG	Rec.	Yds.	Avg.	TD	LG
2018	2	0	0	0	0	0	3	61	20.3	0	48
2020	9-0	0	0	0	0	0	5	22	4.4	0	11
2021	2-0	0	0	0	0	0	0	0	0	0	0
Totals	11-0	0	0	0	0	0	5	22	4.4	0	11

2021 G	AME-	BY-G	AME					
Opponent	Att.	Yds.	TD	Long	Rec.	Yds.	TD	Long
at Illinois	0	0	0	0	0	0	0	0
vs. Lamar	0	0	0	0	0	0	0	0
Totals	0	0	0	0	0	0	0	0

2020 G	AME-	-BY-G	AME					
Opponent	Att.	Yds.	TD	Long	Rec.	Yds.	TD	Long
at Texas St.	0	0	0	0	0	0	0	0
vs. SFA	0	0	0	0	0	0	0	0
vs. MT	0	0	0	0	1	1	0	1
at UAB		DNP						
at #15 BYU	0	0	0	0	1	-1	0	0
vs. Army		DNP						
vs. LA Tech	0	0	0	0	1	10	0	10
at FAU	0	0	0	0	0	0	0	0
vs. UTEP	0	0	0	0	1	11	0	11
at S. Miss		DNP						
vs. UNT	0	0	0	0	1	1	0	1
vs. #16 LA	0	0	0	0	0	0	0	0
Totals	0	0	0	0	5	22	0	11



2

CHARLES WILEY

**OUTSIDE LINEBACKER** 

6-3 • 255 • Senior - 1L Strockbridge, Ga.

CA	1344	R STA	TISTIC	S (2017-	19 AT 0	LE I	MIS	<b>S</b> ]	
Year	Pos.	G-GS	Tackles	Sacks-Yds.	TFL-Yds.	FF	FR	PBU	QBH
2017	LB	9-0	6	0-0	1.0-2	0	0	0	0
2018	LB	12-3	24	2.5-10	6.0-19	0	0	0	0
2019	LB	12-0	27	3.0-21	5.0-25	0	0	0	0
2020	LB	12-11	43	2.0-19	10.0-46	0	1	1	4
2021	LB	2-2	5	0-0	1.5-4	0	0	0	0
Totals		47-16	105	7.5-50	23.5-96	0	1	1	4

2021 GAME-BY-GAME										
Opponent	Tackles	Sacks	TFL-Y	FC	PBU	Int.	QBH			
at Illinois	2	0-0	1.5-4	0	0	0	0			
vs. Lamar	3	0-0	0-0	0	0	0	0			
Totals	5	0-0	1.5-4	0	0	0	0			

2020 GAME-	BY-GAN	IE .					
Opponent	Tackles	Sacks	TFL-Y	FC	PBU	Int.	QBH
at Texas State	3	1.0-9	2.5-11	0	0	0	1
vs. SFA	1	0-0	1.0-3	0	0	0	0
vs. MT	5	0-0	0-0	0	0	0	1
at UAB	0	0-0	0-0	0	0	0	0
at #15 BYU	6	0-0	1.0-5	0	0	0	1
vs. Army	6	0-0	0-0	0	0	0	0
vs. LA Tech	3	0-0	0-0	0	0	0	0
at FAU	8	0-0	3.5-16	0	0	0	0
vs. UTEP	1	0-0	0-0	0	0	0	0
at Southern Miss	1	0-0	0-0	0	1	0	0
vs. North Texas	5	1.0-10	1.0-10	0	0	0	1
vs. #16 Louisiana	4	0-0	1.0-1	0	0	0	0
Totals	43	2.0-19	10.0-46	0	1	0	4



0

RASHAD WISDOM

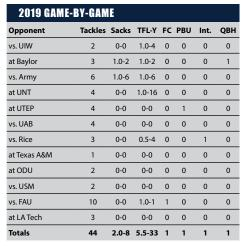
**SAFETY** 

5-9 • 205 • Junior - 2L Converse, Texas

CA	REEI	R STA	TISTIC	S					
Year	Pos.	G-GS	Tackles	Sacks-Yds.	TFL-Yds.	FF	FR	PBU	QBH
2019	S	12-12	44	2.0-8	5.5-33	1	1	1	1
2020	S	12-10	95	0-0	2.5-5	2	0	1	0
2021	S	2-2	7	0-0	0-0	1	0	1	0
Totals		26-24	146	2.0-8	8.0-38	4	1	3	1

2021 GAME-BY-GAME										
Opponent	Tackles	Sacks	TFL-Y	FC	PBU	Int.	QBH			
at Illinois	3	0-0	0-0	1	1	0	0			
vs. Lamar	3	0-0	0-0	0	0	0	0			
Totals	6	0-0	0-0	1	1	0	0			

2020 GAME-	BY-GAN	le 💮					
Opponent	Tackles	Sacks	TFL-Y	FC	PBU	Int.	QBH
at Texas State	10	0-0	1.5-3	0	0	1	0
vs. SFA	9	0-0	0-0	0	0	0	0
vs. MT	9	0-0	0-0	0	0	0	0
at UAB	5	0-0	0-0	0	0	1	0
at #15 BYU	3	0-0	0-0	0	0	0	0
vs. Army	4	0-0	0-0	0	0	0	0
vs. LA Tech	10	0-0	0-0	0	1	0	0
at FAU	13	0-0	1.0-2	0	0	0	0
vs. UTEP	9	0-0	0-0	2	0	0	0
at Southern Miss	7	0-0	0-0	0	0	1	0
vs. North Texas	3	0-0	0-0	0	0	1	0
vs. #16 Louisiana	13	0-0	0-0	0	0	0	0
Totals	95	0-0	2.5-5	2	1	4	0





3

TARIQ WOOLEN

**CORNER BACK** 

#### 6-4 • 205 • Senior - 3L Fort Worth, Texas

CA	REER	OFF	ENSI	VE S	TAT	IST	ICS				
Year	G-GS	Att.	Yds.	Avg.	TD	LG	Rec.	Yds.	Avg.	TD	LG
2018	12-3	0	0	0	0	0	15	158	10.5	1	33
2019	9-3	0	0	0	0	0	9	105	11.7	0	25
2020	11-7	0	0	0	0	0	0	0	0	0	0
2021	2-2	0	0	0	0	0	0	0	0	0	0
Totals	34-15	0	0	0	0	0	24	263	11.0	1	33

CA	CAREER DEFENSIVE STATISTICS											
Year	Pos.	G-GS	Tackles	Sacks-Yds.	TFL-Yds.	FF	FR	PBU	QBH			
2018	WR	12-3	0	0-0	0-0	0	0	0	0			
2019	WR/CB	9-3	2	0-0	0-0	0	0	0	0			
2020	СВ	11-7	35	1.5-11	2.5-12	0	0	4	2			
2021	СВ	2-2	9	0-0	1-1	0	0	2	0			
Totals		33-14	46	1.5-11	3.5-13	0	0	6	2			

2021 GAME-BY-GAME											
Opponent	Tackles	Sacks	TFL-Y	FC	PBU	Int.	QBH				
at Illinois	9	0-0	1-1	0	1	0	0				
vs. Lamar	0	0-0	0-0	0	1	0	0				
Totals	9	0-0	1-1	0	2	0	0				

2020 GAME-BY-GAME											
Opponent	Tackles	Sacks	TFL-Y	FC	PBU	Int.	QBH				
at Texas State	5	1.0-10	1.0-10	0	0	0	1				
vs. SFA	5	0.5-1	0.5-1	0	4	0	0				
vs. MT	5	0-0	0-0	0	0	1	0				
at UAB	0	0-0	0-0	0	0	0	0				
at #15 BYU	4	0-0	0-0	0	0	0	0				
vs. Army		DNP									
vs. LA Tech	1	0-0	0-0	0	0	0	0				
at FAU	1	0-0	0-0	0	0	0	0				
vs. UTEP	0	0-0	0-0	0	0	0	0				
at Southern Miss	3	0-0	1.0-1	0	0	0	0				
vs. North Texas	5	0-0	0-0	0	0	0	1				
vs. #16 Louisiana	6	0-0	0-0	0	0	0	0				
Totals	35	1.5-11	2.5-12	0	4	1	2				

Opponent	Att.	Yds.	TD	Long	Rec.	Yds.	TD	Long
at Ariz. St.	0	0	0	0	3	51	0	33
vs. Baylor	0	0	0	0	1	7	0	7
at Kansas St.	0	0	0	0	1	6	0	6
vs. TXST	0	0	0	0	2	8	0	4
vs. UTEP	0	0	0	0	0	0	0	0
at Rice	0	0	0	0	1	23	0	23
vs. LA Tech	0	0	0	0	2	20	0	15
at USM	0	0	0	0	0	0	0	0
at UAB	0	0	0	0	0	0	0	0
vs. FIU	0	0	0	0	2	10	0	7
at Marshall	0	0	0	0	0	0	0	0
vs. UNT	0	0	0	0	3	33	1	15
Totals	0	0	0	0	15	158	1	33

2019 G	AM E-	BY-G	AME					
	Att.	Yds.	TD	Long	Rec.	Yds.	TD	Long
vs. UIW	0	0	0	0	1	10	0	10
at Baylor	0	0	0	0	1	7	0	7
vs. Army	0	0	0	0	0	0	0	0
at UNT	0	0	0	0	1	25	0	25
at UTEP	0	0	0	0	2	16	0	8
vs. UAB	0	0	0	0	2	14	0	9
vs. Rice	0	0	0	0	2	33	0	19
at TAMU		DNP						
at ODU		DNP						
vs. USM		DNP						
vs. FAU	0	0	0	0	0	0	0	0
at LA Tech	0	0	0	0	0	0	0	0
Totals	0	0	0	0	9	105	0	25

2019 GAME-BY-GAME										
Opponent	Tackles	Sacks	TFL-Y	FC	PBU	Int.	QBH			
vs. UIW	0	0-0	0-0	0	0	0	0			
at Baylor	0	0-0	0-0	0	0	0	0			
vs. Army	0	0-0	0-0	0	0	0	0			
at UNT	0	0-0	0-0	0	0	0	0			
at UTEP	0	0-0	0-0	0	0	0	0			
vs. UAB	0	0-0	0-0	0	0	0	0			
vs. Rice	0	0-0	0-0	0	0	0	0			
at Texas A&M		DNP								
at ODU		DNP								
vs. USM		DNP								
vs. FAU	0	0-0	0-0	0	0	0	0			
at LA Tech	2	0-0	0-0	0	0	0	0			
Totals	2	0-0	0-0	0	0	0	0			

## «LONGEST PLAYS»

#### **LONGEST PLAYS**

Yards	Player	Play	TD	Opponent	Date
92	Jarveon Williams	Rush	_ N _	vs. Southern Miss	10/8/16
87	Kam Jones	Kickoff Return	_ N _	at Florida Atlantic	9/27/14
85	Jarveon Williams	Rush	Y	vs. Colorado State	9/26/15
84	Kenny Harrison	Kickoff Return	_ N	at Georgia State	9/15/12
84	Kam Jones	Rush	Y	at Tulsa	11/2/13
82	Kenny Bias	Reception	Y	at New Mexico State	9/29/12
82	Triston Wade	Interception Return	Y	at Tulsa	11/2/13
82	Michael Egwuagu	Blocked FG Return	Y	at Louisiana Tech	11/12/16
81	Rashad Wisdom	Interception Return	Y	at Texas State	9/12/20
80	Ialen Rhodes	Rush	Υ	vs. Southern Miss	10/8/16

#### **LONGEST RUSHES**

Yards Player	TD	Opponent	<u>Date</u>
92Jarveon Williams	N	vs. Southern Miss	10/8/16
85Jarveon Williams	Y	vs. Colorado State	9/26/15
84Kam Jones	Y	at Tulsa	11/2/13
80Jalen Rhodes	Y	vs. Southern Miss	10/8/16
78Jarveon Williams	Y	vs. Rice	11/21/15
77Evans Okotcha	Y	vs. Minot State	11/17/11
73Tyrell Clay	N	vs. Rice	10/21/17
71Brett Winnegan	Y	at Texas State	9/23/17
71Frank Harris	N	vs. North Texas	11/28/20
70 David Glasco II	Ν	vs. Southern Miss	11/13/14

#### **LONGEST PASSES**

Yards Player	TD	Opponent	Date
82Eric Soza (to Kenny Bias)	Y	at New Mexico State	9/29/12
77Dalton Sturm (to Josh Stewart)	_ N _	vs. Southern Miss	10/8/16
75Dalton Sturm (to Josh Stewart)	Y	at Rice	10/15/16
75Lowell Narcisse (to Joshua Cephus)	Y	vs. Southern Miss	11/16/19
73Dalton Sturm (to Kerry Thomas Jr.)	Y	vs. Charlotte	11/26/16
71Dalton Sturm (to Kerry Thomas Jr.)	Y	vs. Southern Miss	10/8/16
69Ryan Polite (to Evans Okotcha)	Y	vs. San Jose State	10/20/12
67Eric Soza (to Kenny Bias)	Y	vs. Oklahoma State	9/7/13
65Lowell Narcisse (to Zakhari Franklin)	_ N _	at Old Dominion	11/9/19
63Eric Soza (to David Morgan II)	_ N _	vs. Northeastern State	9/3/11
63Eric Soza (to Brandon Freeman)	Y	vs. Bacone	9/24/11

#### **LONGEST KICKOFF RETURNS**

Yards Player	TD	Opponent	Date
87Kam Jones	N	at Florida Atlantic	9/27/14
84Kenny Harrison	N	at Georgia State	9/15/12
65Brett Winnegan	N	vs. Army	9/14/19
57Matt Guidry	N	at Middle Tennessee	11/5/16
51Brett Winnegan	N	at North Texas	10/14/17
48Matt Guidry	N	vs. Charlotte	11/26/16
44Matt Guidry	N	at Louisiana Tech	11/25/17
44B.J. Daniels	N	at Louisiana Tech	11/30/19
43Brennon Dingle	N	vs. Middle Tennessee	9/25/20
41Kenny Harrison	N	vs. Bacone	9/24/11
41Dadrian Taylor	N_	vs. Lamar	9/11/21

#### **LONGEST PUNT RETURNS**

<u>Yards</u>	Player	TD	Opponent	Date
79	_Kenny Harrison	_Y	vs. Texas State	11/24/12
76		_Y	vs. Lamar	_ 9/11/21
62	_Kenny Harrison	N	_ vs. Oklahoma State	9/7/13
54	_Kenny Harrison	N	vs. Northwestern Oklahoma State	9/22/12
54	Aaron Grubb	N	vs. Northwestern Oklahoma State	9/22/12
36	_Matt Guidry	N	_ at Louisiana Tech	11/12/16
34	_Kenny Harrison	N	vs. Arizona	9/4/14
31	_Kenny Harrison	N	_ at Oklahoma State	_9/13/14

#### LONGEST INTERCEPTION RETURNS

Yard	ls Player	_TD_	Opponent	Date
	Triston Wade			
81_	Rashad Wisdom	Y	at Texas State	9/12/20
67 _	Jason Neill	Y	vs. Minot State	_ 11/17/11
58 _	Dadrian Taylor	Y	at Texas A&M	11/2/19
40 _	Michael Egwuagu	Y	at UTEP	10/3/15
38 _	Triston Wade	Y	vs. Northwestern Oklahoma State	9/22/12
36 _	Mauricio Sanchez	_ N	at Houston	8/29/14
35 _	Nate Gaines	_ N	at Louisiana Tech	_ 11/25/17
34 _	Rashad Wisdom	Y	vs. Rice	_10/19/19
32	Trevor Baker	Ν	at UTEP	10/3/15

#### **LONGEST FUMBLE RETURNS**

Yards Player	TD	Opponent	Date
59Michael Egwuagu	N	vs. North Texas	10/29/16
50Steven Kurfehs	Y	vs. San Jose State	10/20/12
44Charles Wiley	Y	vs. Lamar	9/11/21
34Marcus Davenport	Y	vs. Rice	10/21/17
27Lorenzo Dantzler	Y	vs. Texas State	9/22/18
22Josiah Tauaefa	Y	at Texas State	9/23/17
16Crosby Adams III	Y	vs. UAB	10/26/13
16Crosby Adams III	N _	vs. Tulane	11/9/13

#### **LONGEST FIELD GOALS**

Yards Player	Opponent	Date
53Sean lanno	at Florida Atlantic	9/27/14
51Jared Sackett	vs. UTEP	9/29/18
51Sean lanno	at South Alabama	9/1/12
51Daniel Portillo	vs. Kansas State	9/12/15
50Hunter Duplessis	vs. Army	10/17/20
49Hunter Duplessis	at Florida Atlantic	10/31/20
49Hunter Duplessis	vs. UTEP	11/14/20
48Sean lanno	vs. South Alabama	10/8/11
48Hunter Duplessis	at UAB	10/3/20
47Sean lanno	at South Alabama	9/1/12
47Jared Sackett	vs. Baylor	9/8/18

#### **LONGEST PUNTS**

Yards Player	Opponent	Date
69Kristian Stern	at Oklahoma State	9/13/14
67Lucas Dean	at Florida Atlantic	10/31/20
63Yannis Routsas	vs. Baylor	9/8/18
62Yannis Routsas		10/3/15
61Yannis Routsas	at North Texas	10/14/17
60Kristian Stern		11/2/13
60Yannis Routsas	at Old Dominion	9/24/16

#### **LONGEST PLAYS AGAINST**

\* longest of each type of play

<u>Yards</u>	Player	Play	_TD_	Team	<u>Date</u>
100	_Autrey Golden	Kickoff Return	Y	UTEP	9/21/13
96	_William Jackson	Interception Return	Y	Houston	9/28/13
91	_Jeremiah Haydel	Punt Return	Y	Texas State	9/12/20
85	_Cayleb Jones	Pass (Anu Solomon) _	Y	Arizona	9/4/14
89	_Ito Smith	Rush	Y	Southern Miss	10/7/17
78	_Brandon Wilson	Blocked FG Return	Y	Houston	9/28/13
74	_Marcus Ripley	Punt		Texas State	9/23/17
54	_Zane Gonzalez	Field Goal		Arizona State	9/16/16
45	_SaQwan Edwards	Fumble Return	Y	New Mexico	8/31/13
45	_Kishawn McClain	Fumble Return	Y	North Texas	10/31/15

## « GAME SUPERLATIVES »

#### 100-PLUS RUSHING YARDS (35)

Yards	Player	Att	Opponent	Date
251	Sincere McCormick	23	vs. North Texas	11/28/20
197	Sincere McCormick	29	at Texas State	9/12/20
189	Sincere McCormick	22	at UTEP	10/5/19
			at Charlotte	
			at Texas State	
			at Southern Miss	
			vs. Colorado State	
			vs. Southern Miss	
			vs. Louisiana Tech	
163	Jarveon Williams	22	vs. Rice	11/21/15
			vs. Rice	
			at UAB	
135	David Glasco II	21	at Tulsa	11/2/13
134	Sincere McCormick	23	at Old Dominion	11/9/19
			at UTEP	
			vs. Army	
125	Jarveon Williams	16	at New Mexico	12/17/16
124	Brenden Brady	26	vs. UTEP	11/14/20
123	Frank Harris*	15	vs. UIW	8/31/19
122	Jarveon Williams	15	vs. Southern Miss	10/8/16
122	Sincere McCormick	23	vs. Louisiana	12/26/20
			at Louisiana Tech	
117	Sincere McCormick	31	at Illinois	9/4/21
115	Lowell Narcisse*	19	at UTEP	10/5/19
113	Frank Harris*	6	vs. North Texas	11/28/20
109	Jarveon Williams	21	at Middle Tennessee	11/5/16
			vs. Southern Miss	
106	Evans Okotcha	8	vs. Bacone	9/24/11
105	Brandon Armstrong	10	vs. Minot State	11/19/11
105	Evans Okotcha	26	vs. Louisiana Tech	11/30/13
104	Evans Okotcha	16	at North Texas	11/23/13
			vs. UTEP	
			vs. Stephen F. Austin	
			at Baylor	
	Eric Soza*			

#### **300-PLUS PASSING YARDS (8)**

Yards	Player	Comp-Att-Int	Opponent	<u>Date</u>
367	Dalton Sturm	27-43-1	vs. Southern Miss	10/7/17
332	Blake Bogenschutz	25-43-1	at Arizona	9/3/15
325	Lowell Narcisse	21-40-1	vs. Southern Miss	11/16/19
316	Eric Soza	29-40-3	vs. Houston	9/28/13
314	Eric Soza	23-41-0	at Louisiana Tech	11/3/12
312	Frank Harris	22-26-0	vs. UTEP	11/14/20
308	Eric Soza	24-41-2	vs. Oklahoma State	9/7/13
302	Ryan Polite	20-32-1	vs. San Jose State	10/20/12

## 100-PLUS RECEIVING YARDS (19)

<u>Yards</u>	Player	Rec	Opponent	<u>Date</u>
186	Greg Campbell Jr	11	vs. UNT	11/24/18
			at Illinois	
145	Kerry Thomas Jr	5	vs. Charlotte	11/26/16
138	Zakhari Franklin	12	vs. Army	10/17/20
134	Zakhari Franklin	6	at Old Dominion	11/9/19
120	Kam Jones	8	at McNeese State	11/12/11
119	Zakhari Franklin	6	vs. Middle Tennessee	9/25/20
118	Zakhari Franklin	6	vs. UTEP	11/14/20
115	Zakhari Franklin	5	vs. Louisiana	12/26/20
113	Josh Stewart	7	at Louisiana Tech	11/12/16
109	David Morgan II	9	at Arizona	9/3/15
108	Brandon Freeman	5	at UC Davis	10/15/11
108	Greg Campbell Jr	10	vs. Southern Miss	10/7/17
106	Kerry Thomas Jr	10	vs. Marshall	11/18/17
103	Kam Jones	7	at Sam Houston State	10/1/11
103	Kam Jones	5	vs. South Alabama	10/8/11
103	Josh Stewart	22	at Rice	10/15/16
101	Cole Hubble	3	at Louisiana Tech	11/3/12
101	Josh Stewart	5	vs. Southern Miss	10/7/17

#### | 12-PLUS TACKLES (39)

No.	Player	UA-A	Opponent	Date
19	Jamal Ligon	8-11	vs. Middle Tennessee	9/25/20
	Cody Rogers			
16	Kelechi Nwachuku	9-7	vs. Army	10/17/20
15	Duke Wheeler	10-5	vs. Louisiana Tech	10/10/15
15	Josiah Tauaefa	2-13	at Old Dominion	9/24/16
14	Duke Wheeler	11-3	at Charlotte	11/14/15
14	Andrew Martel	10-4	at Southern Miss	10/20/18
	C.J. Levine			
	Josiah Tauaefa			
13	Steven Kurfehs	8-5	at Southern Utah	9/17/11
13	Steven Kurfehs	9-4	at Sam Houston State	10/1/11
13	Brandon Reeves	4-9	vs. McNeese State	11/10/12
13	Duke Wheeler	6-7	vs. Old Dominion	11/7/15
13	Duke Wheeler	8-5	vs. Middle Tennessee	11/28/15
	Josiah Tauaefa			
13	Josiah Tauaefa	7-6	vs. Louisiana Tech	10/13/18
13	Josiah Tauaefa	5-8	at Southern Miss	10/20/18
13	Darryl Godfrey	5-8	vs. FIU	11/10/18
13	Rashad Wisdom	9-4	at Florida Atlantic	10/31/20
13	Rashad Wisdom	6-7	vs. Louisiana	12/26/20
	Mauricio Sanchez			
	Steven Kurfehs			
12	Mark Waters	4-8	vs. Minot State	11/19/12
	Brandon Reeves			
12	Brandon Reeves	3-9	at New Mexico State	9/29/12
12	Brandon Reeves	6-6	at Rice	10/13/12
	Nic Johnston			
	Triston Wade			
	Triston Wade			
	Jens Jeters			
	Nate Gaines			
	Michael Egwuagu			
	Josiah Tauaefa			
	La'Kel Bass			
12	C.J. Levine	7-5	at Southern Miss	10/20/18
12	Les Maruo	8-4	at Southern Miss	10/20/18
12	C.J. Levine	10-2	at UAB	11/3/18
12	Les Maruo	1-11	vs. FIU	11/10/18
12	Josiah Tauaefa	1-11	at Marshall	11/17/18

## 2-PLUS SACKS (22)

No	Player	Yds	Opponent	Date
4.0	Marlon Smith	27	vs. McMurry	9/10/11
3.0	Robert Singletary	17	vs. FIU	10/11/14
2.5	Marcos Curry	12	vs. Southern	9/16/17
2.5	Marcus Davenport	24	at North Texas	10/14/17
2.5	Josiah Tauaefa	20	vs. Texas State	9/22/18
2.0	Marlon Smith	16	at UC Davis	10/15/11
2.0	Codie Brooks	10	vs. Oklahoma State	9/7/13
2.0	Codie Brooks	9	at Marshall	10/5/13
2.0	Robert Singletary	16	at Marshall	10/5/13
2.0	Cody Rogers	8	vs. UTEP	10/25/14
2.0	Jason Neill	15	vs. North Texas	10/31/15
2.0	Jason Neill	9	at Charlotte	11/14/15
2.0	Marcus Davenport	6	vs. Rice	11/21/15
2.0	Jason Neill	8	vs. Rice	11/21/15
2.0	Marcus Davenport	2	vs. Alabama State	9/3/16
2.0	Josiah Tauaefa	14	vs. Alabama State	9/3/16
2.0	La'Kel Bass	12	at Middle Tennessee	11/5/16
2.0	Marcus Davenport	10	at Louisiana Tech	11/12/16
2.0	Marcus Davenport	8	vs. Rice	10/21/17
2.0	Lorenzo Dantzler	14	vs. UIW	8/31/19
2.0	Jarrod Carter-McLin	13	at UTEP	10/5/19
2.0	Jaylon Haynes	4	vs. Stephen F. Austin	9/19/20

#### 2-PLUS INTERCEPTIONS (4)

No.	Player	Yds	Opponent	Date
2	Triston Wade	93	at Tulsa	11/2/13
2	Nate Gaines	11	at UTEP	10/3/15
2	Bennett Okotcha	14	at Southern Miss	10/17/15
2	Clayton Johnson	10	Rice	10/21/17

## « OPPONENT SINGLE-GAME RECORDS »

#### **TEAM**

Points: 69, Oklahoma State, 9/19/15

**Touchdowns:** 9, Oklahoma State, 9/19/15; Louisiana Tech, 11/12/16; Baylor, 9/7/19

First Downs: 33, Louisiana Tech, 11/3/12 Rushing Attempts: 60, Army, 10/17/20 Rushing Yards: 419, UAB, 11/3/18

**Rushing Touchdowns:** 5, Baylor, 9/7/19; Texas A&M, 11/2/19

Passing Completions: 35, Oklahoma State, 9/7/13

Passing Attempts: 50, UTEP, 10/3/15; Southern Miss, 10/8/16

Passing Yards: 518, Oklahoma State, 9/7/13 Passing Touchdowns: 6, Oklahoma State, 9/7/13

Total Plays: 89, Southern Miss, 10/8/16; Middle Tennessee, 9/25/20

**Total Offense:** 668, UAB, 11/3/18

Third-Down Conversions: 12 (of 20), Rice, 11/8/14 Fourth-Down Conversions: 4 (of 5), Charlotte, 11/14/15

**Turnovers:** 6, Houston, 8/29/14 **Tackles For Loss:** 15, Arizona State, 9/1/18

Sacks: 9, Arizona State, 9/1/18

Forced Fumbles: 4, San Jose State, 10/20/12; Oklahoma State, 9/19/15 Fumble Recoveries: 5, San Jose State, 10/20/12; Oklahoma State, 9/19/15

Interceptions: 4, Houston, 9/28/13; FIU, 11/10/18

Passes Defended: 10, Marshall, 10/5/13

Safeties: 1, Sam Houston State, 10/1/11; Colorado State, 9/26/15

Extra Points: 9 (of 9), Oklahoma State, 9/19/15; 9 (of 9), Louisiana Tech, 11/12/16; 9 (of 9), Baylor, 9/7/19

Field Goals: 4, Arizona, 9/4/14; North Texas, 11/29/14; Southern Miss, 10/17/15; Arizona State, 9/16/16; UAB, 10/12/19; Louisiana Tech, 10/24/20

**Kickoffs:** 12, Oklahoma State, 9/19/15 **Touchbacks:** 8, Baylor, 9/7/19

Kickoff Returns: 8 (4x), last, Southern Miss, 10/8/16 Kickoff Return Yards: 185, UTEP, 11/14/20

Punts: 10 (2x), last, Northwestern Oklahoma State, 9/22/12

Punt Returns: 6, Sam Houston State, 10/1/11 Punt Return Yards: 149, Texas State, 9/12/20 Blocked Kicks: 2, McMurry, 9/10/11 Penalties: 15 (for 157), Louisiana Tech, 11/3/12

#### **INDIVIDUAL**

**Points:** 18, (5x), last, Isaiah Spiller, Texas A&M, 11/2/19 **Touchdowns:** 3, (5x), last, Isaiah Spiller, Texas A&M, 11/2/19

Rushing Attempts: 30, Nick Wilson, Arizona, 9/4/14; Jasen Oden, Colorado State, 9/26/15

Rushing Yards: 217, Isaiah Spiller, Texas A&M, 11/2/19 Longest Rush: 89 (TD), Ito Smith, Southern Miss, 10/7/17

Rushing Touchdowns: 3, Kenneth Dixon, Louisiana Tech, 11/3/12; Isaiah Spiller, Texas A&M, 11/2/19

Passing Completions: 34, Cody Stroud, McNeese State, 11/10/12

Passing Attempts: 49, Ryan Metz, UTEP, 10/3/15 Passing Yards: 387, Isiah Brady, Charlotte, 11/17/18

Longest Passing Completion: 85 (TD), Anu Solomon to Cayleb Jones, Arizona, 9/4/14

Passing Touchdowns: 5, Brandon Doughty, WKU, 11/22/14 Total Offense: 447, David Washington, Old Dominion, 11/7/15

**Receptions:** 13, Darnell Smith, North Texas, 11/23/13; Trent Tayor, Louisiana Tech, 10/10/15

Receiving Yards: 182, Jaylon Guyton, North Texas, 10/14/17); Harrison Bryant, Florida Atlantic, 11/23/19

Receiving Touchdowns: 2, Denzel Mims, Baylor, 9/7/19; Marcell Barbee, Texas State, 9/12/20; Gerrit Prince, UAB, 10/3/20

**Tackles:** 18, Trey Baldwin, Louisiana Tech, 10/24/20

Tackles For Loss: 4.5, Larry Ogunjobi, Charlotte, 11/14/15; Myles Garrett, Texas A&M, 11/19/16

**Sacks:** 4.5, Myles Garrett, Texas A&M, 11/19/16

Forced Fumbles: 2, (3x), last Nick Gathrite, UTEP, 10/25/14

Fumble Recoveries: 2, Bene Benwikere, San Jose State, 10/20/12; Deric Robertson, Oklahoma State, 9/19/15 Interceptions: 2, Kenneth Jenkins, Sam Houston State, 10/1/11; Terrell Pinson, Louisiana Tech, 10/18/14

Longest Interception Return: 96 (TD), William Jackson, Houston, 9/28/13
Interception Touchdowns: 1, (11x), last, Ezekiel Barnett, Louisiana Tech, 10/24/20

Extra Points: 8 (of 8), Ben Grogan, Oklahoma State, 9/7/13 & 9/19/15; Jonathan Barnes, Louisiana Tech, 11/12/16

Field Goals: 4, (6x), last, Jacob Barnes, Louisiana Tech, 10/24/20 Longest Field Goal: 54, Zane Gonzalez, Arizona State, 9/16/16

Kickoffs: 10, Ben Grogan, Oklahoma State, 9/19/15; Jonathan Barnes, Louisiana Tech, 11/12/16

Touchbacks: 9, Nick Vogel, UAB, 11/3/18

Kickoff Returns: 7, Stanley Johnson, Bacone, 9/24/11
Kickoff Return Yards: 167, Walter Dawn, UTEP, 11/14/20
Longest Kickoff Return: 100 (TD), Autrey Golden, UTEP, 9/21/13
Punts: 9 (3x), last, Trevor Vincent, Alabama State, 9/3/16
Longest Punt: 74, Marcus Ripley, Texas State, 9/23/17
Punt Returns: 5, Brandon Closner, Sam Houston State, 10/1/11

Punt Return Yards: 149, Jeremiah Haydel, Texas State, 9/12/20 Longest Punt Return: 91, Jeremiah Haydel, Texas State, 9/12/20 Blocked Kicks: 1, (11x), last, Deshon Hall, Louisiana Tech, 10/24/20

## « ALAMODOME SINGLE-GAME RECORDS »

TEAM

NOTE: UTSA games only

Points: 59, Houston, 9/28/13

**Touchdowns:** 8, UTSA vs. Bacone, 9/24/11; Oklahoma State, 9/7/13; Houston, 9/28/13

First Downs: 31, UTSA vs. Oklahoma State, 9/7/13; Florida Atlantic, 11/23/19

Rushing Attempts: 60, Army, 10/17/20

Rushing Yards: 443, UTSA vs. North Texas, 11/28/20

Rushing Touchdowns: 6, UTSA vs. Northwestern Oklahoma State, 9/22/12; UTSA vs. Southern Miss, 10/8/16

Passing Completions: 36, UTSA vs. Houston, 9/28/13

Passing Attempts: 50, UTSA vs. Oklahoma State, 9/7/13; Southern Miss, 10/8/16

Passing Yards: 518, Oklahoma State, 9/7/13 Passing Touchdowns: 6, Oklahoma State, 9/7/13

**Total Plays:** 89, Southern Miss, 10/8/16; UTSA vs. UTEP, 10/22/16; Middle Tennessee, 9/25/20

**Total Offense:** 624, UTSA vs. North Texas, 11/28/20

Turnovers: 6, UTSA vs. Houston, 9/28/13 Sacks: 6, UTSA vs. Alabama State, 9/3/16 Interceptions: 4, FIU, 11/10/18

Forced Fumbles: 6, UTSA vs. FIU, 10/11/14
Fumble Recoveries: 5, San Jose State, 10/20/12

**Extra Points:** 8, UTSA vs. Bacone, 9/24/11; Oklahoma State, 9/7/13; Houston, 9/28/13

Field Goals: 4, UTSA vs. Bacone, 9/24/11; Arizona, 9/4/14; UTSA vs. Southern Miss, 11/13/14; Arizona State, 9/16/16; UAB, 10/12/19; Louisiana Tech, 10/24/20

Kickoffs: 11, UTSA vs. Bacone, 9/24/11 Touchbacks: 6, Arizona State, 9/16/16 Punts: 11, UTSA vs. UTEP, 10/25/14 Blocked Kicks: 2, McMurry, 9/10/11

Penalties: 15, UTSA vs. Northwestern Oklahoma State, 9/22/12

Penalty Yards: 145, UTSA vs. UIW, 8/31/19

#### **INDIVIDUAL**

Touchdowns: 3, Kenny Bias, UTSA vs. Oklahoma State, 9/7/13; Jalen Rhodes, UTSA vs. Southern Miss, 10/8/16; Walter Dawn, UTEP, 10/22/16; Sincere McCormick,

UTSA vs. Louisiana Tech, 10/24/20

Rushing Attempts: 37, Sincere McCormick, UTSA vs. Louisiana Tech, 10/24/20 Rushing Yards: 251, Sincere McCormick, UTSA vs. North Texas, 11/28/20 Longest Rush: 92, Jarveon Williams, UTSA vs. Southern Miss, 10/8/16 Rushing Touchdowns: 3, Jalen Rhodes, UTSA vs. Southern Miss, 10/8/16 Passing Completions: 34, Cody Stroud, McNeese State, 11/10/12 Passing Attempts: 48, David Washington, Old Dominion, 11/7/15 Passing Yards: 378, David Washington, Old Dominion, 11/7/15

**Longest Passing Completion:** 85 (TD), Anu Solomon to Cayleb Jones, Arizona, 9/4/14

Passing Touchdowns: 4 (4x), last, Dalton Sturm, UTSA vs. Southern, 9/16/17

Receptions: 13, Trent Taylor, Louisiana Tech, 10/10/15

Receiving Yards: 182, Harrison Bryant, Florida Atlantic, 11/23/19 Longest Reception: 85 (TD), Cayleb Jones, Arizona, 9/4/14

Receiving Touchdowns: 2 (50x), last Zakhari Franklin, UTSA vs. Army, 10/17/20

Tackles: 19, Jamal Ligon, UTSA vs. Middle Tennessee, 9/25/20
Tackles For Loss: 4.5, Robert Singletary, UTSA vs. FIU, 10/11/14

Sacks: 4, Marlon Smith, UTSA vs. McMurry, 9/10/11

Longest Fumble Return: 59, Michael Egwuagu, UTSA vs. North Texas, 10/29/16

Interceptions: 2, Clayton Johnson, UTSA vs. Rice, 10/21/17

Longest Interception Return: 96 (TD), William Jackson, Houston, 9/28/13 Interception Touchdowns: 1 (12x), last, Ezekiel Barnett, Louisiana Tech, 10/24/20

Extra Points: 8 (of 8), Ben Grogan, Oklahoma State, 9/7/13

Field Goals: 4, Sean lanno, UTSA vs. Bacone, 9/24/11; Casey Skowron, Arizona, 9/4/14; Sean lanno, UTSA vs. Southern Miss, 11/13/14; Zane Gonzalez, Arizona State, 9/16/16; Nick Vogel, UAB, 10/12/19; Jonathan Barnes, Louisiana Tech, 10/24/20

Longest Field Goal: 54, Zane Gonzalez, Arizona State, 9/16/16

**Kickoffs:** 10, Sean Ianno, UTSA vs. Bacone, 9/24/11 **Touchbacks:** 6, Zane Gonzalez, Arizona State, 9/16/16

Kickoff Returns: 8, Kam Jones, UTSA vs. Oklahoma State, 9/7/13; Tez Parks, Southern Miss, 10/8/16

Longest Kickoff Return: 95, Walter Dawn, UTEP, 11/14/20

Punts: 11, Kristian Stern, UTSA vs. UTEP, 10/25/14
Longest Punt: 66, Chris Barnes, Rice, 10/19/19
Punting Average: 58.0, Chris Barnes, Rice, 10/19/19

**Punt Returns:** 7, JaBryce Taylor, UTSA vs. Alabama State, 9/3/16

Longest Punt Return: 79 (TD), Kenny Harrison, UTSA vs. Texas State, 11/24/12

### «THE LAST TIME»

**SURPASSED 500-YARDS TOTAL OFFENSE** 100 YARDS RUSHING AND 250 YARDS PASSING Frank Harris (262 passing, 104 rushing), vs. SFA (9/19/20) 569 at Texas State (9/23/17) By UTSA 563, Middle Tennessee (9/25/20 **10 OR MORE RECEPTIONS** By Opp **SURPASSED 600-YARDS TOTAL OFFENSE** 10, Zakhari Franklin, at Illinois (9/4/21) By UTSA By UTSA 624, vs. North Texas (11/28/20) Ву Орр. 10, Harrison Bryant, FAU (11/23/19) 668, UAB (11/03/18) By Opp. THREE OR MORE TD RECEPTIONS **SCORED 50+ MORE POINTS** By UTSA 54, vs. Lamar (9/11/21) By UTSA 3, Denzel Mims, Baylor (9/07/19) By Opp. Ву Орр. 63, Baylor (9/07/19) THREE FIELD GOALS **TEAM RUSHED FOR 300 YARDS** By UTSA 3, Hunter Duplessis, vs. Lamar (9/11/21) By Opp. 3, James McCort, Illinois (9/4/21) 443, vs. North Texas (11/28/20) By UTSA 305, Army (10/17/20) Ву Орр **FOUR FIELD GOALS 50+ RUSHES** By UTSA 4, Sean lanno vs. Southern Miss (11/13/14) 50, at Illinois (9/4/21) 4, Jacob Barnes, Louisiana Tech (10/24/20) By UTSA By Opp. Ву Орр. 50, FAU (10/31/20) 50+ YARD FIELD GOAL 5+ RUSHING TDS By UTSA 50, Hunter Duplessis, vs. Army (10/17/20) By UTSA 5, vs. North Texas (11/28/20) By Opp. 53, James McCort, Illinois (9/4/21) Ву Орр. 5, at Baylor (9/07/19) **MADE 15+ TACKLES TEAM PASSED FOR 500 YARDS** 16, Kelechi Nwachuku, vs. Army (10/17/20) By UTSA 18, Trey Baldwin, Louisiana Tech (10/24/20) By UTSA N/A By Opp. By Opp. 518, Oklahoma State (9/07/13) **TEAM INTERCEPTED THREE PASSES** By UTSA **100-YARD RUSHER** 3, at UAB (10/3/20) 4, vs. FIU (11/10/18) By UTSA 117, Sincere McCormick, at Illinois (9/4/21) By Opp. Ву Орр 127, Elijah Mitchell, Louisiana (12/26/20) BLOCKED KICK (PUNT/FG/PAT) RETURNED FOR SCORE **TWO 100-YARD RUSHERS** By UTSA [FG] Michael Egwaugu [82-yard return] By UTSA Sincere McCormick (189) & Lowell Narcisse (115), at UTEP (10/5/19) (blocked by Kevin Strong Jr.), at Louisiana Tech (11/12/16) [PUNT] Markell Rice [8-yard return] Damarcus Smith (137) & Jeffrey Wilson (127), North Texas (10/31/15) Ву Орр. Ву Орр (blocked by Chris Williams), McMurry (9/10/11) **THREE 100-YARD RUSHERS** By UTSA **BLOCKED FIELD GOAL** Ву Орр. N/A By UTSA Tarig Woolen, at Marshall (11/17/18) Cedric Woods, Louisiana Tech (10/24/20) By Opp. **200-YARD RUSHER BLOCKED POINT AFTER TOUCHDOWN** By UTSA 217, Isaiah Spiller, Texas A&M (11/2/19) By Opp. By UTSA Peter Gray, vs. Middle Tennessee (9/25/20) By Opp. Ryan Duran, Army (10/17/20) **50-YARD RUSH PLAY** 52, B.J. Daniels, vs. UTEP (11/14/20) **SCORED A SAFETY** By UTSA Ву Орр 54, Israel Tucker, LA Tech (11/30/19) By UTSA vs. Texas State (9/22/18) Colorado State (9/26/15) Ву Орр. **60-YARD RUSH PLAY PUNT RETURNED FOR TD** By UTSA 65, Sincere McComrick, vs. North Texas (11/28/20) Ву Орр. 66, Anthony Adkins, Army (10/17/20) By UTSA Sheldon Jones (76 yards), vs. Lamar (9/11/21) By Opp. Grayland Arnold (73 yards) at Baylor (9/07/19) **70-YARD RUSH PLAY** By UTSA 73, Tyrell Clay vs. Rice (10/21/17) INTERCEPTION RETURNED FOR TD 73, Spencer Brown, UAB (10/3/20) By UTSA Rashad Wisdom (81 yards), at Texas State (9/12/20) By Opp. Ezekial Barnett (60 yards), Louisiana Tech (10/24/20) By Opp. **80-YARD RUSH PLAY** By UTSA 92, Jarveon Williams vs. Southern Miss (10/08/16) **FUMBLE RETURNED FOR TD** 89, Ito Smith, Southern Miss (10/07/17) By UTSA Charles Wiley (44 yards), vs. Lamar (9/11/21) Ву Орр Juwan Foggle (3 yards), Charlotte (11/26/16) By Opp. 90-YARD RUSH PLAY 60+ YARD PUNT By UTSA 92 yards, Jarveon Williams vs. Southern Miss (10/08/16) By Opp. By UTSA 67, Lucas Dean, at FAU (10/31/20) 63, Joshua Sloan, UTEP (11/14/20) By Opp. **THREE RUSHING TDS** 3, Sincere McCormick, vs. Louisiana Tech (10/24/20) 70+ YARD PUNT By UTSA By Opp. 3, Isaiah Spiller, Texas A&M (11/2/19) By UTSA 74, Marcus Ripley, Texas State (9/23/17) By Opp. **300-YARD PASSER** 312, Frank Harris, vs. UTEP (11/14/20) By UTSA **RECORDED 20 OR MORE FIRST DOWNS** Ву Орр 372, Asher O'Hara, Middle Tennessee (9/25/20) By UTSA 20, vs. Lamar (9/11/21) By Opp. 24, Illinois (9/4/21) **400-YARD PASSER RECORDED 30 OR MORE FIRST DOWNS** By UTSA 31, at North Texas (10/31/15) By UTSA N/A Ву Орр By Opp. 31, Southern Miss (11/08/16) SCORED ON OVER A 70-YARD PASS PLAY By UTSA 73 yards, Dalton Sturm to Kerry Thomas Jr. vs. Charlotte (11/26/16) LIMITED OPPONENT TO LESS THAN 100 YARDS RUSHING Ву Орр. 75, Jason Bean to Jaelon Darden, North Texas (11/28/20) By UTSA 89, vs. Lamar (9/11/21) By Opp. 78, Louisiana Tech (10/24/20) THREE OR MORE TD PASSES By UTSA 3, Frank Harris vs. UTEP (11/14/20) LIMITED OPPONENT TO LESS THAN 100 YARDS PASSING 3, J'MarSmith, LA Tech (11/30/19) BY Opp. By UTSA 33, vs. Lamar (9/11/21) By Opp. 53, Army (10/17/20) **FOUR OR MORE TD PASSES** 4, Dalton Sturm vs. Southern U (9/16/17) PLAYED AN OVERTIME GAME By UTSA Ву Орр 4, Tyler Vitt, Texas State (9/12/20) 2 OT, at Texas State (9/12/20) **100-YARD RECEIVER** By UTSA 155, Zakhari Franklin, at Illinois (9/4/21) Ву Орр. 101, Isiah Williams, Illinois (9/4/21) **200-YARD RECEIVER** 

By UTSA

Ву Орр

By UTSA

By Opp

N/A

**100 YARDS RECEIVING BY TWO OR MORE PLAYERS** 

Greg Campbell Jr. (108) & Josh Stewart (101) vs. Southern Miss (10/7/17)

Tyre Brady (162) & Obi Obialo (103), at Marshall (11/17/18)