

2019 UTSA ROADRUNNERS FOOTBALL GAME NOTES

UTSA ATHLETICS COMMUNICATIONS • ONE UTSA CIRCLE • SAN ANTONIO, TEXAS 78249 Kyle Stephens • kyle.stephens@utsa.edu • (210) 887-3636 Brent Ingram • brent.ingram@utsa.edu • (210) 845-8651

« WE ARE UTSA »

When referencing the University of Texas at San Antonio Athletics, **PLEASE USE THE ACRONYM <u>UTSA</u> AND THE NICKNAME <u>ROADRUNNERS</u>.** Please refrain from using UT-San Antonio, Texas-San Antonio, UT-SA, 'Runners or any other variation.

« SCHEDULE & RESULTS »

Overall 1-1 · Home 1-0 · Road 0-1 · C-USA 0-0

Date	Opponent	
8.31	UIW (ESPN3)	W, 35-7
9.7	_at Baylor (Fox Sports Networks)	L, 14-63
9.14	_Army West Point (NFL Network)	2:30 p.m.
9.21	_at North Texas ^ (Stadium/Facebook) _	6:30 p.m.
10.5	_at UTEP ^ (ESPN+)	7 p.m.
10.12	_UAB ^ (ESPN+)	5 p.m.
10.19	_Rice ^ (ESPN3)	5 p.m.
11.2	_at Texas A&M ^ (TBD)	TBD
11.9	_at Old Dominion ^ (ESPN3)	1 p.m.
11.16	_Southern Miss ^ (ESPN+)	5 p.m.
11.23	_Florida Atlantic ^ (ESPN+)	5 p.m.
11.30	_at Louisiana Tech ^ (ESPN+)	2:30 p.m.
all times Ce	ntral · ^ Conference USA game · (TV) denotes	television network

« CONFERENCE USA STANDINGS » (AS OF SEPT. 8)

West Division	C-USA	Overall
UAB	0-0	2-0
North Texas		1-1
Southern Miss	0-0	1-1
UTEP	0-0	1-1
UTSA	0-0	1-1
Louisiana Tech	0-0	1-1
Rice	0-0	0-2

East Division	C-USA	Overall
WKU	1-0	1-1
Charlotte	0-0	1-1
Marshall	0-0	1-1
Old Dominion	0-0	1-1
Florida Atlantic	0-0	0-2
Middle Tennessee	0-0	1-1
FIU	0-1	0-2

« WEEK 3 C-USA SCHEDULE » On page 5







ARMY BLACK KNIGHTS (1-1) AT UTSA ROADRUNNERS (1-1)

Sept. 14 | 2:30 p.m. Alamodome (36,582) | San Antonio

Television	NFL Network
Rhett Lewis (play-by-play), Max Starks (analyst),	Molly Sullivan (sideline)
RadioRoac	Irunners Sports Network
Pregame show starts at 1:30 p.m., followed by the g	
Andy Everett (play-by-play), Jay Riley (analys	
Live AudiogoUTSA.com, iHeartRadio app	o, SiriusXM Internet 979
Live Stats	goUTSA.com
Series History:	first meeting

« **OPENING DRIVE** »

- + UTSA and Army will meet for the first time on Saturday in the annual Military Appreciation Game.
- + The Roadrunners are 5-2 in September at home under Frank Wilson.
- + UTSA will not leave the state of Texas until Nov. 9 at Old Dominion (Norfolk, Va.).
- + Sophomore QB Frank Harris leads C-USA in completion percentage (.717).
- + Saturday's game will be televised nationally on NFL Network, marking the 75th straight UTSA game to be broadcast.







« 2019 UTSA ROADRUNNERS FOOTBALL GAME NOTES »

« UTSA FOOTBALL QUICK FACTS »

	General	Informat	ion
--	---------	----------	-----

	<u>1</u>
Name	The University of Texas at San Antonio
Nickname	Roadrunners
Colors Navy	Blue (289), Orange (PMS 1665) and White
Founded	1969
Enrollment	
President	Dr. Taylor Eighmy (Tufts, 1980)
Athletics Director	Dr. Lisa Ćampos (Colorado State)
Athletics Department P	hone (210) 458-4161
Ticket Office Phone	(210) 458-8872
Affiliation	NCAA Division I Football Bowl Subdivision
Conference	Conference USA (West Division)
Stadium (Capacity)	Alamodome (36,582)
Playing Surface	Field Turf
Press Box Phone	(210) 704-6200

Coaching Staff

<u>totaling</u> that
Head Coach Frank Wilson (Nicholls State, 1997)
Career Record (Years) 16-22 (fourth season at UTSA)
Assistant Coaches Jeff Kastl (Offensive Coordinator/
Quarterbacks), Jason Rollins (Defensive Coordinator/
Safeties), Gary Hyman (Special Teams Coordinator), Tony
Ball (Passing Game Coordinator/Receivers), Will Thomas
(Linebackers), Darrell Funk (Offensive Line), Rishaw Johnson
(Running Backs), Rod Wright (Defensive Line), Giovanni
Vizza (Tight Ends), Deron Wilson (Cornerbacks)
Quality Control (Offense) Sean Davis
Quality Control (Offense) Sean Davis Quality Control (Defense/Special Teams) Darren Drago
Graduate Assistants
Manny Ramirez (offense), Hunter Rittimann (offense), Damon
Williams (defense)
Head Strength & Conditioning Coach Ryan Filo
Director of Operations Amanda Gilpin
Director of Player Personnel David Rosen
Video Producer Alex Nicasio
Senior Administrative Assistant James Gellido
Administrative Associate Jon Proto
Head of Athletics Equipment Operations Clinton Thomas
Football Office Phone(210) 458-5011

Team Information

2018 Record	3-9 (.250)
2018 Conference Record (Finish)	2-6 (5th/C-USA West)
Letterwinners Returning/Lost	44/24
Starters Returning (O/D/ST)	16 (9/6/1)
Starters Lost (O/D/ST)	11 (3/6/2)
Offensive Formation	Pro-Style/Multiple
Defensive Formation	4-2-5

Program History

First Year	2011
All-Time Record	42-54/.438
All-Time Conference Record	25-29
(22-26 C-USA 2013-present / 3-3	3 WAC 2012)

Athletics Communications

Associate AD	Kyle Stephens
Email	kyle.stephens@utsa.edu
Cell Phone	(210) 887-3636
Office Phone	(210) 458-4551
Associate Director	Brent Ingram
Email	brent.ingram@utsa.edu
Cell Phone	(210) 845-8651
	Michael High, Whitney Truax
Mailing Address _ One	UTSA Circle, San Antonio, TX 78249
Fax	(210) 458-4569
Website	goUTSA.com
	-

SETTING THE SCENE

UTSA will look to bounce back from its first loss of the season when it hosts Army West Point on Saturday, Sept. 14, in the annual Military Appreciation Game. Kickoff is set for 2:30 p.m. at the Alamodome and NFL Network will televise the game nationally. The Roadrunners and Black Knights will enter their first meeting with identical 1-1 records on the year.

TUNING IN

The game will be televised nationally on NFL Network. Rhett Lewis (playby-play), Max Starks (analyst) and Molly Sullivan (sideline reporter) have the call. The contest will air live on the Roadrunners Sports Network and can be heard in the San Antonio area on Ticket 760 AM. Andy Everett (play-by-play), Jay Riley (analyst) and Pat Evans (sideline reporter) will call all the action. The pregame show will begin at 12:30 p.m. and there will be a 45-minute postgame show. The broadcast also can be heard live online at goUTSA.com and ticket760.com and via the free iHeartRadio app, as well as SiriusXM Internet channel 979.

C-USA BREAKS NEW GROUND WITH NFL NETWORK DEAL

Conference USA broke new ground earlier this year when Commissioner Judy MacLeod and the NFL announced a new four-year contract for a 10game package of C-USA football games that will be televised nationally on NFL Network. The deal makes C-USA the first league to enter into a broadcast agreement with the network. The network aired its first college game last Saturday with Louisiana Tech's home contest against Grambling State and this Saturday's game between UTSA and Army will mark its second collegiate broadcast.

MILITARY CITY USA

Home to one of the largest concentrations of military bases in the United States, San Antonio is Military City USA and it is only fitting that UTSA will host a football game against one of the service academies this weekend at the Alamodome. Joint Base San Antonio consists of three installations — Fort Sam Houston, Lackland Air Force Base and Randolph Air Force Base — and it is the largest joint base in the Department of Defense. UTSA's game against Army is presented by USAA and designated as the annual Military Appreciation Game with numerous activations and ceremonies planned to honor the military.

TICKETS FOR TROOPS

UTSA Athletics, in partnership with the UTSA Office of Veteran and Military Affairs, is holding a Ticket for Troops cause for this Saturday's Military Appreciation Game against Army. To recognize and show appreciation to those who defend our country, Tickets for Troops can be purchased for \$10 each. UTSA will work with local military and veteran affairs offices to provide each of those tickets to local active-duty and veteran military members to attend the game.

WHO'S COUNTING?

Saturday's inaugural meeting with Army will mark the 97th game in UTSA history and its 49th home contest. Now in their ninth year of play, the Roadrunners are 42-54 overall and 25-23 at the Alamodome. By comparison, Army has been playing football since 1890 and boasts three national championships, a trio of Heisman Trophy winners and an all-time record of 693-517-51 in 1,274 games.

SCOUTING ARMY

The Black Knights fell to 1-1 on the year with a double-overtime setback at No. 7 Michigan on Saturday in Ann Arbor. Army opened the 2019 campaign with a narrow 14-7 home win against Rice on Aug. 30. Senior quarterback Kelvin Hopkins Jr. has run for 121 yards and three touchdowns on 39 carries to lead a rushing attack that is averaging 215.5 yards per game. He also has completed 5 of 12 passes for 96 yards and a TD. Senior linebacker Cole Christiansen is the top tackler with 19 stops and a forced fumble, while senior defensive back Elijah Riley has 17 tackles, three tackles for loss, a pair of sacks, one pass breakup, one forced fumble and a fumble recovery. Head coach Jeff Monken is 36-29 in his sixth season at the helm.

SERIES HISTORY

Saturday's game will be the first meeting between UTSA and Army, an FBS Independent that was a member of Conference USA from 1998 to 2004.

DEFEND THE DOME

The Roadrunners will be back in the friendly confines of the Alamodome for the second time in three weeks when they host Army on Saturday. UTSA routed UIW 35-7 in the season opener on Aug. 31 to run its record to 5-2 in the month of September at the Alamodome under fourth-year head coach Frank Wilson.

STAYING CLOSE TO HOME

UTSA's 2019 schedule will keep them close to home, as the first eight games on the slate all will be played in the state of Texas. The Roadrunners will not leave the Lone Star State until Nov. 9 when they travel to Norfolk, Va., to face Old Dominion, and the only other regular season contest outside the state borders will be against Louisiana Tech on Nov. 30 in Ruston.

HARRIS, DEFENSE LEAD UTSA ROUT OF UIW IN HOMETOWN SHOWDOWN

Making his first career start, sophomore quarterback Frank Harris passed for 206 yards and three touchdowns and ran for 123 yards, while UTSA held UIW to 209 yards of offense in a 35-7 victory on Aug. 31 at the Alamodome. Meanwhile, the defense created havoc all night long in limiting the Cardinals to 209 total yards, including just 28 on the ground. UIW did not convert a third down in 10 tries and UTSA sacked guarterback Jon Copeland four times, including two by junior defensive end Lorenzo Dantzler. UTSA showed off a balanced offensive attack, as the Roadrunners piled up 284 rushing yards, the top rushing total since they ran for 314 yards in a 20-7 victory against Rice on Oct. 21, 2017. The 490 yards of offense marked the program's best output since a school-record 569-yard effort in the 44-14 win at Texas State on Sept. 23, 2017, which also is the last time UTSA topped the 200-yard mark in both rushing and passing yardage in the same game. The ground game helped the Roadrunners run 84 plays — the most since running 85 in a win against Charlotte on Nov. 26, 2016 — and hold the ball for 40 minutes and two seconds.

« ROADRUNNERS SPORTS NETWORK »

The Roadrunners Sports Network brings fans closer to the action through live radio and audio broadcasts.

All UTSA football games will be carried live in the San Antonio area on Ticket 760 AM or "The Bull" 92.5 FM and 93.3 FM, online at



goUTSA.com, Ticket760.com or thebullcountry.iheart.com and everywhere fans want to listen via the free all-in-one iHeartRadio app.

Andy Everett, the play-by-play voice of the Roadrunners, will be joined for football broadcasts by analyst Jay Riley along with sideline reporter Pat Evans. There will be twohour pregame and 45-minute postgame shows for each broadcast.

Everett also will host "The Frank Wilson Radio Show", from 7-8 p.m. each Wednesday (subject to change) beginning on Aug. 28 at The SandBox. The show can be heard on Ticket 760 AM or "The Bull" 92.5 FM and 93.3 FM, online at goUTSA.com, Ticket760.com or thebullcountry.iheart.com and everywhere fans want to listen via the free iHeartRadio app.



« UTSA FOOTBALL INSIDER »

"UTSA Football Insider" is a 30-minute television show that airs weekly during the season on AT&T SportsNet Southwest and KMYS-CW 35 San Antonio. It also is available on-demand at goUTSA.com.

Hosted by Mike Lefko and Valerie Lopez, the show gives fans an all-access look



at the Roadrunners through game highlights and previews, feature stories on players and activities around the UTSA campus supporting the team.



« UNI WATCH »

Blue Helmet (31-37)	2019 Record	All-Time <u>Record</u>
Blue Jersey/Blue Pant	0-0	9-4
Blue Jersey/White Pant	0-0	7-7
Blue Jersey/Orange Pant	1-0	1-0
White Jersey/Blue Pant	0-0	3-7
White Jersey/Orange Pant	0-0	2-4
White Jersey/White Pant	0-0	4-10
Orange Jersey/Blue Pant	0-0	2-2
Orange Jersey/Orange Pant	0-0	2-3
Orange Jersey/White Pant	0_0	1-0

	2019	All-Time
White Helmet (10-15)	Record	Record
Blue Jersey/White Pant	0-0	3-3
Blue Jersey/Blue Pant	0-0	1-0
Orange Jersey/Orange Pant	0-0	1-1
Orange Jersey/White Pant	0_0	0-3
White Jersey/White Pant	0-1	4-5
White Jersey/Blue Pant	0-0	1-2
White Jersey/Orange Pant	0-0	0-2
Lead Gray Jersey/White Pant	0-0	0-1

	2019	All-Time
Black Helmet (1-0)	Record	Record
Black Jersey/Black Pant	0-0	1-0



UTSA TO WEAR CFP150 LOGO

The Roadrunners are wearing the CFP150 logo in celebration of college football's 150th anniversary season. The 2019 campaign marks the 150th season on college football, which began with a Princeton vs. Rutgers matchup on Nov. 6, 1869. Each FBS and FCS program will wear the jersey patch in 2019.

WORTH THE WAIT

It had been more than 1,000 days since UTSA quarterback Frank Harris last played in a game, but the sophomore left-hander made the most of his long-awaited debut on Aug. 31. The Schertz Clemens High School product produced 329 yards of offense to lead the Roadrunners to a 35-7 victory against UIW. Harris completed his first 13 passes — a school record — and finished 28 of 36 for 206 yards and three touchdowns through the air. He fired touchdown strikes of 16 yards to Carlos Strickland II, five yards to Gavin Sharp and 36 yards to Tykee Ogle-Kellogg and completed passes to 11 different receivers. He also set a new standard for rushing yards by a quarterback with 123, eclipsing the previous mark of 102 set by Eric Soza in UTSA's inaugural game on Sept. 3, 2011. Harris completed 15 of 24 passes for 93 yards against Baylor and now is 43 of 60 (71.7%) on the year, which puts him atop Conference USA and 21st in the country in completion percentage.

MILESTONES TO WATCH

- Senior WR **Brett Winnegan** ranks as the program record-holder in kickoff returns in a single season (36, 2015) and in UTSA career history (64). He also ranks as the program record-holder in career kickoff return yards (1,397).
- Winnegan ranks fifth in program career history with 21.80 yards per kickoff return, shy of Kenny Harrison's record of 24.85.
- Sophomore WR **Tykee Ogle-Kellogg** has four career TDs and needs two to tie Cole Hubble (2011-14) and Kenny Bias (2011-15) for fourth in career history.
- Senior DE Eric Banks has 4.5 sacks in his career and needs 4.0 sacks to equal Robert Singletary (2012-14) for fifth in program history.
- Banks has four career forced fumbles, ranking fifth in UTSA history and two shy of Singletary and Marcus Davenport (2014-17) for third.
- Senior CBs Cassius Grady and Clayton Johnson each have four career interceptions, tied for fifth in UTSA history. They need two INTs to equal Michael Egwuagu (2012-16) and Bennett Okotcha (2012-15) for third.
- Senior LB Andrew Martel has recovered four fumbles in his career, tied for second in UTSA history and shy of Triston Wade's record of six from 2011-14.

TRACKING UTSA'S OPPONENTS

Opponent	Opp. vs. UTSA	Opp. Record	Last Game	Next Game
vs. UIW	L, 7-35	1-1	W, 63-44 vs. Texas Southern	at Sam Houston State - Sept. 21
at Baylor	W, 63-14	2-0	W, 63-14 vs. UTSA	at Rice - Sept. 21
vs. Army West Point	Sept. 14	1-1	L, 14-21 (2ot) at Michigan	at UTSA - Sept. 14
at North Texas	Sept. 21	1-1	L, 49-27 at SMU	at Cal - Sept. 14
at UTEP	Óct. 5	1-0	L, 3-38 at Texas Tech	vs. Nevada - Sept. 21
UAB	Oct. 12	2-0	W, 31-21 at Akron	vs. South Alabama - Sept. 21
Rice	Oct. 19	0-2	L, 21-41 vs. Wake Forrest	vs. Texas - Sept. 14
at Texas A&M	Nov. 2	1-0	L, 10-24 vs. Clemson	vs. Lamar - Sept. 14
at Old Dominion	Nov. 9	1-1	L, 17-31 at Virginia Tech	at Virginia - Sept. 21
Southern Miss	Nov. 16	1-1	L, 15-38 at Mississippi State	at Troy - Sept. 14
Florida Atlantic	Nov. 23	0-1	L, 14-48 vs. FAU	at Ball State - Sept. 14
at Louisiana Tech	Nov. 30	0-1	W, 20-14 vs. Grambling State	at Bowling Green - Sept. 14

« 2019 UTSA ROADRUNNERS FOOTBALL GAME NOTES »

SINCERE SUCCESS

UTSA tailback Sincere McCormick has enjoyed a successful start to his collegiate career. He has rushed 24 times for 161 yards and a pair of touchdowns through the first two games and is averaging 6.7 yards per carry and 80.5 yards per contest, marks that rank second and fourth, respectively, in Conference USA. As the first true freshman to start at the position in a season opener since the inaugural game in 2011, McCormick gained 74 yards on 12 totes with a long of 47 in the 35-7 victory over UIW. He followed that performance with 87 yards and two scores on 12 rushes, including a 54-yard TD scamper, against Baylor. McCormick, who rushed for 3,407 yards and 43 touchdowns during his prep career at Converse Judson High School, also had a 2-yard TD plunge versus the Bears and caught five passes in the win against UIW.

CONTROLLING THE CLOCK

UTSA has had a history of controlling the clock in the Frank Wilson era. Two years ago, the Roadrunners averaged 33 minutes and 13 seconds of possession time per game and that followed a 31:27 average in his debut campaign in 2016. This season's opener saw UTSA hold the ball for 40:02 in the 35-7 win against UIW and for 31:31 versus Baylor. The Roadrunners are averaging 35:46 of possession time per game, which leads Conference USA and ranks eighth among all FBS teams.

DOMINANT DEFENSIVE DISPLAY IN OPENER

UTSA displayed a dominant defense in the season-opening home victory over UIW, limiting the Cardinals' high-powered offense to only 209 yards of offense on 53 plays (3.9 yards per play), including just 28 yards on the ground. The Roadrunners got off the field on all 10 third-down snaps and all three fourth-down conversion attempts, and UIW only had possession of the football for 19 minutes and 58 seconds.

CREATING HAVOC

UTSA has become known for its attacking defense during the Frank Wilson era, as the Roadrunners have posted 228 tackles for loss, 73 sacks and 83 quarterback hurries combined during the past three seasons. In surrendering just 209 yards of offense in the season-opening win against UIW, the Roadrunners continued that trend by recording seven tackles behind the line of scrimmage, including four sacks, and pressuring the quarterback seven times. UTSA tallied five stops for loss, including a sack by Rashad Wisdom, against Baylor and now is averaging six tackles for loss and 2.5 sacks per outing this season, marks that rank in the top half of the conference.

NEW BIRDS

In the season opener against UIW, 25 players made their UTSA debut and eight players drew their first starting assignment as a Roadrunner. Quarterback Frank Harris set a school record by completing his first 13 pass attempts in his debut, while Sincere McCormick became the first true freshman to start at tailback in a season opener since the inaugural game on Sept. 3, 2011. Tight ends Carlos Strickland II and Leroy Watson and center Ahofitu Maka also drew their first starts in a UTSA uniform on the offensive side of the ball. On defense, senior linebacker LaDarian McFarland, junior safety SaVion Harris and true freshman Rashad Wisdom all made their first starts, while senior Andrew Martel started his first game as a linebacker after previously making two starts in the secondary during his career. In the road opener at Baylor, freshman wide receiver De'Corian Clark, junior safety Antonio Parks and junior linebacker Dominic Sheppard all made their UTSA debut, while freshman Joshua Cephus drew his first starting assignment at wide receiver. The Roadrunners now have 28 debuts and nine first-time starters through the first two contests.

WEEK THREE IN C-USA

Sept. 14

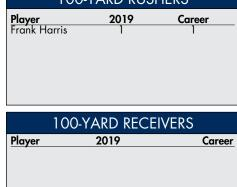
FAU at Ball State 1 p.m.; ESPN+ ARMY AT UTSA 2:30 P.M.; NFL NETWORK Louisville at WKU 3 p.m.; Stadium North Texas at Cal 3:15 p.m.; Pac-12 Networks Louisiana Tech at Bowling Green 4 p.m.; ESPN+ UMass vs. Charlotte 5 p.m.; ESPN3 Southern Miss at Troy 5 p.m.; ESPN+ Ohio at Marshall 5:30 p.m.; Facebook Duke at Middle Tennessee 6 p.m.; Stadium on Facebook New Hampshire at FIU 6 p.m.; ESPN+ Texas at Rice 7 p.m.; CBS Sports Network

all times CT

STAT LEADERS

PASSING				
	MP - ATT - INT - YDS - TD			
Frank Harris	43 - 60 - 1 - 299 - 3			
RI	USHING			
PLAYER	ATT - YDS - TD			
Frank Harris	24 - 126 - 0			
Sincere McCormick	24 - 161 - 2			
Brenden Brady	13 - 54 - 0			
Deven Boston	9 - 44 - 1			
B.J. Daniels	7 - 45 - 0			
RF	CEIVING			
PLAYER	REC - YDS - TD			
Blaze Moorhead	7 - 38 - 0			
Carlos Strickland	6 - 37 - 1			
Tykee Ogle-Kellog	5 - 51 - 1			
Brenden Brady	5 - 47 - 0			
Sincere McCormick	5 - 18 - 0			
Sheldon Jones	4 - 18 - 0			
Gavin Sharp	3 - 18 - 1			
TACKLES				
PLAYER	TACKLES - TFL - SACK			
SaVion Harris	9 - 0.0 - 0.0			
Carl Austin III	8 - 0.0 - 0.0			
Andrew Martel	7 - 0.0 - 0.0			
LaDarian McFarland	6 - 0.0 - 0.0			
Lorenzo Dantzler	5 - 3.0 - 2.0			

100-YARD RUSHERS



Player	2019	Career
SaVion Harris	1	1
Cassius Grady Clayton Johnson		4
Clayton Johnson		4
Teddrick McGhee		2
Andrew Martel		ī

TRACKING SACK LEADERS

2019	Career
2.0	5.5
1.0	5.0
1.0	2.0
1.0	1.0
	4.5
	3.0
	2.0
	1.5
	1.0
	1.0
	2.0 1.0 1.0

DOUBLE-FIGURE TACKLERS

Player	2019	Career
Andrew Martel		1

STAT SUPERLATIVES

<u>Most Games Played (min. 30)</u>: Eric Banks (38), Carl Austin (37), Jarrod Carter-McLin (37), Andrew Martell (37), Baylen Baker (35), King Newton (34), Brett Winnegan (34)

<u>Consecutive Games Started (min. 12):</u> Jarrod Carter-McLin (14), Kevin Davis (14), Josh Dunlop (14)

<u>Consecutive Games with a Tackle (min. 12):</u> Cassius Grady (14), Jarrod Carter-McLin (14), Carl Austin III (14)

SEASON-OPENING SUCCESS

UTSA was victorious for the seventh time in nine all-time season openers with the 35-7 win against UIW in the Hometown Showdown on Aug. 31 at the Alamodome. The Roadrunners also improved to 3-1 in season lid-lifters under head coach Frank Wilson with the victory.

UTSA All-Time Season Openers (7-2)

Date	Opponent	Score
Sept. 3, 2011	Northeastern (Okla.) State	W, 31-3
Sept. 1, 2012	at South Alabama	W, 33-31
Aug. 31, 2013	at New Mexico	W, 21-13
Aug. 29, 2014	at Houston	W, 27-7
Sept. 3, 2015	at #22 Arizona	L, 32-42
Sept. 3, 2016	Alabama State	W, 26-13
Sept. 9, 2017	at Baylor	W, 17-10
Sept. 1, 2018	at Arizona State	L, 7-49
Aug. 31, 2019	UIW	W, 35-7

WILSON IN FOURTH YEAR AT HELM

Frank Wilson is in his fourth season as UTSA head coach and now has guided the Roadrunners to season-opening wins in three of his four years in the Alamo City. The New Orleans native has coached 19 All-Conference USA selections and a pair of Freshman All-Americans during his tenure. He has twice guided UTSA to bowl eligibility, including leading the program to its first-ever postseason appearance at the 2016 Gildan New Mexico Bowl, as UTSA tied the NCAA modern startup program by reaching a bowl game in its sixth season of play. Wilson came to San Antonio after a six-year stint as the running backs coach and recruiting coordinator at LSU, where he also was the associate head coach in 2012-15. Armed with more than a decade of coaching experience in the Southeastern Conference, Wilson also has been an assistant coach at Tennessee (2009), Southern Miss (2008) and Mississippi (2005-07). He has coached or recruited more than 40 individuals who have made it to the NFL, including 2018 NFL First Round Draft pick Marcus Davenport of the Saints.

PAIR GARNERS PRESEASON ALL-CONFERENCE RECOGNITION

Seniors Josh Dunlop and Brett Winnegan were named to the Preseason All-Conference USA Team as voted upon by the league's head coaches. Dunlop was chosen as one of five offensive lineman on the squad, while Winnegan received the nod at kickoff returner. A versatile offensive lineman who has logged time at both guard and tackle, the Zionsville, Ind., native has appeared in 25 career games and has drawn 21 starts. Meanwhile, Winnegan holds UTSA career records for kickoff returns (64) and kickoff return yardage (1,397) and he has averaged 21.8 yards per return. The Pearland Dawson High School product, who missed all of the 2018 season due to injury, has appeared in 34 career contests, primarily as a returner and running back before making the move to wide receiver this season.

QUICK NUGGETS

SENIOR • S • CARL AUSTIN III Missed 2018 due to injury but owns 36 career games SOPHOMORE • OL • SPENCER BURFORD • First four-star recruit in UTSA history, out of San Antonio's Wagner High School • Started all 10 games he played as a true freshman SOPHOMORE • OL • KEVIN DAVIS • Made all 12 started as a freshman at center SENIOR • OL • JOSH DUNLOP Versatile lineman with starts at right guard and both tackle positions Named preseason second-team All-Texas in the preseason by Dave Campbell's Texas Football FRESHMAN • P • LUCAS DEAN Punter out of Dunsborough, Australia, the first UTSA player from Down Under SENIOR • CB • CASSIUS GRADY • Tied program mark with four interceptions in 2018 JUNIOR • DT • JAYLON HAYNES 2017 C-USA All-Freshman Team JUNIOR • DE • DEQUARIUS HENRY Returning leader with four sacks as a sophomore SENIOR • CB • CLAYTON JOHNSON • Owns four interceptions in two seasons SENIOR • LB • ANDREW MARTEL Returning leading tackler moved from safety to linebacker in the spring SENIOR • DS • GRANT MERKA 2018 second-team All-Conference USA SENIOR • DT • KING NEWTON Son of Nate, a three-time Super Bowl Champion (1992, 93-95) and six-time Pro Bowl offensive guard for the Dallas Cowboys SENIOR • OL • TREYVION SHANNON Started all 12 games at left tackle in NCAA debut in 2018 SOPHOMORE • TE • GAVIN SHARP Made eight starts as true freshman, leading TEs with 16 catches SENIOR • WR • BRETT WINNEGAN All-time leader in kickoff returns and kickoff return yards who missed 2018 due to injury SOPHOMORE • DE • SOLOMON WISE Younger brother of Dallas Cowboys DT Daniel Wise, and former New England Patriots DE Deatrich Wise Jr • Father, Deatrich, was a ninth round pick of the Seattle Seahwaks in the 1988 NFL Draft and played with the New

Orleans Saints and in the CFL with the BC Lions

ROADRUNNERS IN THE NFL

A total of five former Roadrunners are currently active in the NFL, including the first NFL first-round pick out of UTSA, Marcus Davenport.

<u>New Orleans Saints</u> Marcus Davenport, DE (2014-17)

<u>Detroit Lions</u> Kevin Strong, DT (2015-18)

<u>Indianapolis Colts</u> Brian Price, DL (2013-15)

<u>New York Giants</u> Josiah Tauaefa, LB (2016-18)

<u>Minnesota Vikings</u> David Morgan, TE (2011, 2013-15)

DRAFTEES, FREE-AGENT SIGNEES AND MINI-CAMP INVITATIONS

Marcus Davenport — New Orleans Saints (1st round / 14th overall) Devron Davis — Baltimore Ravens (rookie mini-camp invite) Michael Egwuagu — Chicago Bears (rookie mini-camp invite) Andrew King — Buffalo Bills (rookie mini-camp invite) Ashaad Mabry — New Orleans Saints, Carolina Panthers (free agent) Jeremiah Moeller — Chicago Bears (rookie mini-camp invite) Jordan Moore — Atlanta Falcons, Denver Broncos (free agent) David Morgan II — Minnesota Vikings (6th round / 188th overall) Jason Neill — Cleveland Browns, Dallas Cowboys (free agent) Bennett Okotcha — Tennessee Titans (free agent) Austin Pratt — Tampa Bay Buccaneers (rookie mini-camp invite) Brian Price — Green Bay Packers, Dallas Cowboys, Cleveland Browns, Indianapolis Colts (free agent) Yannis Routsas — Washington Redskins (rookie mini-camp invite) Kevin Strong Jr. - Detroit Lions (free agent) Dalton Sturm — Dallas Cowboys (free agent) Josiah Tauaefa — New York Giants (free agent) Josh Walker — Pittsburgh Steelers (rookie mini-camp invite) Triston Wade — Seattle Seahawks (free agent) Jarveon Williams — Cincinnati Bengals (free agent) *Teddy Williams — Chicago Bears, Arizona Cardinals, Indianapolis Colts, Dallas Cowboys, Jacksonville Jaguars, Carolina Panthers, New York Giants (free agent) * did not play football at UTSA (track & field)



« UTSA ROADRUNNERS COACHING STAFF SPEED CHART » « ON THE SIDELINE »



Frank Wilson Head Coach



Jeff Kastl Offensive Coordinator/Quarterbacks



Gary Hyman Special Teams Coordinator



Tony Ball Passing Game Coordinator



Darrell Funk Offensive Line



Will Thomas Linebackers



Deron Wilson Cornerbacks



Rod Wright Defensive Line

« IN THE BOOTH »



Jason Rollins Defensive Coordinator/ Safeties



Rishaw Johnson Running Backs



Giovanni Vizza Tight Ends

UTSA PICKED FIFTH IN C-USA WEST DIVISION

UTSA was picked to finish fifth in the Conference USA West Division in in a preseason vote conducted by a panel of media members that cover C-USA schools. North Texas was the preseason favorite in the West, while Marshall received the nod for the East Division.

C-USA MEDIA MEMBERS PREDICTED ORDER OF FINISH EAST DIVISION

- 1. Marshall (14)
- 2. FIU (9)
- 3. Florida Atlantic (3)
- 4. Middle Tennessee
- 5. WKU
- 6. Old Dominion
- 7. Charlotte

WEST DIVISION

- 1. North Texas (20)
- 2. Southern Miss (4)
- 3. Louisiana Tech
- 4. UAB (2)
- 5. **UTSA**
- 6. Rice
- 7. UTEP
- (first place votes in parentheses)

ROADRUNNERS ON NATIONAL AWARD WATCH LISTS

A pair of Roadrunners have earned their way onto national award watch lists. Senior linebacker Andrew Martel is a member of the preseason watch list for the Wuerffel Trophy, which is awarded to the FBS player that best combines exemplary community service with athletic and academic achievement. Fellow senior Grant Merka, a second-team All-Conference USA pick in 2018, is one of 25 players chosen for the inaugural Patrick Mannelly Award watch list for the nation's top long snapper.

Award/Team (Player)

Wuerffel Trophy Watch List (Andrew Martel) Patrick Mannelly Award Watch List (Grant Merka)

EXPERIENCE UP FRONT

UTSA boasts one of the most-experienced offensive lines in the nation entering the 2019 campaign. The Roadrunners return a combined 46 starts from the 2018 season, which ranks 14th among FBS teams. Three of the returnees started all 12 contests last fall: Kevin Davis at center, Josh Dunlop at right guard and right tackle and Trevion Shannon at left tackle. Additionally, Conference USA All-Freshman Team honoree Spencer Burford made starts at left guard in all 10 games he was cleared to play, while Jalyn Galmore drew the starting assignment at right tackle in the first five contests before suffering a season-ending injury. Jacob Graner also is back after starting three games at guard. The experience up front is part of nine total offensive starters back this fall, which is tied for fourth among all FBS teams.

VETERAN D-LINE BOASTS DEPTH, EXPERIENCE

Much like the offensive side of the ball, big men lead the defense. UTSA welcomed back for this season 11 defensive linemen who have seen previous action for the Roadrunners. Leading the way and now owning 28 starts in 35 games played is senior defensive tackle Baylen Baker. Fellow senior Jarrod Carter-McLin, who boasts 37 career appearances, started all 12 contests at defensive end last fall and has drawn the start in each of the first two games this season. The senior duo of end Eric Banks and tackle King Newton has played in 38 and 34 career games, respectively, giving that senior quartet a combined 140 games of experience.

UTSA QUARTET HAS NFL TIES

Four UTSA players have significant family ties when it comes to relatives who have played in the National Football League. Senior defensive tackle King Newton is the son of Nate Newton, who was a three-time Super Bowl Champion (1992-93, '95) and sixtime Pro Bowl offensive guard (1992-96, '98) for the Cowboys. Junior defensive end Solomon Wise is the son of Deatrich Wise, a defensive lineman for the Seahawks and Saints, and his brothers Deatrich Jr. (Patriots) and Daniel (Cowboys) currently play in the NFL. Senior fullback Halen Steward is the younger brother of Tony Steward, a linebacker who logged time for the Bills and Saints, while sophomore cornerback Corey Mayfield Jr.'s father was a defensive lineman for the 49ers, Buccaneers and Jaguars.

ROADRUNNERS ROSTER MAKEUP

UTSA's 114-man roster features 23 seniors, 28 juniors, 29 sophomores and 34 redshirt or true freshmen. The roster lists 77 players who hail from the state of Texas, while the next-closest state is Louisiana with 10. There are six players from Mississippi, five from California and Florida, three from Tennessee and a pair from Indiana. UTSA has one player each from Georgia, Hawai'i, Massachusetts, Michigan and Oklahoma, while freshman punter Lucas Dean is the first Roadrunner from Australia.

DEGREE IN HAND

Thirteen current Roadrunners already have earned their undergraduate degree, the 11th-most number of graduates among all FBS rosters. That list includes Carl Austin III, Baylen Baker, Matthew Cluck, Brandon Garza, Nick Locken, Andrew Martel, Grant Merka, Blaze Moorhead, Antonio Parks, Dominic Sheppard, Halen Steward, Carlos Strickland II and Brett Winnegan.

LEADERSHIP COUNCIL ELECTED

For the first time in program history, UTSA has elected a Leadership Council made up of representatives from each position group. QB — Brandon Garza and Frank Harris

- RB Halen Steward
- WR Kirk Johnson Jr. and Blaze Moorhead
- TE Leroy Watson
- OL Josh Dunlop
- DL Eric Banks and Jarrod Carter-McLin
- LB Andrew Martel
- S Carl Austin III
- CB Clayton Johnson
- ST Hunter Duplessis

« 2019 NATIONAL & CONFERENCE RANKINGS »

Team Offense		#	FBS		C-USA
Scoring offense					
Total offense					
Rushing offense					
Passing offense					
Team passing eff					
First downs					
3rd-down conver					
4th-down conver					
Red zone offense					
Time of possession					
Fumbles lost					
Interceptions					
Turnovers lost					
Sacks allowed/g	Jm	2	64 .		5
<u>Team Defense</u>	•	#	FBS		C-USA
Scoring defense					
Total defense					
Rushing defense					
Passing defense		179.5	39		3
Team passing eff					
First downs					
3rd-down conver					
4th-down conver					
Red zone defens					
Fumbles recovered					
Interceptions					
Tackles for loss/g					
Turnovers gained					
Turnover margin,					
Sacks/gm					
		2.0			0
<u>Special Teams</u>					
Kickoff return av					
Kickoff return de					
Net punting					
Punt return avg_					
Punt return defen					
Fewest penalties,					
Fewest penalty y	ards/gm_	101.5	128		14
Individuals (Fl	BS top 5	O)	#	FBS	C-USA
Frank Harris	_	n Percentage		21	1
		ns/gm		33	5
Lucas Dean		rerage	41.3	47	4
Sincere McCormick		ards per carry _	6.71	27	2
SaVion Harris	-	ns per game	1.0	24	2
Lorenzo Dantzler	Sacks		2.0	2	1

TV BIRDS

Eleven of UTSA's 12 regular season games this fall have been selected for broadcast and the Nov. 2 contest at Texas A&M is expected to picked up for television later this year. The Roadrunners, who have seen their last 74 outings appear over the airwaves, likely will make it 85 straight televised/streamed appearances by the end of the regular season.

FILLING SEATS

UTSA has made a name for itself by drawing big crowds for home games at the Alamodome. The Roadrunners set an NCAA modern startup program record for inaugural game attendance when 56,743 fans watched a 31-3 victory over Northeastern State on Sept. 3, 2011. UTSA also established a startup standard by averaging 35,521 for home attendance that season. Now in their ninth season, the Roadrunners have drawn just fewer than 1.3 million fans to the Alamodome through 48 home contests. Last fall, UTSA led Conference USA in home attendance with an average of 24,710 and drew 42,071 fans for the home contest against Baylor, marking the largest home crowd in the league last season and the No. 2 all-time home crowd in program history. This season's home opener saw 26,787 fans take in the 35-7 victory over UIW in the Hometown Showdown.

FEW CAN CALL A DOME HOME

The Roadrunners are one of only two FBS teams to play their home games indoors. UTSA, which boasts a 25-23 all-time mark inside the Alamodome, joins Syracuse (Carrier Dome) as the only FBS programs to play in enclosed facilities.

NEW PLAYING SURFACE UNVEILED

The Alamodome and UTSA unveiled on Aug. 26 a new playing surface that features the familiar roadrunner logo at midfield and end zones painted in navy blue with UTSA and Roadrunners word marks in the south and north end zones, respectively. The sidelines highlight the UTSA Athletics hashtag (#BirdsUp) and recognize San Antonio as Military City USA. Manufactured by Hellas Construction, the FusionH XP2 Synthetic Turf is composed of 60-ounce monofilament, slit film and thatch (Fusion HXP2 with thatch) with 1.75-inch pile height, SBR infill only and triple-layer backing with an additional k-29 backing.

UP NEXT

UTSA will open Conference USA play on the road against North Texas on Sept. 21. Kickoff is slated for 6:30 p.m. in Denton and the league opener will air on Stadium on Facebook.

« UTSA FOOTBALL MEDIA POLICY »

The UTSA Athletics Communications Office assists members of the media with their coverage of all 17 Roadrunners sports by coordinating interviews and providing feature ideas, notes, statistics and any other information needed to cover the athletics department. Media members may check the UTSA Athletic's official website — goUTSA.com — for the latest information on all Roadrunners sports.

INTERVIEW POLICY

All interviews with UTSA student-athletes and coaches must be arranged at least 24 hours in advance by contacting the Athletics Communications Office. Telephone interviews are available to the media on a "call-back" basis **ONLY** and at a time that is convenient for the interviewee. Contact information (i.e., cell phone numbers) for student-athletes and coaches WILL NOT be provided to the media.

MEDIA AVAILABILITY

During the season, UTSA head coach Frank Wilson will be available during a Monday media roundtable session. Coach Wilson and student-athletes will be available post-practice on Tuesdays and Wednesdays (subject to change for short weeks). All interview requests for the week should be made by Monday of game weeks to help expedite the process.

MONDAY MEDIA ROUNDTABLE

UTSA will host a media roundtable session each Monday of game weeks (unless otherwise noted) on the Main Campus. Head coach Frank Wilson will be available from 9:30-10 a.m. Contact Kyle Stephens for more details, parking instructions and/or any questions about this event.

PRACTICE POLICIES

UTSA football practices take place on the Main Campus near Roadrunner Field (softball). Practices are closed unless otherwise noted. Requested student-athletes will be available to the media post-practice on Tuesdays and Wednesdays during the season and selected practices during fall and spring camps. Questions pertaining to practice schedules and specific media information regarding coverage for all other sports may be directed to Kyle Stephens and/or Brent Ingram.

« WHO TO CONTACT »

Associate AD/Communications Kyle Stephens office: (210) 458-4551 · cell: (210) 887-3636 email: kyle.stephens@utsa.edu

Associate Athletics Communications Director Brent Ingram cell: (210) 845-8651 email: brent.ingram@utsa.edu

« ON THE INTERNET »

goUTSA.com

The official website of UTSA Athletics is the home for all the football information you need. Schedules, results, rosters, bios, stats, releases, game notes and the 2019 media guide and supplement can be found here.

ConferenceUSA.com

The official website of Conference USA contains updated standings, results, schedules, stats, releases, notes and much more.

GoArmyWestPoint.com

The official website of UTSA's opponent this week.

« FOLLOW UTSA ON SOCIAL MEDIA »

UTSA Athletics

- f)/UTSAAthletics
- @UTSAAthletics y
- 0 @UTSAAthletics

UTSA Football

- f)/UTSAFTBL
- 🗩) @UTSAFTBL
- 🗩) @CoachWilsonUTSA
- @UTSAFTBL

collegepressbox.com EVERYTHING BUT THE

collegepressbox.com is the official media website for Division I football. Access and download weekly game notes, quotes, statistics, media guides, headshots, logos and more for each conference and its member schools. Login information will be distributed to accredited media or you can apply for a password at collegepressbox.com/register.

6-7 p.m.

« UTSA ROADRUNNERS FOOTBALL WEEKLY SCHEDULE (SUBJECT TO CHANGE) »

TUESI	DAY,
SEPT.	10

Practice 8:45-10:45 a.m.

Coach Wilson & player interviews after practice.

Practice (closed)	Practice (closed)
8:45-10:45 a.m.	8:45-10:45 a.m.
Coach Wilson & player interviews after practice.	« No Media Availability »

SEPT. 12

WEDNESDAY,

SEPT. 11

THURSDAY, sed)

FRIDAY, **SEPT. 13** Practice (closed) 10:30-11:30 a.m.

Game Day at Baylor 3 p.m. « No Media Availability » Postaame Interviews Locker room closed. Coach Wilson and players available after 10-minute cooling-off period.

SATURDAY,

SEPT. 14

SUNDAY, MONDAY, **SEPT. 15 SEPT. 16** Media Roundtable Practice (closed) with Frank Wilson 9:30-10 a.m. « No Media Availability



FRANK WILSON



Head Coach Fourth Season (16-22 overall) (Nicholls State '97) @CoachWilsonUTSA

Introduced as UTSA's head coach on Jan. 15, 2016, Frank Wilson has led the Roadrunners to new heights since his arrival in the Alamo City

Armed with more than a decade of coaching experience in the Southeastern Conference (SEC) and a proven track record as a highly successful high school head coach, the New Orleans native has had an immediate impact on UTSA in his short time leading the

program. Wilson's debut campaign made history, as he led the Roadrunners to six wins and the 2016 Gildan New Mexico Bowl to match the NCAA modern startup program record by reaching a

bowl game in just their sixth season. After leading UTSA to a second-place finish in Conference USA's West Division with a 5-3 league ledger that included upset wins against Middle Tennessee (45-25) and Southern Miss (55-32), Wilson saw seven of his players honored by the league. Josiah Tauaefa garnered Freshman of the Year, first-team all-conference and all-freshman team accolades at linebacker, while defensive end Marcus Davenport and safety Michael Egwuagu were named to the second team. Long snapper Matt Bayliss, offensive tackle Jevonte Domond, safety Jordan Moore and wide receiver Josh Stewart all collected honorable mention certificates. Additionally, Tauaefa was named to the Football Writers Association of America Freshman All-America Team, a first for the program.

Wilson guided UTSA to bowl eligibility for the second straight season in 2017. The Roadrunners pulled off another program first when they defeated Baylor, 17-10, in the season opener in Waco

for UTSA's first victory against a team from a Power 5 Conference. Six Roadrunners collected conference accolades, headlined by C-USA Defensive Player of the Year and first-team defensive end Marcus Davenport, who became UTSA's first-ever NFL First Round Draft pick when he was selected 14th overall by the New Orleans Saints. Bayliss and defensive lineman Kevin'Strong Jr. picked up second-team honors, while linebacker La'Kel Bass, safety Nate Gaines and place-kicker Jared Sackett were named honorable mention. Sackett also became UTSA's second Freshman All-American when he was honored by USA TODAY Sports and he was a semifinalist for the Ray Guy Award, while Yannis Routsas was a semifinalist for the Ray Guy Award for the nation's top punter. Additionally, wide receiver Brady Jones garnered Academic All-Conference USA honors and was a semifinalist for the prestigious

William V. Campbell Trophy. His third season at the helm was highlighted by a 25-21 victory against Texas State to improve to 3-0 all-time against the Bobcats, his third straight victory against Rice and a second straight triumph over UTEP. UTSA also drew the second-largest home crowd in school

history with 42,071 fans for the home opener against Baylor. Six Roadrunners garnered honors from C-USA, including second-team all-conference deep snapper Grant Merka. Routsas, Sackett, Strong, Tauefa and safety C.J. Levine all were honorable mention. Tauaefa made history by becoming the program's first-ever Butkus Award semifinalist for the nation's top linebacker. Routsas was a C-USA All-Academic Team selection and UTSA's second straight Campbell Trophy semifinalist, while Sackett was a Lou Groza Award semifinalist for the second consecutive season. Additionally, Spencer Burford, UTSA's first-ever 4-star recruit, collected C-USA All-Freshman Team honors.

Wilson came to UTSA after a six-year stint as the running backs coach and recruiting coordinator at LSU from 2010-15, where he also served as associate head coach for his final four seasons with the Tigers. He also has been an assistant coach at Tennessee

(2009), Southern Miss (2008) and Mississippi (2005-07). While at LSU, he was recognized as the nation's top assistant coach at his position in 2011. Wilson also was named the 2011 Recruiter of the Year by Rivals.com, the 2014 NFL.comTop Recruiter in College Football and the 2015 Scout.comSEC Recruiter of the Year.

As the recruiting coordinator at LSU, Wilson led the Tigers to back-to-back top-five recruiting classes in 2014-15 among five total groups that ranked among the top 10 nationally. He served as the lead recruiter for a long list of prominent players, including Odell Beckham Jr., La'el Collins, Jeremy Hill, Jarvis Landry, Tyrann Mathieu, Zach Mettenberger and the nation's No. 1 overall recruit in 2014 in Leonard Fournette, a 2014 Freshman All-SEC honoree and consensus first team All-American a year later.

Overall, Wilson has coached or recruited 40 individuals who have made it to the NFL. That list includes Davenport, Jordan Who have made it to the NFL. That list includes Davenport, Jordan Moore, Kevin Strong Jr., Dalton Sturm, Josiah Tauaefa and Jarveon Williams from UTSA, Beckham Jr., Collins, Fournette, Hill, Landry, Mathieu and Mettenberger along with Lamin Barrow, Kendell Beckwith, Alfred Blue, Will Clapp, Malachi Dupre, Ego Ferguson, Russell Gage, BenJarvus Green-Ellis, Derrius Guice, Jerald Hawkins, Kenny Hilliard, Anthony Johnson, Deion Jones, Arden Key, Kendrick Lewis, Terrance Magee, Ronald Martin, Dexter McCluster, Denarius Moore, Eric Reid, Stevan Ridley, Duke Riley, Trai Turner, Mike Wallace, Spencer Ware and James Wright.

In six seasons at LSU, Wilson developed seven running backs that were selected in the NFL Draft, including first-team All-SEC performers in Fournette, Guice, Hill and Ridley. During his tenure, the Tigers posted a 61-17 overall record, captured the 2011 SEC Championship and appeared in the National Championship Game that same season.

Under his guidance, LSU rushed for at least 200 yards 39 times, including 12 300-yard games. The Tigers also recorded 45 100-yard individual rushing performances and four 1,000-yard individual rushers.

Wilson joined the LSU staff after spending the 2009 season at Tennessee, where he coached the wide receivers under Lane Kiffin.

Prior to joining the Tennessee staff, Wilson spent the 2008 season as the running backs coach/recruiting coordinator at Southern Miss under Larry Fedora.

From 2005-07, Wilson served as the running backs/assistant special teams coach at Mississippi, where he recruited prominent future NFL stars Kendrick Lewis and Mike Wallace. He also developed a first-team all-conference running back in Green-Ellis.

Wilson joined the Rebels' staff after serving one year as director of athletics for the New Orleans Public School System after spending three-and-a-half seasons as head football coach and

offensive coordinator at O. Perry Walker High School. Wilson led O. Perry Walker to two District 10-4A championships and the Louisiana Class 4A State Championship game in 2002. He was honored by the NFL as the 2002 Louisiana Coach of the Year and was voted by his peers as the Louisiana Class 4A Coach of the Year. Wilson also was a finalist for the 2002 Nike National Coach of the Year.

During his head coaching stint at O. Perry Walker, Wilson developed 22 players who earned Division I scholarships, including 11 in 2002 to rank as the nation's largest high school class of D-I signees. The 2002 team defeated national-power John Curtis Christian School, 20-0, during the regular season, which snapped a 136-game district winning streak for John Curtis and marked the first time that team had failed to score in 303 consecutive games, a national record.

Wilson spent three years as an assistant coach at Edna Karr High School, also in New Orleans, from 1997-2000. He served as offensive coordinator at Edna Karr during the 1999 season in which the team reached the Class 3A state finals and recorded its best statistical season on offense in the program's history.

Wilson got his start in coaching as a student assistant at his alma mater, Nicholls State, working with the running backs while he finished his degree. While in Thibodaux, Wilson helped coach the first 1,000-yard rusher in school history and was part of the biggest turnaround in NCAA history at the time for the Colonels, who improved from 0-10 in 1995 to 8-2 in 1996. A three-year letterman at Nicholls State, Wilson earned heaparticle materian at Nicholls State, Wilson earned

honorable méntion all-conference honors as a running back his sophomore year.

Wilson attended Geneva University in Beaver Falls, Pa., his freshman season, earning conference Freshman of the Year honors as a running back and kick returner. He also earned first team allconference honors and was an honorable mention NAIA Division II All-American.

Wilson received his bachelor of arts degree in general education from Nicholls State in 1997.

Wilson and his wife, Tiffany, have three children: Alaina, Sabree and Frank IV.

«2019 UTSA DEPTH CHART»

(as of Sept. 9, 2019)

	OFFENSE \\	PRO	STYLE/MULTIPLE
E			NOTES

14 straight starts at LT

two-time all-district in HS

NOTES

20 rec, 137 yds in '18

first-team all-conf. at Hutch CC 6 catches, TD this season

3 receptions, TD vs. UIW

2 catches this season

top-40 JUCO OL at Ellsworth CC

2018 C-USA All-Freshman Team

UTSA's first player from Hawai'i

all-conference at Contra Costa JC

started all 12 games at C in '18

drew 4 starts as true frosh in '17

preseason all-conference pick

329 total offense yds vs. UIW

989 yds, 5 TD passing in '18

87 rush yds, 2 TDs at Baylor 47 rec yds, 28 rush yds, TD vs. UIW 6-yd TD run vs. UIW

transfer from Navy 2-year starter; rec TD vs. K-State in '18

made 5 starts at RT in '18

4-star recruit in HŚ

6.4 ypc this season

Treyvion Shannon, 6-5, 315, Sr.-1L [14/14]

Spencer Burford, 6-4, 300, So.-1L [12/12] Terrell Haynes, 6-3, 305, Fr.-RS [2/0]

Brandon Rolfe, 6-3, 280, Jr.-TR [1/0]

Ahofitu Maka, 6-3, 320, So.-TR [2/2] Bosah Osakwe, 6-2, 300, Jr.-1L [6/0]

Kevin Davis, 6-3, 315, So.-1L [14/14]

Josh Dunlop, 6-7, 315, Sr.-2L [25/21] Jalyn Galmore, 6-5, 305, Sr.-1L [5/5]

Frank Harris, 6-0, 200, So.-SQ [2/2] Lowell Narcisse, 6-3, 230, So.-TR [2/0] Cordale Grundy, 6-1, 200, Sr.-1L [10/7]

 23
 Sincere McCormick, 5-9, 200, Fr.-HS [2/2]

 22
 Brenden Brady, 5-11, 205, So.-1L [14/1]

 24
 Deven Boston, 5-11, 225, Sr.-TR [2/0]

 or 33
 B.J. Daniels, 6-2, 205, Jr.-2L [22/1]

Myles Benning, 5-11, 235, Jr.-TR [2/0] Halen Steward, 5-11, 240, Sr.-3L [34/6]

Dominic Pastucci, 6-5, 315, Jr.-2L [22/4]

LEFT TACKLE

LEFT GUARD

RIGHT GUARD

RIGHT TACKLE

QUARTERBACK

65

60

74

58

67

75

61

66

64

70

10

14

TAILBACK

FULLBACK

WIDE RECEIVER (X)

37

34

5

CENTER

DEFENSE // 4-2-5

DEFENSIVE END

Jarrod Carter-McLin, 6-3, 255, Sr.-3L [37/14] Lorenzo Dantzler, 6-2, 245, Jr.-1L [14/9] Solomon Wise, 6-4, 245, Jr.-SQ [18/0] 91 98 91

DEFENSIVE TACKLE

Baylen Baker, 6-4, 295, Sr.-2L [35/28] Brandon Matterson, 6-2, 300, So.-1L [12/0] 99 50

DEFENSIVE TACKLE

DEFENSIVE END

Jaylon Haynes, 6-2, 290, Jr.-2L [18/3] King Newton, 6-2, 300, Sr.-3L [34/8] 95 92

Eric Banks, 6-5, 270, Sr.-3L [38/11] DeQuarius Henry, 6-3, 240, Jr.-1L [17/0] Clarence Hicks, 6-2, 225, Jr.-TR [2/0] 00 45

59

MIDDLE LINEBACKER (MIKE)

LaDarian McFarland, 6-3, 210, Sr.-TR [2/2] De'Marco Guidry, 6-0, 220, So.-1L [10/0] Tyler Mahnke, 6-3, 225, So.-1L [14/0] 42 41 38

OUTSIDE LINEBACKER (WILL)

Andrew Martel, 6-1, 220, Sr.-3L [37/4] Trevor Harmanson, 6-3, 215, So.-TR [2/0] Dominic Sheppard, 6-2, 245, Jr.-TR [1/0] 12 46 44

STRONG SAFETY

Rashad Wisdom, 5-10, 205, Fr.-HS [2/2] Dadrian Taylor, 5-11, 180, So.-1L [14/2] Jahmal Sam, 5-10, 185, Fr.-HS [1/0] 39 32 13

WEAK SAFTEY

6

SaVion Harris, 6-0, 190, Jr.-TR [2/2] Jahmal Sam, 5-10, 185, Fr.-HS [2/0] Kelechi Nwachuku, 6-0, 200, Fr.-RS [5/0] 13

FREE SAFETY

Carl Austin III, 6-1, 200, Sr.-3L [37/10] Vance Vallair, 6-1, 210, So.-1L [14/0] 25

CORNERBACK

Corey Mayfield Jr., 5-11, 195, So.-1L [12/4] Clayton Johnson, 5-11, 180, Sr.-2L [15/7] 26 29

CORNERBACK

Cassius Grady, 5-9, 185, Sr.-1L [14/1] Clayton Johnson, 5-11, 180, Sr.-2L [15/7] Ken Robinson, 5-11, 170, Fr.-HS [2/0] 28 29 21

45 TOT, 5.5 TFL, 5 PBU for career 4 TOT, 2 SACK vs. UIW 5 TOT, 2 TFL in '18

NOTES

NOTES

59 TOT, 4.5 TFL for career 11 TOT, 1.5 TFL in career

NOTES

3 TOT, SACK, 2 QBH vs. UIW 73 TOT, 9 TFL, 2 FF for career

NOTES

61 TOT, 17 TFL, 4.5 SACK in career 2 TOT, SACK vs. UIW TOT, QBH vs. UIW

NOTES

5 TOT (3 solo) vs. Baylor 2 TOT vs. UIW 3 TOT (2 solo) vs. Baylor

NOTES

4 TOT vs. UIW all-conference at Blinn JC grad transfer from Virginia

NOTES

6 TOT, 2 TFL, SACK this year 4 TOT vs. UIW 4 INT, 2 INT TD as HS senior

NOTES

4 TOT, INT vs. UIW 5 TOT (4 solo) vs. Baylor 2 TOT vs. Baylor

NOTES

6 TOT (4 solo) vs. Baylor 1 tackle vs. UIW

NOTES

4 TOT, TFL, 2 PBU vs. Baylor 23 TOT, 3 PBU, 2 INT in '18

NOTES

4 TOT, TFL, 2 PBU vs. UIW 23 TOT, 3 PBU, 2 INT in '18 two-time all-district as prepster

SPECIAL TEAMS

PUN	TER	NOTES		OFF	NOTES		
35 48	Lucas Dean, 6-2, 195, FrHS [2] Hunter Duplessis, 5-8, 200, Jr1L [12]	43.0 avg, long of 56 vs. Baylor 29 KO, 7 TB in '18	43 48	Matthew Cluck, 6-2, 220, SrTR [2] Hunter Duplessis, 5-8, 200, Jr1L [12]	9 KO, 18.5 opp KOR avg in '19 29 KO, 7 TB in '18		
FIELD GOAL/PAT NOTES				RETURN	NOTES		
48 43	Hunter Duplessis, 5-8, 200, Jr1L [12] Matthew Cluck, 6-2, 220, SrTR [2]	perfect 7-7 on PATs this year transfer from Texas Tech	20 23	Brett Winnegan, 5-10, 190, Sr3L [34] Sincere McCormick, 5-9, 200, FrHS [2]	preseason all-conference KR all-state at Converse Judson HS		
LONG SNAPPER NOTES							
LON	IG SNAPPER	NOTES	PUN	IT RETURN	NOTES		
LON 52 53	G SNAPPER Grant Merka, 6-3, 200, Sr1L [14] Caleb Cantrell, 5-11, 205, SoTR [2]	NOTES Patrick Mannelly Award watch list 3 clean snaps vs. UIW	PUN 16 2	IT RETURN Kirk Johnson Jr., 5-7, 160, Jr1L [15] Sheldon Jones, 5-9, 165, So1L [12]	NOTES 3 PR, long of 10 vs. UIW 5 punt ret in '18		
52	Grant Merka, 6-3, 200, Sr1L [14] Caleb Cantrell, 5-11, 205, SoTR [2]		1.	Kirk Johnson Jr., 5-7, 160, Jr1L [15]	3 PR, long of 10 vs. UIW		

#/# denotes number of career games played/starts

80 Joshua Cephus, 6-3, 185, Fr.HS [2/1] 11.5 ypc this season 3 Tariq Woolen, 6-5, 210, So.-1L [14/4] 17 career receptions or 11 Tykee Ogle-Kellogg, 6-4, 210, So.-1L [13/6] 36-yd TD catch vs. UIW WIDE RECEIVER (Z)

Sheldon Jones, 5-9, 165, So.-1L [12/3] Blaze Moorhead, 5-11, 185, Sr.-2L [21/5] Dywan Griffin, 5-11, 180, Fr.-HS [2/0] 2 catches in each game this year leads team in receptions in '19 2 19 931 rec yds, 11 TDs as HS senior WIDE RECEIVER (SLOT) NOTES

Kirk Johnson Jr., 5-7, 160, Jr.-1L [15/4] Zakhari Franklin, 6-1, 185, Fr.-HS [2/0] 16 18

- TIGHT END (Y) Leroy Watson, 6-5, 260, Jr.-TR [2/2] Carlos Strickland II, 6-4, 230, Jr.-TR [2/2] Gavin Sharp, 6-5, 250, So.-1L [14/8] 89 85
- **or** 87

«2019 UTSA ROSTER»

ALPHABETIC		NUMERICAL ROSTER									
Andrew Acosta	41										
Kareem Adeniyi	88	#	Name	Pos.	Height	Weight	YrExp.	Hometown (High School/Previous School[s])			
udy Aleman Jr.	71	_1	Kelechi Nwachuku	S	6-0	200	FrRS	McAllen, Texas (Memorial HS)			
emetris Allen	73	_2	Sheldon Jones	WR	5-9	165	So1L	New Orleans, La. (Warren Easton HS)			
Carl Austin III	25	3	Tariq Woolen	WR	6-5	210	So1L	Fort Worth, Texas (Arlington Heights HS)			
aylen Baker	99	4	Antonio Parks	S	5-9	190	JrTR	Reserve, La. (East St. John HS/Arizona)			
ric Banks	90	<u>5</u> 6	<u>Dywan Griffin</u> SaVion Harris	<u>WR</u> S	<u>5-11</u> 6-0	<u>180</u> 190	<u>FrHS</u> JrTR	<u>New Orleans, La. (Landry-Walker HS)</u> Wellington, Fla. (Palm Beach Central HS/Florida Atlantic/Iowa Centra			
rumane Bell II	49	7	Frank Harris	QB	6-0	200	SoSQ	Schertz, Texas (Clemens HS)			
rendan Bennett	22	9	Jordan Weeks	QB	6-4	225	FrRS	Wimberley, Texas (Wimberley HS)			
atrick Bias	23	10	Dexter Myers	CB	6-0	190	JrTR	Pasadena, Calif. (Maranatha HS/Oregon)			
		10	Lowell Narcisse	QB	6-3	230	SoTR	St. James, La. (St. James HS/LSU/Mississippi Gulf Coast CC)			
Ayles Benning	37		Tykee Ogle-Kellogg	WR	6-4	210	So1L	Alcoa, Tenn. (Alcoa HS)			
ean Berry	36	12	Andrew Martel	LB	6-1	220	Sr3L	Richmond, Texas (Foster HS)			
even Boston	24	12	Suddin Sapien	QB	6-3	225	FrHS	Midland, Texas (Midland HS)			
renden Brady	22	13	Brandon Garza	QB	5-10	205	SrSQ	Harlingen, Texas (Harlingen HS/Houston)			
sac Branson	63	13	Jahmal Sam	<u>S</u>	5-10	185	FrHS	New Orleans, La. (Warren Easton HS)			
pencer Burford	74	14	Cordale Grundy Kirk Johnson Jr.		<u>6-1</u> 5-7	200	<u>Sr1L</u>	Tulsa, Okla. (Booker T. Washington HS/Northeastern Oklahoma A&N DeSoto, Texas (DeSoto HS)			
aleb Cantrell	53	<u>16</u> 17	Joseph Richardson	WR WR	5-11	<u>160</u> 190	Jr1L FrHS	Live Oak, Texas (Veterans Memorial HS)			
Dscar Cardenas	84	17	Vance Vallair	S	<u> </u>	210	So1L	Beaumont, Texas (Central HS)			
arrod Carter-McLin	91	18	Zakhari Franklin	WR	6-1	185	FrHS	Cedar Hill, Texas (Cedar Hill HS)			
oshua Cephus	80	19	Blaze Moorhead	WR	5-11	185	Sr2L	Fort Worth, Texas (All Saints HS)			
Cedric Claiborne	72	20	David Uyong	S	5-11	185	SrTR	Oakland, Calif. (Skyline HS/Laney CC)			
)e'Corian Clark	83	_20	Brett Winnegan	WR	5-10	190	Sr3L	Pearland, Texas (Dawson HS)			
Christian Clayton	77		Ken Robinson	CB	5-11	170	FrHS	Grand Prairie, Texas (South Grand Prairie HS)			
Aatthew Cluck		1	Reggie Ross	WR	5-9	160	SoSQ	New Orleans, La. (West St. John HS)			
	43	22	Brendan Bennett	DB	6-0	195	FrHS	Austin, Texas (Vandegrift HS)			
e'Chawn Compton	68	22	Brenden Brady	RB	5-11	205	So1L	<u>Cibolo, Texas (Steele HS)</u>			
osh Croslen	96	23	Patrick Bias	DB	5-10	170	JrTR	Houston, Texas (Parkview Baptist [La.] HS)			
teven Dadzie	47	<u>23</u> 24	Sincere McCormick Ryan Shockency	<u>RB</u> S	<u>5-9</u> 6-1	<u>200</u> 180	<u>FrHS</u> SoTR	<u>Converse, Texas (Judson HS)</u> Rosenberg, Texas (Lamar Consolidated HS/Mary Hardin-Baylor			
.J. Daniels	33	24	Deven Boston	RB	5-11	225	SrTR	Buena Park, Calif. (Buena Park HS/Santa Ana CC)			
orenzo Dantzler	98	25	Carl Austin III	S	6-1	200	Sr3L	Austin, Texas (St. Stephen's Episcopal HS)			
evin Davis	61	26	Corey Mayfield Jr.	CB	5-11	195	So1L	Forney, Texas (North Forney HS)			
ucas Dean	35	27	Teddrick McGhee	CB	6-0	195	Jr2L	Memphis, Tenn. (East HS)			
aylon Dukes	30	28	Cassius Grady	CB	5-9	185	Sr1L	Arlington, Texas (Arlington HS/Northern Illinois/Trinity Valley C			
osh Dunlop	64	_29	Matthew Watty	RB	5-7	205	FrHS	Katy, Texas (Richmond Foster HS)			
lunter Duplessis	48	29	Clayton Johnson	CB	5-11	180	Sr2L	Flower Mound, Texas (Flower Mound HS/Oklahoma State)			
akhari Franklin	18	30	Jaylon Dukes	WR	5-6	165	JrSQ	San Antonio, Texas (Brandeis HS)			
obert Fuentes	97	30	Chaez Spurlock	DB	5-10	185	FrHS	Whitehouse, Texas (Whitehouse HS)			
alyn Galmore	70	<u>31</u> 31	Kadari Johnson Cade Stanley	RB	5-9	205	JrTR	Shelby Charter Township, Mich. (Eisenhower HS/Saginaw Valley S San Marcos, Texas (San Marcos HS)			
ayton Garnett	55	32	Terence Shaw II	S WR	<u> </u>	<u>180</u> 175	<u>SoHS</u> JrSQ	Cypress, Texas (Cy Ranch HS)			
randon Garza	13	32	Dadrian Taylor	S	5-11	180	So1L	Shiner, Texas (Shiner HS)			
		33	B.J. Daniels	RB	6-2	205	Jr2L	Melbourne, Fla. (Palm Bay HS)			
Cachary Gilson	56	34	Keyshawn Johnson	S	5-11	195	FrHS	Falls City, Texas (Falls City HS)			
Cassius Grady	28	34	Halen Steward	RB	5-11	240	Sr3L	St. Augustine, Fla. (Menendez HS)			
acob Graner	79	35	Lucas Dean	Р	6-2	195	FrHS	Dunsborough, Australia (St Mary MacKillop College)			
eter Gray	57	35	Nathan Guyton	TE	5-11	225	FrHS	San Antonio, Texas (Johnson HS)			
ywan Griffin	5	36	Sean Berry	CB	5-11	180	FrHS	Dallas, Texas (Wilson HS)			
Cordale Grundy	14	37	Myles Benning	FB	5-11	235	JrTR	The Colony, Texas (The Colony HS/Navy)			
e'Marco Guidry	41	38	Tyler Mahnke	LB	6-3	225	So1L	San Jose, Calif. (Round Rock [Texas] HS)			
lathan Guyton	35	39	Rashad Wisdom	S PK	<u>5-10</u>	205	FrHS	Converse, Texas (Judson HS)			
evor Harmanson	46	<u>40</u> 40	Nolan Heitmeier Lawrence Jackson	<u>PK</u> LB	<u>5-10</u> 6-1	<u>150</u> 230	FrHS Sr1L	<u>New Orleans, La. (Holy Cross HS)</u> Waller, Texas (Tomball Memorial HS/Texas Lutheran)			
ank Harris	7	40	Andrew Acosta	TE	6-2	230	SoSQ	Fort Stockton, Texas (Fort Stockton HS)			
aVion Harris	6	41	De'Marco Guidry	LB	6-0	235	So1L	La Marque, Texas (La Marque HS)			
ylon Haynes	95	42	LaDarian McFarland	LB	6-3	210	SrTR	San Antonio, Texas (Wagner HS/UIW/Cisco JC)			
		43	Matthew Cluck	PK	6-2	220	SrTR	Arlington, Texas (Martin HS/Texas Tech)			
errell Haynes	58	43	Donovan Perkins	LB	5-10	230	So1L	Zachary, La. (Zachary HS)			
lolan Heitmeier	40	44	Dominic Sheppard	LB	6-2	245	JrTR	Miami, Fla. (Gulliver Prep HS/Virginia)			
eQuarius Henry	45	45	DeQuarius Henry	DE	6-3	240	Jr1L	Houston, Texas (Sharpstown HS)			
Clarence Hicks	59	46	Trevor Harmanson	LB	6-3	215	SoTR	Dickinson, Texas (Dickinson HS/Blinn CC)			
		_47	Steven Dadzie	WR	6-3	190	JrHS	San Antonio, Texas (O'Connor HS)			

14 « 2019 UTSA ROADRUNNERS FOOTBALL GAME NOTES »

«2019 UTSA ROSTER»

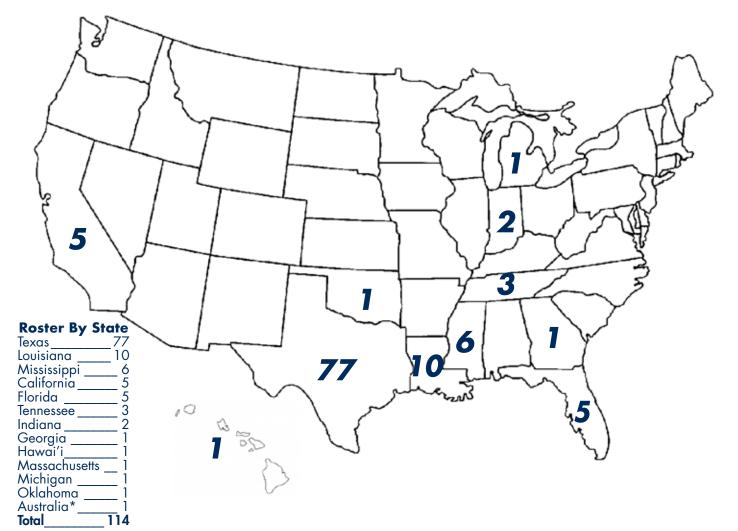
		«2019 OTSA KOSTEK "
Lawrence Jackson	40	# Name Pos. Height Weight YrExp. Hometown (High School/Previous School[s])
Clayton Johnson	29	48 Hunter Duplessis PK/P 5-8 200 Jr1L San Antonio, Texas (Cole HS)
Kadari Johnson	31	<u>49 Trumane Bell II DT 6-2 260 FrRS Dallas, Texas (Lake Highlands HS)</u> 50 Brandon Matterson DT 6-2 300 So1L San Antonio, Texas (Brandeis HS)
Keyshawn Johnson	34	51 Nick Locken DL 5-10 265 SrTR Quincy, Mass. (Boston College HS/New Mexico Highlands)
Kirk Johnson Jr.	16	
Sheldon Jones	2	53 Caleb Cantrell DS 5-11 205 SoTR Hurst, Texas (Birdville HS/Wyoming)
Nick Locken	51	54 Ashton Merrett LB 6-0 225 SoTR New Orleans, La. (Brother Martin HS/Memphis)
Tyler Mahnke	38	55 Layton Garnett LB 6-3 240 JrTR West Monroe, La. (West Monroe HS/LSU)
Ahofitu Maka	67	<u>56 Zachary Gilson DE 6-5 235 FrRS Sachse, Texas (Sachse HS)</u> 57 Peter Gray DE 6-4 235 FrRS Tupelo, Miss. (Tupelo HS)
Andrew Martel	12	<u>57</u> Peter Gray DE 6-4 235 FrRS Tupelo, Miss. [Tupelo HS] 58 Terrell Haynes OL 6-3 305 FrRS Arlington, Texas (Seguin HS)
Brandon Matterson	50	
Corey Mayfield Jr.	26	60 Brandon Rolfe OL 6-3 280 JrTR Commerce, Texas (Commerce HS/Ellsworth [Iowa] CC)
Sincere McCormick	23	61 Kevin Davis OL 6-3 315 So1L Angleton, Texas (Angleton HS)
LaDarian McFarland	42	<u>62</u> Matthew Ojeda OL 5-11 290 JrSQ San Antonio, Texas (Int'l School of the Americas)
Teddrick McGhee	27	63 Issac Branson DE 5-11 215 SoTR Michigan City, Ind. (Michigan City HS/Phoenix CC) 64 Josh Dunlop OL 6-7 315 Sr2L Zionsville, Ind. (Zionsville Community HS/Dodge City [Kan.] CC)
Andrew McGowan	82	<u>64 Josh Dunlop</u> OL 6-7 <u>315</u> Sr2L Zionsville, Ind. (Zionsville Community HS/Dodge City [Kan.] CC] <u>65</u> Treyvion Shannon OL 6-5 <u>315</u> Sr1L Clarksdale, Miss. (Clarksdale HS/Mississippi Gulf Coast CC)
Grant Merka	52	<u>66 Dominic Pastucci</u> OL 6-5 315 Jr2L Pflugerville, Texas (Hendrickson HS)
Ashton Merrett	54	67 Ahofitu Maka OL 6-3 320 SoTR Honolulu, Hawai'i (Punahou HS/Independence [Kan.] CC)
Blaze Moorhead	19	68 Ke'Chawn Compton OL 6-2 240 SoSQ Beaumont, Texas (Central HS)
Dexter Myers	10	70 Jalyn Galmore OL 6-5 305 Sr1L Batesville, Miss. (South Panola HS/Itawamba [Miss.] CC)
Lowell Narcisse	10	71 Rudy Aleman Jr. OL 6-1 275 FrRS San Antonio, Texas (Warren HS) 72 Cedric Claiborne OL 6-3 300 FrHS Houston, Texas (Westfield HS)
Kevin Nelson	76	72 Cedric Claiborne OL 6-3 300 FrHS Houston, Texas (Westfield HS) 73 Demetris Allen OL 6-3 300 FrHS Hattiesburg, Miss. (Hattiesburg HS)
King Newton	92	74 Spencer Burford OL 6-4 300 So1L San Antonio, Texas (Wagner HS)
Kelechi Nwachuku	1	75 Bosah Osakwe OL 6-2 300 Jr1L Antioch, Calif. [Deer Valley HS/Contra Costa [Calif.] JC]
Josh Oatis	78	76 Kevin Nelson DT 6-2 285 FrRS Fort Worth, Texas (Arlington Heights HS)
Emmanuel Odetola	86	77 Christian Clayton DL 6-2 300 FrHS Fort Worth, Texas (South Hills HS)
Tykee Ogle-Kellogg	11	78 Josh Oatis OL 6-5 330 Jr1L Gulfport, Miss. (West Harrison HS)
Matthew Ojeda	62	79 Jacob Graner OL 6-4 290 Jr1L Dripping Springs, Texas (Dripping Springs HS) 80 Joshua Cephus WR 6-3 185 FrHS Spring, Texas (Dekaney HS)
Bosah Osakwe	75	
Antonio Parks	4	82 Andrew McGowan WR 6-3 205 FrRS Sinton, Texas (Sinton HS)
Dominic Pastucci	66	83 De'Corian Clark WR 6-2 205 FrHS Fort Worth, Texas (Wyatt HS)
Donovan Perkins	43	84 Oscar Cardenas TE 6-4 265 FrHS San Antonio, Texas (Brandeis HS)
Jarrett Preston	47	85 Carlos Strickland II TE 6-4 230 JrTR Dallas, Texas (Skyline HS/California/Kansas State) 86 Emmanuel Odetola WR 5-10 180 FrHS Garland, Texas (Lakeview Centennial HS)
Joshua Richardson	17	86 Emmanuel Odetola WR 5-10 180 FrHS Garland, Texas (Lakeview Centennial HS) 87 Gavin Sharp TE 6-5 250 So1L Leander, Texas (Rouse HS)
Ken Robinson	21	88 Kareem Adeniyi WR 6-5 220 SoTR Mansfield, Texas (Mansfield HS/Texas A&M-Commerce)
Brandon Rolfe	60	89 Leroy Watson TE 6-5 260 JrTR Snellville, Ga. (Shiloh HS/Hutchinson [Kan.] CC)
Reggie Ross	21	90 Eric Banks DE 6-5 270 Sr3L Memphis, Tenn. (East HS)
Jahmal Sam	13	91 Jarrod Carter-McLin DE 6-3 255 Sr3L Carthage, Texas (Carthage HS)
Suddin Sapien	12	<u>92 King Newton DT 6-2 300 Sr31 Southlake, Texas (Carroll HS)</u>
Treyvion Shannon	65	<u>94 Solomon Wise DE 6-4 245 Jr1L Coppell, Texas (Coppell HS)</u> 95 Jaylon Haynes DT 6-2 290 Jr2L Wharton, Texas (Wharton HS)
Gavin Sharp	87	96 Josh Croslen DE 6-2 270 SoTR Cibolo, Texas (Vindion Ho)
Terence Shaw II	32	97 Robert Fuentes DE 6-4 240 So1L San Antonio, Texas (Southwest HS)
Dominic Sheppard	44	98 Lorenzo Dantzler DE 6-2 245 Jr1L Starkville, Miss. (Starkville HS/East Mississippi CC)
Ryan Schockency	24	99 Baylen Baker DT 6-4 295 Sr3L Abilene, Texas (Wylie HS)
Chaez Spurlock	30	PRONOUNCIATION GUIDE
Cade Stanley	31	
Halen Steward	34	Andrew Acosta ah-COAST-ah Ahofitu Maka ah-ho-FEE-too
Cade Stoever	81	Kareem Adeniyi ah-DEN-ee-yee MAH-kah Coaching Staff Rudy Aleman Jr. AlL-eh-mahn Lowell Narcisse low-ELL NAR-cease Jeff Kastl like CASTLE
Carlos Strickland II	85	Deven Boston DEV-in Kelechi Nwachuku keh-LETCH-ee Rishaw Johnson REE-shaw
Dadrian Taylor	32	Caleb Cantrell CAN-trel wah-CHOO-koo Ryan Filo FY-low Oscar Cardenas CAR-den-ahs Emmanuel Odetola oh-deh-TOE-lah Giovanni Vizza VEE-zah
David Uyong	20	Joshua Cephus SEE-phus Matthew Ojeda oh-HAY-dah Deron Wilson like Darren
Vance Vallair	17	Ke'Chawn Compton KEY-shawn Bosah Osakwe BO-sah Hunter Duplessis due-PLESS-iss oh-SOCK-way Hometowns
Leroy Watson	89	Zakhari Franklin zah-CAR-ee Dominic Pastucci pah-STOO-chee Buena Park BWAY-nah
Matthew Watty	29	Robert Fuentes FWEN-tess Suddin Sapien SUD-den (like the word "sudden") Cibolo SEE-bo-lo Cassius Grady CASH-us word "sudden") La Marque lah-MARK
Jordan Weeks	9	Jacob Graner GRAIN-er Jahmal Sam jah-MALL Pearland PAIR-land
Brett Winnegan	20	Dywan Griffin dee-WAHN Treyvion Shannon TRAY-vee-on Pflugerville FLEW-ger-ville Cordale Grundy core-DALE Chaez Spurlock CHAZ Sachse SACK-see
Rashad Wisdom	39	SaVion Harris SAY-vee-on Cade Stoever STOW-ver Schertz SHIRTS
Solomon Wise	94	Nolan Heitmeier HITE-my-er Vance Vallair vah-LAIR DeQuarius Henry deh-QUARE-ee-us Brett Winnegan WIN-ah-gin
Tariq Woolen	3	Kadari Johnson kah-DAR-ee (hard G) Tvler Mahnke MAHN-key Tarig Woolen tah-REEK
		I YIEI MUTINE IVIATIN-KEY IUNG WOORIN IUN-KELK

Tariq Woolen

tah-REEK

MAHN-key

Tyler Mahnke



Seniors (23) Carl Austin III Baylen Baker Eric Banks Deven Boston Jarrod Carter-McLin Matthew Cluck Josh Dunlop Jalyn Galmore Brandon Garza Cassius Grady Cordale Grundy Lawrence Jackson Clayton Johnson Nick Locken Andrew Martel LaDarian McFarland Grant Merka Blaze Moorhead King Newton Treyvion Shannon Halen Steward David Uyong Brett Winnegan

Juniors (28) Myles Benning Patrick Bias Steven Dadzie **B.J.** Daniels Lorenzo Dantzler Jaylon Dukes Hunter Duplessis Layton Garnett Jacob Graner SaVion Harris Jaylon Haynes DeQuarius Henry Clarence Hicks Kadari Johnson Kirk Johnson Jr. Teddrick McGhee Dexter Myers Josh Oatis Matthew Ojeda Bosah Osakwe Bosah Osakwe Antonio Parks Dominic Pastucci Brandon Rolfe Terence Shaw II Dominic Sheppard Carlos Strickland II Leroy Watson Solomon Wisco Solomon Wise

Sophomores (29)

Andrew Acosta Kareem Adeniyi Brenden Bradý Issac Branson Spencer Burford Caleb Cantrell Ke'Chawn Compton Josh Croslen Kevin Davis Robert Fuentes De'Marco Guidry Trevor Harmanson Frank Harris Sheldon Jones Tyler Mahnke Ahofitu Maka Brandon Matterson Corey Mayfield Jr. Ashton Merrett Lowell Narcisse Lowell Narcisse Tykee Ogle-Kellogg Donovan Perkins Reggie Ross Gavin Sharp Ryan Shockency Cade Stanley Dadrian Taylor Vance Vallair Tariq Woolen

Freshmen (34) Rudy Aleman Jr. Demetris Allen Trumane Bell II Brendan Bennett Sean Berry Oscar Cardénas Joshua Cephus Cedric Claiborne De'Corian Clark Christian Clayton Lucas Dean Zakhari Franklin Zachary Gilson Peter Gray Dywan Griffin Nathan Guyton Terrell Haynes Nolan Heitmeier Keyshawn Johnson Sincere McCormick Andrew McGowan Kevin Nelson Kelechi Nwachuku Emmanuel Odetola Jarrett Preston Joseph Richardson Ken Robinson Jahmal Sam Suddin Sapien Chaez Spurlock Cade Stoever Matthew Watty Jordan Weeks Rashad Wisdom

16 « 2019 UTSA ROADRUNNERS FOOTBALL GAME NOTES »







AUSTIN III
SAFETY

CARL

6-1 • 200 • Senior - 3L Austin, Texas

CAREER STATISTICS

Year	Pos.	G-GS	Tackles	Sacks-Yds.	TFL-Yds.	FF	FR	PBU	QBH
2015	S	11-0	9	0-0	0-0	0	0	0	0
2016	S	13-1	10	0-0	1.5-4	0	0	1	0
2017	S	11-7	48	1.0-1	4.5-11	0	1	2	0
2019	S	2-2	8	0-0	0-0	0	0	0	0
Totals		37-10	75	1.0-1	6.0-15	0	1	3	0

2019 GAME-BY-GAME

Opponent	Tackles	Sacks	TFL-Y	FC	PBU	Int.	QBH
vs. UIW	2	0-0	0-0	0	0	0	0
at Baylor	6	0-0	0-0	0	0	0	0
Totals	8	0-0	0-0	0	0	0	0

2017 GAME-BY-GAME

Opponent	Tackles	Sacks	TFL-Y	FC	PBU	Int.	QBH
at Baylor	6	0-0	2.5-7	0	0	0	0
vs. Southern	2	0-0	0-0	0	0	0	0
at Texas State	2	0-0	0-0	0	0	0	0
vs. Southern Miss	1	0-0	0-0	0	0	0	0
at North Texas	5	0-0	0-0	0	1	0	0
vs. Rice	3	0-0	0-0	0	0	0	0
at UTEP	3	0-0	0-0	0	1	0	0
at FIU	6	0-0	0-0	0	0	0	0
vs. UAB	10	0-0	0-0	0	0	0	0
vs. Marshall	5	0-0	1.0-3	0	0	0	0
at LA Tech	5	1.0-1	1.0-1	0	0	0	0
Totals	48	1.0-1	4.5-11	0	2	0	0

2016 GAME-BY-GAME

Opponent	Tackles	Sacks	TFL-Y	FC	PBU	Int.	QBH
vs. Alabama State	1	0-0	0-0	0	0	0	0
at Colorado State	0	0-0	0-0	0	0	0	0
vs. Arizona State	0	0-0	0-0	0	0	0	0
at Old Dominion	1	0-0	0-0	0	0	0	0
vs. Southern Miss	0	0-0	0-0	0	0	0	0
at Rice	1	0-0	0-0	0	0	0	0
vs. UTEP	0	0-0	0-0	0	0	0	0
vs. North Texas	0	0-0	0-0	0	0	0	0
at Middle Tenn.	0	0-0	0-0	0	0	0	0
at LA Tech	4	0-0	0-0	0	0	0	0
at Texas A&M	0	0-0	0-0	0	0	0	0
vs. Charlotte	3	0-0	1.5-4	0	0	0	0
at New Mexico	0	0-0	0-0	0	0	0	0
Totals	10	0-0	1.5-4	0	0	0	0

ZUIƏ GAME-	BY-GAM						
Opponent	Tackles	Sacks	TFL-Y	FC	PBU	Int.	QBH
at Arizona	0	0-0	0-0	0	0	0	0
vs. Kansas State	0	0-0	0-0	0	0	0	0
at Oklahoma St.	0	0-0	0-0	0	0	0	0
vs. Colorado State	2	0-0	0-0	0	0	0	0
at UTEP	3	0-0	0-0	0	0	0	0
vs. LA Tech	1	0-0	0-0	0	0	0	0
at North Texas	1	0-0	0-0	0	0	0	0
vs. Old Dominion	0	0-0	0-0	0	0	0	0
at Charlotte	1	0-0	0-0	0	0	0	0
vs. Rice	1	0-0	0-0	0	0	0	0
vs. Middle Tenn.	0	0-0	0-0	0	0	0	0
Totals	9	0-0	0-0	0	0	0	0



99 BAYLEN **BAKER**

Totals

DEFENSIVE TACKLE

 FR
 PBU
 QBH

 0
 1
 1

6-4 • 295 • Senior - 3L Abilene, Texas

CA	CAREER STATISTICS									
Year	Pos.	G-GS	Tackles	Sacks-Yds.	TFL-Yds.	FF				
2016	DT	13-6	19	1.0-7	3.5-14	0				
2017	DT	11-11	25	0-0	0.5-0	0				

Totals		35-29	59	1.5-8	4.5-18	0	2	5	4
2019	DT	2-2	2	0-0	0-0	0	0	0	0
2018	DT	9-9	13	0.5-1	0.5-4	0	0	1	0
2017	DT	11-11	25	0-0	0.5-0	0	2	3	3

2019 GAME-BY-GAME										
Opponent	Tackles	Sacks	TFL-Y	FC	PBU	Int.	QBH			
vs. UIW	1	0-0	0-0	0	0	0	0			
at Baylor	1	0-0	0-0	0	0	0	0			
Totals	2	0-0	0-0	0	0	0	0			

2018 GAME-BY-GAME

Opponent	Tackles	Sacks	TFL-Y	FC	PBU	Int.	QBH
at Arizona State	1	0-0	0-0	0	0	0	0
vs. Baylor	3	0-0	0-0	0	0	0	0
vs. Texas State	2	0.5-4	0.5-4	0	0	0	0
vs. UTEP	2	0-0	0-0	0	0	0	0
at Rice	1	0-0	0-0	0	0	0	0
vs. LA Tech	0	0-0	0-0	0	0	0	0
at UAB	1	0-0	0-0	0	0	0	1
at Marshall	3	0-0	0-0	0	1	0	1
vs. North Texas	0	0-0	0-0	0	0	0	0
Totals	13	0.5-4	0.5-4	0	1	0	2

2017 GAME-BY-GAME Opponent Tackles Sacks TFL-Y FC PBU Int. QBH at Baylor 0 0-0 0 0 0 0 0-0 vs. Southern 1 0-0 0-0 0 0 0 0 at Texas State 0 0-0 0-0 0 0 0 0 vs. Southern Miss 2 0-0 0-0 0 1 0 0 at North Texas 4 0-0 0.5-0 0 1 0 0 vs. Rice 1 0 0-0 0-0 0 0 0 at UTEP 1 0-0 0-0 0 0 0 1 at FIU 0 0-0 0 0 0 0-0 0 vs. UAB 8 0-0 0-0 0 0 0 0 1 vs. Marshall 0 3 0-0 0 0 0-0 at LA Tech 5 0-0 0-0 0 0 0 2

0-0 0.5-0 0 3

0 2

25

2016 GAME-I	BY-GAM	E					
Opponent	Tackles	Sacks	TFL-Y	FC	PBU	Int.	QBH
vs. Alabama State	2	0-0	1.0-1	0	0	0	0
at Colorado State	2	0-0	0-0	0	1	0	0
vs. Arizona State	1	0-0	0-0	0	0	0	0
at Old Dominion	3	0-0	0-0	0	0	0	0
vs. Southern Miss	2	0-0	0-0	0	0	0	1
at Rice	0	0-0	0-0	0	0	0	0
vs. UTEP	0	0-0	0-0	0	0	0	0
vs. North Texas	0	0-0	0-0	0	0	0	0
at Middle Tenn.	1	1.0-7	1.0-7	0	0	0	0
at LA Tech	0	0-0	0-0	0	0	0	0
at Texas A&M	5	0-0	1.5-6	0	0	0	0
vs. Charlotte	2	0-0	0-0	0	0	0	0
at New Mexico	1	0-0	0-0	0	0	0	0
Totals	1	0-0	0-0	0	0	0	0





DEFENSIVE END

6-5 • 270 • Senior - 3L Memphis, Tenn.

CA	REEF	R STA	TISTIC	S					
Year	Pos.	G-GS	Tackles	Sacks-Yds.	TFL-Yds.	FF	FR	PBU	QBH
2016	DE	13-0	12	2.0-17	3.5-28	1	0	0	2
2017	DE	11-6	24	1.5-7	8.5-25	3	0	1	1
2018	DE	12-3	22	1.0-2	5.0-14	0	0	0	1
2019	DE	2-2	3	0-0	0-0	0	0	1	0
Totals		38-11	61	4.5-26	17.0-67	4	0	2	4

2019 GAME-BY-GAME										
Opponent	Tackles	Sacks	TFL-Y	FC	PBU	Int.	QBH			
vs. UIW	1	0-0	0-0	0	1	0	0			
at Baylor	2	0-0	0-0	0	0	0	0			
Totals	3	0-0	0-0	0	1	0	0			

2018 GAME-BY-GAME

Opponent	Tackles	Sacks	TFL-Y	FC	PBU	Int.	QBH
at Arizona State	4	0-0	0-0	0	0	0	0
vs. Baylor	2	0-0	0-0	0	0	0	0
at Kansas State	1	0-0	0.5-2	0	0	0	0
vs. Texas State	1	1-2	1-2	0	0	0	0
vs. UTEP	2	0-0	1-4	0	0	0	0
at Rice	0	0-0	0-0	0	0	0	0
vs. LA Tech	2	0-0	0-0	0	0	0	0
at Southern Miss	1	0-0	0-0	0	0	0	0
at UAB	2	0-0	0-0	0	0	0	0
vs. FIU	1	0-0	1-3	0	0	0	0
at Marshall	4	0-0	0.5-1	0	0	0	1
vs. North Texas	2	0-0	1-2	0	0	0	0
Totals	22	1-2	5-14	0	0	0	1





DEFENSIVE TACKLE

6-2 • 260 • Freshman - RS Dallas, Texas

CAREER STATISTICS										
Year	Pos.	G-GS	Tackles	Sacks-Yds.	TFL-Yds.	FF	FR	PBU	QBH	
2019	DT	2-0	1	0-0	1.0-4	0	0	0	2	
Totals		2-0	1	0-0	1.0-4	0	0	0	2	

2019 GAME-BY-GAME

Opponent	Tackles	Sacks	TFL-Y	FC	PBU	Int.	QBH
vs. UIW	1	0-0	1.0-4	0	0	0	2
at Baylor	0	0-0	0-0	0	0	0	0
Totals	1	0-0	1.0-4	0	0	0	2



DEVEN BOSTON

RUNNING BACK

5-11 • 225 • Senior - TR Buena Park, Calif.

CA	REER	STA	TIST	ICS							
Year	G-GS	Att.	Yds.	Avg.	TD	LG	Rec.	Yds.	Avg.	TD	LG
2019	2-0	9	44	4.9	1	13	0	0	0	0	0
Totals	2-0	9	44	4.9	1	13	0	0	0	0	0

2018 GAME-BY-GAME											
Opponent	Att.	Yds.	TD	Long	Rec.	Yds.	TD	Long			
vs. UIW	4	11	1	6	0	0	0	0			
at Baylor	5	33	0	13	0	0	0	0			
Totals	9	44	1	13	0	0	0	0			





BRADY

RUNNING BACK

5-11 • 205 • Sophomore - 1L Cibolo, Texas

CA	REER	STA	TIST	ICS							
Year	G-GS	Att.	Yds.	Avg.	TD	LG	Rec.	Yds.	Avg.	TD	LG
2018	12-1	49	221	4.5	1	27	8	44	5.5	0	15
2019	2-0	13	54	4.2	1	13	5	47	9.4	0	22
Totals	14-1	62	275	4.4	2	27	13	91	7.0	0	22

2019 GAME-BY-GAME

Opponent	Att.	Yds.	TD	Long	Rec.	Yds.	TD	Long
vs. UIW	7	28	1	10	5	47	0	22
at Baylor	5	26	0	13	0	0	0	0
Totals	12	54	1	10	5	47	0	22

2018 GAME-BY-GAME Opponent Att. Yds. TD Long Rec. Yds. TD Long at Ariz. St. 0 7 vs. Baylor at Kansas St. vs. TXST vs. UTEP at Rice vs. LA Tech at USM at UAB vs. FIU 42 0 at Marshall vs. UNT Totals 49 221



27 8 44 0 15 JARROD CARTER-MCLIN

DEFENSIVE END

6-3 • 255 • Senior - 3L Carthage, Texas

CA	CAREER STATISTICS									
Year	Pos.	G-GS	Tackles	Sacks-Yds.	TFL-Yds.	FF	FR	PBU	QBH	
2016	DE	12-0	4	0-0	0-0	0	0	1	0	
2017	DE	11-0	9	0.5-2	3.0-7	0	0	1	0	
2018	DE	12-12	30	0.5-4	2.5-6	1	1	3	2	
2019	DE	2-2	2	0-0	0-0	0	0	0	0	
Totals		37-14	45	1.0-6	5.5-13	1	1	5	2	

2019 GAME-BY-GAME

2013 UAML-1	91-u.n.ii						
Opponent	Tackles	Sacks	TFL-Y	FC	PBU	Int.	QBH
vs. UIW	1	0-0	0-0	0	0	0	0
at Baylor	1	0-0	0-0	0	0	0	0
Totals	1	0-0	0-0	0	0	0	0

2018 GAME-BY-GAME

2010 441							
Opponent	Tackles	Sacks	TFL-Y	FC	PBU	Int.	QBH
at Arizona State	1	0-0	0-0	0	0	0	0
vs. Baylor	3	0-0	1.0-1	0	0	0	1
at Kansas State	3	0-0	0-0	0	0	0	0
vs. Texas State	1	0-0	0-0	0	0	0	0
vs. UTEP	2	0-0	0-0	0	0	0	0
at Rice	6	0-0	1.0-1	1	0	0	1
vs. LA Tech	3	0-0	0-0	0	0	0	0
at USM	3	0-0	0-0	0	0	0	0
at UAB	1	0-0	0-0	0	0	0	0
vs. FIU	4	0-0	0-0	0	1	0	0
at Marshall	1	0.5-4	0.5-4	0	1	0	0
vs. North Texas	2	0-0	0-0	0	1	0	0
Totals	30	0.5-4	2.5-6	1	3	0	2

2017 GAME-BY-GAME

Opponent	Tackles	Sacks	TFL-Y	FC	PBU	Int.	QBH
at Baylor	1	0-0	0.5-1	0	0	0	0
vs. Southern	0	0-0	0-0	0	1	0	0
at Texas State	2	0-0	1.0-2	0	0	0	0
vs. Southern Miss	0	0-0	0-0	0	0	0	0
at North Texas	2	0.5-2	1.5-4	0	0	0	0
vs. Rice	1	0-0	0-0	0	0	0	0
at UTEP	2	0-0	0-0	0	0	0	0
at FIU	0	0-0	0-0	0	0	0	0
vs. UAB	1	0-0	0-0	0	0	0	0
vs. Marshall	0	0-0	0-0	0	0	0	0
at LA Tech	0	0-0	0-0	0	0	0	0
Totals	9	0.5-2	3.0-7	0	1	0	0

2016 GAME-BY-GAME

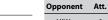
Opponent	Tackles	Sacks	TFL-Y	FC	PBU	Int.	QBH
at Colorado State	0	0-0	0-0	0	0	0	0
vs. Arizona State	0	0-0	0-0	0	0	0	0
at Old Dominion	3	0-0	0-0	0	0	0	0
vs. Southern Miss	1	0-0	0-0	0	0	0	0
at Rice	0	0-0	0-0	0	0	0	0
vs. UTEP	0	0-0	0-0	0	0	0	0
vs. North Texas	0	0-0	0-0	0	0	0	0
at Middle Tenn.	0	0-0	0-0	0	0	0	0
at LA Tech	0	0-0	0-0	0	0	0	0
at Texas A&M	0	0-0	0-0	0	0	0	0
vs. Charlotte	0	0-0	0-0	0	0	0	0
at New Mexico	0	0-0	0-0	0	0	0	0
Totals	4	0-0	0-0	0	0	0	0





JOSHUA

CEPHUS



w	IDE	RECEIVE	R

6-3 • 185 • Freshman - HS Spring, Texas

CAREER STATISTICS

Year	G-GS	Att.	Yds.	Avg.	TD	LG	Rec.	Yds.	Avg.	TD	LG
2019	2-1	0	0	0	0	0	2	23	0	0	17
Totals	2-1	0	0	0	0	0	2	23	0	0	17
20	18 G/	AME	BY-0	AME							

		-						
Opponent	Att.	Yds.	TD	Long	Rec.	Yds.	TD	Long
vs. UIW	0	0	0	0	0	0	0	0
at Baylor	0	0	0	0	2	23	0	17
Totals	0	0	0	0	2	23	0	17



83
DE'CORIAN
CLARK
WIDE RECEIVER

R

6-2 • 205 • Freshman - HS Fort Worth, Texas

CA	REER	STA	TIST	ICS							
Year	G-GS	Att.	Yds.	Avg.	TD	LG	Rec.	Yds.	Avg.	TD	LG
2019	1-0	0	0	0	0	0	0	0	0	0	0
Totals	1-0	0	0	0	0	0	0	0	0	0	0

2018 G	AME-	BY-G	AME					
Opponent	Att.	Yds.	TD	Long	Rec.	Yds.	TD	Long
vs. UIW		DNP						
at Baylor	0	0	0	0	0	0	0	0
Totals	0	0	0	0	0	0	0	0



33
B.J.
DANIELS
RUNNING BACK

6-2 • 205 • Junior - 2L Melbourne, Fla.

CA	CAREER STATISTICS											
Year	G-GS	Att.	Yds.	Avg.	TD	LG	Rec.	Yds.	Avg.	TD	LG	
2017	9-0	13	55	4.2	0	9	1	1	1.0	0	1	
2018	12-1	87	322	3.7	3	36	4	27	6.8	0	9	
2019	2-0	7	45	6.4	0	18	0	0	0	0	0	
Totals	23-1	107	422	3.9	3	36	5	28	5.6	0	9	

2019 G	2019 GAME-BY-GAME													
Opponent	Att.	Yds.	TD	Long	Rec.	Yds.	TD	Long						
vs. UIW	6	42	0	18	0	0	0	0						
at Baylor	1	3	0	3	0	0	0	0						
Totals	7	45	0	18	0	0	0	0						

2018 GAME-BY-GAME

Opponent	Att.	Yds.	TD	Long	Rec.	Yds.	TD	Long
vs. Ariz. St.	9	24	1	5	0	0	0	0
vs. Baylor	16	90	1	36	1	9	0	9
at Kansas St.	16	47	0	8	1	6	0	6
vs. TXST	12	38	0	10	0	0	0	0
vs. UTEP	3	9	0	5	0	0	0	0
at Rice	13	61	1	18	0	0	0	0
vs. LA Tech	7	18	0	б	0	0	0	0
at USM	2	7	0	4	1	8	0	8
at UAB	3	2	0	3	0	0	0	0
vs. FIU	2	16	0	11	1	4	0	4
at Marshall	4	10	0	5	0	0	0	0
vs. UNT	0	0	0	0	0	0	0	0
Totals	71	442	5	75	8	82	1	31

2017 GAME-BY-GAME

Opponent	Att.	Yds.	TD	Long	Rec.	Yds.	TD	Long
vs. Southern	11	48	0	9	1	1	0	1
at TXST	2	7	0	5	0	0	0	0
at UNT	0	0	0	0	0	0	0	0
vs. Rice	0	0	0	0	0	0	0	0
at UTEP	0	0	0	0	0	0	0	0
at FIU	0	0	0	0	0	0	0	0
vs. UAB	0	0	0	0	0	0	0	0
vs. Marshall	0	0	0	0	0	0	0	0
at LA Tech	0	0	0	0	0	0	0	0
Totals	13	55	0	9	1	1	0	1





98

6-2 • 245 • Junior - 1L Starkville. Miss.

CA	REE	r sta	TISTIC	S					
Year	Pos.	G-GS	Tackles	Sacks-Yds.	TFL-Yds.	FF	FR	PBU	QBH
2018	DE	12-9	27	3.5-19	8.5-29	2	1	0	2
2019	DE	2-0	5	3.0-16	2.0-14	0	0	0	0
Totals		14-9	32	5.5-33	11.5-45	2	1	0	2

2019 GAME-I	BY-GAN						
Opponent	Tackles	Sacks	TFL-Y	FC	PBU	Int.	QBH
vs. UIW	4	2.0-14	2.0-14	0	0	0	0
at Baylor	0	0-0	1.0-2	0	0	0	0
Totals	4	2.0-14	3.0-16	0	0	0	0

2018 GAME-BY-GAME Opponent Tackles Sacks TFL-Y FC PBU Int. QBH at Arizona State 1 0-0 0 0-0 0 0 0 vs. Baylor 3 1.0-4 2.0-7 1 0 0 0 at Kansas State 0 0-0 0-0 0 0 0 0 vs. Texas State 1 0-0 0-0 0 0 0 1 vs. UTEP 3 0-0 2.0-2 0 0 0 0 at Rice 2 1.0-5 1.0-5 1 0 0 0 vs. LA Tech 1.5-9 0 0 1 3 1.0-7 0 at Southern Miss 0 0 0-0 0-0 0 0 0 at UAB 1 0-0 0-0 0 0 0 0 vs. FIU 0 4 0.5-1 0 0 0 0-0 at Marshall 6 0.5-3 1.0-4 0 0 0 0 vs. North Texas 3 0-0 0.5-1 0 0 0 0 3.5-19 8.5-29 2 Totals 27 0 0 2





6-2 • 195 • Freshman - HS Dunnsborough, Australia

2019 GAME-BY-GAME										
Opponent	Punts	Avg.	Long	Inside 20						
vs. UIW	3	36.7	48	2						
at Baylor	8	43.0	56	1						
Totals	11	41.3	56	3						



18 ZAHKARI FRANKLIN

WIDE RECEIVER

6-1 • 185 • Freshman - HS Cedar Hill, Texas

UAI	CAREER STATISTICS Year G-GS Att. Yds. Avg. TD LG Rec. Yds. Avg. TD LG											
Year	G-GS	Att.	Yds.	Avg.	TD	LG	Rec.	Yds.	Avg.	TD	LG	
2019	2-0	0	0	0	0	0	2	13	6.5	0	7	
Totals	2-0	0	0	0	0	0	2	13	6.5	0	7	

2019 GAME-BY-GAME

Opponent	Att.	Yds.	TD	Long	Rec.	Yds.	TD	Long
vs. UIW	0	0	0	0	1	7	0	7
at Baylor	0	0	0	0	1	6	0	6
Totals	0	0	0	0	2	13	0	7





CORNERBACK

GRADY

5-9 • 185 • Senior - 1L Arlington, Texas

CA	CAREER STATISTICS											
Year	Pos.	G-GS	Tackles	Sacks-Yds.	TFL-Yds.	FF	FR	PBU	QBH			
2018	CB	12-9	45	0-0	3.5-5	0	0	9	0			
2019	CB	2-2	5	0-0	1.0-1	0	0	2	0			
Totals		14-11	50	0-0	4.5-6	0	0	11	0			

2019 GAME-BY-GAME

2010 GAME							
Opponent	Tackles	Sacks	TFL-Y	FC	PBU	Int.	QBH
vs. UIW	4	0-0	1.0-1	0	2	0	0
at Baylor	1	0-0	0-0	0	0	0	0
Totals	5	0-0	1.0-1	0	2	0	0

2018 GAME-	BY-GAM	E					
Opponent	Tackles	Sacks	TFL-Y	FC	PBU	Int.	QBH
at Arizona State	1	0-0	0-0	0	0	0	0
vs. Baylor	3	0-0	0-0	0	0	0	0
at Kansas State	3	0-0	0-0	0	0	0	0
vs. Texas State	1	0-0	0-0	0	0	0	0
vs. UTEP	4	0-0	0-0	0	0	0	0
at Rice	3	0-0	0-0	0	1	1	0
vs. LA Tech	5	0-0	1.0-2	0	0	1	0
at Southern Miss	7	0-0	0-0	0	1	0	0
at UAB	4	0-0	0-0	0	1	1	0
vs. FIU	4	0-0	0.5-0	0	0	0	0
at Marshall	5	0-0	2.0-3	0	2	0	0
vs. North Texas	5	0-0	0-0	0	0	1	0
Totals	45	0-0	3.5-5	0	5	4	0



DYWAN GRIFFIN

5

WIDE RECEIVER

5-11 • 180 • Freshman - HS New Orleans, La.

CA	CAREER STATISTICS													
Year	G-GS	Att.	Yds.	Avg.	TD	LG	Rec.	Yds.	Avg.	TD	LG			
2019	2-0	0	0	0	0	0	1	3	3.0	0	3			
Totals	2-0	0	0	0	0	0	1	3	3.0	0	3			

2018 G	AME-	BY-G	AME					
Opponent	Att.	Yds.	TD	Long	Rec.	Yds.	TD	Long
vs. UIW	0	0	0	0	0	0	0	0
at Baylor	0	0	0	0	1	3	0	3
Totals	0	0	0	0	1	3	0	3





GRUNDY

QUARTERBACK

6-1• 200 • Senior - 1L Tulsa, Okia.

CA	REER	STA	ris1	IC:	5						
Year	G-GS	Rush	Yds	TD	Comp.	Att.	Int.	Pct.	Yds.	TD	Long
2018	9-7	64	167	1	111	220	3	50.5	989	5	52
2019	1-0	0	0	0	0	1	1	0	0	0	0
Totals	10-7	64	167	1	111	221	4	50.2	989	5	52

2019 GAME-BY-GAME

Opponent	AttInt.	Yds.	TD	Long	Rush	Yds.	TD	Long
vs. UIW	0-1-1	0	0	0	0	0	0	0
at Baylor	DNP							
Totals	0-1-1	0	0	0	0	0	0	0

2018 GAME	-BY-GAM	E						
Opponent	Comp AttInt.	Yds.	TD	Long	Rush	Yds.	TD	Long
at Arizona State	16-33-1	187	0	33	12	-10	0	12
vs. Baylor	18-33-1	157	1	22	7	-30	0	7
at Kansas State	14-23-0	108	1	24	9	30	0	26
vs. Texas State	19-35-0	127	1	22	8	31	0	13
vs. UTEP	20-35-0	187	2	26	9	44	1	14
at Rice	6-18-0	33	0	23	7	36	0	16
vs. LA Tech	17-38-1	191	0	52	11	60	0	24
at Southern Miss	0-1-0	0	0	0	0	0	0	0
at UAB	1-4-0	-1	0	0	1	6	0	6
Totals	111-220-3	989	5	52	64	167	1	26



41 DE'MARCO GUIDRY

LINEBACKER

6-0 • 240 • Sophomore - 1L La Marque, Texas

CA	REEF	R STA	TISTIC	S					
Year	Pos.	G-GS	Tackles	Sacks-Yds.	TFL-Yds.	FF	FR	PBU	QBH
2018	LB	8-0	8	0-0	1.0-4	0	0	0	0
2019	LB	2-0	2	0-0	0-0	0	0	0	0
Totals		10-0	10	0-0	1.0-4	0	0	0	0

2019 GAME-BY-GAME											
Opponent	Tackles	Sacks	TFL-Y	FC	PBU	Int.	QBH				
vs. UIW	2	0-0	0-0	0	0	0	0				
at Baylor	0	0-0	0-0	0	0	0	0				
Totals	2	0-0	0-0	0	0	0	0				

2018 GAME-BY-GAME

Opponent	Tackles	Sacks	TFL-Y	FC	PBU	Int.	QBH
vs. UTEP	2	0-0	0-0	0	0	0	0
at Rice	1	0-0	0-0	0	0	0	0
vs. LA Tech	3	0-0	0-0	0	0	0	0
at Southern Miss	0	0-0	0-0	0	0	0	0
at UAB	2	0-0	1.0-4	0	0	0	0
vs. FIU	0	0-0	0-0	0	0	0	0
at Marshall	0	0-0	0-0	0	0	0	0
vs. North Texas	0	0-0	0-0	0	0	0	0
Totals	8	0-0	1.0-4	0	0	0	0



46 TREVOR HARMANSON

LINEBACKER


6-3 • 215 • Sophomore - TR Dickinson, Texas

CA	CAREER STATISTICS												
Year	Pos.	G-GS	Tackles	Sacks-Yds.	TFL-Yds.	FF	FR	PBU	QBH				
2019	LB	2-0	2	0-0	0-0	0	0	0	0				
Totals		2-0	2	0-0	0-0	0	0	0	0				

2019 GAME-BY-GAME

Opponent	Tackles	Sacks	TFL-Y	FC	PBU	Int.	QBH
vs. UIW	2	0-0	0-0	0	0	0	0
at Baylor	1	0-0	0-0	0	0	0	0
Totals	3	0-0	0-0	0	0	0	0





6-0 • 200 • Sophomore - SQ Schertz, Texas

	CAREER STATISTICS													
G-GS	Rush	Yds	TD	Comp.	Att.	Int.	Pct.	Yds.	TD	Long				
2-2	24	126	0	43	60	1	71.7	299	3	36				
2-2	24	126	0	43	60	1	71.7	299	3	36				
	2-2	2-2 24	2-2 24 126	2-2 24 126 0	2-2 24 126 0 43	2-2 24 126 0 43 60	2-2 24 126 0 43 60 1	2-2 24 126 0 43 60 1 71.7	2-2 24 126 0 43 60 1 71.7 299	G-GS Rush Yds TD Comp. Att. Int. Pct. Yds. TD 2-2 24 126 0 43 60 1 71.7 299 3 2-2 24 126 0 43 60 1 71.7 299 3				

2018 GAME-	BY-GAN							
Opponent	Comp AttInt.	Yds.	TD	Long	Rush	Yds.	TD	Long
vs. UIW	28-36-1	206	3	36	15	123	0	24
at Baylor	15-24-0	93	0	17	9	3	0	8
Totals	43-60-1	299	3	36	24	126	0	24



SAVION

SAFETY

HARRIS

6-0 • 190 • Junior - TR Wellington, Fla.

CA	REE	R STA	TISTIC	S					
Year	Pos.	G-GS	Tackles	Sacks-Yds.	TFL-Yds.	FF	FR	PBU	QBH
2019	S	2-2	9	0-0	0-0	0	0	1	0
Totals		2-2	9	0-0	0-0	0	0	1	0

2019 GAM	E-BY-GAM	E					
Opponent	Tackles	Sacks	TFL-Y	FC	PBU	Int.	QBH
vs. UIW	4	0-0	0-0	0	1	1	0
at Baylor	5	0-0	0-0	0	0	0	0
Totals	9	0-0	0-0	0	1	1	0





DEFENSIVE TACKLE

6-2 • 290 • Junior - 2L Wharton, Texas

CAREER STATISTICS

Year	Pos.	G-GS	Tackles	Sacks-Yds.	TFL-Yds.	FF	FR	PBU	QBH
2017	DT	4-0	4	0-0	1.0-7	0	0	0	0
2018	DT	12-1	18	1.0-7	2.0-9	1	0	0	0
2019	DT	2-2	3	1.0-7	1.0-7	0	0	0	2
Totals		18-3	25	2.0-14	4.0-17	1	0	0	0

2019 GAME-BY-GAME

Opponent	Tackles	Sacks	TFL-Y	FC	PBU	Int.	QBH
vs. UIW	3	1.0-7	1.0-7	0	0	0	0
at Baylor	0	0-0	0-0	0	0	0	0
Totals	3	1.0-7	1.0-7	0	0	0	0

2018 GAME-BY-GAME

ZUIO UAME-	DI-UAM						
Opponent	Tackles	Sacks	TFL-Y	FC	PBU	Int.	QBH
at Arizona State	3	0-0	0-0	0	0	0	0
vs. Baylor	2	1.0-7	1.0-7	0	0	0	0
at Kansas State	2	0-0	1.0-2	1	0	0	0
vs. Texas State	0	0-0	0-0	0	0	0	0
vs. UTEP	3	0-0	0-0	0	0	0	0
at Rice	2	0-0	0-0	0	0	0	0
vs. LA Tech	0	0-0	0-0	0	0	0	0
at Southern Miss	1	0-0	0-0	0	0	0	0
at UAB	3	0-0	0-0	0	0	0	0
vs. FIU	0	0-0	0-0	0	0	0	0
at Marshall	2	0-0	0-0	0	0	0	0
vs. North Texas	0	0-0	0-0	0	0	0	0
Totals	18	1.0-7	2.0-9	1	0	0	0





DEQUARIUS **HENRY**

DEFENSIVE END

0 0

6-3 • 240 • Junior - 2L Houston, Texas

CA	REEF	R STA	TISTIC	S					
Year	Pos.	G-GS	Tackles	Sacks-Yds.	TFL-Yds.	FF	FR	PBU	QBH
2017	DE	3-0	2	0-0	0.5-1	0	0	0	0
2018	DE	12-0	24	4.0-28	5.0-30	2	1	0	2
2019	DE	2-0	3	1.0-1	1.0-1	0	0	0	0
Totals		17-0	29	5.0-29	6.0	31	1	0	2

2019 GAME-BY-GAME

Opponent	Tackles	Sacks	TFL-Y	FC	PBU	Int.	QBH
vs. UIW	2	1.0-1	1.0-1	0	0	0	0
at Baylor	1	0-0	0-0	0	0	0	0
Totals	3	1.0-1	1.0-1	0	0	0	0

2018 GAME-BY-GAME Tackles Sacks TFL-Y FC PBU Int. QBH Opponent at Arizona State 0 0-0 0-0 0 0

vs. Baylor	1	0-0	0-0	0	0	0	0
at Kansas State	2	0-0	0-0	0	0	0	0
vs. Texas State	1	1.0-8	1.0-8	0	0	0	0
vs. UTEP	6	1.0-3	2.0-5	1	0	0	0
at Rice	3	0-0	0-0	0	0	0	0
vs. LA Tech	3	1.0-8	1.0-8	1	0	0	0
at Southern Miss	2	0-0	0-0	0	0	0	0
at UAB	1	0-0	0-0	0	0	0	0
vs. FIU	3	1.0-9	1.0-9	0	0	0	1
at Marshall	1	0-0	0-0	0	0	0	1
vs. North Texas	1	0-0	0-0	0	0	0	0
Totals	24	4.0-28	5.0-30	2	0	0	2

Opponent	Tackles	Sacks	TFL-Y	FC	PBU	Int.	QBH
at Baylor	1	0-0	0-0	0	0	0	0
vs. Southern	0	0-0	0-0	0	0	0	0
at Texas State	1	0-0	0.5-1	0	0	0	0
Totals	2	0-0	0.5-1	0	0	0	0







DEFENSIVE END

6-2 • 225 • Junior - TR

Pensacola, Fla.

CA	REE	R STA	TISTIC	S					
Year	Pos.	G-GS	Tackles	Sacks-Yds.	TFL-Yds.	FF	FR	PBU	QBH
2019	DE	2-0	1	0-0	0-0	0	0	0	0
Totals		2-0	1	0-0	0-0	0	0	0	0

2019 GAME-BY-GAME

2013 UAM	IL-DI-QAM						
Opponent	Tackles	Sacks	TFL-Y	FC	PBU	Int.	QBH
vs. UIW	1	0-0	0-0	0	0	0	1
at Baylor	0	0-0	0-0	0	0	0	0
Totals	1	0-0	0-0	0	0	0	1





CORNERBACK

5-11 • 180 • Senior - 2L **Flower Mound, Texas**

CAREER STATISTICS

Year	Pos.	G-GS	Tackles	Sacks-Yds.	TFL-Yds.	FF	FR	PBU	QBH
2017	CB	6-0	4	0-0	0-0	0	0	3	0
2018	CB	7-7	23	0-0	1.0-3	0	0	5	0
2019	CB	2-0	0	0-0	0-0	0	0	0	0
Totals		15-7	27	0-0	1.0-3	0	0	8	0

2019 GAME-BY-GAME												
Opponent	Tackles	Sacks	TFL-Y	FC	PBU	Int.	QBH					
vs. UIW	0	0-0	0-0	0	0	0	0					
at Baylor	0	0-0	0-0	0	0	0	0					
Totals	0	0-0	0-0	0	0	0	0					

2018 GAME-I	BY-GAM	E					
Opponent	Tackles	Sacks	TFL-Y	FC	PBU	Int.	QBH
at Arizona State	4	0-0	0-0	0	0	0	0
vs. Baylor	7	0-0	0-0	0	1	0	0
at Kansas State	3	0-0	0-0	0	0	0	0
vs. Texas State	2	0-0	0-0	0	0	1	0
vs. UTEP	2	0-0	1.0-3	0	1	1	0
vs. LA Tech	3	0-0	0-0	0	1	0	0
at Southern Miss	2	0-0	0-0	0	0	0	0
Totals	23	0-0	1.0-3	0	3	2	0

2017 GAME-BY-GAME

Opponent	Tackles	Sacks	TFL-Y	FC	PBU	Int.	QBH
at Baylor	0	0-0	0-0	0	0	0	0
vs. Southern	3	0-0	0-0	0	0	0	0
at Texas State	1	0-0	0-0	0	0	0	0
at North Texas	0	0-0	0-0	0	0	0	0
vs. Rice	0	0-0	0-0	0	1	2	0
vs. Marshall	0	0-0	0-0	0	0	0	0
Totals	4	0-0	0-0	0	1	2	0

« 2019 UTSA ROADRUNNERS FOOTBALL GAME NOTES »





KIRK



	at Kansas St.	0
JOHNSON JR.	vs. TXST	1
	vs. UTEP	0
WIDE RECEIVER	at Rice	0
	vs. I.A.Tech	0

5-7 • 160 • Junior-1L DeSoto, Texas

CAREER STATISTICS

2017 4-0 0 <th>Year</th> <th>G-GS</th> <th>Att.</th> <th>Yds.</th> <th>Avg.</th> <th>TD</th> <th>LG</th> <th>Rec.</th> <th>Yds.</th> <th>Avg.</th> <th>TD</th> <th>LG</th>	Year	G-GS	Att.	Yds.	Avg.	TD	LG	Rec.	Yds.	Avg.	TD	LG
2019 2-0 0 0 0 0 0 1 7 7.0 0 7	2017	4-0	0	0	0	0	0	0	0	0	0	0
	2018	9-5	1	0	0	0	0	20	137	7.5	0	27
Totals 15-5 1 0 0.0 0 0 21 144 7.2 0 27	2019	2-0	0	0	0	0	0	1	7	7.0	0	7
	Totals	15-5	1	0	0.0	0	0	21	144	7.2	0	27

2019 GAME-BY-GAME

	Att.	Yds.	TD	Long	Rec.	Yds.	TD	Long
vs. UIW	0	0	0	0	1	7	0	7
at Baylor	0	0	0	0	0	0	0	0
Totals	0	0	0	0	1	7	0	7

2018 GAME-BY-GAME

Opponent	Att.	Yds.	TD	Long	Rec.	Yds.	TD	Long
at Ariz. St.	0	0	0	0	5	57	0	27
vs. Baylor	0	0	0	0	3	15	0	9
at Kansas St.	0	0	0	0	2	30	0	19
vs. TXST	0	0	0	0	3	16	0	9
vs. UTEP	0	0	0	0	4	26	0	12
at Rice	0	0	0	0	3	-7	0	0
vs. LA Tech	1	0	0	0	0	0	0	0
at USM	0	0	0	0	0	0	0	0
at UAB	0	0	0	0	0	0	0	0
Totals	1	0	0	0	20	137	0	27





5-9 • 165 • Sophomore - 1L New Orleans, La.

CA	REER	STA	TIST	ICS							
Year	G-GS	Att.	Yds.	Avg.	TD	LG	Rec.	Yds.	Avg.	TD	LG
2018	10-2	1	3	3.0	0	3	10	74	7.4	0	18
2019	2-0	0	0	0	0	0	4	18	4.5	0	5
Totals	11-2	1	3	3.0	0	3	14	92	6.6	0	18

2019 GAME-BY-GAME

	Att.	Yds.	TD	Long	Rec.	Yds.	TD	Long
vs. UIW	0	0	0	0	2	8	0	5
at Baylor	0	0	0	0	2	10	0	5
Totals	0	0	0	0	4	18	0	5

2018 G	AME-	BY-G	AME					
	Att.	Yds.	TD	Long	Rec.	Yds.	TD	Long
at Ariz. St.	0	0	0	0	1	8	0	8
at Kansas St.	0	0	0	0	0	0	0	0
vs. TXST	1	3	0	3	0	0	0	0
vs. UTEP	0	0	0	0	1	8	0	8
at Rice	0	0	0	0	0	0	0	0
vs. LA Tech	0	0	0	0	2	10	0	6
at UAB	0	0	0	0	0	0	0	0
vs. FIU	0	0	0	0	0	0	0	0
at Marshall	0	0	0	0	3	18	0	11
vs. UNT	0	0	0	0	3	30	0	18
Totals	1	3	0	3	10	74	0	18



6-3 • 225 • Sophomore - 1L San Jose, Calif.

CA	REE	R STA	TISTIC	S					
Year	Pos.	G-GS	Tackles	Sacks-Yds.	TFL-Yds.	FF	FR	PBU	QBH
2018	LB	12-0	6	0-0	0-0	0	0	0	0
2019	LB	2-0	4	0-0	0-0	0	0	0	0
Totals		14-0	10	0-0	0-0	0	0	0	0

2019 GAME-BY-GAME

Opponent	Tackles	Sacks	TFL-Y	FC	PBU	Int.	QBH
vs. UIW	1	0-0	0-0	0	0	0	0
at Baylor	3	0-0	0-0	0	0	0	0
Totals	4	0-0	0-0	0	0	0	0

2018 GAME-BY-GAME									
Tackles	Sacks	TFL-Y	FC	PBU	Int.	QBH			
0	0-0	0-0	0	0	0	0			
0	0-0	0-0	0	0	0	0			
1	0-0	0-0	0	0	0	0			
0	0-0	0-0	0	0	0	0			
2	0-0	0-0	0	0	0	0			
1	0-0	0-0	0	0	0	0			
0	0-0	0-0	0	0	0	0			
0	0-0	0-0	0	0	0	0			
0	0-0	0-0	0	0	0	0			
2	0-0	0-0	0	0	0	0			
0	0-0	0-0	0	0	0	0			
0	0-0	0-0	0	0	0	0			
6	0-0	0-0	0	0	0	0			
	0 0 1 2 1 0 0 0 0 2 0 0 0 0	0 0-0 0 0-0 1 0-0 2 0-0 1 0-0 0 0-0 2 0-0 0 0-0 0 0-0 0 0-0 0 0-0 0 0-0 0 0-0 0 0-0 0 0-0 0 0-0 0 0-0 0 0-0 0 0-0 0 0-0 0 0-0	0 0-0 0-0 0 0-0 0-0 1 0-0 0-0 2 0-0 0-0 1 0-0 0-0 2 0-0 0-0 1 0-0 0-0 0 0-0 0-0 0 0-0 0-0 0 0-0 0-0 0 0-0 0-0 0 0-0 0-0 2 0-0 0-0 0 0-0 0-0 0 0-0 0-0 0 0-0 0-0 0 0-0 0-0 0 0-0 0-0 0 0-0 0-0 0 0-0 0-0	Normal Normal Normal 0 0-0 0-0 0 0 0-0 0-0 0 1 0-0 0-0 0 0 0-0 0-0 0 1 0-0 0-0 0 2 0-0 0-0 0 0 0-0 0-0 0 0 0-0 0-0 0 0 0-0 0-0 0 0 0-0 0-0 0 0 0-0 0-0 0 0 0-0 0-0 0 0 0-0 0-0 0 0 0-0 0-0 0 0 0-0 0-0 0 0 0-0 0-0 0 0 0-0 0-0 0	0 0.0 0.0 0 0 0 0.0 0.0 0 0 1 0.0 0.0 0 0 2 0.0 0.0 0 0 1 0.0 0.0 0 0 2 0.0 0.0 0 0 0 0.0 0.0 0 0 0 0.0 0.0 0 0 0 0.0 0.0 0 0 0 0.0 0.0 0 0 0 0.0 0.0 0 0 2 0.0 0.0 0 0 2 0.0 0.0 0 0 0 0.0 0.0 0 0 0 0.0 0.0 0 0	0 0-0 0-0 0 0 0 0 0-0 0-0 0 0 0 1 0-0 0-0 0 0 0 0 0-0 0-0 0 0 0 0 0-0 0-0 0 0 0 0 0-0 0-0 0 0 0 1 0-0 0-0 0 0 0 1 0-0 0-0 0 0 0 0 0-0 0-0 0 0 0 0 0-0 0-0 0 0 0 0 0-0 0-0 0 0 0 0 0-0 0-0 0 0 0 0 0-0 0-0 0 0 0 0 0-0 0-0 0 0 0 0 0-0 0-0 0 0 0			



ANDREW MARTEL

12

LINEBACKER

6-1 • 220 • Senior - 3L Richmond, Texas

CA	REEF	R STA	TISTIC	S					
Year	Pos.	G-GS	Tackles	Sacks-Yds.	TFL-Yds.	FF	FR	PBU	QBH
2016	S	13-0	10	0-0	0-0	0	2	0	0
2017	S	11-0	23	1.0-3	1.0-3	0	0	1	0
2018	S	11-2	45	2.0-14	4.0-18	0	2	0	0
2019	LB	2-2	7	0-0	1.0-2	0	0	0	0
Totals		36-4	85	3.0-17	6.0-23	0	4	1	0

2019 GAME-BY-GAME										
Opponent	Tackles	Sacks	TFL-Y	FC	PBU	Int.	QBH			
vs. UIW	4	0-0	0-0	0	0	0	0			
at Baylor	3	0-0	1.0-2	0	0	0	0			
Totals	4	0-0	1.0-2	0	0	0	0			

2018 GAME-BY-GAME

Opponent	Tackles	Sacks	TFL-Y	FC	PBU	Int.	QBH
at Arizona State	1	0-0	0-0	0	0	0	0
vs. Baylor	5	1.0-1	1.0-1	0	0	0	0
at Kansas State	1	1.0-13	1.0-13	0	0	0	0
vs. Texas State	4	0-0	0-0	0	0	0	0
vs. UTEP	3	0-0	0-0	0	0	0	0
vs. LA Tech	4	0-0	1.0-3	0	0	0	0
at Southern Miss	14	0-0	1.0-1	0	0	0	0
at UAB	2	0-0	0-0	0	0	0	0
vs. FIU	4	0-0	0-0	0	0	0	0
at Marshall	2	0-0	0-0	0	0	0	0
vs. North Texas	5	0-0	0-0	0	0	0	0
Totals	45	2.0-14	4.0-18	0	0	0	0

2017 GAME-BY-GAME

Opponent	Tackles	Sacks	TFL-Y	FC	PBU	Int.	QBH
at Baylor	2	0-0	0-0	0	0	0	0
vs. Southern	5	0-0	0-0	0	0	1	0
at Texas State	2	0-0	0-0	0	0	0	0
vs. Southern Miss	2	0-0	0-0	0	0	0	0
at North Texas	2	0-0	0-0	0	0	0	0
vs. Rice	3	1.0-3	1.0-3	0	0	0	0
at UTEP	1	0-0	0-0	0	0	0	0
at FIU	2	0-0	0-0	0	0	0	0
vs. UAB	0	0-0	0-0	0	0	0	0
vs. Marshall	3	0-0	0-0	0	0	0	0
at LA Tech	1	0-0	0-0	0	0	0	0
Totals	23	1.0-3	1.0-3	0	0	1	0

2016 GAME-	BY-GAM	E					
Opponent	Tackles	Sacks	TFL-Y	FC	PBU	Int.	QBH
vs. Alabama State	0	0-0	0-0	0	0	0	0
at Colorado State	1	0-0	0-0	0	0	0	0
vs. Arizona State	0	0-0	0-0	0	0	0	0
at Old Dominion	1	0-0	0-0	0	0	0	0
vs. Southern Miss	2	0-0	0-0	0	0	0	0
at Rice	1	0-0	0-0	0	0	0	0
vs. UTEP	1	0-0	0-0	0	0	0	0
vs. North Texas	1	0-0	0-0	0	0	0	0
at Middle Tenn.	1	0-0	0-0	0	0	0	0
at LA Tech	2	0-0	0-0	0	0	0	0
at Texas A&M	0	0-0	0-0	0	0	0	0
vs. Charlotte	0	0-0	0-0	0	0	0	0
Totals	10	0-0	0-0	0	3	1-35	0



50 BRANDON **MATTERSON**

DEFENSIVE TACKLE

6-2 • 300 • Sophomore - 1L San Antonio, Texas

CA	REEF	R STA	TISTIC	S					
Year	Pos.	G-GS	Tackles	Sacks-Yds.	TFL-Yds.	FF	FR	PBU	QBH
2018	DT	10-0	10	0-0	1.5-5	0	0	0	0
2019	DT	2-0	1	0-0	0-0	0	0	0	0
Totals		12-0	11	0-0	1.5-5	0	0	0	0

2019 GAME-BY-GAME

Opponent	Tackles	Sacks	TFL-Y	FC	PBU	Int.	QBH
vs. UIW	0	0-0	0-0	0	0	0	0
at Baylor	1	0-0	0-0	0	0	0	0
Totals	1	0-0	0-0	0	0	0	0

2018 GAME-BY-GAME

Opponent	Tackles	Sacks	TFL-Y	FC	PBU	Int.	QBH
at Arizona State	1	0-0	0-0	0	0	0	0
at Kansas State	0	0-0	0-0	0	0	0	0
vs. Texas State	0	0-0	0-0	0	0	0	0
vs. UTEP	0	0-0	0-0	0	0	0	0
vs. LA Tech	2	0-0	1.0-4	0	0	0	0
at Southern Miss	2	0-0	0-0	0	0	0	0
at UAB	0	0-0	0-0	0	0	0	0
vs. FIU	2	0-0	0.5-1	0	0	0	0
at Marshall	3	0-0	0-0	0	0	0	0
vs. North Texas	0	0-0	0-0	0	0	0	0
Totals	10	0-0	1 5-5	0	0	0	0





5-11 • 195 • Sophomore - 1L Forney, Texas

CA	REEF	R STA	TISTIC	S					
Year	Pos.	G-GS	Tackles	Sacks-Yds.	TFL-Yds.	FF	FR	PBU	QBH
2018	CB	10-2	10	0-0	0-0	0	0	0	0
2019	CB	2-2	5	0-0	1.0-2	0	0	2	0
Totals		12-4	11	0-0	1.0-2	0	0	2	0

2019 GAME-BY-GAME

Opponent	Tackles	Sacks	TFL-Y	FC	PBU	Int.	QBH
vs. UIW	1	0-0	0-0	0	0	0	0
at Baylor	4	0-0	1.0-2	0	2	0	0
Totals	5	0-0	1.0-2	0	2	0	0

2018 GAME-	BY-GAM	E					
Opponent	Tackles	Sacks	TFL-Y	FC	PBU	Int.	QBH
at Kansas State	0	0-0	0-0	0	0	0	0
vs. Texas State	2	0-0	0-0	0	0	0	0
vs. UTEP	0	0-0	0-0	0	0	0	0
at Rice	0	0-0	0-0	0	0	0	0
vs. LA Tech	1	0-0	0-0	0	0	0	0
at Southern Miss	0	0-0	0-0	0	1	0	0
at UAB	1	0-0	0-0	0	0	0	0
vs. FIU	2	0-0	0-0	0	0	0	0
at Marshall	3	0-0	0-0	0	0	0	0
vs. North Texas	1	0-0	0-0	0	0	0	0
Totals	10	0-0	00	0	1	0	0



23

SINCERE MCCORMICK

RUNNING BACK

5-9 • 200 • Freshman - HS Converse, Texas

CA	CAREER STATISTICS												
Year	G-GS	Att.	Yds.	Avg.	TD	LG	Rec.	Yds.	Avg.	TD	LG		
2019	2-2	24	161	6.7	2	54	5	18	3.6	0	8		
Totals	2-2	24	161	6.7	2	54	5	18	3.6	0	8		

2018 G	AME-	BY-G	AME					
Opponent	Att.	Yds.	TD	Long	Rec.	Yds.	TD	Long
vs. UIW	12	74	0	47	5	18	0	8
at Baylor	12	87	2	54	0	0	0	0
Totals	24	161	2	54	5	18	0	8





6-3 • 210 • Senior - TR San Antonio, Texas

CA	CAREER STATISTICS													
Year	Pos. G-GS		Tackles	Sacks-Yds	. TFL-Y	TFL-Yds.		FR	PBU	QBH				
2019	LB	2-2	6	0-0	0-0)	0	0	0	2				
Totals		2-2	6	0-0	0-0)	0	0	0	2				
20	2019 GAME-BY-GAME													
Орро	nent		Tackles	Sacks	TFL-Y	FC	PBU	, 1	nt.	QBH				
vs. UIV	/		1	0-0	0-0	0	0		0	2				
at Bayl	or		5	0-0	0-0	0	0		0	0				
Totals			1	0-0	0-0	0	0		0	2				



27 TEDDRICK McGHEE CORNERBACK

6-0 • 195 • Junior - 2L Memphis, Tenn.

CAREER STATISTICS												
Year	Pos.	G-GS	Tackles	Sacks-Yds.	TFL-Yds.	FF	FR	PBU	QBH			
2016	CB	13-8	25	0-0	0-0	0	0	5	0			
2018	CB	6-3	11	0-0	1.0-3	0	0	4	0			
2019	CB	0-0	0	0-0	0-0	0	0	0	0			
Totals		19-11	36	0-0	1.0-3	0	0	9	0			

2019 GAME-BY-GAME

Т

Opponent	Tackles	Sacks	TFL-Y	FC	PBU	Int.	QBH
vs. UIW	DNP						
at Baylor	DNP						
Fotals	0	0-0	0-0	0	0	0	0

2018 GAME-	2018 GAME-BY-GAME											
Opponent	Tackles	Sacks	TFL-Y	FC	PBU	Int.	QBH					
at Arizona State	3	0-0	0-0	0	0	0	0					
vs. Baylor	4	0-0	1.0-3	0	0	0	0					
at Kansas State	1	0-0	0-0	0	0	0	0					
vs. UTEP	0	0-0	0-0	0	1	0	0					
at Rice	3	0-0	0-0	0	2	1	0					
at Southern Miss	0	0-0	0-0	0	0	0	0					
Totals	11	0-0	1.0-3	0	3	1	0					

2017 GAME-I	BY-GAM	:				
Opponent	Tackles	Sacks	TFL-Y	FC	PBU	Int.
vs. Alabama State	0	0-0	0-0	0	0	0
at Colorado State	1	0-0	0-0	0	0	0
vs. Arizona State	5	0-0	0-0	0	1	0
at Old Dominion	5	0-0	0-0	0	0	0
vs. Southern Miss	2	0-0	0-0	0	1	0
at Rice	2	0-0	0-0	0	1	0
vs. UTEP	0	0-0	0-0	0	0	0
vs. North Texas	4	0-0	0-0	0	0	1
at Middle Tenn.	0	0-0	0-0	0	0	0
at LA Tech	2	0-0	0-0	0	0	0

2

2

0

25

0-0 0-0 0 0 0

0-0 0-0 0 1 0 0

0-0

0-0

0-0 0 0 0 0

0-0 0 4

1 0

	é		-	1
1			-	I.
1		1		J
	1		1	

at Texas A&M

vs. Charlotte

Totals

at New Mexico

BLAZE MOORHEAD

WIDE RECEIVER

5-11 • 185 • Senior - 2L Fort Worth, Texas

CA	REER	STA	TIST	ICS							
Year	G-GS	Att.	Yds.	Avg.	TD	LG	Rec.	Yds.	Avg.	TD	LG
2017	11-1	1	3	3.0	0	3	5	62	12.4	0	21
2018	9-2	1	1	1.0	0	1	19	210	11.1	1	52
2019	2-1	0	0	0	0	0	7	38	5.4	0	10
Totals	20-4	2	4	2.0	0	3	31	272	10.0	1	52

2019 GAME-BY-GAME

	Att.	Yds.	TD	Long	Rec.	Yds.	TD	Long
vs. UIW	0	0	0	0	4	17	0	10
at Baylor	0	0	0	0	3	21	0	9
Totals	0	0	0	0	7	38	0	10

2018 GAME-BY-GAME

Opponent	Att.	Yds.	TD	Long	Rec.	Yds.	TD	Long
at Ariz. St.	0	0	0	0	1	26	0	26
vs. Baylor	0	0	0	0	4	35	1	12
at Kansas St.	0	0	0	0	3	33	0	16
vs. TXST	0	0	0	0	0	0	0	0
vs. UTEP	0	0	0	0	1	6	0	6
at Rice	1	1	0	1	2	27	0	17
vs. LA Tech	0	0	0	0	6	87	0	52
at USM	0	0	0	0	0	0	0	0
at UAB	0	0	0	0	2	-4	0	0
Totals	1	1	0	1	19	210	1	52

201/ GA	IME-	BY-G	AME					
Opponent	Att.	Yds.	TD	Long	Rec.	Yds.	TD	Long
at Baylor	0	0	0	0	0	0	0	0
vs. Southern	0	0	0	0	1	21	0	21
at TXST	0	0	0	0	0	0	0	0
vs. USM	0	0	0	0	0	0	0	0
at UNT	0	0	0	0	0	0	0	0
vs. Rice	0	0	0	0	0	0	0	0
at UTEP	0	0	0	0	2	12	0	8
at FIU	0	0	0	0	0	0	0	0
vs. UAB	0	0	0	0	0	0	0	0
vs. Marshall	0	0	0	0	1	18	0	18
at LA Tech	1	3	0	3	1	11	0	11
Totals	1	3	0	3	5	62	0	21

2016 GAME-BY-GAME

9017 OAME DV OA

QBH

0

0

0

0 0 0

0

0

Opponent	Att.	Yds.	TD	Long	Rec.	Yds.	TD	Long
vs. CMU	8	104	2	55	0	0	0	0
at Florida	4	23	0	31	0	0	0	0
vs. MSU	5	19	1	13	0	0	0	0
vs. MSST	9	47	0	14	0	0	0	0
vs. USC	7	38	1	24	0	0	0	0
at TAMU	3	6	0	6	1	3	0	3
vs. Vandy	5	17	0	7	0	0	0	0
at Mizzou	5	11	0	11	0	0	0	0
vs. Georgia	2	-1	0	3	4	59	1	31
at Tennessee	2	9	0	5	1	4	0	4
vs. MTSU	7	48	0	31	0	0	0	0
at UofL	10	112	1	75	2	16	0	9
vs. Penn St.	4	9	0	9	0	0	0	0
Totals	71	442	5	75	8	82	1	31



10 Dexter Myers

CORNERBACK

6-0 • 190 • Junior - TR Pasadena, Calif.

CA	REEI	R STA	TISTIC	S					
Year	Pos.	G-GS	Tackles	Sacks-Yds.	TFL-Yds.	FF	FR	PBU	QBH
2019	СВ	2-0	0	0-0	0-0	0	0	0	0
Totals		2-0	0	0-0	0-0	0	0	0	0

2019 GAME-BY-GAME pponent Tackles Sacks TFL-Y FC PBU Int. QBH

opponent	Tuckies	Sucks				inite.	QDII
vs. UIW	0	0-0	0-0	0	0	0	0
at Baylor	0	0-0	0-0	0	0	0	0
Totals	0	0-0	0-0	0	0	0	0



LOWELL NARCISSE

10

6-3 • 230 • Sophomore - TR St. James, La.

CA	CAREER STATISTICS										
Year	G-GS	Rush	Yds	TD	Comp.	Att.	Int.	Pct.	Yds.	TD	Long
2019	2-0	5	20	0	2	6	0	33.3	9	0	6
Totals	2-0	5	20	0	2	6	0	33.3	9	0	6

2019 GAME-BY-GAME Comp.-Att.-Int. Opponent Yds. TD Long Rush Yds. TD Long vs. UIW 0-0-0 0 0 0 2 8 0 4 at Baylor 2-6-0 9 3 12 0 5 0 6 0 6 5 20 0 5 Totals 2-6-0 9





6-2 • 285 • Freshman - RS Fort Worth, Texas

CAREER STATISTICS

Year	Pos.	G-GS	Tackles	Sacks-Yds	. TFL-Y	ds.	FF	FR	PBU	QBH
2019	DT	2-0	1	0-0	0-0		0	0	0	0
Totals		2-0	1	0-0	0-0		0	0	0	0
20	19 G	AME-	BY-GAN	l E						
Орро	nent		Tackles	Sacks	TFL-Y	FC	PBL	וו	nt.	QBH
vs. UIV	v		1	0-0	0-0	0	0		0	0

Totals	2	0-0	0-0	0	0	0	0
at Baylor	1	0-0	0-0	0	0	0	0
vs. UIW	1	0-0	0-0	0	0	0	0



Year



NEWTON

DEFENSIVE TACKLE

2016 GAME-BY-GAME

Opponent	Tackles	Sacks	TFL-Y	FC	PBU	Int.	QBH
at Colorado State	3	0-0	0-0	0	0	0	1
vs. Arizona State	2	0-0	0-0	1	0	0	0
at Old Dominion	2	0-0	0-0	0	0	0	0
vs. Southern Miss	2	0-0	0.5-1	0	0	0	0
at Rice	0	0-0	0-0	0	0	0	0
vs. UTEP	6	0-0	0.5-0	0	0	0	0
vs. North Texas	7	1.0-6	1.0-6	1	0	0	0
at Middle Tenn.	0	0-0	0-0	0	0	0	1
at LA Tech	0	0-0	0-0	0	0	0	0
at Texas A&M	2	0-0	0.5-1	0	0	0	1
vs. Charlotte	1	0-0	0-0	0	0	0	1
at New Mexico	6	0-0	0-0	0	0	0	0
Totals	31	1.0-6	2.5-8	2	0	0	4

2018 GAME-RV-GAME

2010 0	HIVIE-	.DI-0	AME					
Opponent	Att.	Yds.	TD	Long	Rec.	Yds.	TD	Long
at Ariz. St.	0	0	0	0	2	18	0	9
vs. Baylor	0	0	0	0	2	18	0	11
at Kansas St.	0	0	0	0	3	38	0	24
vs. TXST	0	0	0	0	1	7	1	7
vs. UTEP	0	0	0	0	2	41	1	26
at Rice	0	0	0	0	0	0	0	0
vs. LA Tech	0	0	0	0	0	0	0	0
at USM	0	0	0	0	1	11	0	11
at UAB	0	0	0	0	0	0	0	0
vs. FIU	0	0	0	0	1	36	1	36
at Marshall	0	0	0	0	2	10	0	5
Totals	0	0	0	0	14	179	3	36





5-9 • 190 • Junior - TR Reserve, La.

CA	CAREER STATISTICS										
Year	Pos.	G-GS	Tackles	Sacks-Yds.	TFL-Yds.	FF	FR	PBU	QBH		
2019	S	1-0	0	0-0	0-0	0	0	0	0		
Totals		1-0	0	0-0	0-0	0	0	0	0		

2019 GAME-BY-GAME

Tackles	Sacks	TFL-Y	FC	PBU	Int.	QBH
DNP						
0	0-0	0-0	0	0	0	0
0	0-0	0-0	0	0	0	0
	DNP 0	DNP 0 0-0	DNP 0 0-0 0-0	DNP 0 0-0 0-0 0	DNP 0 0-0 0-0 0 0	0 0-0 0-0 0 0



4/	
JARRETT	
PRESTON	

LINEBACKER

5-11 • 210 • Freshman - RS Missouri City, Texas

CA	CAREER STATISTICS										
Year	Pos.	G-GS	Tackles	Sacks-Yds.	TFL-Yds.	FF	FR	PBU	QBH		
2019	LB	2-0	1	0-0	0-0	0	0	0	0		
Totals		2-0	1	0-0	0-0	0	0	0	0		

2019 GAME-BY-GAME											
Opponent	Tackles	Sacks	TFL-Y	FC	PBU	Int.	QBH				
vs. UIW	0	0-0	0-0	0	0	0	0				
at Baylor	1	0-0	0-0	0	0	0	0				
Totals	1	0-0	0-0	0	0	0	0				

CAREER STATISTICS Pos. G-GS Tackles Sacks-Yds. TFL-Yds. FF FR PBU QBH 2016 DT 12-1 31 1.0-6 2.5-8 2 0 0 4

Totals		34-8	73	2.0-14	9.0-26	2	2	0	5
2019	DT	2-0	3	0-0	0-0	0	0	0	0
2018	DT	9-2	21	1.0-8	3.0-13	0	1	0	1
2017	DT	11-5	18	0-0	3.5-5	0	1	0	0

Southlake, Texas

2019 GAME-BY-GAME

Opponent	Tackles	Sacks	TFL-Y	FC	PBU	Int.	QBH						
vs. UIW	3	0-0	0-0	0	0	0	0						
at Baylor	0	0-0	0-0	0	0	0	0						
Totals	3	0-0	0-0	0	0	0	0						

2018 GAME-BY-GAME Tackles Sacks TFL-Y FC PBU Int. QBH Opponent at Arizona State 0-0 0 0 0-0 0 0 0 vs. Baylor 3 0-0 0 0 0 0 0-0 at Kansas State 2 0-0 0-0 0 0 0 0 at Rice 3 1.0-8 2.0-11 0 0 0 0 vs. LA Tech 5 0-0 0-0 0 0 0 0 at Southern Miss 4 0-0 1.0-2 0 0 0 0 at UAB 0-0 0-0 0 0 0 0 1 vs. FIU 3 0-0 0-0 0 0 0 1 vs. North Texas 0 0-0 0-0 0 0 0 0 Totals 21 1.0-8 3.0-13 0 1 0 0

2017 GAME-BY-GAME

2017 QAML-	DI-QAM	-					
Opponent	Tackles	Sacks	TFL-Y	FC	PBU	Int.	QBH
at Baylor	1	0-0	0-0	0	0	0	0
vs. Southern	2	0-0	0-0	0	0	0	0
at Texas State	1	0-0	0-0	0	0	0	0
vs. Southern Miss	0	0-0	0-0	0	0	0	0
at North Texas	0	0-0	0-0	0	0	0	0
vs. Rice	0	0-0	0-0	0	0	0	0
at UTEP	5	0-0	1.5-1	0	0	0	0
at FIU	4	0-0	0-0	0	0	0	0
vs. UAB	2	0-0	0.5-1	0	0	0	0
vs. Marshall	3	0-0	1.5-3	0	0	0	0
at LA Tech	0	0-0	0-0	0	0	0	0
Totals	18	0-0	3.5-5	0	0	0	0



CAREER STATISTICS

3

1

2

3

2-0 3

2019 GAME-BY-GAME

Year

Totals

Opponent

vs. UIW

at Baylor

Totals

2019 S 2-0

TYKEE **OGLE-KELLOGG**

11

KELECHI

NWACHUKU

SAFETY

6-0 • 200 • Freshman - RS

McAllen, Texas

0-0

0-0

0-0

0-0

0-0

Pos. G-GS Tackles Sacks-Yds. TFL-Yds. FF FR PBU QBH

0-0

0-0

Tackles Sacks TFL-Y FC PBU Int. QBH

0-0 0 0

0-0 0 0

0-0 0 0 0 0

0 0 0

0 0 0 0

0

0 0

0

0

WIDE RECEIVER

6-4 • 210 • Sophomore - 1L Alcoa, Tenn.

CAREER STATISTICS

Year	G-GS	Att.	Yds.	Avg.	TD	LG	Rec.	Yds.	Avg.	TD	LG
2018	11-6	0	0	0	0	0	14	179	12.8	3	36
2019	2-0	0	0	0	0	0	5	51	10.2	1	36
Totals	12-6	0	0	0	0	0	19	230	12.1	4	36

2019 GAME-BY-GAME												
	Att.	Yds.	TD	Long	Rec.	Yds.	TD	Long				
vs. UIW	0	0	0	0	1	36	1	36				
at Baylor	0	0	0	0	4	15	0	5				
Totals	0	0	0	0	5	51	1	36				



13 JAHMAL SAM

SAFETY

5-10 • 185 • Freshman - HS New Orleans, La.

CAREER STATISTICS										
Year	Pos.	G-GS	Tackles	Sacks-Yds.	TFL-Yds.	FF	FR	PBU	QBH	
2019	S	2-0	5	0-0	0-0	1	0	0	0	
Totals		2-0	5	0-0	0-0	1	0	0	0	

2019 GAME-BY-GAME

Opponent	Tackles	Sacks	TFL-Y	FC	PBU	Int.	QBH
vs. UIW	0	0-0	0-0	0	0	0	0
at Baylor	5	0-0	0-0	1	0	0	0
Totals	5	0-0	0-0	1	0	0	0





TIGHT END

6-5 • 250 • Sophomore - 1L Leander, Texas

CA	REER	STA	TIST	ICS							
Year	G-GS	Att.	Yds.	Avg.	TD	LG	Rec.	Yds.	Avg.	TD	LG
2018	12-8	0	0	0	0	0	16	114	7.1	0	36
2019	2-0	0	0	0	0	0	3	18	6.0	1	10
Totals	14-8	0	0	0	0	0	19	132	6.9	1	36

2019 GAME-BY-GAME												
	Att.	Yds.	TD	Long	Rec.	Yds.	TD	Long				
vs. UIW	0	0	0	0	3	18	1	10				
at Baylor	0	0	0	0	0	0	0	0				
Tetels				_	-	10		10				

2018 GAME-BY-GAME

26

Opponent	Att.	Yds.	TD	Long	Rec.	Yds.	TD	Long
at Ariz. St.	0	0	0	0	1	4	0	4
vs. Baylor	0	0	0	0	1	5	0	5
at Kansas St.	0	0	0	0	0	0	0	0
vs. TXST	0	0	0	0	5	26	0	10
vs. UTEP	0	0	0	0	1	4	0	4
at Rice	0	0	0	0	1	0	0	0
vs. LA Tech	0	0	0	0	1	0	0	0
at USM	0	0	0	0	1	9	0	9
at UAB	0	0	0	0	2	42	0	36
vs. FIU	0	0	0	0	2	26	0	18
at Marshall	0	0	0	0	1	-2	0	0
vs. UNT	0	0	0	0	0	0	0	0
Totals	0	0	0	0	16	114	0	36





SHEPPARD

LINEBACKER

6-2 • 245 • Junior - TR Miami, Fla.

CA	CAREER STATISTICS										
Year	Pos.	G-GS	Tackles	Sacks-Yds.	TFL-Yds.	FF	FR	PBU	QBH		
2019	LB	1-0	0	0-0	0-0	0	0	0	0		
Totals		1-0	0	0-0	0-0	0	0	0	0		

2019 GAME-BY-GAME									
Opponent	Tackles	Sacks	TFL-Y	FC	PBU	Int.	QBH		
vs. UIW	DNP								
at Baylor	0	0-0	0-0	0	0	0	0		
Totals	0	0-0	0-0	0	0	0	0		



34 HALEN **STEWARD RUNNING BACK**

5-11 • 240 • Senior - 3L St. Augustine, Fla.

CAREER STATISTICS

Year	G-GS	Att.	Yds.	Avg.	TD	LG	Rec.	Yds.	Avg.	TD	LG
2015	10-0	3	1	0.3	0	0	1	1	1.0	1	1
2016	1-1	0	0	0	0	0	1	5	5.0	0	5
2017	6-4	0	0	0	0	0	0	0	0	0	0
2018	12-2	2	9	4.5	0	0	4	14	3.5	1	7
2019	0-0	0	0	0	0	0	0	0	0	0	0
Totals	29-7	5	10	2.0	0	0	6	20	3.3	2	7

2019 GAME-BY-GAME Rec. Yds. TD Long Att. Yds. TD Long vs. UIW DNP at Baylor DNP 0 Totals 0 0 0 0 0

2018 G	AME-	BY-G	AME					
Opponent	Att.	Yds.	TD	Long	Rec.	Yds.	TD	Long
at Ariz. St.	0	0	0	0	0	0	0	0
vs. Baylor	0	0	0	0	0	0	0	0
at Kansas St.	0	0	0	0	1	2	1	2
vs. TXST	0	0	0	0	0	0	0	0
vs. UTEP	0	0	0	0	1	3	0	3
at Rice	0	0	0	0	0	0	0	0
vs. LA Tech	0	0	0	0	1	7	0	7
at USM	0	0	0	0	1	2	0	2
at UAB	0	0	0	0	0	0	0	0
vs. FIU	1	8	0	8	0	0	0	0
at Marshall	0	0	0	0	0	0	0	0
vs. UNT	1	1	0	1	0	0	0	0
Totals	2	9	0	8	4	14	1	7

2017 GA	2017 GAME-BY-GAME										
Opponent	Att.	Yds.	TD	Long	Rec.	Yds.	TD	Long			
at Baylor	0	0	0	0	0	0	0	0			
vs. Southern	0	0	0	0	0	0	0	0			
at TXST	0	0	0	0	0	0	0	0			
vs. USM	0	0	0	0	0	0	0	0			
at UNT	0	0	0	0	0	0	0	0			
vs. Rice	0	0	0	0	0	0	0	0			
Totals	0	0	0	0	0	0	0	0			

2016 GAME-BY-GAME										
Opponent	Att.	Yds.	TD	Long	Rec.	Yds.	TD	Long		
vs. Ala. St.	0	0	0	0	1	5	0	5		
Totals	0	0	0	0	1	5	0	5		





6-4 • 230 • Junior - TR Dallas, Texas

CA	CAREER STATISTICS										
Year	G-GS	Att.	Yds.	Avg.	TD	LG	Rec.	Yds.	Avg.	TD	LG
2019	2-2	0	0	0	0	0	6	37	6.2	1	16
Totals	2-2	0	0	0	0	0	6	37	6.2	1	16

2018 GAME-BY-GAME										
Opponent	Att.	Yds.	TD	Long	Rec.	Yds.	TD	Long		
vs. UIW	0	0	0	0	4	26	1	16		
at Baylor	0	0	0	0	2	11	0	7		
Totals	0	0	0	0	6	37	1	16		





5-11 • 180 • Sophomore - 1L Shiner, Texas

CAREER STATISTICS

0 0

Year	Pos.	G-GS	Tackles	Sacks-Yds.	TFL-Yds.	FF	FR	PBU	QBH
2018	S	12-2	12	0-0	0-0	0	0	2	0
2019	S	2-0	4	0-0	0-0	0	0	0	0
Totals		14-2	16	0-0	0-0	0	0	2	0

2019 GAME-BY-GAME										
Opponent Tackles Sacks TFL-Y FC PBU Int. QBH										
vs. UIW	4	0-0	0-0	0	0	0	0			
at Baylor	0	0-0	0-0	0	0	0	0			
Totals 4 0-0 0-0 0 0 0										

201	8 GAI	ME-BY	-GAME

Opponent	Tackles	Sacks	TFL-Y	FC	PBU	Int.	QBH
at Arizona State	0	0-0	0-0	0	0	0	0
vs. Baylor	0	0-0	0-0	0	0	0	0
at Kansas State	0	0-0	0-0	0	0	0	0
vs. Texas State	0	0-0	0-0	0	0	0	0
vs. UTEP	1	0-0	0-0	0	0	0	0
at Rice	0	0-0	0-0	0	0	0	0
vs. LA Tech	1	0-0	0-0	0	0	0	0
at Southern Miss	2	0-0	0-0	0	0	0	0
at UAB	2	0-0	0-0	0	0	0	0
vs. FIU	3	0-0	0-0	0	1	0	0
at Marshall	1	0-0	0-0	0	1	0	0
vs. North Texas	2	0-0	0-0	0	0	0	0
Totals		0-0	0-0	0	2	0	0



17 VANCE VALLAIR

SAFETY

6-1 • 210 • Sophomore - 1L **Beaumont, Texas**

CA	REE	R STA	TISTIC	S					
Year	Pos.	G-GS	Tackles	Sacks-Yds.	TFL-Yds.	FF	FR	PBU	QBH
2018	S	12-0	3	0-0	0-0	0	0	0	0
2019	S	3-0	1	0-0	0-0	0	0	0	0
Totals		14-0	4	0-0	0-0	0	0	0	0

2019 GAME-BY-GAME

Opponent	Tackles	Sacks	TFL-Y	FC	PBU	Int.	QBH
vs. UIW	0	0-0	0-0	0	0	0	0
at Baylor	0	0-0	0-0	0	0	0	0
Totals	0	0-0	0-0	0	0	0	0

2018 GAME-BY-GAME

Opponent	Tackles	Sacks	TFL-Y	FC	PBU	Int.	QBH
at Arizona State	0	0-0	0-0	0	0	0	0
vs. Baylor	0	0-0	0-0	0	0	0	0
at Kansas State	0	0-0	0-0	0	0	0	0
vs. Texas State	1	0-0	0-0	0	0	0	0
vs. UTEP	0	0-0	0-0	0	0	0	0
at Rice	0	0-0	0-0	0	0	0	0
vs. LA Tech	0	0-0	0-0	0	0	0	0
at Southern Miss	1	0-0	0-0	0	0	0	0
at UAB	1	0-0	0-0	0	0	0	0
vs. FIU	0	0-0	0-0	0	0	0	0
at Marshall	0	0-0	0-0	0	0	0	0
vs. North Texas	0	0-0	0-0	0	0	0	0
Totals	3	0-0	0-0	0	0	0	0





LEROY WATSON

TIGHT END

6-5 • 260 • Junior - TR Snellville, Ga.

CA	REER	STA	TIST	ICS							
Year	G-GS	Att.	Yds.	Avg.	TD	LG	Rec.	Yds.	Avg.	TD	LG
2019	2-2	0	0	0	0	0	1	12	12	0	12
Totals	2-2	0	0	0	0	0	1	12	12	0	12

2018 G	AME-	BY-G	AME					
Opponent	Att.	Yds.	TD	Long	Rec.	Yds.	TD	Long
vs. UIW	0	0	0	0	1	12	0	12
at Baylor	0	0	0	0	0	0	0	0
Totals	0	0	0	0	1	12	0	12



39 RASHAD

WISDOM

SAFETY

5-10 • 205 • Freshman - HS Converse, Texas

CAREER STATISTICS Year Pos. G-GS Tackles Sacks-Yds. TFL-Yds. FF FR PBU QBH 2019 S 2-2 5 0-0 1.0-4 0 0 0 0 Totals 2-2 5 0-0 1.0-4 0 0 0 0

2019 GAME-I	BY-GAM	E					
Opponent	Tackles	Sacks	TFL-Y	FC	PBU	Int.	QBH
vs. UIW	2	0-0	1.0-4	0	0	0	0
at Baylor	3	1.0-2	1.0-2	0	0	0	1
Totals	-	102	206	•		•	1



6-4 • 225 • Freshman - RS Wimberley, Texas

CAREER STATISTICS

Year	G-GS	Rush	Yds	TD	Comp.	Att.	Int.	Pct.	Yds.	TD	Long
2018	4-3	9	-20	0	26	58	0	44.8	241	1	36
2019	0-0	0	0	0	0	0	0	0	0	0	0
Totals	4-3	9	-20	0	26	58	0	44.8	241	1	36

2019 GAME-BY-GAME

Opponent	Comp AttInt.	Yds.	TD	Long	Rush	Yds.	TD	Long
vs. UIW	DNP							
at Baylor	DNP							
Totals	0-0-0	0	0	0	0	0	0	0

2018 GAME-BY-GAME Comp.-Att.-Int. Opponent Yds. TD Long Rush Yds. TD Long vs. LA Tech 2-2-0 10 0 6 0 6 6 at Southern Miss 12-27-0 117 1 27 7 -28 6 0 at UAB 11-26-0 109 0 36 1 2 0 2 at Marshall 1-3-0 5 0 0 0 5 0 0 Totals 26-58-0 241 1 36 9 -20 0 6





5-10 • 190 • Senior - 3L Pearland, Texas

CA	CAREER STATISTICS													
Year	G-GS	Att.	Yds.	Avg.	TD	LG	Rec.	Yds.	Avg.	TD	LG			
2015	11-0	2	9	4.5	0	5	2	10	5.0	0	10			
2016	10-0	2	1	0.5	0	2	0	0	0	0	0			
2017	11-0	17	127	7.5	1	71	2	16	8.0	0	11			
2019	2-0	0	0	0	0	0	0	0	0	0	0			
Totals	34-0	21	137	6.5	1	71	4	26	6.5	0	11			

			2	019	GA	ME-	BY	GA	ME				
Opponent	Att	Yds	TD	Rec	Yds	TD	Lg	KR	Yds	TD	PR	Yds	TD
vs. UIW	0	0	0	0	0	0	0	0	0	0	0	0	0
at Baylor	0	0	0	0	0	0	0	2	37	0	0	0	0
Totals	0	0	0	0	0	0	0	2	27	0	0	0	0

2017 GAME-BY-GAME													
Opponent	Att	Yds	TD	Rec	Yds	TD	Lg	KR	Yds	TD	PR	Yds	TD
at Baylor	1	-2	0	0	0	0	0	2	25	0	0	0	0
vs. Southern	4	26	0	2	16	0	11	0	0	0	0	0	0
at TXST	1	71	1	0	0	0	0	1	19	0	0	0	0
vs. USM	0	0	0	0	0	0	0	1	46	0	0	0	0
at UNT	0	0	0	0	0	0	0	3	98	0	0	0	0
vs. Rice	0	0	0	0	0	0	0	1	15	0	0	0	0
at UTEP	0	0	0	0	0	0	0	0	0	0	0	0	0
at FIU	2	13	0	8	0	0	0	2	38	0	0	0	0
vs. UAB	1	10	0	10	0	0	0	2	38	0	0	0	0
vs. Marshall	4	7	0	3	0	0	0	0	0	0	0	0	0
at LA Tech	4	2	0	4	0	0	0	1	23	0	0	0	0
Totals	17	127	1	71	2	16	11	13	302	0	0	0	0

2016 GAME-BY-GAME

Opponent	Att	Yds	TD	Rec	Yds	TD	Lg	KR	Yds	TD	PR	Yds	TD
at Colo. St.	0	0	0	0	0	0	0	1	28	0	0	0	0
vs. Ariz. St.	0	0	0	0	0	0	0	1	34	0	0	0	0
at ODU	0	0	0	0	0	0	0	4	68	0	0	0	0
vs. USM	0	0	0	0	0	0	0	3	101	0	0	0	0
at Rice	0	0	0	0	0	0	0	1	21	0	0	0	0
vs. UTEP	0	0	0	0	0	0	0	3	59	0	0	0	0
at MT	1	0	0	0	0	0	0	0	0	0	0	0	0
at LA Tech	0	0	0	0	0	0	0	0	0	0	0	0	0
at TAMU	0	0	0	0	0	0	0	0	0	0	0	0	0
vs. Charlotte	1	1	0	0	0	0	0	0	0	0	0	0	0
Totals	2	1	0	2	0	0	0	13	311	0	0	0	0

2016 GAME-	BY-GAM	E					
Opponent	Tackles	Sacks	TFL-Y	FC	PBU	Int.	QBH
at Colorado State	0	0-0	0-0	0	0	0	0
vs. Arizona State	1	0-0	0-0	0	0	0	0
at Old Dominion	0	0-0	0-0	0	0	0	0
at Rice	1	0-0	0-0	0	0	0	0
vs. UTEP	1	0-0	0-0	0	0	0	0
vs. North Texas	2	0-0	0-0	0	0	0	0
at Middle Tenn.	0	0-0	0-0	0	0	0	0
at LA Tech	0	0-0	0-0	0	0	0	0
at Texas A&M	0	0-0	0-0	0	0	0	0
vs. Charlotte	0	0-0	0-0	0	0	0	0
at New Mexico	0	0-0	0-0	0	0	0	0
Totals	5	0-0	0-0	0	0	0	0

2015 GAME-BY-GAME Opponent Att Yds TD Rec Yds TD Lg KR Yds TD PR Yds TD at Arizona 0 0 0 0 0 0 0 5 96 0 0 0 0 vs. Kansas St. 0 0 0 0 0 0 0 4 71 0 0 0 0 at Okla. St. 0 0 0 0 0 0 0 5 112 0 0 0 0 vs. Colo. St. 0 0 0 0 0 0 0 4 76 0 0 0 0 at UTEP 0 0 0 1 0 0 0 0 0 0 0 0 0 vs. LA Tech 0 0 0 0 0 0 0 4 109 0 0 0 0 at USM 0 0 0 0 0 0 0 6 138 0 0 0 0 at UNT 0 0 0 0 0 0 0 5 99 0 0 0 0 vs. ODU 0 0 0 0 0 0 0 1 25 0 0 0 0 at Charlotte 0 0 0 0 0 0 0 0 2 21 0 0 0 0 vs. MT 2 9 0 1 10 0 10 0 0 0 0 0 29 0 2 10 0 10 36 747 0 0 0 Totals 0



94 SOLOMON WISE

DEFENSIVE END

6-4 • 245 • Junior - 1L **Coppell, Texas**

CA	CAREER STATISTICS											
Year	Pos.	G-GS	Tackles	Sacks-Yds.	TFL-Yds.	FF	FR	PBU	QBH			
2016	DE	11-0	5	0-0	0-0	0	0	0	0			
2018	DE	4-0	5	0-0	2.0-2	0	0	0	0			
2019	DE	2-0	1	0-0	0-0	0	0	0	0			
Totals		17-0	11	0-0	2.0-2	0	0	0	0			

2019 GAME-BY-GAME										
Opponent	Tackles	Sacks	TFL-Y	FC	PBU	Int.	QBH			
vs. UIW	1	0-0	0-0	0	0	0	0			
at Baylor	0	0-0	0-0	0	0	0	0			
Totals	1	0-0	0-0	0	0	0	0			

2018 GAME-BY-GAME

Opponent	Tackles	Sacks	TFL-Y	FC	PBU	Int.	QBH
at Arizona State	2	0-0	1.0-1	0	0	0	0
at Kansas State	3	0-0	1.0-1	0	0	0	0
at Southern Miss	0	0-0	0-0	0	0	0	0
vs. North Texas	0	0-0	0-0	0	0	0	0
Totals	5	0-0	2.0-2	0	0	0	0





3

WIDE RECEIVER

6-5 • 210 • Sophomore - 1L Fort Worth, Texas

CAREER STATISTICS

Year	G-GS	Att.	Yds.	Avg.	TD	LG	Rec.	Yds.	Avg.	TD	LG
2018	12-3	0	0	0	0	0	15	158	10.5	1	33
2019	2-1	0	0	0	0	0	2	17	8.5	0	10
Totals	13-4	0	0	0	0	0	17	175	10.3	1	33

2019 GAME-BY-GAME

	Att.	Yds.	TD	Long	Rec.	Yds.	TD	Long
-								
vs. UIW	0	0	0	0	1	10	0	10
at Baylor	0	0	0	0	1	7	0	7
Totals	0	0	0	0	2	17	0	10

2018 GAME-BY-GAME											
Opponent	Att.	Yds.	TD	Long	Rec.	Yds.	TD	Long			
at Ariz. St.	0	0	0	0	3	51	0	33			
vs. Baylor	0	0	0	0	1	7	0	7			
at Kansas St.	0	0	0	0	1	6	0	6			
vs. TXST	0	0	0	0	2	8	0	4			
vs. UTEP	0	0	0	0	0	0	0	0			
at Rice	0	0	0	0	1	23	0	23			
vs. LA Tech	0	0	0	0	2	20	0	15			
at USM	0	0	0	0	0	0	0	0			
at UAB	0	0	0	0	0	0	0	0			
vs. FIU	0	0	0	0	2	10	0	7			
at Marshall	0	0	0	0	0	0	0	0			
vs. UNT	0	0	0	0	3	33	1	15			
Totals	0	0	0	0	15	158	1	33			

« 2019 UTSA ROADRUNNERS FOOTBALL GAME NOTES »

28

«2019 UTSA STATISTICS»

SCHEDULE/RESULTS									
Date	_Opponent	Result	Score	Record	Time	Attend			
Aug. 31	_UİŴ	W	35-7	1-0	3:14	26787			
Sept. 7	_at Baylor	L	4-63	1-1	3:16	40274			

*Conference USA game

OPP
70 35.0 7
35.0
/
39 15
15
18
6
396
6 396 329 33 33
33
27
6.7 198.0
198.0
5
359
5 359 31-56-1
6.4
6.4 11.6 179.5 755 115 612 377.5 6121 383 226 20.2 27.7 13.0
4
755
115
6.6
377.5
6-121
3-83
2-26
20.2
13.0
1.0
11-105
13.0 1-0 11-105 52.5 9-346 38.4 37.0 12-735 61.2
0216
/-040
37.0
07.0
12700
01.2
61.2 61.2 41.5 24:14
24.14
6/19 32%
32/0
0/3
0/3 0% 4-12
4-12
0
10
0-0
0-0
(6-6) 100%
(6-6) 100%
(10-10) 100%
40,274
1/40,274
7_

RECORD BREAKDOWN

Overall	1-1
Conference USA Non-conference	
Home	
Day Night	1-1
Indoor	1-0
Outdoor	
Artificial surface Natural grass	
Win coin toss Lose coin toss	
Televised	1-1
Score first Opponent scores first	
Leading after 1st quarter Trailing after 1st quarter Tied after 1st quarter	0-1
Leading at half Trailing at half Tied at half	0-1
Leading after 3rd quarter Trailing after 3rd quarter Tied after 3rd quarter	0-1

SCORE	BY	' QUA	ARTERS	
_				_

	<u>1 st</u>	<u>2nd</u>	<u>3rd</u>	<u>4th</u>	<u>Total</u>
UTSA	7	14	14	14	49
Opponents	14	28	14	14	70



«2019 UTSA INDIVIDUAL STATISTICS »

RUSHING

Player	G	Att	Gain	Loss	Net	Avg	TD	Long	Avg/G
Sincere McCormick_	_ 2_	24	174	13	161	6.7	_ 2_	54	80.5
Frank Harris	2	24	_ 151 _	25	_126_	5.2 _	_0_	24	63.0
Brenden Brady	_ 2	13_	58	4	_ 54 _	4.2	_1_	13_	27.0
B.J. Daniels	_ 2	7	45	0		6.4 _	_0_	18_	22.5
Deven Boston	_ 2	9	44	0	_ 44 _	4.9	_1_	13_	22.0
Lowell Narcisse	2	5	20	0	20	4.0	0	5	10.0
Total	_ 2_	83	492	44	_448_	5.4	_ 4 _	54	224.0
Opponents	_ 2_	59	429	33	396	6.7	5	61	198.0

PASSING

Player	G_	Effic	_Cmp-Att-Int_	Pct	_Yds _	_TD_	_ Lng_	_Avg/G
Frank Harris	2_	_126.69_	43-60-1	_71.7_	_ 299 _	_ 3 _	_36_	_149.5
Lowell Narcisse	2_	_ 45.93 _	2-6-0	_33.3_	_ 9 _	_ 0 _	_ 6 _	4.5
Cordale Grundy	1_	-200.00	0-1-1	0.0	0	0	0	0.0
Total	2_	_114.59_	45-67-2	_ 67.2 _	_ 308 _	3	36 _	_ 154.0
Opponents	_ 2_	_129.21_	31-56-1	_ 55.4 _	_ 359 _	_ 4_	_45_	_ 179.5

RECEIVING

Player	_G	No	Yds	Avg	_TD	_Long	Avg/G
Blaze Moorhead	_ 2	7	38	5.4	_ 0 _	10	19.0
Carlos Strickland II	_ 2	6	37	6.2	_ 1 _	_ 16	18.5
Tykee Ogle-Kellogg_	_ 2	5	51	10.2 _	_ 1 _	_ 36	25.5
Brenden Brady	_ 2	5	47	9.4	_ 0 _	_ 22	23.5
Sincere McCormick_	_ 2	5	18	3.6	_ 0 _	8	9.0
Sheldon Jones	_ 2	4	18	4.5	_ 0 _	5	9.0
Gavin Sharp	_ 2	3	18	6.0	_ 1 _	_ 10	9.0
Joshua Cephus	_ 2	2	23	11.5 _	_ 0 _	_ 17	11.5
Tariq Woolen	_ 2	2	17	8.5	_ 0 _	_ 10	8.5
Zakhari Franklin	_ 2	2	13	6.5	_ 0 _	7	6.5
Leroy Watson	_ 2	1	12	12.0 _	_ 0 _	_ 12	6.0
Kirk Johnson Jr	_ 2	1	7	7.0	_ 0 _	7	3.5
Deven Boston	_ 2	1	6	6.0	_ 0 _	6	3.0
Dywan Griffin	_2	1	3	3.0	_ 0	3	1.5
Total	_ 2	45	308	6.8	_ 3 _	36	154.0
Opponents	_ 2	31	359	11.6 _	_ 4 _	_ 45	179.5

TOTAL OFFENSE

Player	G	Plays	_Rush _	_Pass_	_ Total _ Av	g/G
Frank Harris	_2_	84	_ 126 _	_299_	_42521	2.5
Sincere McCormick	2	24	_ 161 _	0	_16180	0.5
Brenden Brady	2	13	54	0	_ 54 _ 27	7.0
B.J. Daniels	2	7	45	0	4522	2.5
Deven Boston	2	9	44	0	4422	2.0
Total	2	150	_ 448 _	_ 308_	_756 _ 37	8.0
Opponents	2	115	_ 396 _	_359_	_755 _37	7.5

PUNT RETURNS

Player	No	Yds _	Avg	TD _	_ Long
Kirk Johnson Jr.	4	13	3.2	0	10
Total	4	13	3.2	_ 0 _	10
Opponents	3	83	27.7 _	_1_	73

KICK RETURNS

Player	No	Yds _	Avg	TD _	_ Long
Brett Winnegan	2	37	18.5	0	19
Total	2	37	18.5	_ 0 _	19
Opponents	6	121	20.2 _	_0_	26

INTERCEPTIONS

Player	No	Yds	Avg	TD	Long
SaVion Harris	1	0	0.0	0	0
Total	1	0	0.0	0	0
Opponents	2	26	13.0	0	20

ALL-PURPOSE

Player	G	Rush	Rec	PR		IR	Tot	Avg/G
Sincere McCormick	2 _	161	18	0	0	_0_	179 _	89.5
Frank Harris	2 _	126	0	0	0	_0_	126 _	63.0
Brenden Brady	2_	54	47	0	0	_0_	101 _	50.5
Tykee Ogle-Kellogg	2_	0	51	0	0	_0_	51	25.5
Deven Boston	2	44	6	0	0	0	50	25.0
Total	2_	448	308	13 _	37	0	806	403.0
Opponents	2_	396	359	83 _	_ 121 _	_ 26 _	985	492.5

SCORING

					PATs		1		
Player	TD	FGs	Kick	_Rush _	Rcv	Pass	_DXP	Saf	Points
Sincere McCormick	2	0-0	0-0	0-0	0	0-0	0	0	12
Hunter Duplessis	0	0-0	7-7 _	_ 0-0 _	0	0-0	0	_ 0_	7
Gavin Sharp	1	0-0	0-0	_ 0-0 _	0	0-0	0	_ 0_	6
Carlos Strickland II	1	0-0	0-0	0-0	0	0-0	0	_ 0_	6
Deven Boston	1	0-0	0-0	0-0	0	0-0	0	_ 0_	6
Tykee Ogle-Kellogg	1	0-0	0-0	_ 0-0 _	0	0-0	0	_ 0_	6
Brenden Brady	1	0-0	0-0	0-0	0	0-0	0	0	6
Total	7	0-0	7-7	_ 0-0	0	0-0	0	_ 0_	_ 49
Opponents	10	0-0	10-10	0-0	0	0-0	0	0	70

PUNTING

Player	No	Yds	AvgLon	g_TBFC	120	50+_	Blkd
Lucas Dean	11	454	41.3	560	43	2	0
Total	11	454	41.3	560	43	2	0
Opponents	9	346	38.4	_ 510 _	_44	1_	0

KICKOFFS

Player	No	Yds	Avg	TB	OB	Retn	Net	YdLn
Matthew Cluck	9	502	55.8	1	0			
Total	9	502	55.8	1	0	121	39.6	25
Opponents	12	735	61.2	8	1	37	41.5	23

«2019 UTSA INDIVIDUAL STATISTICS»

				Sto	arters Sumr	mary					
Offense	QB	ТВ	WR (X)	WR (Z)	TE	TE	LT	LG	С	RG	RT
vs. UIW	Harris	McCormick	Woolen	Moorhead	Watson	Strickland	Shannon	Burford	Maka	Davis	Dunlop
<u>at Baylor</u>	Harris	McCormick	Cephus	Jones	Watson	Strickland	Shannon	Burford	Maka	Davis	 Dunlop
vs. Army											·
at North Texas											
at UTEP											
vs. UAB											
vs. Rice											
<u>at Texas A&M</u>											
at Old Dominion											
vs. Southern Miss											
<u>vs. Florida Atlantic</u>											
<u>at Louisiana Tech</u>											
Defense	DE	DT	DT	DE		ID Autoria	SS	ws	FS	СВ	СВ
Defense vs. UIW	Carter-McLin	Havnes	Baker	Banks	LB (MIKE) McFarland	LB (WILL) Martel	33 Wisdom	Harris	Austin III	Mayfield	Grady
			Baker Baker				Wisdom	Harris			
at Baylor	Carter-McLin	Haynes	Baker	Banks	McFarland	Martel	VVISCOM	Harris	Austin III	Mayfield	Grady
vs. Army											
at North Texas at UTEP											
vs. UAB											
vs. Rice											
at Texas A&M											
at Old Dominion											
vs. Southern Miss											
vs. Florida Atlantic											
at Louisiana Tech											

Team Game Captains

vs. UIW — Jarrod Carter-McLin, Frank Harris, Andrew Martel **at Baylor** — Eric Banks, Dominic Pastucci, Treyvion Shannon, Leroy Watson

	« 2019	UT	5 A	DI	FENS	SIVE	STA1	[]	T]	C S »			
			Tackles	5		Sacks	Pass Def	ense		Fumbles		Blkd	
## Player	GP-GS	Solo	_Ast _	Total	TFL-Yds	No-Yds	Int-Yds _	BU	Qbh	_ Rcv-Yds	_ FF _	Kick	_ Saf
6 SaVion Harris	s2	6	3	9	·		1-0	·	·	·		·	
25 _ Carl Austin III	2	5 _	3	8		·	·	·	·	·			
12 Andrew Mart	el2	3 _	4	8	1.0-2		·		1_	·		·	
42 Ladarian McF	arland2	3 _	3	6					2	·			
13 Jahmal Sam_	2	4	1	5						·	_ 1 _	·	
39 Rashad Wisd	om2_	3	2	5	2.0-6	1.0-2			1				
26 Corey Mayfie	ld Jr2	4	1	5	1.0-2			~		·			
28 _ Cassius Grad		4	1	5	1.0-1		·	2					
98 Lorenzo Dant	zler 2	3	2	5	3.0-16	2.0-14							
38 38 Tyler Mahnke	2	3	1	4	··								
32 Dadrian Taylo	or 2	4		4			·						
1 Kelechi Nwaa													
95 Jaylon Hayne		3		3		1.0-7			•				
46 _ Trevor Harma		1	2	3	1.0-1	·							
45 _ DeQuarius He			1	3	1.0-1								
90 _ Eric Banks	,		1			·		1					
92 King Newton		1	2	3									
91 Jarrod Carter-		2		2				. –					
99 Baylen Baker		1	1	2									
41 _ De'Marco Gu		2		2									
76 Kevin Nelson	,	1		1									
50 Brandon Matt		1		1									
49 Trumane Bell		1		1	1.0-4				2				
47 Jarrett Preston		1		1									
17 Vance Vallair			1	1									
21 Ken Robinson		1		1									
59 _ Clarence Hicl		1		1									
37 Myles Benning		1		1									
94 _ Solomon Wis		1		1									
24 _ Deven Boston		1		1									
61 Kevin Davis	2	1		1			^						
Total	2	68	30	98	12-40	5-24	1-0	5	10		1		
Opponents	2	78	74	152	12.0-35	4-12	2-26	4		1-0			

«2019 UTSA GAME-BY-GAME STATISTICS»

OFFENSE

••••			RUSHI	NG			RECEIV	ING		PA	SSING			K	CK RET	URN	S	P	JNT RE	TURN	S	Total
Date	Opponent	_No	_Yds _	_TD	Lg_	_ No	_Yds _	_TD	Lg _	_Cmp-Att-Int_	_ Yds_	TD _	_Lg _	_ No _	_Yds _	_TD	_ Lg_	No_	_Yds _	_TD _	_ Lg_	Off
Aug. 31	UŴ	_ 47	_284_	_ 2 _	_47	_ 28 _	_206_	_ 3_	_36_	28-37-2	_ 206 _	_ 3_	36_	0	0	_ 0_	_0_	3 _	_ 11 _	_ 0 _	_ 10 _	490
Sept. 7	at Baylor	36	164	_ 2	54	17	102	0	17	17-30-0	102	0	17	2	37	0	19	1	2	0	0	266
	Totals	_ 83_	_448_	_ 4_	54 _	_45 _	_308 _	_ 3_	36 _	45-67-2	_ 308_	3	_36 _	2_	_ 37_	_ 0_	_ 19_	4 _	_ 13 _	_ 0	_ 10_	756

Games: 2 Avg/rush: 5.4 Avg/catch: 6.8 Pass effic: 114.59 KR avg: 18.5 PR avg: 3.2 All purpose avg/game: 403.0 Total offense avg/gm: 378.0

DEFENSE

		TA	CKLES		SACKS	FU	JMBLES		Pass		Blkd	Kicks	XPT	S	OFF	
DateOpponent	Solo	_ Ast _	_ Total_	TFL-Yds	_ No-Yds _	FF _	FR-Yds	Int-Yds	_ QBH_ I	Brk	_ Kick _	_ Made-Att	Run	Rcv	Saf T	/O Pts
Aug. 31 _UW	30	_ 18 _	48	7.0-31	4.0-22	0 _	0-0	1-0	7	3	_ 0	5-5	0	_0_	_0	35
Sept. 7at Baylor	38	12	50	5.0-9	1.0-2	1	0-0	0-0	3	2	0	2-2	0	_0	_0	14
Totals	68	30	98	12.0-40	5.0-24	1_	0-0	1-0	10	5	0	7-7	0	_0_	_0	49

SPECIAL TEAMS

				PUI	NTING					FIELD	GOALS				KICKOFFS		
DateOpponent	No _	Yds	Avg	Long_	Blkd_	_ TB_	FC_	50+_	120	Att-Made_	_Long _I	3lkd	No	Yds	Avg	TB	OB
Aug. 31 _UIW	3	_ 110 _	36.7	48	0	0_	2 _	0	2	0-0	0	0	6	312	52.0	_0_	0
Sept. 7 at Baylor	8	344	43.0	56	0	0	2	2	1	0-0	0	0	3	190	63.3	1	0
Totals	_ 11_	_ 454 _	41.3	56	0	0_	4	2_	3	0-0	0	0	9	502	55.8	_1_	_0

RED ZONE

		Times	Times	Total		Rush	Pass	FGs		Faile	d to sco	re inside F	RΖ	
DateOpponent	Sco	re In RZ	_ Scored _	Pts	TDs	TDs	TDs	Made	FGA	Downs_	Int _	_ Fumb _	Half_	Game
Aug. 31 _UIWV	N 35	74_	4	28	4	2	2	0	00	00	00	0	00	00
Sept. 7 at Baylor	L14-	63 1	1	7	1	1	0	0	0	0	0	0	0	0
Totals - 5 of 5 (100.0%)		5_	5	35	5	3	2	0	0	00	0	0	0	0

«2019 OPPONENTS GAME-BY-GAME STATISTICS»

			RUSH	ING			RECEIV	ING		PA	SSING			KI	CK RE	TURNS	5	PL	JNT RE	TURNS		Total
Date	Opponent	_No.	Yds _	_TD	Lg	_ No	_Yds _	_TD	Lg _	_Cmp-Att-Int_	Yds_	TD _	_Lg _	_ No _	_Yds	TD	Lg_	_No_	Yds	_TD I	Lg	Off
Aug. 31	UŴ	_20_	28 _	_ 0 _	_15	_ 15 _	_181_	_ 1_	45_	15-33-1	181	_ 1_	45 _	4	_ 70 _	_ 0_	26	_ 0 _	_0	0	0	209
Sept. 7	at Baylor	_ 39_	368_	_ 5	_61	_ 16 _	_178_	_ 3_	30_	16-23-0	178 _	3	_ 30 _	_ 2_	_ 51 _	_ 0_	_ 26 _	_ 3 _	_ 83 _	_ 1 7	73	546
	UTSA	_ 83_	448_	_ 4_	54	45 _	_308 _	_ 3_	36 _	45-67-2	308_	3	_36 _	2	_ 37_	_ 0_	19_	4	_ 13 _	_ 0 '	10	756

Games: 2 Avg/rush: 6.7 Avg/catch: 11.6 Pass effic: 129.21 KR avg: 20.2 PR avg: 27.7 All purpose avg/game: 492.5 Total offense avg/gm: 377.5

DEFENSE

OFFENSE

		TA	CKLES		SACKS	FU	JMBLES		Pass	Blkd	Kicks	XPTS	OFF
DateOpponent	Solo	_ Ast _	_ Total_	TFL-Yds	_ No-Yds _	FF _	FR-Yds	Int-Yds	_ QBH_ Brk	Kick _	_ Made-Att_	RunRcv	_Saf T/O Pts
Aug. 31 _UW	49	_ 42 _	91	7.0-19	1.0-2	0_	0-0	2-26	20_	0	1-1	00	_07
Sept. 7at Baylor	29	_ 32 _	61	5.0-16	3.0-10	0 _	1-0	0-0	63_	0	9-9	00	_ 063
UTSA	68	_ 30 _	98	12.0-40	5.0-24	1_	0-0	1-0	10 5 _	0	7-7	00_	_ 0 49

SPECIAL TEAMS

				PUN	ITING					FIELD	GOALS			KICKOFFS	
DateOpponent	No _	_ Yds_	Avg	_ Long_	Blkd_	_ TB	FC_	50+_	120	Att-Made_	_Long _Blkd	No	Yds	Avg	_TB _OB
Aug. 31 _UIW	6	_ 215 _	35.8	48	0	_0_	2 _	0	3	0-0	00	2	89	_ 44.5 _	_01
Sept. 7at Baylor	3	_ 131 _	43.7	51	0	_0_	2 _	1	1	0-0	00	10	646	_ 64.6 _	_ 8
UTSA	11_	_ 454 _	41.3	56	0	0	4_	2_	3	0-0	00	9	502	55.8	_10

RED ZONE

		Times	Times	Total		Rush	Pass	FGs		Faile	d to sco	ore inside F	Z	
DateOpponent	Score	In RZ	_ Scored _	Pts	TDs	TDs	TDs	Made	FGA	Downs_	Int _	Fumb _	Half _	Game
Aug. 31 _UW	W 35-7	1	1	7	1	00	1	0	00	0	0	0	0	0
Sept. 7at Baylor	L14-63	35_	5	35	5	4	1	0	0	0	0	0	0	0
Totals - 6 of 6 (100.0%)		6	6	42	6	4	2	0	0	0	0	0	0	0

«2019 UTSA/OPPONENTS SUPERLATIVES »

INDIVIDUAL

Rushes	15	Frank Harris vs UIW (Aug. 31)
Yards Rushing		
TD Rushes		Brenden Brady vs UIW (Aug. 31)
		Deven Boston vs UIW (Aug. 31)
Long Rush	47	
Pass attempts	36	Frank Harris vs UIW (Aug. 31)
Pass completions		Frank Harris vs UIW (Aug. 31)
Yards Passing	206	Frank Harris vs UIW (Aug. 31)
TD Passes	3	Frank Harris vs UIW (Aug. 31)
Long Pass	36	Frank Harris vs UIW (Aug. 31)
Receptions		
		Sincere McCormick vs UIW (Aug. 31)
Yards Receiving	47	
TD Receptions	1	Tykee Ogle-Kellogg vs UIW (Aug. 31)
· · · · · · · · · · · · · · · · · · ·		Ćarlos Štrickland II vs UIW (Aug. 31)
		Gavin Sharp vs UIW (Aug. 31)
Long Reception	36	Tykee Ogle-Kellogg vs UIW (Aug. 31)
Field Goals	0	, , , , , , , , , , , , , , , , , , , ,
Long Field Goal	0	
Punts	8	Lucas Dean at Baylor (Sept. 7)
Punting Avg	43.0	Lucas Dean at Baylor (Sept. 7)
Long Punt	56	Lucas Dean at Baylor (Sept. /))
Punts inside 20	2	Lucas Dean vs UIW (Aug. 31)
Long Punt Return	10	Kirk Johnson Jr. vs UIW (Aug. 31)
Long Kickoff Return	19	Brett Winnegan at Baylor (Sept. 7)
Tackles	6	Carl Austin III at Baylor (Sept. 7)
Sacks	2.0	Lorenzo Dantzler vs UIW (Aug. 31)
Tackles For Loss	2.0	Lorenzo Dantzler vs UIW (Aug. 31)
Interceptions	11	SaVion Harris vs UIW (Aug. 31)

TEAM

Rushes	47	vs UIW (Aug. 31)
Yards Rushing	284	vs UIW (Aug. 31)
Yards Per Rush	6.0	vs UIW (Aug. 31)
TD Rushes	2	vs UIW (Aug. 31)
Pass attempts	37	vs UIW (Aug. 31)
Pass completions	28	vs UIW (Aug. 31)
Yards Passing	206	vs UIW (Aug. 31)
Yards Per Pass	5.6	vs UIW (Aug. 31)
TD Passes	3	vs UIW (Aug. 31)
Total Plays	84	vs UIW (Aug. 31)
Total Offense	490	vs UIW (Aug. 31)
Yards Per Play	5.8	vs UIW (Aug. 31)
Points	35	vs UIW (Aug. 31)
Sacks By		vs UIW (Aug. 31)
First Downs	28	vs UIW (Aug. 31)
Penalties	13	vs UIW (Aug. 31)
Penalty Yards	145	vs UIW (Aug. 31)
Turnovers		vs UIW (Aug. 31)
Interceptions By	1	vs UIW (Aug. 31)
Punts	8	at Baylor (Sept. 7)
Punting Avg	43.0	at Baylor (Sept. 7)
Long Punt	56	at Baylor (Sept. 7)
Punts inside 20		vs UIW (Aug. 31)
Long Punt Return	10	vs UIW (Aug. 31)

OPPONENT INDIVIDUAL

Rushes	9	Lovett,John, Baylor (Sept. 7)
Yards Rushing	93	Bohanon,Gerry, Baylor (Sept. 7)
TD Rushes	1	Bohanon,Gerry, Baylor (Sept. 7)
		Brewer, Charlie, Baylor (Sept. 7)
		Hasty,JaMycal, Baylor (Sept. 7)
		Platt,Chris, Baylor (Sept. 7)
		Jones,Qualan, Baylor (Sept. 7)
Long Rush	61	Jones,Qualan, Baylor (Sept. 7)
Pass attempts	31	Copeland,Jon, UIW (Aug. 31)
Pass completions	15	
Yards Passing	181	Copeland,Jon, UIW (Aug. 31)
		Brewer, Charlie, Baylor (Sep 07, 2019)
		Copeland, Jon UIW (Aug. 31)
Receptions		
Yards Receiving	101	Mims,Denzel, Baylor (Sept. 7)
		Mims, Denzel, Baylor (Sept. 7)
Long Reception	45	Campbell,Jaelin, UIW (Aug. 31)
Field Goals		
Long Field Goal	0	
Punts	6	Balcomb,David, UIW (Aug. 31)
Punting Avg	43.7	Power,Issac, Baylor (Sept. 7)
Long Punt		
Punts inside 20	3	Balcomb, David, UIW (Aug. 31)
Long Punt Return	73	Arnold,Grayland, Baylor (Sept. 7)
Long Kickoff Return		
		Lovett, John, Baylor (Sept. 7)
Tackles	8	
Sacks	1.5	Johnston,Clay, Baylor (Sept. 7)
Tackles For Loss	3.0	Anyaleb,Kelechi, UIW (Aug. 31)
Interceptions	1	
		Preston, Ashotn, UIW (Aug. 31)

OPPONENT TEAM

Rushes	39	Baylor (Sept. 7)
Yards Rushing	368	
Yards Per Rush	9.4	Baylor (Sept. 7)
TD Rushes		Baylor (Sept. 7))
Pass attempts	33	UIW (Aug. 31)
Pass completions	16	
Yards Passing	181	UIW (Aug. 31)
Yards Per Pass	7.7	Baylor (Sept. 7)
TD Passes	3	
Total Plays	62	Baylor (Sept. 7)
	546	Baylor (Sept. 7)
Yards Per Play	8.8	Baylor (Sept. 7)
Points	63	Baylor (Sept. 7)
Sacks By	3	Baylor (Sept. 7)
First Downs	25	Baylor (Sept. 7)
Penalties	6	Baylor (Sept. 7)
Penalty Yards	55	UIW (Aug. 31)
Turnovers	1	UIW (Aug. 31)
	2	
Punts	6	UIW (Aug. 31)
	43.7	Baylor (Sept. 7)
Long Punt	51	Baylor (Sept. 7)
Punts inside 20	3	UIW (Aug. 31)
Long Punt Return	73	Baylor (Sept. 7)

«2019 UTSA MISCELLANEOUS STATISTICS»

2019 LONG PLAY CHART

Yards	Туре	Player	Opponent
54*	Rush	Sincere McCormick	Baylor
47	Rush	Sincere McCormick	ÚW
36*	Pass	Tykee Ogle-Kellogg from Frank Harris	UIW
24	Rush	Frank Harris	UIW
22	Pass	Brenden Brady from Frank Harris	UIW

* touchdown scored on play

Dlaw

LONG PLAYS BY THE NUMBERS

Long Plays By Yards	No.	TD
90-99	0	0
80-89	0	0
70-79	0	0
60-69	0	0
50-59	1	1
40-49	1	0
30-39	1	1
20-29	2	0
Long Plays By Type	No.	TD
<u>Long Plays By Type</u> Rushing	No. 3	<u>TD</u>
Rushing	3	
Rushing Passing	3 2	1
Rushing Passing Punt returns	3 2 0	1 1 0
Rushing Passing Punt returns Kick returns	3 2 0 0	1 1 0 0

LONG PLAYS BY PLAYER

Player	No.	TD	R	Р	KR	PR	IR	FR
Sincere McCormick	2	1	2	0	0	0	0	0
Tykee Ogle-Kellogg	1	1	0	1	0	0	0	0
Frank Harris	1	0	1	0	0	0	0	0
Brenden Brady	1	0	1	0	0	0	0	0
TOTAL	4	2	3	2	0	0	0	0

LONGEST PLAYS

Rushing54Sincere McCormick at Baylor (9/7/19)

Rushing Touchdown54Sincere McCormick at Baylor (9/7/19)

Passing36Tykee Ogle-Kellogg from Frank Harris vs. UIW (8/31/19)

 Passing Touchdown

 36
 Tykee Ogle-Kellogg from Frank Harris vs. UIW (8/31/19)

Punt Return 10 Kirk Johnson Jr. vs. UIW (8/31/19)

Kick Return19Brett Winnegan vs. Baylor (9/7/19)

Interception Return 0 SaVion Harris vs. UIW (8/31/19)

Fumble Return

Punt56Lucas Dean at Baylor (9/7/19)

Field Goal

«2019 GAME RECAPS»

Saturday, Aug. 31, 2019 UTSA 35, UIW 7 San Antonio (Alamodome)

SAN ANTONIO — Making his first career start, quarterback Frank Harris passed for 206 yards and three touchdowns and ran for 123 yards, while UTSA held UIW to 209 yards of offense in a 35-7 victory in the Hometown Showdown presented by H-E-B on Saturday before 26,787 fans at the Alamodome.

The sophomore left-hander completed his first 13 passes — a school record for a debut — and finished 28 of 36 through the air in helping the Roadrunners improve to 7-2 all-time in season openers, including a perfect 3-0 at home. The Schertz Clemens High School product also set a new standard for rushing yards by a quarterback, eclipsing the previous mark of 102 set by Eric Soza in UTSA's inaugural game on Sept. 3, 2011.

Meanwhile, the defense created havoc all night long in limiting the Cardinals (0-1) to 209 total yards, including just 28 on the ground. UIW did not convert a third down in 10 tries and UTSA sacked quarterback Jon Copeland four times, including two by junior defensive end Lorenzo Dantzler.

Dantzler and SaVion Harris led a quintet of players who recorded four tackles, joining Cassius Grady, Andrew Martel and Dadrian Taylor. Harris, a junior safety, also had an interception and Grady, a senior cornerback, posted a pair of pass breakups and a tackle for loss.

for loss.						
Attendance: 26	,787	1	2	3	4	Final
UIW (0-1, 0-0 S	outhland)	0	7	0	0	7
UTSA (1-0, 0-0	C-USA)	7	14	7	7	35
	SCORING SUMMARY					
1st 09:18	Carlos Strickle	· · ·		RIS, Frank	DUPLESSIS	·
	5 plays, 40 y		4			0-7
2nd 14:27	Brenden Brad				DUPLESSIS	·
	14 plays, 78	·				0-14
2nd 12:12	King, Ameer			d,Jon	Mohr,Ca	
0 1 07 00	5 plays 75 ye		0		B. 181 50.010	7-14
2nd 07:38	Deven Boston				DUPLESSIS	
a 1 00 0/	10 plays 65 y				DUDIECCIC	7-21
3rd 09:26	Gavin Sharp	<i>,</i> ,		rank	DUPLESSIS	
4th 09:53	7 plays 59 yc Tykee Ogle-Ko				DUPLESSIS	7-28
4m 09:55	7 plays 91 yc			Ακκιο, ггапк	DUPLESSIS	7-35
			,	uw	UTSA	7-55
	. , ,			UIW	<u>UTSA</u> 28	7-33
	RST DOWNS				UTSA 28 47-284	
R	. , ,			14	28	
RI P/	RST DOWNS			14 20-28	28 47-284	1
RI P/ P/	RST DOWNS USHES-YARDS (NET) ASSING YDS (NET).))		14 20-28 181	28 47-284 206	1 2
RI P/ P/ T(RST DOWNS USHES-YARDS (NET) ASSING YDS (NET). ASSES ATT-COMP-IN	III		14 20-28 181 33-15-1	28 47-284 206 37-28-2	1 2
RI P/ P/ T(FI	RST DOWNS USHES-YARDS (NET) ASSING YDS (NET). ASSES ATT-COMP-IN DTAL OFFENSE PLA	I IT YS-YARDS RDS		14 20-28 181 33-15-1 53-209	28 47-284 206 37-28-2 84-490	1 2
RI PJ TT FI PI	IRST DOWNS USHES-YARDS (NET) ASSING YDS (NET). ASSES ATT-COMP-IN OTAL OFFENSE PLAY UMBLE RETURNS-YA	I IT YS-YARDS RDS SS		14 20-28 181 33-15-1 53-209 0-0	28 47-284 206 37-28-2 84-490 0-0	1 2
RI PJ TT FI PI K	RST DOWNS USHES-YARDS (NET). ASSING YDS (NET). ASSES ATT-COMP-IN OTAL OFFENSE PLA' JMBLE RETURNS-YA UNT RETURNS-YARE	I IT YS-YARDS RDS SS ARDS		14 20-28 181 33-15-1 53-209 0-0 0-0	28 47-284 206 37-28-2 84-490 0-0 3-11	1 2
R P P T T F F F K K	RST DOWNS USHES-YARDS (NET) ASSING YDS (NET). ASSES ATT-COMPT DTAL OFFENSE PLA' JUNELE RETURNS-YA UNT RETURNS-YARD ICKOFF RETURNS-YA	IT YS-YARDS RDS SS ARDS RNS-YARDS		14 20-28 181 33-15-1 53-209 0-0 0-0 4-70	28 47-284 206 37-28-2 84-490 0-0 3-11 0-0	4 2 0
R P P T T F F F K N P I P I P I P	RST DOWNS USHES-YARDS (NET). ASSING YDS (NET). ASSES ATT-COMPT DTAL OFFENSE PLA' UNT RETURNS-YARD UNT RETURNS-YARD ICKOFF RETURNS-YA	IT YS-YARDS RDS SS ARDS RNS-YARDS G)		14 20-28 181 33-15-1 53-209 0-0 0-0 4-70 2-26	28 47-284 206 37-28-2 84-490 0-0 3-11 0-0 1-0	4 2 0
RI PJ TT FI PI K K II FI	RST DOWNS USHES-YARDS (NET). ASSING YDS (NET). ASSES ATT-COMPIN OTAL OFFENSE PLA' JUMBLE RETURNS-YARD UNT RETURNS-YARD ICKOFF RETURNS-YA NTERCEPTION RETU UNTS (NUMBER-AV(IT YS-YARDS RDS SS ARDS RINS-YARDS G)		14 20-28 181 33-15-1 53-209 0-0 0-0 4-70 2-26 6-35-8 0-0 5-55	28 47-284 206 37-28-2 84-490 0-0 3-11 0-0 1-0 3-36.7	1 2 0
R P P T T F F I I I P F F F F I P F	RST DOWNS USHES-YARDS (NET). ASSING YDS (NET). ASSES ATT-COMP.IN OTAL OFFENSE PLA" JUMBLE RETURNS-YA UNT RETURNS-YARE ICKOFF RETURNS-Y. NTERCEPTION RETU UNTS (NUMBER-AVG JMBLES-LOST	II YS-YARDS RDS ARDS ARDS RINS-YARDS G)		14 20-28 181 33-15-1 53-209 0-0 0-0 4-70 2-26 6-35.8 0-0	28 47-284 206 37-28-2 84-490 00 3-11 00 1-0 3-36.7 1-0 13-145 40:02	4 2 0
RI P/ TC FI PI K FI FI PI PI	RST DOWNS USHES-YARDS (NET). ASSING YDS (NET). ASSES ATT-COMP.IN OTAL OFFENSE PLA' UMBLE RETURNS-YA UNT RETURNS-YARE LICKOFF RETURNS-YA UTERCEPTION RETU UNTS (NUMBER-AYO UMBLES-LOST ENALTIES-YARDS	II YS-YARDS RDS SS ARDS RNS-YARDS GJ		14 20-28 181 33-15-1 53-209 0-0 0-0 4-70 2-26 6-35.8 0-0 5-55 19:58 0 OF 10	28 47-284 206 37-28-2 84-490 00 3-11 00 1-0 3-36.7 1-0 13-145 40:02 8 OF 1-	1 2 5 4
R P P T T F F K K I P F F F T T T	RST DOWNS USHES-YARDS (NET) ASSING YDS (NET). ASSES ATT-COMPI- JADEE RETURNS-YA UNT RETURNS-YA UNT RETURNS-YARE ICKOFF RETURNS-YA UNTS (NUMBER-AV/ UNBLES-LOST DSSESSION TIME HIRD-DOWN CON OURTH-DOWN CON	IT YS-YARDS RDS ARDS GJ J YERSIONS NVERSIONS		14 20-28 181 33-15-1 53-209 0-0 4-70 2-26 6-35.8 0-0 5-55 19:58 0 OF 10 0 OF 3	28 47-284 206 37-28-2 84-490 00 3-11 00 1-0 3-36.7 1-0 13-145 40:02 8 OF 1- 2 OF 3	1 2 5 4
R P P T T F F K I F F F F T F R R R	RST DOWNS USHES-YARDS (NET). ASSING YDS (NET). ASSES ATT-COMP.IN DTAL OFFENSE PLA". JUMBLE RETURNS-YA UNT RETURNS-YARD UNTS (NUMBER-AYC UMBLES-LOST ENALTIES-YARDS OSSESSION TIME HIRD-DOWN CONV	IT YS-YARDS RDS ARDS RNS-YARDS G) YERSIONS NVERSIONS CHANCES		14 20-28 181 33-15-1 53-209 0-0 0-0 4-70 2-26 6-35.8 0-0 5-55 19:58 0 OF 10	28 47-284 206 37-28-2 84-490 00 3-11 00 1-0 3-36.7 1-0 13-145 40:02 8 OF 1-	1 2 5 4

RUSHING: UIW - Kevin Brown 6-36-0, Keyondrick Phil 2-7-0, Ameer King 4-6-0, David Balcomb 1--4-0, Jon Gcopeland 7--17-0. UTSA - Frank Harris 15-129-0, Sincere McCormick - 12-74-0, B.J. Daniels - 6-42-0, Brenden Brady 7-31-1, Deven Boston 4-11-1, Lowell Narcisse 2-8-0. PASSING: UIW - Jon Copeland 15-31-1-181. UTSA - Frank Harris 28-36-1-206.

RECEIVING: UIW - Lamont Johnson 5-70-0, Ameer King 4-38-1, Kam Williams 4-25-0, Jaelin Campbell 1-45-0, Colby Anthony 1-3-0. UTSA - Brenden Brady 5-47-0, Sincere McCormick 5-18-0, Carlos Strickland 4-26-1, Blaze Moorhead 4-17-0, Gavin Sharp 3-18-1, Sheldon Jones 2-8-0, Tykee Ogle-Kellog 1-36-1, Leroy Watson 1-12-0, Tariq Woolen 1-10-0, Zahari Franklin 1-7-0, Kirk Johnson Jr. 1-7-0.

INTERCEPTIONS: UIW-Preston, Asshton 1-20; Covington, Kyle 1-6. UTSA-SaVion Harris 1-0.


FUMBLES: UIW-None. UTSA-Kirk Johnson Jr. 1-0.

at McLane S McCorr which totale from Conve time in his yard dash e scrimmage



WACO, Texas — Sincere McCormick rushed for 87 yards and two touchdowns but Baylor piled up 546 yards of offense in a 63-14 win over UTSA on Saturday afternoon at McLane Stadium.

McCormick led the Roadrunners (1-1) ground game, which totaled 164 yards on the day. The true freshman from Converse Judson High School scored for the first time in his young career on a 2-yard plunge late in the third quarter. He then broke loose up the middle for a 54yard dash early in the final stanza, the longest play from scrimmage by a Roadrunner since a 73-yard rush by Tyrell Clay against Rice on Oct. 21, 2017.



UTSA senior safety Carl Austin III registered a teamhigh six tackles, while SaVion Harris, LaDarian McFarland and Jahmal Sam all posted five stops apiece.

Atter	idance:	40, 274	1		_2	3	4	Final
UTSA	A (1-1, O	-0 C-USA)	0		0	7	7	14
Baylor (2-0, 0-0 Big12) 14 21			14	14	63			
SCORING SUMMARY								
l st	08:22		nzel 9 yd pass		ewer,C	harlie	Mayers,	John kick
			70 yards TOP 1	:23				0-7
	00:43		harlie 5 yd run				Mayers,	John kick
			79 yards TOP 3					0-14
2nd	09:27		nzel 30 yd pas		Brewer,	Charlie (Maye	ers,John kick),	
			72 yards, TOP					0-21
	07:09	Arnold,G	rayland 73 yd	punt re	turn		Mayers,	John kick 0-28
	01:30	Mims.De	nzel 26 yd pas	s from I	Brewer.(Charlie	Mayers	John kick
			75 yards TOP 4		,		,,	0-35
3rd	11:25	1 7 1	Gerry 3 yd run				Mayers,	John kick
		8 plays, 2	70 yards TOP 3	3:35			-	0-42
	06:11	Hasty, JaA	Aycal 1 yd run				Mayers,	John kick
			32 yards TOP 2					0-49
	00:03		AcCormick 2 ye				Hunter Dupl	essis kick
			79 yards TOP					7-49
4th	12:22		AcCormick 54 y				Hunter Dupl	
			65 yards TOP 1	:46				14-49
	08:30		s 15 yd run				Rauschenber	.
	05.00		16 yards TOP ():43				14-56
	05:33		alan 61 yd run 5 yards TOP 1	.07			Rauschenber	g,N. kick 14-63
		5 pidys d	5 yards TOP T	.37		UTSA	BU	14-05
		FIRST DOWNS				14	25	
		RUSHES-YARDS (36-164	39-36	8
		PASSING YDS (N				102	178	
		PASSES ATT-COM				30-17-0	23-16-	0
		TOTAL OFFENSE	PLAYS-YARDS			66-266	62-54	6
		FUMBLE RETURN	S-YARDS			0-0	0-0	
		PUNT RETURNS-Y	'ARDS			1-2	3-83	
		KICKOFF RETURN	S-YARDS			2-37	2-51	
		INTERCEPTION R		S		0-0	0-0	
		PUNTS (NUMBER				8-43.0	3-43.7	7
		FUMBLES-LOST				3-1	1-0	
		PENALTIES-YARD				7-58	6-50	
		POSSESSION TIA				31:31	28:29	
		THIRD-DOWN CO				7 OF 18	6 OF 9	
		FOURTH-DOWN RED-ZONE SCOR				2 OF 3 1-1	0 OF (5-5	5
		SACKS BY: NUM				1-1	3-10	
		JACKS DI. NUM	DEN-IANDO			1-2	5-10	
RUSH	IING: UI	SA-Sincere McCo	mick 12-87; D	even B	oston 5-	33; Brenden	Brady	

RUSHING: UTSA-Sincere McCormick 12-87; Deven Boston 5-33; Brenden Brady 6-26; Lowell Narcisse 3-12; B.J. Daniels 1-3; Frank Harris 9-3. Baylor-Bohanon,Gerry 7-93; Ebner,Trestan 4-76; Lovett,John 9-69; Jones,Qualan 2-63; Smith,Abram 3-21; Hasty,JaMycal 7-18; Platt,Chris 1-15; Brewer,Charlie 4-10; White,Jonah 1-2; Bullard,Koby 1-1. PASSING: UTSA-Frank Harris 15-24-0-93; Lowell Narcisse 2-6-0-9.

Baylor-Brewer, Charlie 12-16-0-163; Bohanon, Gerry 4-7-0-15. RECEIVING: UTSA-Tykee Ogle-Kellogg 4-15; Blaze Moorhead 3-21; Joshua Cephus 2-23; Carlos Strickland II 2-11; Sheldon Jones 2-10; Tariq Woolen 1-7; Zakhari Franklin 1-6; Deven Boston 1-6; Dywan Griffin 1-3. Baylor-Mims, Denzel 7-101; Sneed, R.J. 3-40; Hasty, JaMycal 2-8; Thornton, Tyquan 1-16; Lovett, John 1-13; Baucum, Davis 1-2; Platt, Chris 1-minus 2.

«MOVING UP THE CAREER CHARTS»

PASSING

Passing Touchdowns		
1 Dalton Sturm	49	2014-17
2 Eric Soza	46	2011-13
3 Tucker Carter	5	2012-14
Cordale Grundy	5	2018
5 Blake Bogenschutz	4	2014-15
Jared Johnson	4	2016
- Frank Harris	3	2019

Passing Yards		
1Eric Soza	6,952	2011-13
2. Dalton Sturm	5,768	2014-17
3 Tucker Carter	1,273	2012-14
4. Blake Bogenschutz	1,179	2014-15
5. Cordale Grundy	989	2018
Frank Harris	299	2019

RECEIVING

Receiving Touchdowns		
1 Kerry Thomas Jr	17 _	2014-17
2. David Morgan II	8	2011, '13-15
Josh Stewart	8	2016-17
4 Cole Hubble	6	2011-14
Kenny Bias	6	2011-15
Tykee Ogle-Kellog	4	2018-19

SPECIAL TEAMS

Kickoffs

<u>Kickotts</u>		
1 Daniel Portillo	179	2014-17
2 Sean lanno		
3 Josh Ward	38	2011-14
4. Hunter Duplessis	29	2017-18
5 Victor Falcon	15	2015
Matthew Cluck	9	2019
Touchbacks		
1 Daniel Portillo	62	2014-17
2. Sean lanno	49	2011-14
3 Josh Ward	29	2011-14
4. Victor Falcon	9	2015
5 Hunter Duplessis	7	2017-18
Matthew Cluck	1	2019
Kickoff Returns		
	64	2015-17, '19
1 Brett Winnegan (64-1397)		
	43	2011-14
I Brett Winnegan (64-1397) 2 Kam Jones (43-989)	43 44	2011-14 2016-18
IBrett Winnegan (64-1397) 2Kam Jones (43-989) 3Matt Guidry (44-1034)	43 44 39	2011-14 2016-18 2011-14
Brett Winnegan (64-1397) 2. Kam Jones (43-989) 3. Matt Guidry (44-1034) 4. Kenny Harrison (39-969)	43 44 39	2011-14 2016-18 2011-14
I Brett Winnegan (64-1397) 2 Kam Jones (43-989) 3 Matt Guidry (44-1034) 4 Kenny Harrison (39-969) 5 Derrick Dick (26-592)	43 44 39 26	2011-14 2016-18 2011-14
I Brett Winnegan (64-1397) 2 Kam Jones (43-989) 3 Matt Guidry (44-1034) 4 Kenny Harrison (39-969) 5 Derrick Dick (26-592) Kickoff Return Yards 1 Brett Winnegan	43 44 39 26	2011-14 2016-18 2011-14 2015 2015-17
IBrett Winnegan (64-1397) 2Kam Jones (43-989) 3Matt Guidry (44-1034) 4Kenny Harrison (39-969) 5Derrick Dick (26-592) Kickoff Return Yards 1Brett Winnegan 2Matt Guidry 3Kam Jones	43 39 26 1, 397 1,034 989	2011-14 2016-18 2011-14 2015 2015-17 2016-18 2011-14
IBrett Winnegan (64-1397) 2Kam Jones (43-989) 3Matt Guidry (44-1034) 4Kenny Harrison (39-969) 5Derrick Dick (26-592) Kickoff Return Yards 1Brett Winnegan 2Matt Guidry	43 39 26 1, 397 1,034 989	2011-14 2016-18 2011-14 2015 2015-17 2016-18 2011-14

Punts

1 Yannis Routsas	254	2015-18
2 Kristian Stern	172	2011-14
3 Josh Ward	61	2011-14
4. Lucas Dean	11	2019
5 Daniel Portillo	4	2012-17

Punt Returns

Kirk Johnson Jr	6	2017-19
5 Erik Brown	11	2011-12
4 Brady Jones	14	2015-17
3 Derrick Dick	16	2015
2. JaBryce Taylor	21	2015-16
1 Kenny Harrison	43	2011-14

DEFENSE مارام c Ear I

Tackles For Loss		
1 Marcus Davenport	38.0	2014-17
2 Kevin Strong Jr	26.5	2015-18
3 Jason Neill	23.5	_2011-12, '14-15
4 Josiah Tauaefa	22.5	2016-18
4 Nic Johnston	19.0	2011-14
Cody Rogers	19.0	2011-14
Eric Banks	17.0	2016-19

<u>Sacks</u>

1 Marcus Davenport	22.0	2014-17
2 Jason Neill	14.0 _20	11-12, '14-15
3 Josiah Tauaefa	11.5	2016-18
4. Cody Rogers	9.0	2011-14
5 Robert Singletary	8.5	2012-14
Lorenzo Dantzler	5.5	2017-19

Forced Fumbles

1 Triston Wade	8	2011-14
2 Nic Johnston	7	2011-14
3. Robert Singletary	6	2012-14
Marcus Davenport	6	2014-17
5 Eric Banks	4	2016-18

Fumble Recoveries

1. Triston Wade	6	2011-14
2. Nic Johnston	4	2011-14
La'Kel Bass	4	2015-17
Andrew Martel	4	2016-18
5 Crosby Adams III	3	2011-14
Brandon Reeves	3	2011-12
Marcellus Mack	3	2011-14

Interceptions

1Triston Wade	12	2011-14
2. Nate Gaines	8	2014-17
3 Michael Egwuagu	6	2012-16
Bennett Okotcha	6	2012-15
5 Crosby Adams III	4	2011-14
Nic Johnston	4	2011-14
Erik Brown	4	2011-12
Clayton Johnson	4	2017-18
Cassius Grady	4	2018

«LONGEST PLAYS / GAME SUPERLATIVES »

LONGEST PLAYS

Yards	Player	Play	TD	Opponent	Date
92	Jarveon Williams	Rush	N_	vs. Southern Miss	10/8/16
87	_Kam Jones	Kickoff Return	N_	at Florida Atlantic	9/27/14
85	_Jarveon Williams			vs. Colorado State	9/26/15
84	_Kenny Harrison	Kickoff Return	N_	at Georgia State	9/15/12
84	_Kam Jones	Rush	_Y _	at Tulsa	11/2/13
82	_Kenny Bias	Reception	_Y _	at New Mexico State	9/29/12
82	_Triston Wade	Interception Return	_Y _	at Tulsa	11/2/13
82	_Michael Egwuagu	Blocked FG Return	_Y _	at Louisiana Tech	_11/12/16
80	_Jalen Rhodes	Rush	_Y _	vs. Southern Miss	10/8/16
79	_Kenny Harrison	Punt Return	_Y _	vs. Texas State	_11/24/12

LONGEST RUSHES

Yards Player	TD	Opponent	Date
92Jarveon Williams	N	vs. Southern Miss	10/8/16
85Jarveon Williams	Y	vs. Colorado State	9/26/15
84Kam Jones	Y	at Tulsa	11/2/13
80Jalen Rhodes	Y	vs. Southern Miss	10/8/16
78Jarveon Williams	Y	vs. Rice	11/21/15
77Evans Okotcha	Y	vs. Minot State	11/17/11
73Tyrell Clay	N	vs. Rice	10/21/17
71Brett Winnegan	Y	at Texas State	9/23/17
70David Glasco II	N	vs. Southern Miss	11/13/14

LONGEST PASSES

Yards Player	TD	Opponent	Date
82Eric Soza (to Kenny Bias)	Y	at New Mexico State	9/29/12
77Dalton Sturm (to Josh Stewart)	N	vs. Southern Miss	10/8/16
75Dalton Sturm (to Josh Stewart)	Y	at Rice	10/15/16
73Dalton Sturm (to Kerry Thomas Jr.)	Y	vs. Charlotte	11/26/16
71Dalton Sturm (to Kerry Thomas Jr.)	Y	vs. Southern Miss	10/8/16
69Ryan Polite (to Evans Okotcha)	Y	vs. San Jose State	10/20/12
67Eric Soza (to Kenny Bias)	Y	vs. Oklahoma State	9/7/13
63Eric Soza (to David Morgan II)	N	vs. Northeastern State	9/3/11
63Eric Soza (to Brandon Freeman)	Y	vs. Bacone	9/24/11
62Eric Soza (to Seth Grubb)	N	vs. Tulane	11/9/13

LONGEST KICKOFF RETURNS

Yards Player	TD	Opponent	Date
87Kam Jones	_ N	at Florida Atlantic	9/27/14
84Kenny Harrison	_ N	at Georgia State	9/15/12
57Matt Guidry	_ N	at Middle Tennessee	11/5/16
51Brett Winnegan	_ N	at North Texas	10/14/17
48Matt Guidry	_ N	vs. Charlotte	11/26/16
44Matt Guidry	_ N	at Louisiana Tech	11/25/17
41Kenny Harrison	_ N	vs. Bacone	9/24/11

LONGEST PUNT RETURNS

Yards Player	TD	Opponent Date
79Kenny Harrison	Y	vs. Texas State11/24/12
62Kenny Harrison	_ N _	vs. Oklahoma State 9/7/13
54 Kenny Harrison	_ N	vs. Northwestern Oklahoma State _9/22/12
54Aaron Grubb	_ N _	vs. Northwestern Oklahoma State _9/22/12
36Matt Guidry	_ N _	at Louisiana Tech11/12/16
34 Kenny Harrison	N	vs. Arizona 9/4/14
31Kenny Harrison	_ N _	at Oklahoma State9/13/14

LONGEST INTERCEPTION RETURNS

Yards Player	TD	Opponent	Date
82Triston Wade	Y	at Tulsa	11/2/13
67Jason Neill	Y	vs. Minot State	11/17/11
40Michael Egwuagu	Y	at UTEP	10/3/15
38Triston Wade	Y	vs. Northwestern Oklahom	a State_ 9/22/12
36Mauricio Sanchez	N	at Houston	8/29/14
35Nate Gaines	N	at Louisiana Tech	11/25/17
32Trevor Baker	N	at UTEP	10/3/15
30 Trevor Baker	N	vs. Louisiana Tech	10/10/15

LONGEST FUMBLE RETURNS

Yards Player	TD	Opponent	Date
59Michael Egwuagu	N	vs. North Texas	10/29/16
50Steven Kurfehs	Y	vs. San Jose State	10/20/12
34Marcus Davenport	Y	vs. Rice	10/21/17
27Lorenzo Dantzler	Y	vs. Texas State	9/22/18
22Josiah Tauaefa	Y	at Texas State	9/23/17
16Crosby Adams III	Y	vs. UAB	10/26/13
16Crosby Adams III	N	vs. Tulane	11/9/13

LONGEST FIELD GOALS

<u>Yards</u>	Player	OpponentDo	ate
53	_Sean lanno	at Florida Atlantic9/27/	14
51	_Jared Sackett	vs. UTEP9/29/	18
51	_Sean lanno	at South Alabama 9/1/	12
51	_Daniel Portillo	vs. Kansas State9/12/	15
48	_Sean lanno	vs. South Alabama 10/8/	11
47	_Sean lanno	at South Alabama 9/1/	12
47	_Jared Sackett	vs. Baylor9/8/	18
46	_Jared Sackett	vs. Baylor9/8/	18
46	_Sean lanno	vs. Texas A&M-Commerce _ 9/8/	12
46	_Jared Sackett	at North Texas10/14/	17

LONGEST PUNTS

Yards	Player	Opponent D	Date
69	_Kristian Stern _	at Oklahoma State9/13/	/14
63	_Yannis Routsas _	vs. Baylor9/8/	/18
62	_Yannis Routsas _	at UTEP 10/3/	/15
61	_Yannis Routsas _	at North Texas 10/14/	/17
60	_Kristian Stern	at Tulsa 11/2/	/13
60	Yannis Routsas	at Old Dominion9/24/	/16

LONGEST PLAYS AGAINST

f longest of each type of play

^ longest of each type of play					
Yards_	Player	Play	TD	Team	Date
100	_Autrey Golden	Kickoff Return	_Y	UTEP	9/21/13
96	_William Jackson	Interception Return	_Y	Houston	9/28/13
85	_Cayleb Jones	Pass (Anu Solomon)_	_Y	Arizona	9/4/14
89	_Ito Smith	Rush	_Y	Southern Miss	10/7/17
78	_Brandon Wilson	Blocked FG Return	_Y	Houston	9/28/13
74	_Marcus Ripley	Punt		Texas State	9/23/17
73	_Grayland Arnold	Punt Return	_Y	Baylor	9/7/19
62	_Brady Measom	Punt Return	N_	Southern Utah	9/17/11
54	Zane Gonzalez	Field Goal		Arizona State	9/16/16
45	_SaQwan Edwards	Fumble Return	_Y	New Mexico	8/31/13
45	_Kishawn McClain	Fumble Return	_Y	North Texas	10/31/15

100-YARD RUSHING GAMES (20)

100-1	TOU-TAKD KUSTIING GAMES (20)					
Yards	Player	Att	Opponent	Date		
186	Jarveon Williams	19	at Charlotte	11/14/15		
174	Jalen Rhodes	15	at Texas State	9/23/17		
170	Jarveon Williams	13	vs. Colorado State	9/26/15		
165	Jalen Rhodes	14	vs. Southern Miss	10/8/16		
163	Jarveon Williams	22	vs. Rice			
153	Tyrell Clay	11	vs. Rice	10/21/17		
135	David Glasco II	21	at Tulsa	11/2/13		
133	Jarveon Williams	28	at UTEP	10/3/15		
125	Jarveon Williams	16	at New Mexico	12/17/16		
123	Frank Harris		vs. UIW	8/31/19		
122	Jarveon Williams	15	vs. Southern Miss	10/8/16		
109	Jarveon Williams	21	at Middle Tennessee	11/5/16		
108	David Glasco II	16	vs. Southern Miss	11/13/14		
106	Evans Okotcha	8	vs. Bacone	9/24/11		
105	Brandon Armstrong	10	vs. Minot State	11/19/11		
105	Evans Okotcha	26	vs. Louisiana Tech	11/30/13		
104	Evans Okotcha	16				
104	Jarveon Williams	21	vs. UTEP	10/22/16		
103	Jalen Rhodes	20	at Baylor			
102	Eric Soza	14	vs. Northeastern State	9/3/11		

300-YARD PASSING GAMES (6)

Yards	Player	Comp-Att-Int	Opponent	Date
367_	Dalton Sturm	27-43-1	vs. Southern Miss	10/7/17
332_	Blake Bogenschutz	25-43-1	at Arizona	9/3/15
316	Eric Soza	29-40-3	vs. Houston	9/28/13
314_	Eric Soza	23-41-0	at Louisiana Tech	11/3/12
308_	Eric Soza	24-41-2	vs. Oklahoma State	9/7/13
302	Ryan Polite	20-32-1	vs. San Jose State	10/20/12

100-YARD RECEIVING GAMES (13)

Yards	Player	Rec	Opponent	Date
186	Greg Campbell Jr	11	vs. UNT	_11/24/18
145	Kerry Thomas Jr.	5	vs. Charlotte	_11/26/16
120	Kam Jones	8	at McNeese State	_11/12/11
113	Josh Stewart	7	at Louisiana Tech	_11/12/16
109	David Morgan II	9	at Arizona	9/3/15
108	Brandon Freeman	5	at UC Davis	_10/15/11
108	Greg Campbell Jr	10	vs. Southern Miss	10/7/17
106	Kerry Thomas Jr	10	vs. Marshall	_11/18/17
103	Kam Jones	7	at Sam Houston State	10/1/11
103	Kam Jones	5	vs. South Alabama	10/8/11
103	Josh Stewart	2	at Rice	10/15/16
101	Cole Hubble	3	at Louisiana Tech	11/3/12
101	Josh Stewart	5	vs. Southern Miss	10/7/17

« OPPONENT SINGLE-GAME RECORDS »

TEAM

Points: 69, Oklahoma State, 9/19/15 Touchdowns: 9, Oklahoma State, 9/19/15; Louisiana Tech, 11/12/16 First Downs: 33, Louisiana Tech, 11/3/12 Rushing Attempts: 58, Rice, 10/13/12 Rushing Yards: 419, UAB, 11/3/18 Rushing Touchdowns: 5, Baylor, 9/7/19 Passing Completions: 35, Oklahoma State, 9/7/13 Passing Attempts: 50, UTEP, 10/3/15; Southern Miss, 10/8/16 Passing Yards: 518, Oklahoma State, 9/7/13 Passing Touchdowns: 6, Oklahoma State, 9/7/13 Total Plays: 89, Southern Miss, 10/8/16 Total Offense: 668, UAB, 11/3/18 Third-Down Conversions: 12 (of 20), Rice, 11/8/14 Fourth-Down Conversions: 4 (of 5), Charlotte, 11/14/15 Turnovers: 6, Houston, 8/29/14 Tackles For Loss: 15.0, Arizona State, 9/1/18 Sacks: 9, Arizona State, 9/1/18 Forced Fumbles: 4, San Jose State, 10/20/12; Oklahoma State, 9/19/15 Fumble Recoveries: 5, San Jose State, 10/20/12; Oklahoma State, 9/19/15 Interceptions: 4, (2x), last, FIU, 11/10/18 Passes Defended: 10, Marshall, 10/5/13 Safeties: 1, Sam Houston State, 10/1/11; Colorado State, 9/26/15 Extra Points: 9 (of 9), Oklahoma State, 9/19/15; 9 (of 9), Louisiana Tech, 11/12/16 Field Goals: 4, Arizona, 9/4/14; North Texas, 11/29/14; Southern Miss, 10/17/15; Arizona State, 9/16/16 Kickoffs: 12, Oklahoma State, 9/19/15 Touchbacks: 6 (4x), last, Arizona State, 9/1/18 Kickoff Returns: 8 (4x), last, Southern Miss, 10/8/16 Kickoff Return Yards: 155, San Jose State, 10/20/12 Punts: 10 (2x), last, Northwestern Oklahoma State, 9/22/12 Punt Returns: 6, Sam Houston State, 10/1/11 Punt Return Yards: 102, Southern Utah, 9/17/11 Blocked Kicks: 2, McMurry, 9/10/11 Penalties: 15 (for 157), Louisiana Tech, 11/3/12 **INDIVIDUAL**

Points: 18, Kenneth Dixon, Louisiana Tech, 11/3/12; Walter Dawn, UTEP, 10/22/16; Carlos Henderson, Louisiana Tech, 11/12/16 Touchdowns: 3, Kenneth Dixon, Louisiana Tech, 11/3/12; Walter Dawn, UTEP, 10/22/16; Carlos Henderson, Louisiana Tech, 11/12/16; Denzel Mims, Baylor, 9/7/19 Rushing Attempts: 30, Nick Wilson, Arizona, 9/4/14; Jasen Oden, Colorado State, 9/26/15 Rushing Yards: 178, Ito Smith, Southern Miss, 10/7/17 Longest Rush: 89 (TD), Ito Smith, Southern Miss, 10/7/17 Rushing Touchdowns: 3, Kenneth Dixon, Louisiana Tech, 11/3/12 Passing Completions: 34, Cody Stroud, McNeese State, 11/10/12 Passing Attempts: 49, Ryan Metz, UTEP, 10/3/15 Passing Yards: 387, Isiah Brady, Charlotte, 11/17/18 Longest Passing Completion: 85 (TD), Anu Solomon to Cayleb Jones, Arizona, 9/4/14 Passing Touchdowns: 5, Brandon Doughty, WKU, 11/22/14 Total Offense: 447, David Washington, Old Dominion, 11/7/15 Receptions: 13, Darnell Smith, North Texas, 11/23/13; Trent Tayor, Louisiana Tech, 10/10/15 Receiving Touchdowns: 3, Denzel Mims, Baylor, 9/7/19 Tackles: 16, Derick Mathews, Houston, 8/29/14; Jared Tevis, Arizona, 9/4/14 Tackles For Loss: 4.5, Larry Ogunjobi, Charlotte, 11/14/15; Myles Garrett, Texas A&M, 11/19/16 Sacks: 4.5, Myles Garrett, Texas A&M, 11/19/16 Quarterback Hurries: 2 (24x), last, Ty Tyler, Marquis Couch, Donyae Moody, K. Cumberland, Ryan Bee, Marshall, 11/17/18 Forced Fumbles: 2 (3x), last Nick Gathrite, UTEP, 10/25/14 Fumble Recoveries: 2, Bene Benwikere, San Jose State, 10/20/12; Deric Robertson, Oklahoma State, 9/19/15 Interceptions: 2, Kenneth Jenkins, Sam Houston State, 10/1/11; Terrell Pinson, Louisiana Tech, 10/18/14 Longest Interception Return: 96 (TD), William Jackson, Houston, 9/28/13 Interception Touchdowns: 1 (9x), last, Rocky Jacques-Louis, FIU, 11/10/18 Passes Defended: 4 (4x), last, Sage Lewis, FIU, 11/18/18 Extra Points: 8 (of 8), Ben Grogan, Oklahoma State, 9/7/13 & 9/19/15; Jonathan Barnes, Louisiana Tech, 11/12/16 Field Goals: 4 (4x), last, Zane Gonzalez, Arizona State, 9/16/16 Longest Field Goal: 54, Zane Gonzalez, Arizona State, 9/16/16 Kickoffs: 10, Ben Grogan, Oklahoma State, 9/19/15; Jonathan Barnes, Louisiana Tech, 11/12/16 Touchbacks: 9, Nick Vogel, UAB, 11/3/18 Kickoff Returns: 7, Stanley Johnson, Bacone, 9/24/11 Kickoff Return Yards: 155, Tyler Ervin, San Jose State, 10/20/12 Longest Kickoff Return: 100 (TD), Autrey Golden, UTEP, 9/21/13 Punts: 9 (3x), last, Trevor Vincent, Alabama State, 9/3/16 Longest Punt: 74, Marcus Ripley, Texas State, 9/23/17 Punt Returns: 5, Brandon Closner, Sam Houston State, 10/1/11 Punt Return Yards: 103, Brady Measom, Southern Utah, 9/17/11 Longest Punt Return: 73, Grayland Arnold, Baylor, 9/7/19 Blocked Kicks: 1 (9x), last, Austin Orr, North Texas, 10/31/15

40 « 2019 UTSA ROADRUNNERS FOOTBALL GAME NOTES »

«ALAMODOME SINGLE-GAME RECORDS»

TEAM

NOTE: UTSA games only Points: 59, Houston, 9/28/13 Touchdowns: 8, UTSA vs. Bacone, 9/24/11; Oklahoma State, 9/7/13; Houston, 9/28/13 First Downs: 31, UTSA vs. Oklahoma State, 9/7/13 Rushing Attempts: 53, UAB vs. UTSA, 11/11/17 Rushing Yards: 339, UTSA vs. Southern Miss, 10/8/16 Rushing Touchdowns: 6, UTSA vs. Northwestern Oklahoma State, 9/22/12; UTSA vs. Southern Miss, 10/8/16 Passing Completions: 36, UTSA vs. Houston, 9/28/13 Passing Attempts: 50, UTSA vs. Oklahoma State, 9/7/13; Southern Miss, 10/8/16 Passing Yards: 518, Oklahoma State, 9/7/13 Passing Touchdowns: 6, Oklahoma State, 9/7/13 Total Plays: 89, Southern Miss, 10/8/16; UTSA vs. UTEP, 10/22/16 Total Offense: 605, Oklahoma State, 9/7/13 Turnovers: 6, UTSA vs. Houston, 9/28/13 Sacks: 6, UTSA vs. Alabama State, 9/3/16 Interceptions: 4, FIU, 11/10/18 Forced Fumbles: 6, UTSA vs. FIU, 10/11/14 Fumble Recoveries: 5, San Jose State, 10/20/12 Extra Points: 8, UTSA vs. Bacone, 9/24/11; Oklahoma State, 9/7/13; Houston, 9/28/13 Field Goals: 4, UTSA vs. Bacone, 9/24/11; Arizona, 9/4/14; UTSA vs. Southern Miss, 11/13/14; Arizona State, 9/16/16 Kickoffs: 11, UTSA vs. Bacone, 9/24/11 Touchbacks: 6, Arizona State, 9/16/16 Punts: 11, UTSA vs. UTEP, 10/25/14 Blocked Kicks: 2, McMurry, 9/10/11 Penalties: 15, UTSA vs. Northwestern Oklahoma State, 9/22/12 Penalty Yards: 142, (2x) last, UTSA vs. Texas State, 11/24/12

INDIVIDUAL

Touchdowns: 3, Kenny Bias, UTSA vs. Oklahoma State, 9/7/13; Jalen Rhodes, UTSA vs. Southern Miss, 10/8/16; Walter Dawn, UTEP, 10/22/16 Rushing Attempts: 30, Nick Wilson, Arizona, 9/4/14; Jasen Oden, Colorado State, 9/26/15 Rushing Yards: 178, Ito Smith, Southern Miss, 10/7/17 Longest Rush: 92, Jarveon Williams, UTSA vs. Southern Miss, 10/8/16 Rushing Touchdowns: 3, Jalen Rhodes, UTSA vs. Southern Miss, 10/8/16 Passing Completions: 34, Cody Stroud, McNeese State, 11/10/12 Passing Attempts: 48, David Washington, Old Dominion, 11/7/15 Passing Yards: 378, David Washington, Old Dominion, 11/7/15 Longest Passing Completion: 85 (TD), Anu Solomon to Cayleb Jones, Arizona, 9/4/14 Passing Touchdowns: 4 (4x), last, Dalton Sturm, UTSA vs. Southern, 9/16/17 Receptions: 13, Trent Taylor, Louisiana Tech, 10/10/15 Receiving Yards: 160, Jonathan Duhart, Old Dominion, 11/7/15 Longest Reception: 85 (TD), Cayleb Jones, Arizona, 9/4/14 Receiving Touchdowns: 2 (48x), last Marquez McNair, UTSA vs. Southern Miss, 10/7/17 Tackles: 16, Jared Tevis, Arizona, 9/4/14 Tackles For Loss: 4.5, Robert Singletary, UTSA vs. FIU, 10/11/14 Sacks: 4, Marlon Smith, UTSA vs. McMurry, 9/10/11 Longest Fumble Return: 59, Michael Egwuagu, UTSA vs. North Texas, 10/29/16 Interceptions: 2, Clayton Johnson, UTSA vs. Rice, 10/21/17 Longest Interception Return: 96 (TD), William Jackson, Houston, 9/28/13 Interception Touchdowns: 1 (10x), last, Rocky Jacques-Louis, FIU, 11/10/18 Extra Points: 8 (of 8), Ben Grogan, Oklahoma State, 9/7/13 Field Goals: 4, Sean Janno, UTSA vs. Bacone, 9/24/11; Casey Skowron, Arizona, 9/4/14; Sean Ianno, UTSA vs. Southern Miss, 11/13/14; Zane Gonzalez, Arizona State, 9/16/16 Longest Field Goal: 54, Zane Gonzalez, Arizona State, 9/16/16 Kickoffs: 10, Sean Ianno, UTSA vs. Bacone, 9/24/11 Touchbacks: 6, Zane Gonzalez, Arizona State, 9/16/16 Kickoff Returns: 8, Kam Jones, UTSA vs. Oklahoma State, 9/7/13; Tez Parks, Southern Miss, 10/8/16 Longest Kickoff Return: 92 (TD), Tyler Ervin, San Jose State, 10/20/12 Punts: 11, Kristian Stern, UTSA vs. UTEP, 10/25/14 Longest Punt: 64, Matt Hubbard, Georgia State, 10/29/11 Punting Average: 51.0, Hayden Hunt, Colorado State, 9/26/15 Punt Returns: 7, JaBryce Taylor, UTSA vs. Alabama State, 9/3/16 Longest Punt Return: 79 (TD), Kenny Harrison, UTSA vs. Texas State, 11/24/12

«THE LAST TIME »

	«INE LAS
SURPASSE By UTSA	D 500-YARDS TOTAL OFFENSE 569 at Texas State (09/23/17)
<u>By Opp.</u>	546, at Baylor (09/07/19)
SURPASSE By UTSA	D 600-YARDS TOTAL OFFENSE N/A
By Opp.	668, at UAB (11/03/18)
	0+ MORE POINTS
By UTSA By Opp.	51, vs. Southern (09/16/17) 63, at Baylor (09/07/19)
-	HED FOR 300 YARDS
By UTSA	312, vs. Rice (10/21/17)
By Opp. 50+ RUSH	368, at Baylor (09/07/19)
By UTSA By Opp.	59, at Middle Tennessee (11/05/16) 53, at UAB (11/11/17)
5+ RUSHIN	
By UTSA	5, at Middle Tennessee (11/05/16)
Ву Орр. телла да с о	5, at Baylor (09/07/19) SED FOR 500 YARDS
By UTSA	N/A
Ву Орр.	518, Oklahoma State (09/07/13)
100-yard By UTSA	123, Frank Harris vs. UIW (8/31/19)
Ву Орр.	155, DeAndre Torrey, North Texas (11/4/18)
	YARD RUSHERS
By UTSA By Opp.	Jalen Rhodes (165) & Jarveon Williams (122) vs. Southern Miss (10/08/16) Damarcus Smith (137) & Jeffrey Wilson (127), North Texas (10/31/15)
	-YARD RUSHERS
By UTSA By Opp.	N/A N/A
00-YARD	•
By UTSA	N/A
у Орр. 0- УАР Р	N/A USH PLAY
y UTSA	73, Tyrell Clay vs. Rice (10/21/17)
y Opp.	61, Qualan Jones, Baylor (09/07/19)
U-Yard R Iy UTSA	USH PLAY 73, Tyrell Clay vs. Rice (10/21/17)
у Орр.	61, Qualan Jones, Baylor (09/07/19)
'O-YARD R By UTSA	USH PLAY 73, Tyrell Clay vs. Rice (10/21/17)
By Opp.	89, Ito Smith, Southern Miss (10/07/17)
	USH PLAY
by UTSA by Opp.	92, Jarveon Williams vs. Southern Miss (10/08/16) 89, Ito Smith, Southern Miss (10/07/17)
O-YARD R	USH PLAY
	92 yards, Jarveon Williams vs. Southern Miss (10/08/16)
by Opp. THREE RUS	N/A HING TDS
y UTSA	3, Jarveon Williams at Middle Tennessee (11/05/16)
y Opp.	3, Kenneth Dixon, Louisiana Tech (11/03/12)
00-YARD by UTSA	367, Dalton Sturm vs. Southern Miss (10/07/17)
ý Opp.	320, Mason Fine, North Texas (11/24/18)
OO-YARD	PASSER N/A
y Orsa y Opp.	N/A N/A
SCORED O	N OVER A 70-YARD PASS PLAY
By UTSA By Opp.	73 yards, Dalton Sturm to Kerry Thomas Jr. vs. Charlotte (11/26/16) 72 yards, Alex Delton to Isiah Zuber, at Kansas State (09/15/18)
	MORE TD PASSES
By UTSA	3, Frank Harris vs. UIW (8/31/19)
Y Opp.	3, Charlie Brewer, Baylor (09/08/18) MORE TD PASSES
by UTSA	4, Dalton Sturm vs. Southern U (09/16/17)
by Opp.	4, Manny Wilkins, at Arizona State (9/1/18)
By UTSA	RECEIVER 186, Greg Campbell Jr., vs. North Texas (11/24/18)
By Opp.	101, Denzel Mims, at Baylor (09/07/19)
200-YARD	
200-YARD By UTSA	N/A N/A
200-YARD By UTSA By Opp.	

0 OR MORE RECEPTIONS	
y UTSA 11, Greg Campbell Jr. vs. North Texas (11/24/18) y Opp. 10, Zach Pascal, Old Dominion (11/07/15)	
HREE OR MORE TD RECEPTIONS	
y UTSA N/A	
y Opp. 3, Denzel Mims, Baylor (09/07/19)	
HREE FIELD GOALS	
y UTSA 3, Jared Sackett vs. UTEP (09/29/18)	
y Opp. 3, Justin Rohrwasser, at Marshall (11/17/18)	
OUR FIELD GOALS	
y UTSA 4, Sean lanno vs. Southern Miss (11/13/14) y Opp. 4, Zane Gonzalez, Arizona State (09/16/16)	
0+ YARD FIELD GOAL y UTSA 51, Jared Sakett vs. UTEP (09/29/15)	
y Opp. 51, Nick Vogel, UAB,(11/03/18)	
ADE 15+ TACKLES	
y UTSA 15, Josiah Tauaefa at Old Dominion (09/24/16)	
y Opp. 16, Malik Grant, Marshall (11/18/17)	
15, C.J Reavi, Marshall (11/17/18)	
EAM INTERCEPTED THREE PASSES	
y UTSA 3, vs Southern (09/16/17)	
y Opp. 4, vs. FIU (11/10/18)	
LOCKED KICK (PUNT/FG/PAT) RETURNED FOR SCORE y UTSA [FG] Michael Egwaugu [82-yard return]	
(blocked by Kevin Strong Jr.), at Louisiana Tech (11/12/16)	
y Opp. [PUNT] Markell Rice [8-yard return]	
(blocked by Chris Williams), McMurry (09/10/11)	
LOCKED FIELD GOAL	
y UTSA Tariq Woolen, at Marshall (11/17/18)	
y Opp. Greg Roberts, at Baylor (09/09/17)	
LOCKED POINT AFTER TOUCHDOWN y UTSA Kevin Strong Jr. at New Mexico (12/17/16)	
y Opp. Austin Orr, North Texas (10/31/15)	
CORED A SAFETY	
y UTSA vs. Texas State (09/22/18)	
ý Opp. Colorado State (09/26/15)	
UNT RETURNED FOR TD	
y UTSA Kenny Harrison (79 yards) vs. Texas State (11/24/12)	
y Opp. Grayland Arnold (73 yards) at Baylor (09/07/19)	
NTERCEPTION RETURNED FOR TD	
y UTSA C.J. Levine (8 yards) at Southern Miss (10/20/18) y Opp. Shannon Forman (25 yards), at Arizona State (09/01/18)	
UMBLE RETURNED FOR TD	
y UTSA Lorenzo Dantzler (27 yards) vs. Texas State (09/22/18)	
y Opp. Juwan Foggle (3 yards), Charlotte (11/26/16)	
0+ YARD PUNT	
y UTSA 63, Yannis Routsas, vs. Baylor (09/08/18)	
y Opp. 62, Michael Sleep-Dalton, atArizona State (09/01/18)	
0+ YARD PUNT	
y UTSA N/A	
y Opp. 74, Marcus Ripley, Texas State (09/23/17)	
ECORDED 20 OR MORE FIRST DOWNS	
y UTSA 28, vs. UIW (8/31/19) y Opp. 25, at Baylor (09/07/19)	
ECORDED 30 OR MORE FIRST DOWNS	
y UTSA 31, at North Texas (10/31/15)	
y Opp. 31, Southern Miss (11/08/16)	
IMITED OPPONENT TO LESS THAN 100 YARDS RUSHING	
y UTSA 20, vs. UIW (8/31/19)	
y Opp26, at Marshall (11/17/18)	
MITED OPPONENT TO LESS THAN 100 YARDS PASSING	
y UTSA 65, vs. Southern (09/16/17)	
y Opp. 43, at Rice (10/06/18)	
LAYED AN OVERTIME GAME OT, vs. UTEP (10/22/16) [note: longest game in Conference USA history]	
The state of the second field in the second se	